

April 2014

This edition applies to Synergy Student Information System<sup>®</sup> software and Synergy Technology<sup>®</sup> software and all subsequent releases and modifications until indicated with new editions or revisions.

Edupoint's Synergy Student Information System software and Synergy Technology software and any form of supporting documentation are proprietary and confidential. Unauthorized reproduction or distribution of the software and any form of supporting documentation is strictly prohibited and may result in severe civil and criminal penalties.

Information in this document is provided in connection with Edupoint Educational Systems products. No license to any intellectual property rights is granted by this document.

The illustrations, procedural steps, and sample reports in this manual may be slightly different from the actual software due to modifications in the software based on state requirements and/or school district customization.

The data in this document may include the names of individuals, schools, school districts, companies, brands, and products. Any similarities to actual names and data are entirely coincidental.

Synergy SIS is a trademark of Edupoint Educational Systems, LLC.

\* Other names and brands may be claimed as the property of others.

Copyright © 2006-2014, Edupoint Educational Systems, LLC. All rights reserved

## **Revision History**

Date	Volume	Edition	Revision	Description	
3/7/08	1	1	3.5a	Initial Release of this document	
3/13/08	1	1	4.0	Added more information for Course History and Grading reports to include synopsis and report options.	
3/24/08	1	1	4.5	Cleaned report interfaces and added reports with more data.	
3/24/08	1	1	5.0	Changed the name to Reports Guide.	
9/30/08	1	1	5.1	Added new reports.	
3/30/09	1	1	5.2	Added new reports.	
6/11/09	1	1	5.3	Added Information about Mandatory Sorts for some reports.	
11/25/09	1	1	5.4	Added new reports as well as a Grade Book Report section.	
6/30/10	1	1	6.0.0	Added new Group, Health, Student, Mass Scheduling, and Minnesota State Reporting reports.	
7/30/10	1	1	6.0.1.0	Added new reports MST801 and STU424.	
11/30/10	1	1	6.5.0	Added new Course History, Grade Book, Parent, Student, and Minnesota State Reporting reports.	
6/30/11	1	1	7.0.0	Updated report interfaces and report samples.	
8/10/11	1	1	7.0.1.0	Added new report STU818.MN	
11/7/11	1	1	7.5	Updated report interfaces and report samples. Added new reports. Updated trademark.	
12/1/12	1	1	8.0	Updated report interfaces and report samples. Added new reports.	
4/15/13	1	1	8.0.0	Updated report interfaces and report samples. Added new reports.	
5/09/13	1	1	8.0.1.1	Updated report interfaces and report samples. Added new reports.	
8/1613	1	1	8.0.3.2	Updated report interfaces and report samples. Added new reports.	
4/19/14	1	1	9.0	Updated report interfaces and report samples. Added new reports.	



REPORT INTERFACE OVERVIEW	12
OPTIONS TAB	14
SORT/OUTPUT TAB	15
CONDITIONS TAB	16
SELECTION TAB	16
ADVANCED TAB	17
ACCOMMODATIONS MODULE	19
ACC501 - CLASSROOM ACCOMMODATIONS BY SECTION	20
ACC502 - CLASSROOM ACCOMMODATIONS BY STUDENT	22
ACC503 - CLASSROOM ACCOMMODATIONS BY ACCOMMODATION	24
ATTENDANCE MODULE	26
SCHOOL ENROLLMENT HISTORY EXTRACT	28
ATD201 – Daily Attendance Profile	30
ATD202 – Daily Attendance Minutes Profile	32
ATD401 – DAILY STUDENT ABSENCE TOTALS	34
ATD402 – Daily Attendance List	36
ATD403 – Daily Absent List	
ATD404 – Daily Tardy List	40
ATD405 – Daily Perfect Attendance List	42
ATD406 – Daily Student List by Attendance	
ATD407 – End of Year Attendance List	
ATD412 – STUDENT GAIN LOSS	
ATD413 – Class Reduction Summary	
ATD414 – STUDENT DAYS ENROLLED	
ATD415 – ATTENDANCE AUDIT LIST	
ATD601 – Daily Attendance Summary	
ATD603 – Monthly ADA Detail	
ATD604 – Monthly ADA Summary	
ATD605 – CUMULATIVE ENROLLMENT TOTALS	
ATD608 – Monthly ADM Summary	
ATD616 – STUDENT ATTENDANCE SUMMARY	
ATD805 – ATTENDANCE LETTERS	
ATD806 – Class Attendance Reminder	
ATP201 – PERIOD STUDENT ATTENDANCE PROFILE	
ATPAO1 – PERIOD ATTENDANCE LIST	
ATP401 – PERIOD ATTENDANCE LIST	/ ¬
ATP402 – PERIOD STODENT ABSENCE TOTALS	•
ATP403 – PERIOD PERFECT ATTENDANCE LIST	
ATP404 – PERIOD CLASS ATTENDANCE LIST  ATP405 – PERIOD STUDENT LIST BY ATTENDANCE	
ATP405 – PERIOD STODENT LIST BY ATTENDANCE  ATP406 – PERIOD CLASS ATTENDANCE FORM	
ATP406 – PERIOD CLASS ATTENDANCE FORM  ATP407 – PERIOD ATTENDANCE GAPS BY TEACHER	
ATP408 – PERIOD ATTENDANCE GAPS	
ATP410 – SUMMER ATTENDANCE REPORT	
ATPGO2 - PERIOD SECTIONS MISSING ATTENDANCE LIST	
ATP603 – PERIOD ATTENDANCE SUMMARY	
ATP604 – Positive Attendance Audit	98



ATP605 – Period Attendance Totals	
ATP606 – Positive Attendance Summary Extended	
ATP607 – Positive Attendance Audit Extended	
ATP608 – Supplemental Instruction Summary	
ATP609 – Supplemental Instruction Detail	108
ATP801 – Period Attendance Autodialer List	110
ATP802 – Attendance Auto Dialer Report	
CFG801 – DISTRICT MONTHLY CALENDAR REPORT	114
CFG802 – School Monthly Calendar Report	
STU409 – CLASS ROSTER	
STU411 – Daily Class Attendance Minutes List	
STU603 – ADM SUMMARY	122
COURSE MODULE	125
CRS201 – Course Catalog	126
CRS401 – Course List	128
CRS601 – Course By School	130
COURSE HISTORY MODULE	133
CHS202 – STUDENT GRAD. REQUIREMENT PROFILE	
CHS401 – STUDENT CREDIT CHECK	
CHS402 – Graduation Requirement List	138
CHS403 – Repeat Course	140
CHS404 – STUDENT GRADUATION CHECK	142
CHS405 - LOCALLY AWARDED VERIFIED CREDITS	144
CHS406 - STUDENT GRAD REQ EXCEPTION LIST	146
CHS801 – Course History Labels with GPA	148
CPL201 – STUDENT CAREER PLAN PROFILE	150
CTE401 – CTE Program Participation List	152
CTE601 – 40th and 100th Day CTE Totals	154
SLP201 – STUDENT SERVICE LEARNING PROFILE	156
SLP401 – STUDENT SERVICE LEARNING LIST	158
STU204 – STUDENT TRANSCRIPT	160
DISCIPLINE MODULE	163
ADS201 – STUDENT DISCIPLINE PROFILE	164
ADS401 – STUDENT DISCIPLINE LISTING	166
ADS402 – STUDENT DEMERIT LIST	
ADS403 – DISCIPLINE DISPOSITION LIST	
ADS601 – DISCIPLINE SUMMARY BY GRADE	
ADS602 – DISCIPLINE SUMMARY BY ETHNIC CODE	174
DISCIPLINE INCIDENT MODULE	177
IDS201 – STUDENT DISCIPLINE INCIDENT PROFILE	
IDS202 – School Incident	
IDS401 – Student Discipline Listing	
IDS402 – Student Demerit List	
IDS403 – DISCIPLINE DISPOSITION LIST	
IDS601 – DISCIPLINE SUMMARY BY GRADE	
IDS602 – DISCIPLINE SUMMARY BY ETHNIC CODE	190
FFFS DIRECT PAYMENT MODULE	193



FDP201 – STUDENT FEE PROFILE	194
FDP202 – STUDENT FEE RECEIPT	
FDP401 – STUDENT FEE LIST	198
FDP402 – STUDENT FEE COLLECTION LIST	200
FDP403 – STUDENT FEE REFUND LIST	202
FDP405 – FEE CODE DETAIL BY PAYMENT METHOD	204
FDP408 – FEE BY CLASS	206
FDP412 – FEES COLLECTED DETAIL	208
FDP414 – Course Fees Collected Detail	210
FDP415 – STUDENT FEE AGING LIST	212
FDP416 – STUDENT FEE DAILY DEPOSIT	214
FDP417 – Course Fee Totals List	216
FDP418 – STUDENT FEE REFUND PAID LIST	218
FDP601 – FEES COLLECTED SUMMARY	
FDP602 – FEE CODE BY PAYMENT METHOD	
FEES STANDARD MODULE	225
FEE201 – STUDENT FEE PROFILE	
FEE401 – STUDENT FEE LIST	
FEE402 – STUDENT FEE COLLECTION LIST	229
GRADE BOOK MODULE	
GBK201 – Standards Based Report Card	_
GBK401 – Teacher Grade Book Activity	236
GBK601 – STANDARDS BASED MISSING REPORT CARD	238
GBK602 – MISSING MARKS AND COMMENTS REPORT	240
GBK603 – STUDENT RECOGNITION REPORT	242
GBK604 - DETAILED MISSING MARK REPORT	244
GBK623 – GRADE REPORTING HIGHLIGHTS	246
GBK626 – Mark Verification By Teacher	248
GBK628 – MARK EXCEPTION REPORT	250
GBK631 - MARK DISTRIBUTION BY SUBJECT	252
GBK632 - Mark Distribution By Ethnicity	254
GBK633 - MARK DISTRIBUTION BY GENDER	256
GBK634 - MARK DISTRIBUTION BY SCORE TYPE	258
GBK635 – COMMENT SUMMARY REPORT	
GBK638 - COMMENT ANALYSIS REPORT	
REPORTS WITHIN GRADE BOOK	264
ACCESSING THE GRADE BOOK REPORT INTERFACE	264
GRADE BOOK - DETAILED PROGRESS REPORT	
GRADE BOOK – SUMMARY PROGRESS REPORT	
GRADE BOOK—SUMMARY PROGRESS REPORT BY REPORT CARD AREA	
GRADE BOOK – DETAILED PROGRESS REPORT BY SUBJECT	
GRADE BOOK PRINT GRADE BOOK	
GRADE BOOK – BLANK GRADE BOOK	
GRADE BOOK – ASSIGNMENT DETAIL REPORT	
GRADE BOOK – ASSIGNMENT DETAIL REPORT	
GRADE BOOK – CLASS SUMMARY REPORT	
Grade Book – Class Summary Report	EKKUK: DUUKMAKK NUT DEFINED.
GRADING MODILLE	287



GRD201 – REPORT CARD	288
GRD202 – REPORT CARD TRI FOLD	292
GRD203 – REPORT CARD PRESSURE SEAL TRIFOLD	294
GRD204 – REPORT CARD PRESSURE SEAL TRIFOLD PREPRINTED	298
GRD205 – REPORT CARD TRIFOLD B	300
GRD206 – REPORT CARD PRESSURE SEAL TRIFOLD PREPRINTED B	302
GRD207 – REPORT CARD PREPRINTED	304
GRD 208 - REPORT CARD WITH ATTENDANCE DETAIL	306
GRD 209 - REPORT CARD SELECTOR	308
GRD401 – MARK LISTING BY STUDENT	310
GRD402 – MARK FAILING LIST	312
GRD403 – MARK VERIFICATION BY TEACHER	314
GRD407 – MARK EXCEPTION REPORT	316
GRD410 – MARK DISTRIBUTION BY TEACHER	318
GRD411 – MARK DISTRIBUTION BY COURSE	320
GRD413 – HONOR ROLL REPORT	322
GRD415 – STUDENT SCHOOL RANK	
GRD417 – ELIGIBILITY REPORT	326
GRD418 – ELIGIBILITY DETAIL REPORT	
GRD419 – CLASS GRADING FORM	
GRD602 – MARK DISTRIBUTION BY ETHNICITY	
GRD603 – Sections Missing Marks List	
GRD802 – GRADING LABELS	
GRD805 – GRADING LABELS WITH GPA	
GRD806 – GRADING PERIOD LABELS WITH GPA	340
HEALTH MODULE	343
HLT201- STUDENT HEALTH PROFILE	344
HLT202 – STUDENT IMMUNIZATION PROFILE	
HLT203 – STUDENT ACCIDENT/INCIDENT REPORT	
HLT206 – STUDENT MEDICATION SUMMARY	
HLT209 – STUDENT HEALTH INCIDENT LIST	352
HLT210 – STUDENT ACCIDENT/INCIDENT REPORT	354
HLT211 – HEALTH SCREENING PROFILE	356
HLT212 – ARIZONA IMMUNIZATION RECORD REPORT	358
HLT213 – HEALTHCARE DETAIL PLAN	360
HLT401 – STUDENT HEALTH CONDITIONS LIST	362
HLT403 – STUDENT IMMUNIZATION COMPLIANCE LIST	364
HLT404 - CLASS HEALTH CONDITIONS LIST	366
HLT405 – STUDENT IMMUNIZATION ASSESSMENT	368
HLT406 – HEALTH INCIDENT LIST	370
HLT407 – MEDICATION TASK LIST	372
HLT408 – TUBERCULOSIS SECTION LIST REPORT	374
HLT409 – Vision Section List Report	376
HLT410 – Audio Section List Report	378
HLT411 – Scoliosis Section List Report	380
HLT412 – GENERAL HEALTH SECTION LIST REPORT	
HLT413 – DENTAL SECTION LIST REPORT	
HLT601 – HEALTH CONDITION TOTALS	
HLT602 – CLASS INCIDENT SUMMARY REPORT	
HLT603 – CLINICAL CODE TOTALS	
HLT604 – KINDERGARTEN IMMUNIZATION REPORT	392



HLT605 – School Grade Immunization Data Report	394
HLT606 – HEALTH INCIDENT SUMMARY	396
HLT607 – HEALTH INCIDENT COMPARISON REPORT.	398
HLT609 – 6th Grade Immunization Report	400
HLT610 – 10th Grade Immunization Report	402
HLT611 – Student Medication Refill	404
HLT612 – MEDICATION DISBURSEMENT SUMMARY BY GRADE	406
HLT613 – MEDICATION DISBURSEMENT SUMMARY BY ETHNIC CODE	
HLT614 – HEARING SCREENING PROGRAM REPORT	
HLT615 – VISION SCREENING	412
HLT618 – Oral Health Assessment and Waiver Report	414
HLT801 – Daily Health Log	416
LOCKER MODULE	419
LCK401 – STUDENT LOCKER ASSIGNMENTS	420
LCK402 – STUDENTS WITH NO LOCKERS	422
LCK403 – UNASSIGNED LOCKERS	424
LCK404 – Locker Student Assignments	426
LCK405 – Locker Master List	428
MASS SCHEDULING MODULE	430
MSB432 – MSB Validation Report	432
OSM201 – STUDENT SCHEDULE ANALYSIS	434
OSM401 – Schedule Section List by Teacher	436
OSM402 – Schedule Section List by Room	437
OSM403 – Schedule Section List by Course	440
OSM404 – Class Analysis by Period and Course	442
OSM405 – Schedule Section List	444
OSM406 – Schedule Open Periods	446
OSM407 – Course Request Conflict Listing	448
OSM408 – Class Analysis By Course and Section	450
OSM409 – STUDENT COURSE REQUEST VERIFICATION LISTING	452
OSM411 – CLASS LIST	454
OSM414 - MASTER SCHEDULE BY DEPARTMENT	456
OSM415 - MASTER SCHEDULE BY ROOM	458
OSM416 – Sections Needed by Requests	460
OSM417 - DEPARTMENT SECTION LIST	462
OSM418 - ROOM SECTION LIST	464
OSM470 – Pre Schedule Edit List	466
OSM601 – CLASS REQUEST TOTALS	
OSM602 – STUDENT REQUEST EXCEPTION	
OSM603 – Open Periods by Grade and Period	472
OSM604 – SEAT TOTALS BY DEPARTMENT	474
OSM801 – STUDENT REQUEST EXCEPTION	
STU205 – STUDENT COURSE REQUEST PROFILE	478
MASTER SCHEDULE BUILDER REPORTS WITHIN MASS SCHEDULING	481
Accessing Master Schedule Builder Reports	
01 - ALTERNATE USAGE BY COURSE REPORT - AUBCR	
02 - ALTERNATE USAGE BY GRADE REPORT- AUBGSR	_
03 - Alternate Usage By Student Report – AUBSR	
04 - Category Courses Allocation Report - CCAR	488



05 - CATEGORY ROOM ALLOCATION REPORT – CARAR	
06 - Category Summary Report - CSR	491
07 - CATEGORY TEACHER ALLOCATION REPORT — CATA	494
08 – Class List Report – CLR	
09 - CONFLICT STUDENTS BY COURSE REPORT — CSBCR	498
10 - CONFLICT STUDENTS BY GRADE REPORT – CSBGR	500
11 - CONFLICT STUDENTS BY NAME REPORT— CSBNR	502
12 - Course Request Conflict Mtx Report – CRCMR	504
13 - COURSE ROOMS ALLOCATION REPORT — CRAR	506
14 - Course Tally Report – CTR	
15 - COURSE TEACHERS ALLOCATION REPORT — CTAR	
16 - Error Report – ER	512
17 - Free Rooms Report – FRR	514
18 - Free Students Report – FSR	516
19 - Free Teachers Report – FTR	
20 - Master Schedule Analysis Report – MSAR	520
21 - MASTER SCHEDULE BUILD SEQ REPORT – MSBSR	522
22 - Master Schedule Report – MSR	524
23 - MASTER SCHEDULE SECTIONS REPORT – MSSR	526
24 - Master Schedule Summary Report – MSSR	528
25 - Message Log Report - MLR	530
26 - PERIOD-LOAD STATS REPORT — PLSR	532
27 - ROOM SCHEDULE REPORT – RSR	534
28 - ROOM UTILIZATION REPORT — RUR	536
29 - RULES REPORT - RR	538
30 - SECTIONS SCHEDULED TIME ANALYSIS REPORT — SSTAR	540
31 - SECTIONS SCHEDULED-SEQ REPORT - SSR	542
32 - STUDENT PROPERTIES REPORT - SPR	
33 - STUDENT REQUESTS SUMMARY REPORT - SCRSR	546
34 - STUDENT SCHEDULE REPORT - SSR	548
35 - TEACHER ALLOCATION SUMMARY REPORT – TASR	
36 - TEACHER SCHEDULE REPORT – TSR	
37 - TEACHER UTILIZATION REPORT – TUR	
38 - Teacher Course Allocation Report - TCAR	556
39 - TIME STRUCTURE STATS REPORT - TSSR	558
PARENT MODULE	561
PVU202 – Parent Activation Key Letter	562
PVU401 – PARENT/STUDENT PORTAL ACTIVITY	564
SCHEDULE MODULE	567
MST401 – Section List by Course	568
MST402 – Section List by Teacher	
MST403 – Section List by Course and Term	572
MST406 – Open Periods	
MST408 – Class Analysis by Course and Section	
MST412 – CLASS LOAD ANALYSIS	
MST413 – STUDENT CURRENT SCHEDULE ANALYSIS	
MST414 - MASTER SCHEDULE BY DEPARTMENT	
MST415 - MASTER SCHEDULE BY ROOM	584
MST416 – DEPARTMENT SECTION LIST	586
MST417 – ROOM SECTION LIST	



MST801 – Program of Recitation Report	590
STU202 – STUDENT SCHEDULE	592
STU408 – CLASS LIST	594
STU414 – STUDENT SCHEDULE PREPRINTED CARDS	596
STU415 – STUDENT SCHEDULE LIST	598
STU419 – Section Seating Chart	600
STU420 – LUNCH COUNT TOTALS	602
STU810 – GRADE BOOK EXTRACT	604
STAFF MODULE	607
SUB401 – Substitute Teacher Slip	608
TCH401 – Staff Directory	
STUDENT MODULE	613
CNF201 – STUDENT CONFERENCE PROFILE	614
CNF201 – STUDENT CONFERENCE PROFILE  CNF601 – STUDENT CONFERENCE SUMMARY	
GRP201 – STUDENT GROUP PROFILE	
GRP202 – STUDENT GROUP PROFILE	
GRP401 – STUDENT GROUP LIST REPORT	
GRP402 – STUDENT GROUP LIST REPORT	
GRP410 – STUDENT LETTER PURCHASING REPORT	
NYR401 – Boundary Exception Students	
PVU203 – STUDENT ACTIVATION KEY LETTER	
REC201 – PERMANENT RECORD	
STU201 – Student Profile	
STU202 – STUDENT SCHEDULE	636
STU203 – SECONDARY WITHDRAWAL SLIP	638
STU206 – STUDENT WITHDRAWAL NOTICE	640
STU207 – STUDENT ENROLLMENT PROFILE	642
STU223 - SUMMONS REPORT	644
STU401 – Student List	646
STU402 – Student and Parent Directory	648
STU403 – STUDENT DIRECTORY BY STREET ADDRESS	650
STU404 – STUDENT BIRTHDAY LIST	652
STU406 – STUDENT HOUSEHOLD LIST	654
STU407 – MULTIPLE CHILD HOUSEHOLDS	656
STU410 – EMERGENCY CONTACT DIRECTORY	
STU412 – STUDENT ADD/DROP LIST	
STU416 – STUDENT ENROLLMENT VALIDATION	662
STU417 – STUDENT ID CARD	
STU421 - STUDENT ADD/DROP BY SECTION	
STU422 - STUDENT ADD/DROP BY TEACHER	
STU424 – STUDENT OLDEST OR YOUNGEST	
STU601 – STUDENT TOTALS	
STU602 – STUDENT ETHNIC DISTRIBUTION LIST	
STU604 – Daily Enrollment Totals Detail	
STU605 – Daily Enrollment Totals Summary	
STU801 – WITHDRAWAL/ENTRY SLIP	
STU802 – STUDENT MAILING LABELS	
STU803 – STUDENT HOUSEHOLD LABELS	
STU804 – GALILEO EXTRACT	
STU809 – EMERGENCY CLASS ROSTER	688



STU814 – Library Extract	690
TCH601 – STUDENT ENROLLMENT BY TEACHER	692
STUDENT PROGRAMS MODULE	695
ELL201 – ELL Section List	696
ELL402 – In District Total Semesters	697
PGM201 – STUDENT PROGRAM PROFILE	700
PGM401 – NEED LIST	702
PGM402 – Free and Reduced Meals List	704
PGM403 – ELL LIST	706
PGM408 – Student Programs List	708
PGM409 – STUDENT PROGRAM SUMMARY LIST	710
PGM801 – Tetra Data Extract	712
PGM415 – Special Education Census	714
SURVEY MODULE	717
SRV801 – Survey Results	718
SYSTEM MODULE	
JQE601 – JOB QUEUE EXECUTION TIMES	722
JQE602 – Jobs by Hour	723
JQE603 – JOBS BY TYPE	726
PAD601 – PAD SECURITY	727
PAD602 – User PAD Security	730
PAD603 – Business Object Security	
PAD604 – USER BUSINESS OBJECT SECURITY	
PRF601 – User Performance Statistics	
REV401 – USER GROUP USER LIST	
REV402 – User List	739
TEST HISTORY MODULE	743
TST401 – TEST ANALYSIS BY OBJECTIVE	
TST402 – Test Responses	
TST403 – CLASS TEST ANALYSIS	
TST404 – STUDENT LIST MISSING TEST	750



#### **Report Interface Overview**

Synergy generates the Report Interface screen when the user selects the desired report from the Navigation (or PAD) Tree or when selecting the report from the Menu on the Action Bar of a screen.

The Report Interface screen includes five tabs: Options, Sort/Output, Conditions, Selection, and Advanced. Selections on these tabs allow the user to customize the report results for their needs.



At the top of the Report Interface are four buttons:

**Print** will generate the report in the chosen format for printing from that application. Using the job queue option within Synergy SIS will provide the user the ability to reference and print the report later. The job queue is viewable by the individual user. Administration of the job queue for all users is provided for administrative staff as assigned by the district/school. **S** 

**Save Default** allows the user to save the options selected on the Options tab for later use. This option is based on the user preference but may also be designated for a group of users as desired by the school and/or district staff.

Reset Default is available if at any time the user desires to return to the default settings for a report.

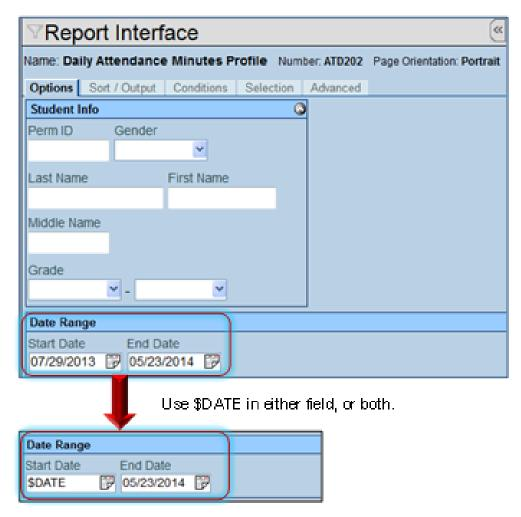
**Email Me** option emails the current user a PDF version of the selected report. The report is sent to the email used to create their user profile.

#### **\$DATE Variable**

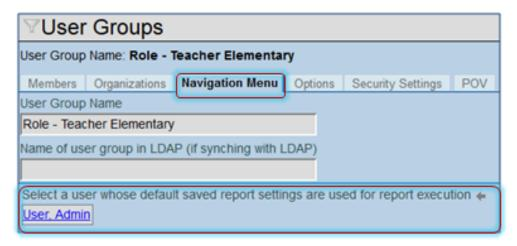
Where a Report Interface includes a date field, the \$DATE variable may be used to specify the current date as the date for which the report is run.

For example, ATD202 includes Start and End Dates for which to show daily attendance minutes.





The \$DATE variable is especially useful when teachers run reports from TeacherVUE, where the interface does not provide date fields. Select, for the teachers' user group, a user whose default report settings are used for report execution.



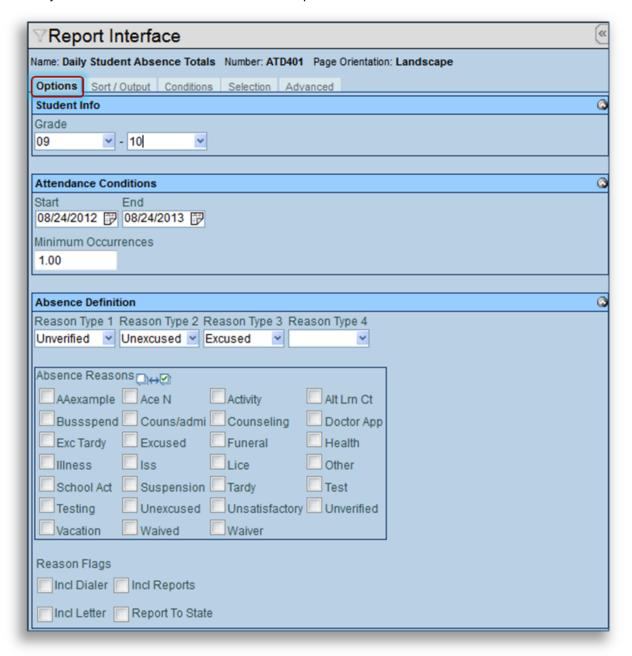
If that user's default settings for a report include the \$DATE variable, the current date is used whenever a member of the user group runs the report.



Following are the descriptions for each tab.

#### **Options Tab**

The Options tab identifies criteria specific to the report, including dates, codes, and descriptions, which the user may select to filter the results of the desired report.





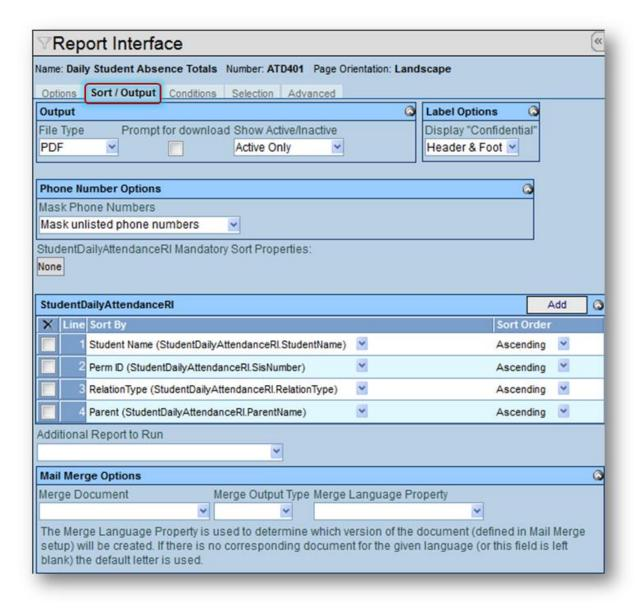
#### **Sort/Output Tab**

The Sort/Output tab allows for sorting the report results and providing options for the file output type.

The Prompt for download option prevents the report results from loading in a browser window and instead prompts to download the results directly to a directory.

The Show Active/Inactive option allows you to define the students to include in the report without changing your focus.

In most cases, the option to print *Confidential* on the report is also available. Mail Merge options and the printing of additional related reports are available for selected reports.





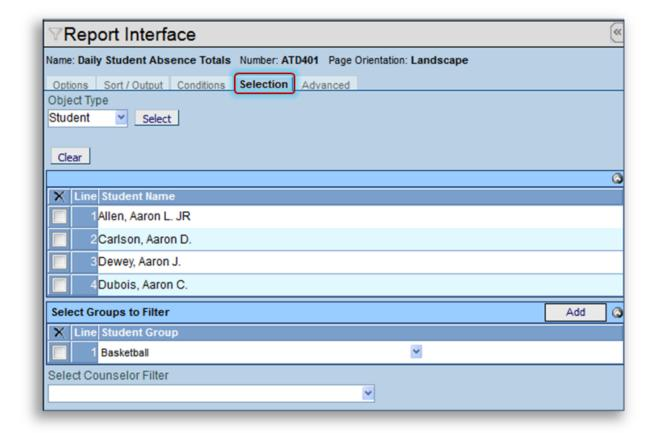
#### **Conditions Tab**

The Conditions tab allows specific data and value ranges.

#### **Selection Tab**

The Selection tab provides the user the ability to filter the report to include a given ad-hoc set of students, courses, sections, staff, etc. and to be filtered by student group.

NOTE: The CRS201, OSM801, and OSM407 reports do not support the student group filter.

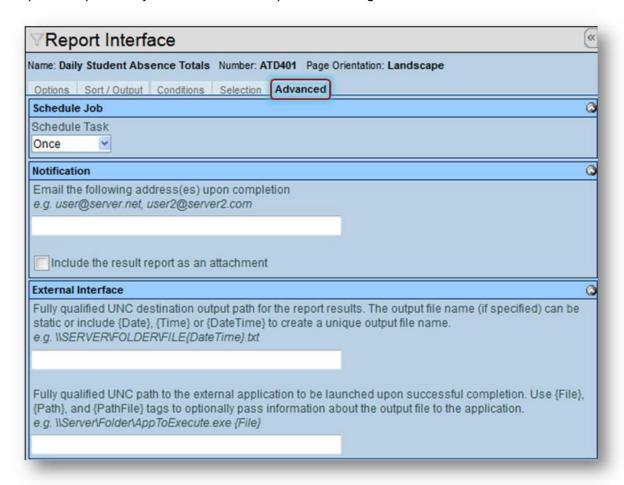




#### **Advanced Tab**

The Advanced tab provides options to schedule the report to be processed at intervals and to notify and send the report to designated users within the school district network.

Completed reports may also be saved and placed in designated server folders if desired.









### **Accommodations Module**

This section provides Accommodations module sample reports. The sample reports shown on the following pages include:

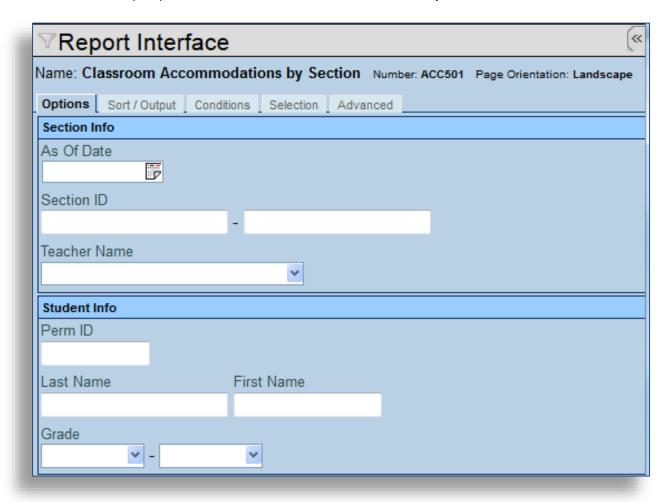
REPORT ID	DESCRIPTION
ACC501	Classroom Accommodations by Section
ACC502	Classroom Accommodations by Student
ACC503	Classroom Accommodations by Accommodation



#### **ACC501 - Classroom Accommodations by Section**

PAD Location: Synergy SIS>Accommodations>Reports

The ACC501 report prints a list of all classroom accommodations by section.



#### **Report Options:**

As Of Date: Date of report.

Section ID: Filter report output to include just the selected section ID range.

Teacher Name: Filter report output to include just the selected Teacher Name.

Perm ID: Filter report output to include just the specified student attached to the permanent ID.

Last Name: Filter report output to include just the students with the specified last name.

First Name: Filter report output to include just the students with the specified first name.

Grade: Filter report output by grade or range of grades.





## Hope High School Classroom Accommodations by Section

Year: 2013-2014 Report: ACC501

П	Section ID	Period	Course ID	Course Title	Teacher Name	Room Name
	00000001	1	AC10	Air Cond Tech	Jackson, Michael	101
Ш						

Student Name	SIS Number	Grade	Gender	Classroom Accommodation	Accommodation Source
Abbott, Billy C.	905483	12	M	GRP SIZE - Individual Instruction	504
				SET/ENV - Preferential Seating	504
				GRP SIZE - Small Groups	504
				FLEX SCH - Extended Time	504
Abel, Jones	132689	1.1	M	DICTATION - Dictation in English to Scribe	504
Hammond, Albert		1.1	M	SPELL AIDS - Spell Checker	504
Joseph R.	645681	1.1	M	SPELL AIDS - Spelling Dictionary	504

Printed by Brooks Sullivan at 08/15/2013 3:59 PM

Edupoint School District

Page 1 of 5

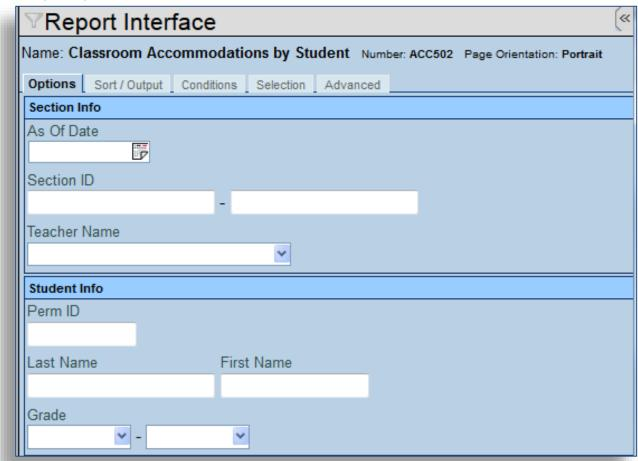


#### ACC502 - Classroom Accommodations by Student

PAD Location: Synergy SIS>Accommodations>Reports

The ACC502 report prints a list of all classroom accommodations by student. Each student's list of accommodations prints on a separate page.

#### **Report Options:**



As Of Date: Date of report.

Section ID: Filter report output to include just the selected section ID range.

Teacher Name: Filter report output to include just the selected Teacher Name.

Perm ID: Filter report output to include just the specified student attached to the permanent ID.

Last Name: Filter report output to include just the students with the specified last name.

First Name: Filter report output to include just the students with the specified first name.

Grade: Filter report output by grade or range of grades.





## Hope High School Classroom Accommodations by Student

Year: 2013-2014 Report: ACC502

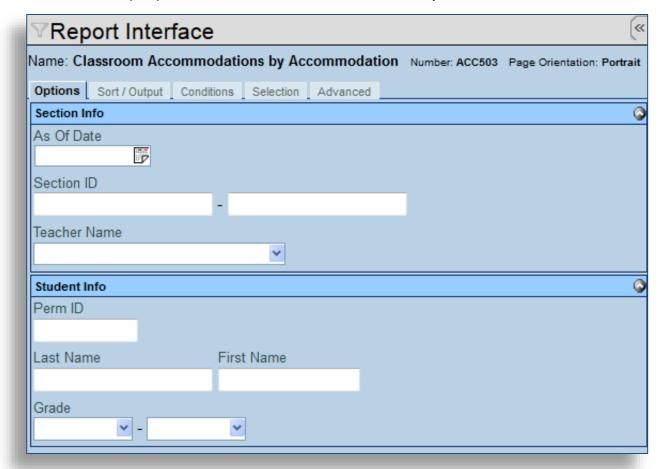
Student Name: Abbott, Billy C.	SIS Number: 905483	Grade: 12	Gender: M
Classroom Accommodation	Accommodation Source	:	
FLEX SCH - Extended Time	504		
GRP SIZE - Individual Instruction	504		
SET/ENV - Preferential Seating	504		
GRP SIZE - Small Groups	504		



#### **ACC503 - Classroom Accommodations by Accommodation**

PAD Location: Synergy SIS>Accommodations>Reports

The ACC503 report prints a list of all classroom accommodations by the accommodation.



#### **Report Options:**

As Of Date: Date of report.

Section ID: Filter report output to include just the selected section ID range.

Teacher Name: Filter report output to include just the selected Teacher Name.

Perm ID: Filter report output to include just the specified student attached to the permanent ID.

Last Name: Filter report output to include just the students with the specified last name. First Name: Filter report output to include just the students with the specified first name.

Grade: Filter report output by grade or range of grades.





Hope High School
Classroom Accommodations by Accommodation

Year: 2013-2014 Report: ACC503

Classroom Accommodation: FLEX SCH - Extended Time

Student Name	SIS Number	Grade	Gender	Accommodation Source
Abbott, Billy C.	905483	12	М	504
Anderson, John H.	912345	11	M	504
Ackerman, Nancy	954767	11	F	504
Bayless, Drew	983321	11	M	504

Printed by Brooks Sullivan at 08/15/2013 3:59 PM Edupoint School District

Page 1 of 5



#### **Attendance Module**

This section provides Attendance module sample reports. The sample reports shown on the following pages include:

iciude.	
REPORT ID	DESCRIPTION
	School Enrollment History Extract
ATD201	Daily Attendance Profile
ATD202	Daily Attendance Minutes Profile
ATD401	Daily Student Absence Totals
ATD402	Daily Attendance List
ATD403	Daily Absence List
ATD404	Daily Tardy List
ATD405	Daily Perfect Attendance List
ATD406	Daily Student List by Attendance
ATD407	End of Year Attendance List
ATD412	Student Gain Loss
ATD413	Class Reduction Summary
ATD414	Student Days Enrolled
ATD415	Attendance Audit List
ATD601	Daily Attendance Summary
ATD603	Monthly ADA Detail
ATD604	Monthly ADA Summary
ATD605	Cumulative Enrollment Totals
ATD608	Monthly ADM Summary
ATD616	Student Attendance Summary
ATD805	Attendance Letters
ATP201	Period Student Attendance Profile
ATP401	Period Attendance List
ATP402	Period Student Absence Totals
ATP403	Period Perfect Attendance List
ATP404	Period Class Attendance List
ATP405	Period Student List by Attendance
ATP406	Period Class Attendance Form
ATP407	Period Attendance Gaps by Teacher
ATP408	Period Attendance Gaps
ATP409	Period Absence Count
ATP410	Summer Attendance Report
ATP602	Period Sections Missing Attendance List



ATP603	Positive Attendance Summary
ATP604	Positive Attendance Audit
ATP605	Positive Attendance Totals
ATP606	Positive Attendance Summary Extended
ATP607	Positive Attendance Audit Extended
ATP608	Supplemental Instruction Summary
ATP609	Supplemental Instruction Detail
ATP801	Period Attendance Autodialer List
ATP802	Attendance Auto Dialer Report
CFG801	District Monthly Calendar Report
CFG802	School Monthly Calendar Report
STU409	Class Roster
STU411	Daily Class Attendance Minutes List
STU603	ADM Summary



#### **School Enrollment History Extract**

PAD Location: Synergy SIS>Attendance>Reports Daily>Extract

♥School En	rollment History Extra	act (
Generate Extract		
Time Frame		O Data Settings
Day of Year		Comparison Year
		<u> </u>
Days Back from Toda	зу	Enrollment Group
		<u> </u>
FTE Override	<u></u>	
FTE	Grade⊕↔	
	□PS□K □	
	□04 □05 □0	
Schools Using School		11 🗖 12 🗖 12+
	lule-based FTE□↔② οl □ High School □ Middle School Γ	Chasial School
		Special School
	er Code Exclusion Filters	
Register Code □↔ ✓		F500 5 # # 00 11 1 F1 11 1
□ A - Autism	☐ ED- Emotionally Disabled	□ EDP - Emotionally Disabled - □ HI - Hearing Separate Private Facility (EDP) Impairment
☐ MD - Multiple Disabilities	☐ MDSSI - Multiple Disabilities - Severe Sensory Impairment	☐ MIMR - Mild Mental Retardation ☐ MOMR - Moderate Mental Retardation
OHI - Other Health Impairment	☐ OI - Orthopedic Impairment	☐ PMD - Preschool Moderate ☐ PSD - Preschool Delay Severe Delay
PSL - Preschool	C Decides Education	□ SMD Severe Mental
Language	☐ Regular Education	SLD - Specific Learning Disabled Retardation
☐ TBI - Traumatic Brain Injury	□ VI - Visual Impairment	
Enrollment Register (	Code Exclusion Filters	(
Register Code □↔ ✓	<u> </u>	
□ A - Autism	☐ ED- Emotionally Disabled	□ EDP - Emotionally Disabled - □ HI - Hearing Separate Private Facility (EDP) Impairment
☐ MD - Multiple Disabilities	MDSSI - Multiple Disabilities - Severe Sensory Impairment	☐ MIMR - Mild Mental Retardation
COHI - Other	☐ OI - Orthopedic Impairment	☐ PMD - Preschool Moderate ☐ PSD - Preschool
Health Impairment  PSL - Preschool	☐ Regular Education	Delay Severe Delay  SLD - Specific Learning Disabled Detactation
Language ☐ TBI - Traumatic		Retardation
Brain Injury	□ VI - Visual Impairment	
	n Payer Code Exclusion Filter	Enrollment Tuition Payer Code Exclusion Filter
Tuition Payer Code	ù↔ <mark>⊻</mark>	Tuition Payer Code □↔☑
III All Officers	☐ Eligible for state ☐ Foreign inding exchange studen	□ All others □ Eligible for state □ Foreign funding exchange student
	Ineligible for Non-district	☐ Foreign ☐ Ineligible for ☐ Non-district
exchange student st	ate funding resident  Tuitioned out	exchange student state funding resident  Privately paid Tuitioned out
Privately paid 1	Tulioned out	I Privately paid I Tultioned out



	c+ud	ont Enrollmont U	ictory F	vtract			
School SISNum Name	Grade	ent Enrollment H ProgramCode		Rifact PayerCod	e	Exclud	leAdaAdm
MembershipTot FTE	ADM40	ADM100 ADMYTD	DOYst	DATEST	DOYen	DATEen	
EnterDate LeaveDa		LeaveCode	Mem40	Mem100	MemYTD		
Adams Elementary 40.00 1.00 1.00	2007003 0	39 Abbona, 0.40 1	Gina 08/13/2	03 007	01 40	1 10/15/	2007
08/13/2007	U	40.00 0	40.00	007	40	10/13/	2007
Adams Elementary	2007014		Vanessa	М.	K	01	1
16.50 0.50	0.41	0 0.16	8	08/22/2		40	
10/15/2007 08/22/2			16.50	0	16.50		20.00
Adams Elementary 0.50 0.50 0	5023 0.20	Agua, Susana 1 08/13/2	K 007	1000 40	1 10/15/2	007	20.00
08/13/2007	0.20	20.00 0	20.00	40	10/13/2	007	
Adams Elementary	2530	Aguilar, Asa K.		0003	1		40.00
1.00 1.00 0	0.40	1 08/13/2	007	40	10/15/2	007	
08/13/2007	222	40.00 0	40.00	0003	1		40.00
Adams Elementary 1.00 1.00 0	222 0.40	Aguilar, Ian S. 1 08/13/2	04 007	0003 40	1 10/15/2	007	40.00
08/13/2007	0.40	40.00 0	40.00	40	10/13/2	007	
Adams Elementary	3002	Aguirre, Bronso	n M.	01	0000	Α	
40.00 1.00 1.00	0	0.40 1	08/13/2	007	40	10/15/	2007
08/13/2007	2000	40.00 0	40.00	0002			40.00
Adams Elementary 1.00 1.00 0	3988 0.40	Ahumada, Jean 1 08/13/2	03	0002 40	A 10/15/2	007	40.00
08/13/2007	0.40	40.00 0	40.00	40	10/13/2	007	
Adams Elementary	3111	Aispuro, Alandr	o J.	02	0001	1	
40.00 1.00 1.00	0	0.40 1	08/13/2	007	40	10/15/	2007
08/13/2007	4022	40.00 0	40.00	0.2	Λ1	1	
Adams Elementary 36.00 1.00 0.90	4022 0	Aispuro, Susan 0.36 5	08/17/2	03 007	01 40	10/15/	2007
08/17/2007	U	36.00 0	36.00	007	40	10/13/	2007
Adams Elementary	3056	Aispuro, Vincen		04	0003	1	
40.00 1.00 1.00	0	0.40 1	08/13/2	007	40	10/15/	2007
08/13/2007	140	40.00 0	40.00	0003	1		40.00
Adams Elementary 1.00 1.00 0	140 0.40	Alamillo, Ilsa 1 08/13/2	04	0003 40	1 10/15/2	007	40.00
08/13/2007	0.40	40.00 0	40.00	40	10/13/2	007	
Adams Elementary	359	Alba, Brynn C.	04	0003	1		40.00
1.00 1.00 0	0.40	1 08/13/2		40	10/15/2	007	
08/13/2007	360	40.00 0	40.00	0004	1		40.00
Adams Elementary 1.00 1.00 0	0.40	Alba, Ester M. 1 08/13/2	05 007	40	1 10/15/2	007	40.00
08/13/2007	0.40	40.00 0	40.00	40	10/13/2	007	
Adams Elementary	3044	Aldana, Alan E.		0001	1		40.00
1.00 1.00 0	0.40	1 08/13/2		40	10/15/2	007	
08/13/2007 Adams Elementary	2399	40.00 0 Alfaro, Ruth A.	40.00	0005	1		40.00
1.00 1.00 0	0.40	1 08/13/2		40	10/15/2	007	40.00
08/13/2007	01.0	40.00 0	40.00		10, 15, 2	007	
Adams Elementary	5640	Allen, Pula	02	01	1		32.00
1.00 0.80 0	0.32	9 08/23/2	007	40	10/15/2	007	
08/23/2007 Adams Elementary	199	32.00 0 Allen, Samson L	32.00	02	0002	Δ	
40.00 1.00 1.00	0	0.40	08/13/2		40	10/15/	2007
08/13/2007	_	40.00 0	40.00			,,	
Adams Elementary	5600	Allen, Zia	06	01	1		32.00
1.00 0.80 0	0.32	9 08/23/2		40	10/15/2	007	
08/23/2007 Adams Elementary	2290	32.00 0 Andrade, Alex	32.00 03	0002	1		40.00
1.00 1.00 0	0.40	1 08/13/2		40	10/15/2	007	10.00
08/13/2007		40.00 0	40.00				
Adams Elementary	2001	Andrus, Douglas		K	0000	A	2007
20.00 0.50 0.50 08/13/2007	0	0.20 1 20.00 0	08/13/2 20.00	UU /	40	10/15/	2007
Adams Elementary	2	Anthony, Rana E		02	01	1	
	-	, , nana L	-			_	

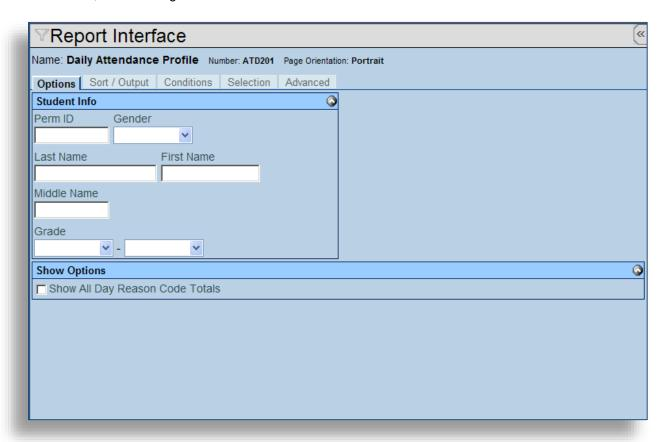
Page 1



#### **ATD201 – Daily Attendance Profile**

PAD Location: Synergy SIS>Attendance>Reports Daily>Individual

The ATD201 report prints the student's demographic and custodial information in conjunction with attendance information. This report may be filtered to print by individual student or grade level. ATD201 is utilized by counselors, school and government authorities to review absenteeism.



#### **Report Options:**

Perm ID: Filter report output to include just the specified student attached to the permanent ID.

Gender: Filter report output to include just the selected gender group.

Last Name: Filter report output to include just the students with the specified last name.

Middle Name: Filter report output to include just the students with the specified middle name.

First Name: Filter report output to include just the students with the specified first name.

Grade: Filter report output by grade or range of grades.





### Adams Elementary Daily Attendance Profile

Year: 2010-2011 Report: ATD201

Student Information Student Name Aaron, Ian	Perm ID 129442	Gende M	Grade 04	Home Addres	s	Aaron
Last Name Goes By	Nick Name Joe	-	o4/13/200	1954 S Val Mesa, AZ 8		, O
Phone 480-555-1214	Home Language Filipino	Resolved Hispan	ic	Enter Date 08/31/2010	Leave Date	an

Mother Aaron, Kathleen	Home Type	Pho 4	ne 80-555-1214	Extension	
✓ Contact Allowed	✓ Has Custody	Lives With Ed. Rights		✓ Mailings Allowed	
Father Aaron, Phillip	Phone Type Cell	Pho 4	ne 80-555-6767	Extension	
✓ Contact Allowed	✓ Has Custody	Lives With	✓ Ed. Rights	✓ Mailings Allowed	

Date 09/07/2010	Reason 1 Tardy	Amount 1 0.50	Arrival Time	Depart Time	Minutes Attend			
	Reason 2	Amount 2	Note					
Date 09/09/2010	Reason 1 Illness	Amount 1 0.50	Arrival Time	Depart Time	Minutes Attend			
	Reason 2 Illness	Amount 2 0.50	Note					
Date 09/13/2010	Reason 1 Tardy	Amount 1 0.50	Arrival Time	Depart Time	Minutes Attend			
	Reason 2	Amount 2	Note	Note				
Date 09/24/2010	Reason 1 Unverified	Amount 1 1.00	Arrival Time	Minutes Attend				
	Reason 2	Amount 2	Note	Note				
Date 10/04/2010	Reason 1 Suspension	Amount 1 1.00	Arrival Time	Depart Time	Minutes Attend			
	Reason 2	Amount 2	Note	Note				
Date 10/05/2010	Reason 1 Suspension	Amount 1 1.00	Arrival Time	Depart Time	Minutes Attend			
	Reason 2	Amount 2	Note					
Date 10/06/2010	Reason 1 Suspension	Amount 1 1.00	Arrival Time	Depart Time Minutes Attend				
	Reason 2	Amount 2	Note	Note				
Date 10/13/2010	Reason 1 Unverified	Amount 1 1.00	Arrival Time	Depart Time	Minutes Attend			
	Reason 2	Amount 2	Note	Note				
Date 10/14/2010	Reason 1 Unverified	Amount 1 1.00	Arrival Time	Depart Time	Minutes Attend			
	Reason 2	Amount 2	Note					

Printed by Admin User at 05/24/2011 2:55 PM Edupoint School District

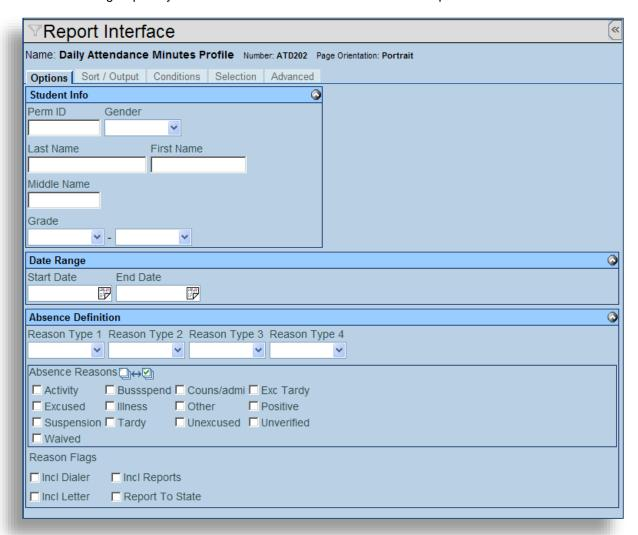
Page 1 of 4



#### **ATD202 - Daily Attendance Minutes Profile**

PAD Location: Synergy SIS>Attendance>Reports Daily>Individual

The ATD202 report is designed for students who are classified for attendance by minutes. The attendance information is grouped by week. School attendance staffs utilize this report.



#### **Report Options:**

Perm ID: Filter report output to include just the specified student attached to the permanent ID.

Gender: Filter report output to include just the selected gender group.

Last Name: Filter report output to include just the students with the specified last name.

First Name: Filter report output to include just the students with the specified first name.

Middle Name: Filter report output to include just the students with the specified middle name.

Grade: Filter report output to include just the selected grade or grade range.

Date Range Start/End: Includes absences that fall within the date range indicated.

Absence Definition: Select reason codes to filter data included in the report. Selecting a type will include all reasons that match the selected type. Selecting a reason flag will include all reasons that are tagged with the selected reason flag.



## Adams Elementary Year: 2007-2008 Daily Attendance Minutes Profile Report: ATD202

_	t Name ron, lan		Perri 1:	n ID <b>29442</b>			der Grade <b>K</b>	Track	Home Address					
ast Name Goes By Smith			Alias Bobby			04/14/1998			1955 S Val Vista Dr Mesa, AZ 85204					
hone <b>480</b>	-555-2648		Langu			Ethnic Cod White			r Date 3/13/2007	Leave Date				
Custo	odial Information													
Mothe Aar	on, Kathleen		e Type me		Phone 48	0-555-6	767	Extension						
	✓ Conract Allowed	✓ Has Cust		<b>✓</b> Lives			Rights	<b>✓</b> Mail	ings Allowed					
ather <b>Aar</b>	on, Phillip	Phon	e Type		Phone 48	0-555-6	767	Extension						
[	Contact Allowed	☐ Has Oust	ody	Lives	With	☐ Ed	Rights	<b>✓</b> Mail	lings Allowed					
Wee	ek Date N	linutes		Week [	Date	Minu	tes	Wee	k Date	Minutes				
1	08/13/2007	50		6 0	9/17/200	7	50	11	10/22/2007	50				
	08/14/2007	40		(	9/18/200	7			10/23/2007	40				
	08/15/2007	30		c	9/19/200	7	2		10/24/2007	30				
	08/16/2007	50			9/20/200	7	50		10/25/2007	50				
	08/17/2007	40			9/21/200	7	-		10/26/2007	40				
		210					100			210				
2	08/20/2007	50		7 0	9/24/200	7	50	12	10/29/2007	50				
	08/21/2007	40		(	9/25/200	7	40		10/30/2007	40				
	08/22/2007	15			9/26/200	7	30		10/31/2007	30				
	08/23/2007	50		(	9/27/200	7	50		11/01/2007	50				
	08/24/2007	40		(	9/28/200	7	40		11/02/2007	40				
		195					210			210				
3	08/27/2007	50		8 1	0/01/200	7	50	13	11/05/2007	50				
	08/28/2007	40			10/02/200	7	40		11/06/2007	40				
	08/29/2007	30		1	0/03/200	7	30		11/07/2007	30				
	08/30/2007	50		1	0/04/200	7	50		11/08/2007	50				
	08/31/2007	40		1	10/05/200	7	40		11/09/2007	40				
		210					210			210				
4	09/03/2007	100		9 1	0/08/200	7	50	14	11/12/2007	50				
	09/04/2007	40		1	10/09/200	7	40		11/13/2007	40				
	09/05/2007	30		1	0/10/200	7	30		11/14/2007	30				
	09/06/2007	25		1	0/11/200	7	50		11/15/2007	50				
	09/07/2007	40		1	0/12/200		40		11/16/2007	40				
		135					210			210				
5	09/10/2007	50		10 1	0/15/200	7	50	15	11/19/2007	50				
	09/11/2007	40		1	0/16/200	7	40		11/20/2007	40				
	09/12/2007	30		1	0/17/200	7	30		11/21/2007	30				
	09/13/2007	50		1	0/18/200	7	25		11/22/2007	50				
	09/14/2007	40		1	0/19/200	7	40		11/23/2007	40				
		210					185			210				

Edupoint School District

Printed by Admin User at 03/06/2008 8:29 AM

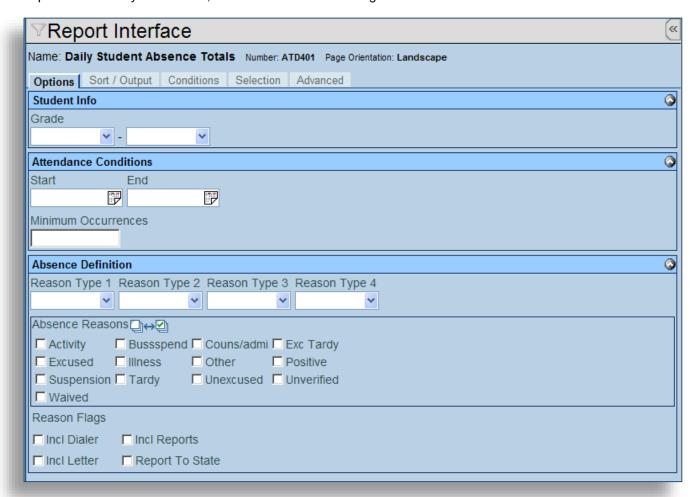
Page 1 of 3



#### **ATD401 - Daily Student Absence Totals**

PAD Location: Synergy SIS>Attendance>Reports Daily>Summary

The ATD401 report prints a list of students who meet the minimum occurrence of absences within a select date range. The user can select specific absences to filter the students to be included in the report. This report is utilized by attendance, administrative and teaching staff.



#### **Report Options:**

Grade: Filter report output to include just the selected grade or grade range.

Date Range Start/End: Includes absences that fall within the date range indicated.

Minimum Occurrences: Filter the students to be listed on report by the minimum number of attendance occurrences.

Absence Definition: Select reason codes to filter data included in the report. Selecting a type will include all reasons that match the selected type. Selecting a reason flag will include all reasons that are tagged with the selected reason flag.





# Adams Elementary Daily Student Absence Totals Students With 1.00 or More Absences From 08/30/2010 to 06/03/2011

Year: 2010-2011 Report: ATD401

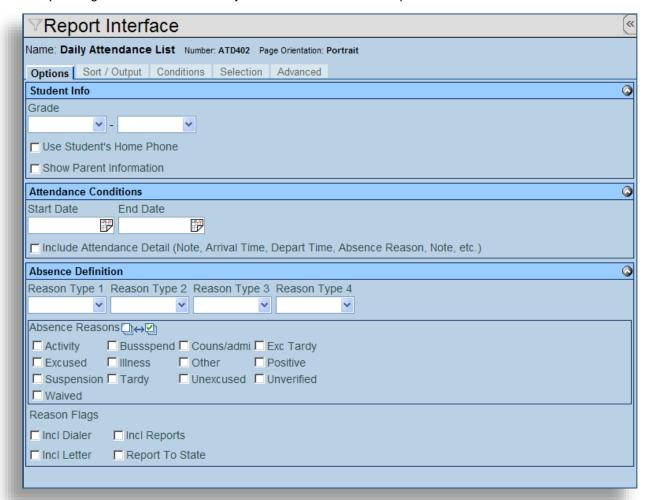
Student Name	Perm ID	Grade	Parent	Phone	Ext	C.Pox	Excus	iliness Lice	Mess	Other	<b>bade</b> t	Suspension	excused Unver	Days
Alejandrez, Willie JR	992706	03	Alejandrez, Larry Gomez, Norma	480-555-8655						1.00	0.50		1.00	2.50
Amador, Gregory	136119	03	Amador, Kenneth	480-555-9844				1.00						1.00
Amador, Gregory	130119	03	Bugarin, Kelly	480-555-9844				1.00						1.00
Anderson, Sean R.	170754	03	bugann, Kelly	400-333-3044				1.00						1.00
Angulo, Daniel A.	120743	02	Quintero, Laura	480-555-6898				1.00					1.00	1.00
ringulo, Galilei re	120140	V.	Saldivar, Jeffrey	480-555-6898									.1.00	1.00
Antonio Gonzalez, Jam-	105613	03	Antonio, Willie	400-303-0030			0.50	1.00				0.50	5.00	7.00
onone contest, san-	100010		Gonzales, Denise	480-555-8343								0.00	0.00	-
Armendariz, Terry	112523	03	Armendariz, Arthur	480-555-2844			4.00						2.00	6.00
and and			Cervantes, Laura	480-555-2844										-
Avila, Pamela A.	169391	02	Avila, Jack				2.00							2.00
			Avila, Christina	602-555-2465										
Bahena, Joshua	129454	03	Bahena, Clarence	480-555-9844			1.00	1.00					5.00	7.00
	100000		Lopez Contreras, Julie										3333	-
Bailey, Debra T.	129459	02	Bailey, Kenneth	480-555-6898				2.00						2.00
		1770	Bailey, Beverly	480-555-1827										200
Baker, Carlos W.	151640	03	Baker, Pamela	480-555-4844				2.50						2.50
(Barnes, Andrea)	136133	02	Barnes, Willie	480-555-6615				1.00						1.00
			Jaskiewicz, Mary	480-555-6615										2575.00
Baucom, Samuel D.	131695	02	Baucom, Elizabeth	480-555-6668			2.00							2.00
Beltran, Jacqueline G.	135606	02	Beltran, Albert	480-555-0221									1.00	1.00
			Beltran, Julia											2000
Beltran Gonzalez, Thon	129461	02	Gonzalez, Bobby	480-555-8726			1.00	2.00						3.00
			Gonzalez, Sara	480-555-0452										
Benallie, Kathleen	165072	03	Benallie, Jack	480-555-7840									1.00	1.00
			Kitcheyan, Linda	480-555-7840										
Benallie, Kelly	165078	02	Benallie, Fred	480-555-7840			1.00							1.00
			Kitcheyan, Stephanie	480-555-7840										A222
Bogan, Carlos E.	148253	03	Bogan, Cheryl	480-555-6593			1.00		1.00					2.00
Boxrud, Shawn R.	113615	03	Boxrud, Paul	480-555-9682			1.00							1.00
			Boxrud, Julia	480-555-7835									2000	000
Bradley, Linda R.	147414	03	Goy, Walter	623-555-9941				3.00					1.00	4.00
			Tohannie, Sharon											20.3
Bustamante, Aaron	130333	03	Bustamante, Craig	480-555-5615				2.00					5.00	7.00
	1000000	12.0	Bustamante, Donna	480-555-2893										
Camacho, Gregory K.	150021	02	Camacho Rojas, Benj.										1.00	1.00
			Rojas, Diana	480-555-2649										0.0
Carmona, Helen B.	114681	03	Carmona, Patrick	480-555-2593				1.00						1.00
A. I			Guillen, Gloria	480-555-1649										
Celaya, Karen R.	132505	03	Celaya, Harold	480-555-1615			1.00	2.00						3.00
			Celaya, Diana	480-555-8628										- 1



#### **ATD402 – Daily Attendance List**

PAD Location: Synergy SIS>Attendance>Reports Daily>List

The ATD402 report lists students who have absences within a given date range. This report is utilized by school attendance clerks and teachers to review absences and for parent contact. Student phone number and parent/guardian information may also be included on this report.



#### **Report Options:**

Grade: Filter report output to include just the selected grade or grade range.

Use Student's Home Phone: This option will include student home phone number.

Show Parent Information: This option will include the relationship, parent name, phone number type, and phone number of parent/guardian.

Date Range Start/End Date: Includes absences that fall within the date range indicated

Include Attendance Detail: This option will include additional information recorded that is related to the absence.

Absence Definition: Select reason codes to filter data included in the report. Selecting a type will include all reasons that match the selected type. Selecting a reason flag will include all reasons that are tagged with the selected reason flag.





#### Adams Elementary Daily Attendance List

From 08/30/2010 to 06/03/2011

Year: 2010-2011 Report: ATD402

Student Name	Perm ID	Grade	Gender	Date	Reason 1	Amt 1	Reason 2	Amt 2
Aaron, Theresa	126855	01	Female	09/21/2010	Illness	1.00		
Acuna, John J.	145769	01	Male	12/30/2010	Excused	1.00		
				03/18/2011	Unverified	1.0		
Alvarez Hernande, Lois	137627	01	Female	03/18/2011	Unverified	1.0		
Avila, Judith F.	169430	01	Female	10/05/2010	Excused	1.00		
				10/07/2010	Excused	1.00		
				10/11/2010	Illness	1.00		
				06/01/2011	Unverified	1.00		
Begay, Lisa M.	142305	01	Female	10/11/2010	Excused	1.00		
Beltran Del Rio, Anthony	144565	01	Male	09/30/2010	Illness	1.00		
				10/11/2010	Illness	1.00		
				10/20/2010	Unverified	1.00		
				11/23/2010	Unverified	1.00		
				12/01/2010	Unverified	1.00		
Beltran Del Rio, Kathy	144574	01	Female	09/30/2010	Illness	1.00		
•				10/01/2010	Illness	1.00		
Benallie, Joyce C.	157760	01	Female	09/17/2010	Excused	1.00		
				09/24/2010	Excused	1.00		
				09/28/2010	Excused	1.00		
				09/30/2010	Excused	1.00		
				10/01/2010	Excused	1.00		
Benitez, Lawrence	124713	01	Male	09/03/2010	Excused	1.00		
		1000		09/21/2010	Excused	1.00		
				10/04/2010	Excused	1.00		
				06/01/2011	Unverified	1.00		
Bogan Walker, Kenneth	151708	01	Male	09/28/2010	Message	1.00		
bogair Walker, Neimeur	101700	01	maic	10/04/2010	Excused	1.00		
				10/14/2010	Excused	1.00		
Bradley, Janet E.	166932	01	Female	03/18/2011	Unverified	1.00		
Bryant, Samuel M.	148307	01	Male	10/08/2010		1.00		
bryant, Samuel W.	140307	.01	Male.	12/30/2010	Message Illness	1.00		
Cain, Edward T.	108563	01	Male			1.00		
Cain, Edward 1.	100003	01	maie	09/17/2010	Illness			
Orderes Isra D	440074	04	Female	10/11/2010	Illness	1.00		
Cardenas, Joan R.	149971	01	Female	06/01/2011	Unverified	1.00		
Carmona, Shirley B.	141708	01	Female	03/18/2011	Unverified	1.0		
Castro, Jonathan I.	116476	01	Male	09/13/2010	Illness	1.00		
				09/23/2010	Illness	1.00		
			2010	03/18/2011	Unverified	1.0		
Caviness, William M.	151321	01	Male	09/06/2010	Excused	1.00		
				09/16/2010	Message	1.00		
				09/30/2010	Message	1.00		
				10/11/2010	Message	1.00		
Chamness, Martha E.	149112	01	Female	09/14/2010	Illness	1.00		
				09/17/2010	Message	1.00		
				10/04/2010	Illness	1.00		
				10/11/2010	Excused	1.00		
				12/01/2010	Unverified	1.00		
	129849		Male					

Printed by Admin User at 05/24/2011 2:59 PM

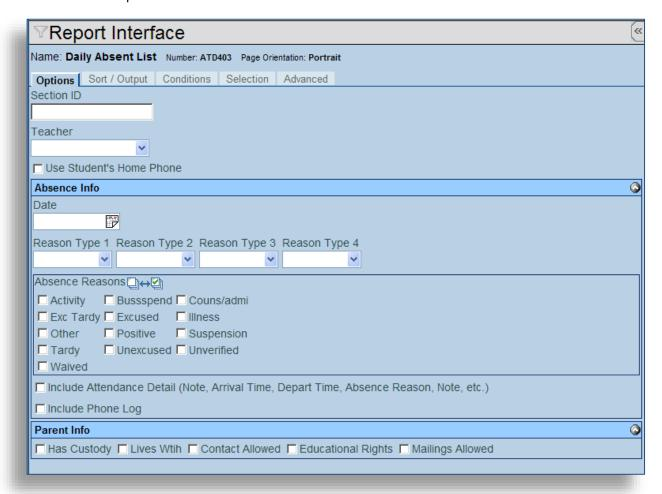
Edupoint School District



#### ATD403 - Daily Absent List

PAD Location: Synergy SIS>Attendance>Reports Daily>List

The ATD403 contains a list of students that have an absence on the selected date. This report groups the student data by section or teacher. School attendance staff and teachers utilize this report for confirmation of absence and for parent contact.



#### **Report Options:**

Section ID: Filter report output to include just the selected section ID.

Teacher: Filter report output to include just the selected teacher.

Use Student's Home Phone: This option will include student home phone number.

Date: Date of report.

Absence Definition: Select reason codes to filter data included in the report. Selecting a type will include all reasons that match the selected type. Selecting a reason flag will include all reasons that are tagged with the selected reason flag.

Include Attendance Detail: This option will include additional information recorded that is related to the absence.

Include Phone Log: Select this option to print all phone numbers listed for the parent/guardian.





### Adams Elementary Daily Absent List

05/18/2011

Year: 2010-2011 Report: ATD403

Section: 0102		Teacher: C	Carroll,	Natalie		Roor	m: 0002	
Student Name	Perm ID	Grade	Gender	Relation	Parent Name	Туре	Phone	Extn
Antonio Gonzalez, James D.	105613	03	Male	Father	Antonio, Willie			
				Mother	Gonzales, Denise	Work	602-555-0725	
						Home	480-555-8343	
Bustamante, Aaron	130333	03	Male	Father	Bustamante, Craig	Work	480-555-1968	
						Home	480-555-5615	
				Mother	Bustamante, Donna	Home	480-555-5615	
						Cell	480-555-6707	
						Work	480-555-2893	
Chavez, Carl E.	134653	03	Male	Step-Father	Zarrazola, Benjamin	Cell	480-555-8217	
						Work	480-555-3827	
						Home	480-555-3833	
				Mother	Zarrazola, Teresa	Home	480-555-3833	
Jackson, Dorothy P.	133258	03	Female	Father	Jackson, Larry			
				Mother	Jackson, Marilyn	Cell	480-555-4232	
						Home	480-555-0000	
						Work	480-555-4232	
				Father	Whipple, Frank	Work	602-555-3234	
						Home	480-555-0000	

Printed by Admin User at 05/24/2011 3:02 PM

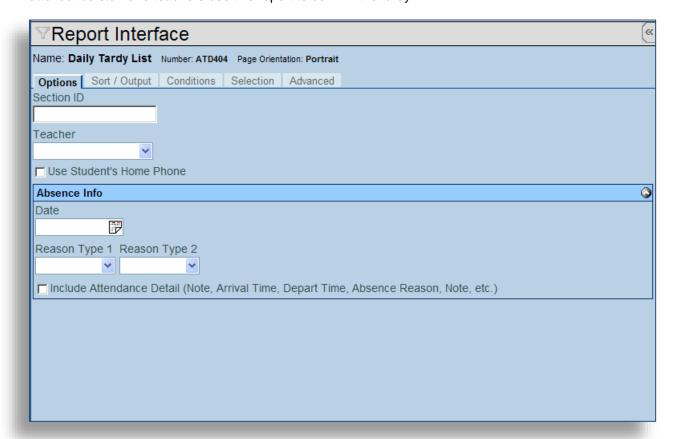
Edupoint School District



#### **ATD404 – Daily Tardy List**

PAD Location: Synergy SIS>Attendance>Reports Daily>List

The ATD404 report prints a student tardy list for a given date. It may be printed by section or teacher. School attendance staff and teachers use this report to confirm the tardy.



#### **Report Options:**

Section ID: Filter report output to include just the selected section.

Teacher: Filter report output to include just the selected teacher.

Use Student's Home Phone: Select this option to print the student's phone number.

Date: Date of report.

Absence Reason Type 1 and 2: Select reason type to filter data included in the report.

Include Attendance Detail: This option will include additional information recorded that is related to the absence.



Year: 2010-2011 Report: ATD404

Work 480-555-0615

480-555-0615



#### Adams Elementary Daily Tardy List

05/18/2011

Section 0102	Period 1	O300	Course Title 3/4 Grade		Teacher Carroll, Na	atalie	Room 0002	
Student Name	Pe	erm ID	Grade Gender	Relation	Parent Name	Туре	Phone	Extn
Bustamante, Aaron	13	0333	03 Male	Father	Bustamante, Craig	Work	480-555-5615	
				Father	Bustamante, Craig	Home	480-555-5615	
				Mother	Bustamante, Donna	Home	480-555-2893	
				Mother	Bustamante, Donna	Cell	480-555-2893	
				Mother	Bustamante, Donna	Work	480-555-2893	
Valle, Jane L.	15	2380	03 Female	Father	Valle, Harry	Home	480-555-0464	
				Mother	Ruiz, Louise	Home	480-555-0464	
Werito, Gerald L.	14	5377	03 Male	Mother	Williams, Andrea	Cell	480-555-0000	
				Mother	Williams, Andrea	Work	480-555-0000	
				Mother	Williams, Andrea	Home	480-555-0000	
				Father	Werito, Adam	Home	480-555-0615	

Father

Father

Werito, Adam

Werito, Adam

Printed by Admin User at 05/24/2011 3:04 PM

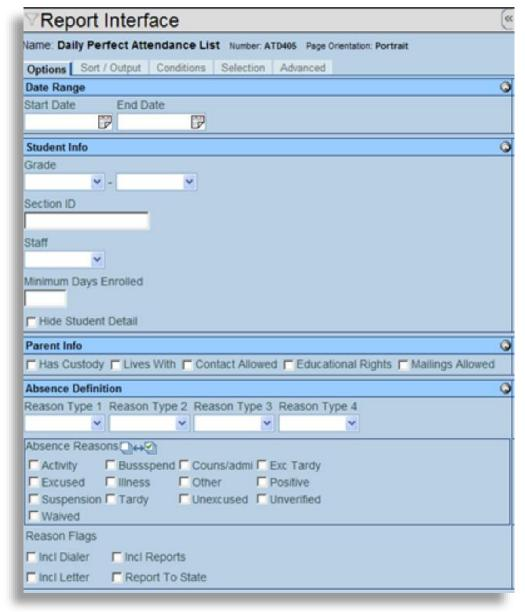
Edupoint School District



#### **ATD405 – Daily Perfect Attendance List**

PAD Location: Synergy SIS>Attendance>Reports Daily>List

The ATD405 report prints a list of students with perfect attendance as determined by selected options.



#### **Report Options:**

Date Range Start/End: Includes absences that fall within the data range indicated.

Grade: Filter report output to include just the selected grade or grade range.

Section ID: Filter report output to include just the selected section.

Staff: Filter report output to include just the selected staff.

Minimum Days Enrolled: filter students meeting select minimum days of school enrollment.

Hide Student Detail: Excludes all personal information.

Parent Info: Filters

report output of parent/guardian will be included on the report. Selections made here are only affected when the hide student detail option is not selected. Absence Definition: Select reason codes to filter data included in the report. Selecting a type will include all reasons that match the selected type. Selecting a reason flag will include all reasons that are tagged with the

selected reason flag.





# Adams Elementary Daily Perfect Attendance List From 08/30/2010 to 05/24/2011

Year: 2010-2011 Report: ATD405

Section 0102	Period 1	Course ID 0300		se Title Grade		Carroll, Na	talie	Room 0002
Student Name	P	erm ID	Grade	Gender	Relation	Parent	Phone	Ext
Baker, Carlos W.	15	1640	03	Male	Mother	Baker, Pamela	480-555-4	844
Jolley, Wayne S.	13	1024	03	Male	Father	Jolley, Juan	480-555-0	217
					Mother	Jolley, Maria	480-555-0	217
Mancera Herrera, Ka	athryn 15	6774	03	Female	Mother	Herrera, Jacqueline	480-555-5	969
					Father	Mancera Carrillo, Juan	480-555-5	969
Martinez, Henry E.	14	18655	03	Male	Mother	Martinez, Sharon	602-555-8	413
Valle, Jane L.	15	2380	03	Female	Mother	Ruiz, Louise	480-555-0	464
					Father	Valle, Harry	480-555-0	464
Vanetten, Shirley N.	12	9844	03	Female	Father	Vanetten, Ernest	480-555-2	610
					Mother	Vanetten, Joyce	480-555-8	834
Vega Gonzalez, Jus	tin D. 14	3418	03	Male	Mother	Gonzalez Chavez, Ruby	480-555-7	600
					Father	Vega Orozco, Aaron	480-555-7	600
Vela, Bonnie M.	12	6823	03	Female	Mother	Vela, Amy	602-555-8	277
					Father	Vela, Joseph	480-555-0	296
Walker, Jean C.	15	0747	03	Female	Mother	Harris, Cynthia	480-555-9	988
Werito, Gerald L.	14	15377	03	Male	Father	Werito, Adam	480-555-0	615
					Mother	Williams, Andrea	480-555-0	000

Printed by Admin User at 05/24/2011 3:05 PM

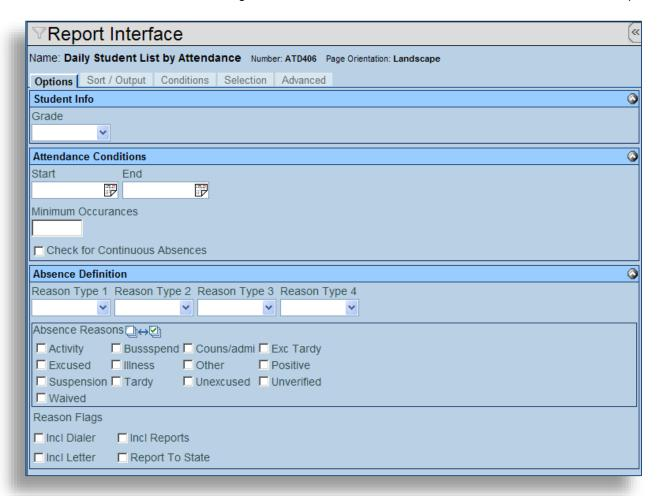
Edupoint School District



#### ATD406 - Daily Student List by Attendance

PAD Location: Synergy SIS>Attendance>Reports Daily>List

The ATD406 report prints a list of students that have a minimum occurrence of absences or continuous absences on a selected date or range of dates. School attendance and administrative staff use this report.



#### **Report Options:**

Grade: Filter report output to include just the selected grade or grade range.

Date Range Start/End: Includes absences that fall within the date range indicated.

Minimum Occurrences: Filter report output by selecting minimum occurrences of absences.

Check for Continuous Absences: Select this option for additional filter of minimum occurrences that are continuous absences only.

Absences Definition: Select reason codes to filter data included in the report. Selecting a type will include all reasons that match the selected type. Selecting a reason flag will include all tagged reasons associated with the selected reason flag.





## Adams Elementary Daily Student List by Attendance Students With 1 or More Absences From 08/30/2010 to 05/24/2011

Year: 2010-2011 Report: ATD406

Student Name	Perm ID	Grade
Angulo, Daniel A.	120743	02
Avila, Pamela A.	169391	02
Balley, Debra T.	129459	02
(Barnes, Andrea)	136133	02
Baucom, Samuel D.	131695	02
Beltran, Jacqueline G.	135606	02
Beltran Gonzalez, Thon	129461	02
Benaltie, Kelly	165078	02
Camacho, Gregory K.	150021	02
Corrales, Gloria S.	115226	02
Davis, Craig A.	138425	02
Delgado Rodrigue, Diar	132040	02
Dunnuck, Sharon G.	132510	02
Elenes Ochoa, Steven /	129533	02
Escalera, Ruby E.	154336	02
Escobedo Bailon, Phillip	136163	02
Forest, Randy M.	137999	02
Frausto, Carl A.	170885	02
Galindo, Lisa G.	135599	02
Gallo Perez, Laura I.	129600	02
Garcia, Brandon N. JR	155138	02
Garcia, Craig I.	141823	02
Garcia, Victor X.	108909	02
Gil, Janice C.	132645	02
Gilmore, Harold D. JR	112100	02
Griego, Helen G.	132513	02

Printed by Admin User at 05/24/2011 3:06 PM

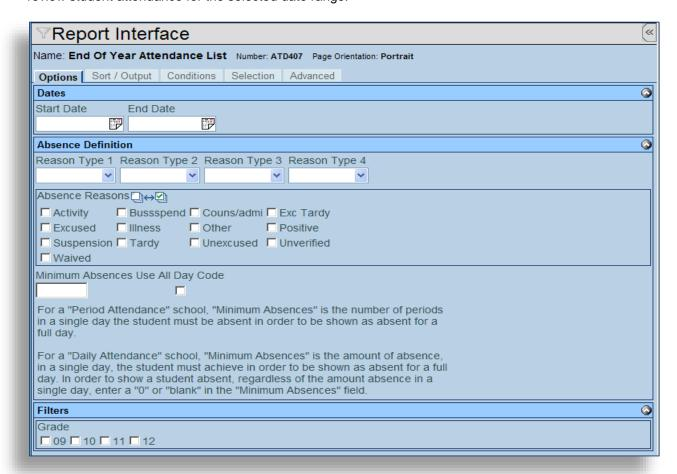
Edupoint School District



#### ATD407 - End of Year Attendance List

PAD Location: Synergy SIS>Attendance>Reports Daily>List

The ATD407 report lists students who are or have been enrolled within a school, showing enter and leave date, days enrolled, days absent and days present. This report is a tool for the school administrative staff to review student attendance for the selected date range.



#### **Report Options:**

Date Range Start/End: Filter report output to include enrollment/ leave and absences.

Absence Definition: Select reason codes to filter data included in the report. Selecting a type will include all reasons that match the selected type.

Minimum Periods Absent: Filter report output to include just the students who meet the minimum periods absent.

Grade: Filter report output to include just the selected grade or grade range.



Year: 2010-2011 Report: ATD407



### Adams Elementary End Of Year Attendance List

School District		From	08/30/2010	to 05/24/201	1		
Student Name	Perm ID 0	Grade	Enter Date	Days Enrolled	Days Present	Days Absent	Leave Date
(Adame, Lori R.)	147525	01	08/31/2010	0	0	0	08/31/2010
(Ayala, Marilyn P.)	152094	01	08/31/2010	0	0	0	08/31/2010
(Belser, Mary I.)	151189	01	08/31/2010	0	0	0	08/31/2010
(Beltran, Tammy S.)	156023	01	08/31/2010	0	0	0	08/31/2010
Blackwater, Cheryl N.)	151192	01	08/31/2010	0	0	0	08/31/2010
Bogan, Clarence)	159756	01	08/31/2010	0	0	0	08/31/2010
(Bojorquez, Heather M.)	150725	01	08/31/2010	0	0	0	08/31/2010
(Burns, Martin S.)	161295	01	08/31/2010	0	0	0	08/31/2010
Coleman, Randy L. III)	139104	01	08/31/2010	0	0	0	08/31/2010
Cruz, Louis R.)	152732	01	08/31/2010	0	0	0	08/31/2010
Diaz Nonthe, Judy B.)	137861	01	08/31/2010	22	22	0	09/30/2010
Diaz, Steve M.)	169448	01	09/06/2010	12	12	0	09/21/2010
Duran, Denise)	139106	01	09/01/2010	34	34	0	10/18/2010
Fierro Mendez, Beverly L.)	140185	01	08/31/2010	0	0	0	08/31/2010
Fisher, Evelyn N.)	158882	01	08/31/2010	0	0	0	08/31/2010
Franco Elias, Howard E.)	155064	01	08/31/2010	0	0	0	08/31/2010
Garcia Zaragoza, Deborah)	145382	01	08/31/2010	0	0	0	08/31/2010
Garcia, Jerry D.)	148695	01	08/31/2010	0	0	0	08/31/2010
Granados, Judith)	155773	01	08/31/2010	0	0	0	08/31/2010
Greene, Kathleen T.)	143645	01	08/31/2010	0	0	0	08/31/2010
Williamson, Melissa M.)	157189	01	08/31/2010	0	0	0	08/31/2010
Aaron, Theresa	126855	01	08/31/2010	177	177	0	00/01/2010
kcuna, John J.	145769	01	08/31/2010	177	177	0	
Alvarez Hernande, Lois A.	137627	01	08/31/2010	177	177	0	
vila, Judith F.	169430	01	09/06/2010	174	174	0	
Bahe, Lawrence	141479	01	08/31/2010	177	177	0	
	142305	01	08/31/2010	177	177	0	
Begay, Lisa M.		01		177	177	0	
Beltran Del Rio, Anthony	144565		08/31/2010				
Beltran Del Rio, Kathy	144574	01	08/31/2010	177	177	0	
Benallie, Joyce C.	157760	01	08/31/2010	177	177	0	
Benitez, Lawrence	124713	01	08/31/2010	177	177	0	00/04/0040
Bogan Walker, Kenneth W.	151708	01	08/31/2010	0	0	0	08/31/2010
			09/27/2010	159	159	0	
Annual Property and the Control of t			Totals:	159	159	0	
Bradley, Janet E.	166932	01	08/31/2010	177	177	0	
Bravo, Ashley M.	139094	01	08/31/2010	177	177	0	
Bryant, Samuel M.	148307	01	08/31/2010	17	17	0	09/23/2010
			09/27/2010	159	159	0	
			Totals:	176	176	0	
Cain, Edward T.	108563	01	08/31/2010	0	0	0	08/31/2010
			09/01/2010	177	177	0	
			Totals:	177	177	0	
Cardenas, Joan R.	149971	01	08/31/2010	177	177	0	
Carmona, Shirley B.	141708	01	09/27/2010	159	159	0	
Carranza Maclel, Douglas J.	148425	01	08/31/2010	177	177	0	
Castro, Jonathan I.	116476	01	08/31/2010	177	177	0	
Caviness, William M.	151321	01	08/31/2010	177	177	0	
Chamness, Martha E.	149112	01	08/31/2010	177	177	0	
Charley, Jesse L.	144167	01	08/31/2010	177	177	0	
Chavarria, Roger	122307	01	08/31/2010	177	177	0	

Printed by Admin User at 05/24/2011 3:07 PM

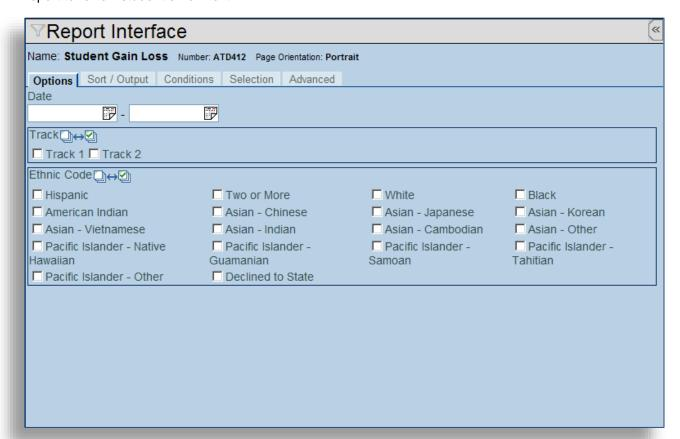
Edupoint School District



#### ATD412 - Student Gain Loss

PAD Location: Synergy SIS>Attendance>Reports Daily>List

ATD412 is a gain/loss report of school student enrollment. School and district administrative staff uses this report to review student enrollment.



#### **Report Options:**

Date Range Start/End: Includes enrollment gains and losses within the date range indicated.

Track: Filter report out to include select track(s).

Ethnic Code: Filter report output to include just the selected ethnic code.



Year: 2010-2011 Report: ATD412



#### Adams Elementary Student Gain Loss

02/01/2011 to 05/24/2011

Date	Student Name	Perm ID	Ethnicity	Gen	Grd	Action	Male	Female	Total
					Startin	g Enrollment	449	429	878
03/28/2011	Doe, Jane	35	White	F	06	Gain		+	+
	Doe, Johnny	36	White	F	06	Gain		+	+
	Jackson, Kenneth N.	166394	Black	M	01	Gain	+		+
	Wilson, Joe	997008	Pacific Islande	M	03	Gain	+		+
	Zelda, Manny	997005	American India	M	05	Gain	+		+
	Zuder, Ruth L.	961560	White	F	01	Gain		+	+
						Change	+3	+3	+6
					End of D	ay Enrollment	452	432	884
03/31/2011	Vista, Avalon	997009	Pacific Islande	F	K	Gain		+	+
	Vista, Fredrica	997011	Pacific Island€	F	02	Gain		+	+
						Change	0	+2	+2
					End of D	ay Enrollment	452	434	886
04/01/2011	Vista, Fredrica	997011	Pacific Islande	F	02	Loss		-	-
						Change	0	-1	-1
					End of D	ay Enrollment	452	433	885
04/26/2011	Bahena, Carolyn E.	111990	Asian - Chines	F	03	Loss		-	-
						Change	0	-1	-1
					End of D	ay Enrollment	452	432	884
05/24/2011	Aaron, Susan	41	White	F	K	Gain		+	+
						Change	0	+1	+1
					End of D	ay Enrollment	452	433	885

Printed by Admin User at 05/24/2011 3:07 PM

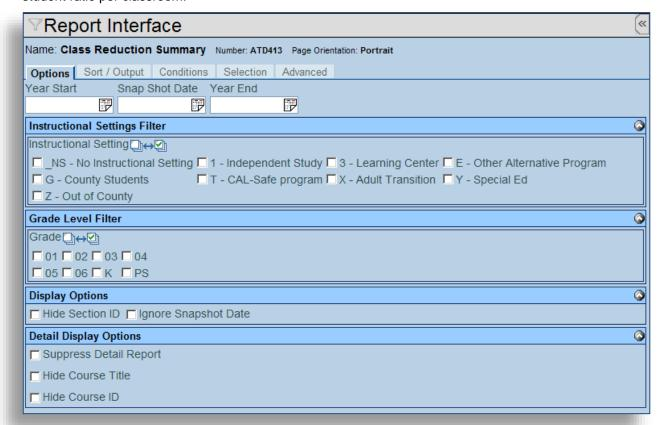
Edupoint School District



#### ATD413 - Class Reduction Summary

PAD Location: Synergy SIS>Attendance>Reports Daily>List

ATD413 takes a snapshot of student class enrollment for the selected date and prints the average enrollment. School and district administrative staff reviews this report to determine the average teacher to student ratio per classroom.



#### **Report Options:**

Instructional Settings Filter: Filter report output to include just the students with the specified instructional setting.

Display Options: Hide section ID excludes the section ID from the printed report.

Detail Display Options: Excludes the selected items that include detail report, course title and course ID.





### Adams Elementary Class Reduction Summary

Year To Date Range 08/23/2010 - 05/26/2011 As Of Date 05/26/2011 Year: 2010-2011 Report: ATD413

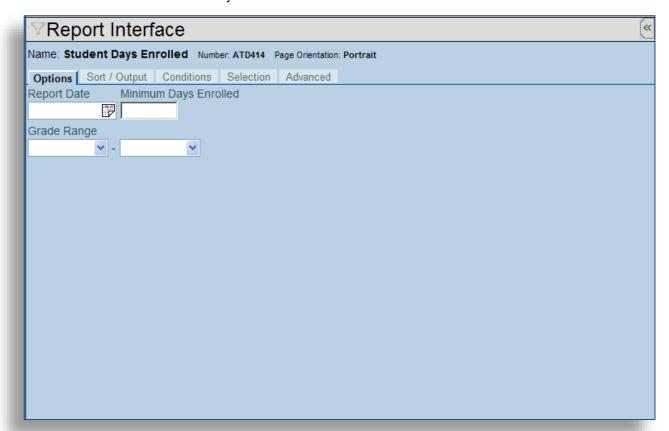
Grade Range Course I	D Course Title	Section ID	Teacher	Pre	к	01	02	03	04	05	06	YTD Total Enroll Days	YTD Possible Days	YTD AVG	
Pre-Pre 0900	Headstart	0200	Wrenn, Amber	28								123	2 18	6.807	
Pre-PreMELP	Melp	0750	Staff, Staff	4								669	5 18	3.674	
Pre-01 PREK	Family Tree Prk	0753	Fuller, Rebecca	8		14						3762	181	20.785	
C-K OOAM	Kind Am	0441	Holliman, Sarah		10							1750	181	9.718	
K-K OOPM	Kind Pm	0222	Richardson, Kadell		6							105	5 18	5.829	
K-K SEIP	Kind Pm Sei	0212	Keough, Sarah		4							70-	181	3.890	
C-K YKAM	Kind Am Young	0201	Staff, Staff		7							1190	181	6.575	
C-01 00AM	Kind Am	0221	Richardson, Kadell		6	1						125	3 18	6.923	
C-01 00PM	Kind Pm	0452	Berriz, Cynthia		8	25						5790	3 18	32.006	
C-01 00PM	Kind Pm	0442	Holliman, Sarah		9	2						166-	18	9.193	
C-01 SEIA	Kind Am Sei	0211	Keough, Sarah		3	9						2112	181	11.669	
C-02 00AM	Kind Am	0451	Berriz, Cynthia		12		9					370	1 18	20.448	
(-02 0120	1/2 Multi-Age	0128	Beverlin, Casey		5	10	4					304	5 18	16.823	
C-02 0120	1/2 Multi-Age	0130	Bingham, Cara		1	6	12					304	181	16.818	
C-02 YKPM	Kind Pm Young	0202	Staff, Staff		2		10					208	3 18	11.536	
1-02 0120	1/2 Multi-Age	0119	Fry, Erin			18	4					388	181	21.459	
1-02 0120	1/2 Multi-Age	0118	Locatis, Abby			17	6					408	1 18	22.547	
1-02 0120	1/2 Multi-Age	0133	Medina, Sonya			7	6					220	1 181	12.160	
1-02 0120	1/2 Multi-Age	0129	Staff, Staff			6	1					1186	3 18	6.552	
1-02 0120	1/2 Multi-Age	0132	Staff, Staff			4	15					332	5 18	18.370	
1-03 0123	1/2/3 Multi-Age	0125	Carrera-Wilbu, Monica			4	14	2				3390	3 18	18.746	
01-03 0123	1/2/3 Multi-Age	0127	Pursley, Tammie			3	9	12				440	181	24.315	
1-03 0123	1/2/3 Multi-Age	0126	Rapisura, Michael			4	14	6				421	5 181	23.287	
1-03 GUS	Gus	0707	Quinn, Mike			1	10	2				220	181	12.188	
1-06 0560	5/6 Multi-Age	0537	Hanna, Tom			6				24	6	633	181	35.006	
2-04 0300	3/4 Grade	0102	Carroll, Natalie					24	1			4542	181	25.094	
3-03 0300	3/4 Grade	0331	Hathcock, Erin					32				5613	3 18	31.011	
3-03 0300	3/4 Grade	0334	Kruer, Eileen					28				490	181	27.099	



#### ATD414 - Student Days Enrolled

PAD Location: Synergy SIS>Attendance>Reports Daily>List

ATD414 report prints a list of students enrolled within the district, who meet the minimum days enrolled as of the report date. This report may be printed at the district level and is utilized by the district administrative staff to review student enrollment history within the district.



#### **Report Options:**

Report Date: Indicates enrollment as of selected date.

Minimum Days Enrolled: Filter report output to include just the students who meet the selected minimum days of enrollment within the school.

Grade: Filter report output to include just the select grade or grade range.



Year: 2010-2011 Report: ATD414



# Adams Elementary Student Days Enrolled As of: 05/18/2011

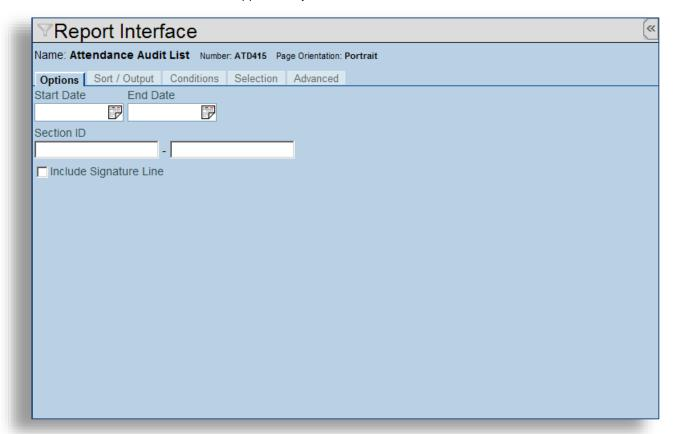
				00/10/201				
Minimum day:	s enrolled:	2 Grade ra	ange: 03 - 04					
Perm ID	Student	School	Enter Date	Leave Date	Track	Grade	Days	Total days enrolled
129442	Aaron, lan							173
		Adams Elementary	08/31/2010			04	173	
992705	Acuna, Ann	ie R.						173
		Adams Elementary	08/31/2010			03	173	
124691	Aguilar, Jos	e						173
		Adams Elementary	09/01/2010			04	173	
101786	Aguirre, Kat	thy D.						173
		Adams Elementary	09/01/2010			04	173	
118986	(Alderete, C	vothia I )						26
110300	(Alderete, C	Adams Elementary	08/31/2010	10/06/2010		03	26	20
							-	470
992706	Alejandrez,	Adams Elementary	08/31/2010			03	173	173
			00/31/2010			03	175	
119675	(Alvarado, F	.51 /				27	22	37
		Adams Elementary	08/31/2010	10/21/2010		04	37	
136060	Alvarez Sau	ucedo, Matthew						173
		Adams Elementary	08/31/2010			03	173	
136119	Amador, Gr	egory						173
		Adams Elementary	08/31/2010			03	173	
153342	Amaya, Will	lie L. JR						173
		Adams Elementary	08/31/2010			03	173	
130983	Ambriz, Gre	egory V.						173
		Adams Elementary	08/31/2010			03	173	
170488	Amonsot, S	arah L.						155
		Adams Elementary	09/27/2010			04	155	0.33
170754	Anderson, S	Page P						150
170754	Anderson, c	Adams Elementary	10/04/2010			03	150	150
	0.700.0	575 545	1010 1120 10					7722
977660	Andrade, Cl		00/24/2010	11/01/2010		04	44	172
		Adams Elementary Adams Elementary	11/03/2010	11/01/2010		04 04	44 128	
989367	A-1							
	Antonio Gor	nzalez, Frank E.						135



#### ATD415 - Attendance Audit List

PAD Location: Synergy SIS>Attendance>Reports Daily>List

The ATD415 report is a paperless attendance report that replaces the need to print the STU409 - Class Roster for he state of California, if approved by the district auditors.



#### **Report Options:**

Start Date: Date to begin report. End Date: Date to end report.

Section ID: Filter report output to include just the selected section ID/section ID range.

Include Signature Line: Select to include a signature line on the report.





#### Hope High School Attendance Audit List

Year: 2010-2011 Report: ATD415

Teacher Brandt P., P		Period Days 10 MTWRF	Section ID 1435	Course ID FS77	Course Title Prin&prac Econ			Room 131	
SIS Number	Student Name	Gra	ade Date Tir	me Of Change	Original Value	New Value	Audit Staff Name	IP Address	System
N- 41-1	THE RESERVE AND ADDRESS.			06/3	30/2011			Taran managan ana ana an	April 1994 199
905483	Abbott, Billy C.	12	06/30/	2011 08:40:29		Exc Tardy	User, Admin	192.168.150.152	GENESIS
			06/30/	2011 08:40:29	Exc Tardy	Exc Tardy	User, Admin	192.168.150.152	GENESIS
			06/30/	2011 08:40:29	Exc Tardy	Exc Tardy	User, Admin	192.168.150.152	GENESIS
669416	Bailey, Ruby A.	12	06/30/	2011 08:48:35	1 1	Tardy	User, Admin	192.168.150.152	TVUE
			06/30/	2011 08:49:10	Tardy	Exc Tardy	User, Admin	192.168.150.152	GENESIS
374025	Bowser, Ruth C.	12	06/30/	2011 08:48:35		Tardy	User, Admin	192.168.150.152	TVUE
875837	Bushnell, Marie J.	12	06/30/	2011 08:48:35		Tardy	User, Admin	192.168.150.152	TVUE
883088	Cema, Rebecca /	11	06/30/	2011 08:42:46		Unverified	User, Admin	192.168.150.152	TVUE
	•		06/30/	2011 08:48:35	Unverified	Tardy	User, Admin	192.168.150.152	TVUE
37776	Comas, Julie M.	11	06/30/	2011 08:42:46		Unverified	User, Admin	192.168.150.152	TVUE
	7-	-	06/30/	2011 08:48:35	Unverified	Tardy	User, Admin	192.168.150.152	TVUE
139825	Ertzner, Heather I	D. 11	06/30/	2011 08:42:46		Unverified	User, Admin	192.168.150.152	TVUE
			06/30/	2011 08:48:35	Unverified	Tardy	User, Admin	192.168.150.152	TVUE
915746	Forth, Wayne N.	11	06/30/	2011 08:42:46		Unverified	User, Admin	192.168.150.152	TVUE
- 5v.s			06/30/	2011 08:48:35	Unverified	Tardy	User, Admin	192.168.150.152	TVUE
12997	Kester, Lawrence	H. 12	06/30/	2011 08:48:35		Tardy	User, Admin	192.168.150.152	TVUE
78209	Knudsen, Alan D.	12	06/30/	2011 08:48:35		Tardy	User, Admin	192.168.150.152	TVUE
178027	Mendoza, Donna	M. 12	06/30/	2011 08:48:35		Tardy	User, Admin	192.168.160.162	TVUE
122652	Mercado, Arthur l	J. 12	06/30/	2011 08:48:35		Tardy	User, Admin	192.168.150.152	TVUE
912815	Miller, Louis D.	12	06/30/	2011 08:48:35		Tardy	User, Admin	192.168.150.152	TVUE
154246	Morgan, Henry R.	12	06/30/	2011 08:48:35		Tardy	User, Admin	192.168.150.152	TVUE
874541	Swanson, Robert	J. 12	06/30/	2011 08:48:35	_ /	Tardy	User, Admin	192.168,150.152	TVUE
137853	Zart, Frank S.	12	06/30/	2011 08:48:35		Tardy	User, Admin	192.168.150.152	TVUE



#### ATD601 - Daily Attendance Summary

PAD Location: Synergy SIS>Attendance>Reports Daily>Summary

The ATD601 report lists students within a section, showing a total of days enrolled, present and absent and/or tardy as selected on the report interface.



#### **Report Options:**

Grade: Filter report output to include just the selected grade or grade range.

Section ID: Filter report output to include just the selected section ID.

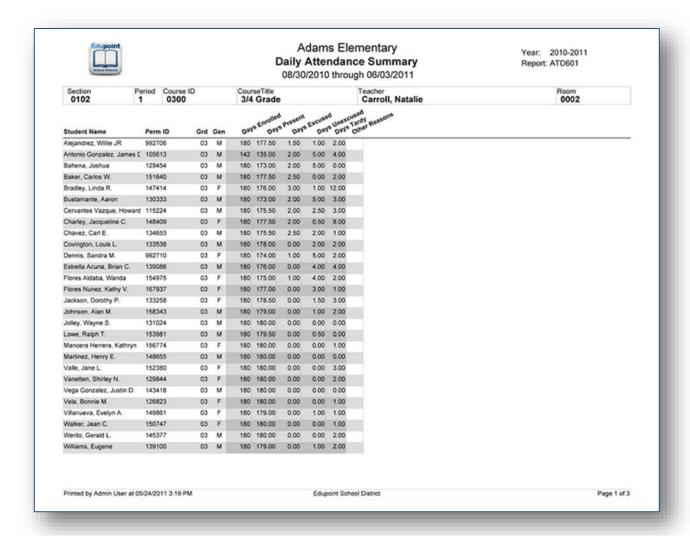
Teacher: Filter report output to include just the selected teacher.

Inclusive Date Range: Includes enrollment and absences within selected date range.

Absence Reasons: Select absence reasons to counted and included in the report.

Suppress Other Reasons: Excludes the column of Other Reasons, which is a combination of absences not selected.



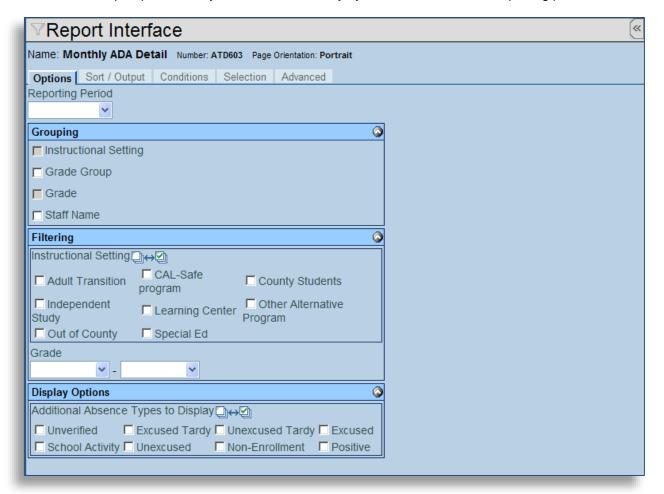




#### ATD603 - Monthly ADA Detail

PAD Location: Synergy SIS>Attendance>Reports Daily>Summary

The ATD603 report prints a daily attendance summary by student for a selected reporting period.



#### **Report Options:**

Reporting Period: Filters report output to a selected reporting period.

Grouping: Report output will be sorted by the selected parameter.

Filtering: Filters report output by the selected instructional setting. (Instructional settings are defined by the school district and may be different from the examples shown here.)





#### Adams Elementary Monthly ADA Detail Reporting Period: Period 7

Year: 2010-2011 Report ATD603

Dates: 02/2	1/2011 - 04/01/	2011	ln	st S	Setin	ig: I	N/A						Gra	ide:	02																
Student Name	Status	21 M	0 1 0 1	ue	2 Wed	3 I Thu	Fri	7 Mor	e Tue	9 Wee	16 Thu	fri Fri	14 Mo	15 n Tue	16 We	17 d Thu	11 Fri	21 Mor	22 Tue	23 We	24 d The	25 Fri	28 Mon	29 Tue	No We	g1 d Th	u Fri		Abs	Not Enr	Ac At
Terrones Lozano, De	nise												-																0	0	2
Thompson, Holly					800									,	*			*	4				*		9				0	0	25
Toledo, Anne					*.	-	. *			7.		-					-	+	,			-			٠.	-			0	0	25
Torres, Betty C.					*						-				-	٠			4			-					-		0	0	25
Torres, Daniel III			-		-	-			-	*.	-	-			-	-	-	-		-	-	-	-	•		-	-		0	0	25
Torres, Martin					972		4			1		+	4					7,00	1800	4									0	0	26
Towner, Carolyn M.			-				,						,						,				-						0	0	25
Tso, Denise M.													4																0	0	25
Valle, Joseph L. JR																			,										0	0	25
Velez, Jane		×			233										4										4				0	0	25
Vincent, Louise V.			-			-						+	•			-											-		0	0	25
(Vsta, Fredrica)	Gain/LAL	DN	EN	J.	NE	NE	WE	NE	NE	NE	NE	NE	WE	NE	NE	NE	NE	NE	WE	NE	NE	NE	NE	NE	NE				0	23	2
Voorheis, Joseph C.							1			*		. *	1	*					1						1				0	0	25
Wider, Anne M.						*																							0	0	25
Zaragoza Gallard, G E	oria											•																	0	0	25
Zedell, Donald D.			-			-			-		-	-		-	-		-			-		-				-			0	0	25
Group Nam				Days			апу	Cart			Gain			Lo				otal			adia			LA				Abs	Not Enr		ctAtt
Grade 62				272			any.	108			1				1			109			10				1			4	23	^	2698

Printed by Admin User at 06/07/2011 10:42 AM

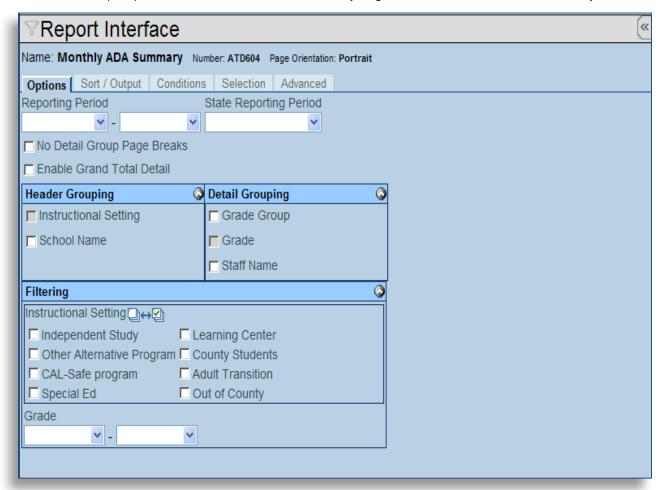
Edupoint School District



#### **ATD604 – Monthly ADA Summary**

PAD Location: Synergy SIS>Attendance>Reports Daily>Summary

The ATD604 report prints an overall attendance summary of gains and losses with statistical analysis.



#### **Report Options:**

Reporting Period: Filters report output to a selected reporting period.

No Detail Group Page Breaks: Suppresses page breaks between groups.

Header Grouping: Report output is sorted by the selected header group.

Detail Grouping: Report output is sorted by the selected detail group.

Filtering: Filters report output by the selected instructional setting. (Instructional settings are defined by the

school district and may be different from the examples shown here.)

Grade: Option to filter report output by a grade or grade range.





#### Adams Elementary Monthly ADA Summary Reporting Period: Period 9

Year: 2010-2011 Report: ATD604

Period 9 - 05/03/2011-05/27/2911		Days Taught	20		Inst. Setting	N/A							
Grade	Days Taught	Carry	Gains	Total	Losses	Ending	Actual	Days N.E	Absences	Actual Attid	ADA	AH'S	LALD
PS	20	48	.0	46	.0	46	950	0	. 0	960	45.00	100.00%	9
K.	20	69	1	70	:0	70	1400	16	0	1384	69.20	100.00%	
01	20	: 131	0	131	0	131	2620	0	0	2620	131.00	100.00%	0
02	20	108	0	168	0	108	2160	0	0	2160	108.00	700.00%	0
03	20	163	0	153	0	153	3060	0	- 4	3096	152.80	99.87%	0
04	20	116	0	116	0	116	2320	0	: 2	2318	115.90	99.91%	9
05	20	62	0	192	0	92	1840	0		1840	52.00	100.00%	þ
06	20	110		110	0	110	2200	0		2200	110.00	100.00%	5
Inst. Set Total		827	,	828	0	828	16560	16	6	16538	826.90	99.96%	0

To the best of my knowledge and belief, no unlawful attendance or absence due to illness, except after verification as eutlined in the instructions required by the Superintendent of Public Instruction, has been included in this report.

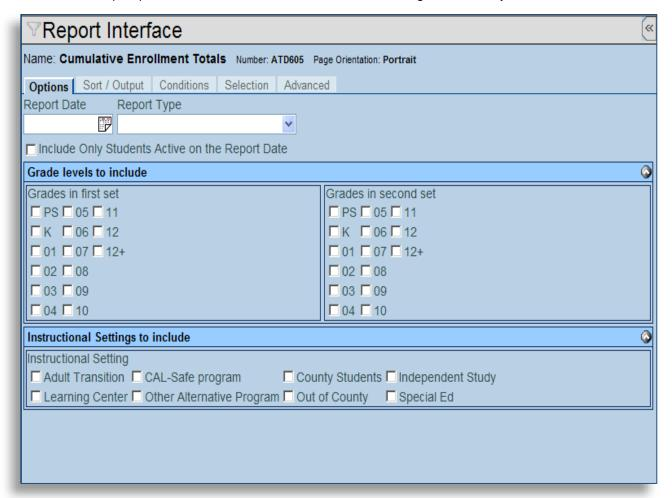
	Signed	Date
rinted by Admin User at 05/24/2011 3:26 PM	Edupoint School District	Page 1 o



#### ATD605 - Cumulative Enrollment Totals

PAD Location: Synergy SIS>Attendance>Reports Daily>Summary

The ATD605 report prints cumulative enrollment totals for selected grade levels by date.



#### **Report Options:**

Report Date: Filters the report output to the date selected.

Report Type: Sets the report output by report type. Examples are Totals by school, Totals by school, grade (shown here), Student detail by name, and Student detail by grade.

Grade Levels to include: Sets the report output to show selected grade levels and the ability to show grade levels in two sets.

Instructional Settings to include: Report output will be shown by selected instructional settings. (Instructional settings are defined by the school district and may be different from the examples shown here.)





Printed by Admin User at 06/07/2011 11:47 AM

### Edupoint School District Cumulative Enrollment Totals

Totals by Grade as of: 05/16/2011

Year: 2010-2011 Report: ATD605

Grades: 09, 10, 11, 12, 12+	, 06, K	02, 03, 04, 05	Grades: 01		School
0	807			ntary	Adams Elemer
		76	Cumulative Enr:	K	Grade:
		136	Cumulative Enr:	01	Grade:
		111	Cumulative Enr:	02	Grade:
		156	Cumulative Enr:	03	Grade:
		121	Cumulative Enr:	04	Grade:
		96	Cumulative Enr:	05	Grade:
		111	Cumulative Enr:	06	Grade:
0	0			ligh School	Continuation H
		0	Cumulative Enr:		
356	0			iddle School	Eisenhower Mi
		356	Cumulative Enr:	09	Grade:
0	848			ary	Grant Element
		114	Cumulative Enr:	K	Grade:
		109	Cumulative Enr:	01	Grade:
		143	Cumulative Enr:	02	Grade:
		115	Cumulative Enr:	03	Grade:
		127	Cumulative Enr:	04	Grade:
		109	Cumulative Enr:	05	Grade:
		131	Cumulative Enr:	06	Grade:
2,478	0			hool	Hope High Sch
		2	Cumulative Enr:	09	Grade:
		961	Cumulative Enr:	10	Grade:
		779	Cumulative Enr:	11	Grade:
		736	Cumulative Enr:	12	Grade:
0	899			nentary	Jefferson Elem
		192	Cumulative Enr:	K	Grade:
		136	Cumulative Enr:	01	Grade:
		124	Cumulative Enr:	02	Grade:
		109	Cumulative Enr:	03	Grade:
		123	Cumulative Enr:	04	Grade:
		111	Cumulative Enr:	05	Grade:
		104	Cumulative Enr:	06	Grade:
1,479	1			School	Kennedy High
		1	Cumulative Enr:	K	Grade:

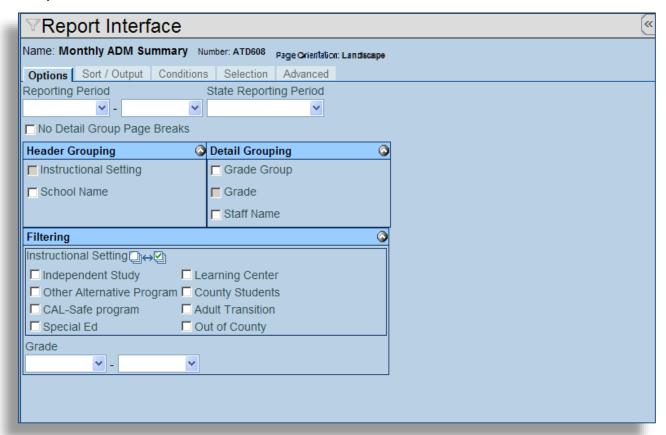
Edupoint School District



#### ATD608 - Monthly ADM Summary

PAD Location: Synergy SIS>Attendance>Reports Daily>Summary

The Monthly ADM Summary report prints an overall attendance summary by gains and loses with statistical analysis.



#### **Report Options:**

Reporting Period: Filters report output to a selected reporting period.

No Detail Group Page Breaks: Suppresses page breaks between groups.

Header Grouping: Report output will be sorted by the selected header group...

Detail Grouping: Report output will be sorted by the selected detail group.

Filtering: Filters report output by selected instructional setting. (Instructional settings are defined by the school district and may be different from the examples shown here.)

Grade: Option to filter report output by a grade or grade range.





#### Adams Elementary Monthly ADM Summary

Reporting Periods: Period 8 - Period 9

Year: 2010-2011 Report: ATD608

Period 8 - 04/04/2011-04/29/2011 Grade		Days Tau	pht: 19	Inst. Setting: N/A										
	Days Taught	Carry Fwd	Gains	Total	Losses	Ending	Actual Days	Days N/E	Absences	Actual Attd	ADA	ADM	Act %	LALD
PS	19	48	0	48	0	48	912	0	0	912	48.00	48.00	100.00%	0
K	19	69	0	69	0	69	1311	0	0	1311	69.00	69.00	100.00%	0
01	19	131	0	131	0	131	2489	0	0	2489	131.00	131.00	100.00%	0
02	19	108	0	108	0	108	2052	0	0	2052	108.00	108.00	100.00%	0
03	19	154	0	154	1	153	2926	3	0	2923	153.84	153.84	100.00%	0
04	19	116	0	116	0	116	2204	0	0	2204	116.00	116.00	100.00%	0
05	.19	92	0	92	0	92	1748	0	0	1748	92.00	92.00	100.00%	0
06	19	110	0	110	0	110	2090	0	0	2090	110.00	110.00	100.00%	0
Inst. Set Total		828	0	828	1	827	15732	3	0	15729	827.84	827.84	100.00%	0

To the best of my knowledge and belief, no unlawful attendance or absence due to illness, except after verification as outlined in the instructions required by the Superintendent of Public Instruction, has been included in this report.

 Signed
 Date

 Printed by Admin User at 05/24/2011 3:28 PM
 Edupoint School District
 Page 1 of 9



#### **ATD616 – Student Attendance Summary**

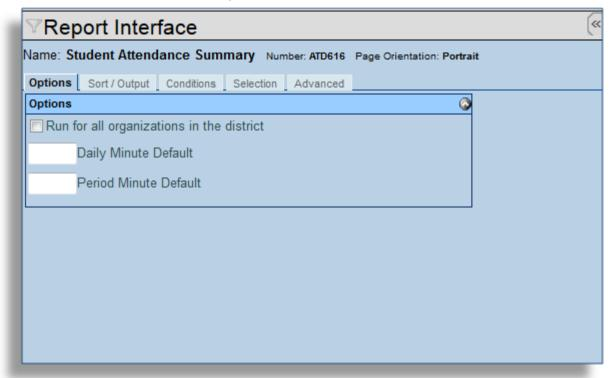
PAD Location: Synergy SIS>Attendance>Reports>Summary

The ATD616 inserts data into the attendance summary tables. Edupoint recommends that users schedule the report process to run each day after all daily attendance records have been updated to ensure the correct daily attendance data is inserted into the summary table.

If it is not a valid school day, the process moves to the next day until the specified end date has been reached. After finding a valid school date, all students enrolled (based on student enrollment) are added to the summary table.

The information stored is:

- Date processed,
- Exclude ADA/ADM (from enrollment),
- FTE (from enrollment),
- Grade (from enrollment),
- Instructional Setting (from enrollment),
- Track (from enrollment)
- The total number of minutes present.



#### **Report Options:**

Run for all organizations in the district: Runs the process for the entire district. By default, the process runs only for the organization in focus.

Daily Minute Default: This field indicates the default number of daily minutes a student is enrolled when using daily attendance. If a bell schedule is defined, then the minutes for the bell period that section is tied too will be used over this field.

Period Minute Default: This field indicates the default number of period minutes a student is enrolled when using daily attendance. If a bell schedule is defined, then the minutes for the bell period that section is tied too will be used over this field.



Year: 2012-2013

Report: ATD616



#### Hope High School Student Attendance Summary

End Date: 02/11/2013

Run for all organizations in the district: No

Daily Minute Default: 45
Period Minute Default: 240

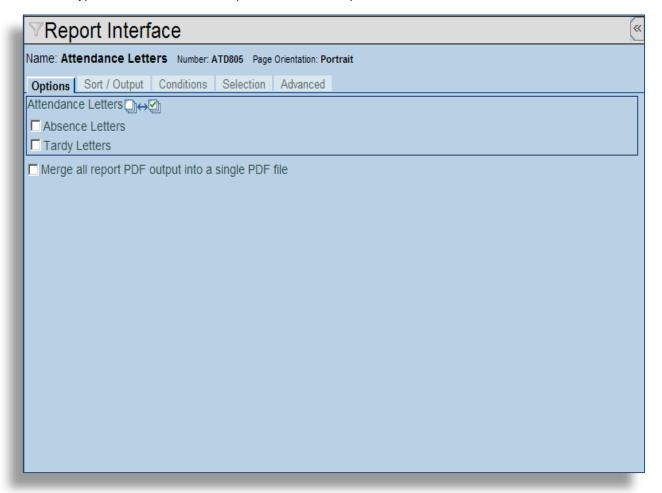
Total Number Of Daily Records Inserted: 275121
Total Number Of Period Records Inserted: 32205
Total Number Of Students Processed: 2837



#### ATD805 - Attendance Letters

PAD Location: Synergy SIS>Attendance>Reports Daily>Summary

The ATD805 report prints Student Attendance Letters. The report output also includes the option to print other types of letters and other reports in the same operation.



#### **Report Options:**

Attendance Letters: The report function may also include other letter types.

Merge all report PDF output into a single PDF file: The report output may include the option of bringing all of the produced letters into one summary PDF file.



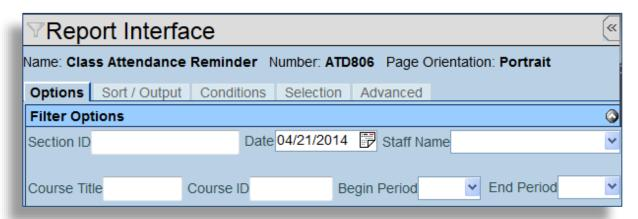
The ATD805 Attendance Letters report output displays attendance letters for each student, which vary by school and/or district.



#### ATD806 - Class Attendance Reminder

PAD Location: Synergy SIS>Attendance>Reports>Summary

The ATD806 report emails staff who have not yet taken attendance during the school day. The report compiles a list of these staff members, including those missing email addresses. It totals the number of emails sent.



#### **Report Options:**

Section ID: Filter report output to include just the selected section ID.

Date: Filter report to print on a selected date. The default is today's date.

Staff Name: Filter report output to include just the selected staff.

Course Title: Filter report output to include just the selected course title.

**Course ID:** Filter report output to include just the selected course ID.

Begin Period/ End Period: Includes unreported attendance that fall within the date range indicated.



Year: 2013-2014

Report: ATD806



#### Hope High School Class Attendance Reminder

End: 04/21/2014 08:27:35

Processing Time: 00:00:05.8889754

Staff Missing Email Addresses Gardner, David
Robinson, Robert Garland, Gregg
Gomez, Fortino

Start: 04/21/2014 08:27:29

Romero. Sonva Gomez, Fortir Gordon, Kim

Emails Sent: 54 Guidance Off, Guidance Off

Gunn, Gwen Hansen, Craig Aderson, Gordon Harder, Rachel Arthur A., Andrea Haws, Kayle Attend Office, Attend Off Helsel, Robert Atwood S., Sharon Hull, Amy Baniszewski, Nancy Jackson, Kathy Bayer M., Michelle Jackson, Michael Becker A., Allison Janssen, Bill Becker C., Chris Joseph, Thomas Behm A., Angela

Bellus G., Genice Keyes, Jennifer
Blackburn M., Matt Kish, Lou
Blahak P., Pete Kramer, Don
Blasdell W., Wendy Kretschmer, James
Bonjour R., Richard Krogman, Donna
Bordwell R., Robert Lewis, Jeff

Brady J., James McBride, Russ
Brook C., Clayton Meik, Jenny
Brown P., Patricia Mellyn, William
Bunger T., Thomas Mendoza, K., Kathy
Burgener S., Scott Mhs Rotc, Mhs Rotc

Canaday C., Curt
Miller, Patricia
Chaisson P., Paul
Mortensen, Klaus
Clifford R., Rob
Murphy, Pauline
Clow-Kennedy, Tammy
Myers, Tom
Cole N., Nancy
Nebelung, Michele
Craft, Kristin
Nedergaard, Jenny

Creaser, Lisa

Davis, Jeffrey

Davis, Paul

Donaldson, Keldon

Dunham, Cheryl

Dunn, Dianne

Nunes, Kathy

Oden, Jacy

Olstad, Tiffany

O'Neill, Patrick

Parker, Donna

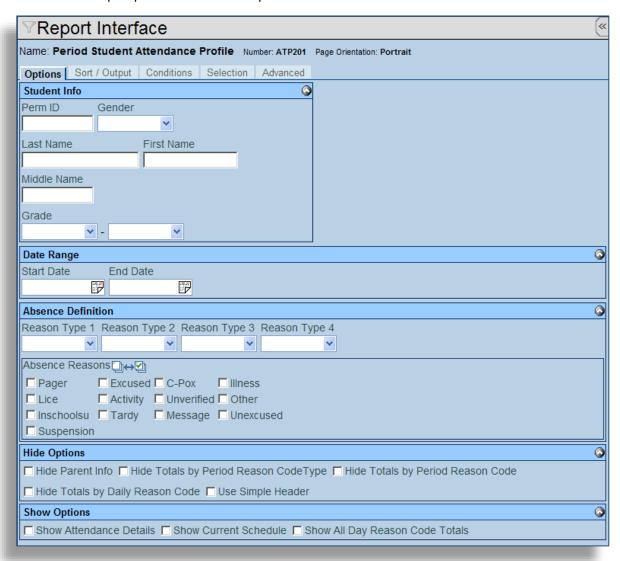
Patenge, Sara

Printed by Admin User at 04/21/2014 8:27 AM Edupoint School District Page 1 of 2



#### ATP201 - Period Student Attendance Profile

PAD Location: Synergy SIS>Attendance>Reports Period>Individual The ATP201 report prints an attendance profile for selected students.



#### **Report Options:**

Student Info: Filter report output by Perm ID, Gender, Last, First and/or Middle Name and or Grade range.

Date Range: Includes absences that fall within the date range indicated.

Absence Definition: Select reason codes or types to filter data included in the report.

Hide Options: Selecting one or more of these options will hide the selected data from the report.

Show Options: Selecting one or more of these options will include the selected data in the report.



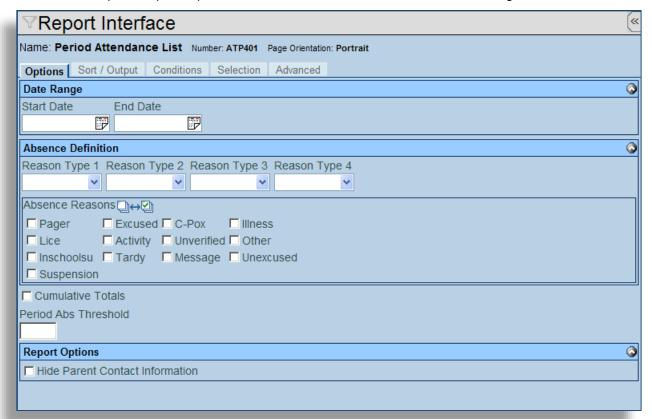
Student Informa Student Name	tion	_	-		P	erm IC				Ge	ender Grade	Tra	ick	Home Address		➤
Abbott, Bil	ly C					905	483				M 12					99
ast Name Goes B	ly				k Nan						05/12	199		1954 S Val V Mesa, AZ 85	5234	Abbott, Billy
<sup>2</sup> hone 480-555-12	14				pani		,		1	Two	or More			Date /31/2010	Leave Date	Billy
Custodial Inform	ation															ဂ
Mother Aaron, Kath	leer				ome Ty			- 1	Phone 48	0-555	1214	Exte	nsion			
Contact			<b>V</b> Ha				Live	s Witt			d. Rights	6	Maili	ngs Allowed		
Father Aaron, Phil				Pho	ne Ty	_			Phone	-		_	nsion			
✓ Contact		d I	Пна			r	Live	s Wes			d. Rights		7 Maili	ngs Allowed		
E COMMOC	- mone	* !			-louj					200	rugino	E		go raionio		4
Date	Atter 0	ndan 1	ce By	Per 3	iod 4	5	6	7	8	9						
09/10/2010	_	÷	Ė	III	III	Ť	Ť	÷	Ť	Ť						
09/30/2010				ш	III											
10/01/2010				III	III											
10/04/2010				Ш	III											
11/01/2010 5					Sus											
01/26/2011																
01/31/2011																
02/28/2011																
03/28/2011		)th	Oth	Oth												
03/29/2011				Oth												
03/30/2011				Oth	Unv	Unx	Unx									
03/31/2011				Oth	-		-									
04/04/2011				Oth	Oth	Oth	Oth									
04/05/2011			-			Oth	Oth									
04/06/2011						Oth	Oth									
04/07/2011		Oth	Oth	Oth		Oth	Oth									
04/08/2011			Oth		Oth											
Total	_	12	-	_	11	_	11	0	0	0						
eriod Reason Co	de Ty	ре То	otals													ı
UNV = 0	-	UNE				EXC	0 = 63									
																i i
eriod Reason Co	de To						u - 60			0.1	- 0.0				(100 - 0	
Bsp = 0			= 0				II = 21			Oth	= 36		Sus =	6	Unx = 3	
Unv = 0		w	= 0													Į.
eason Code Leg	end															1
Bsp = Bussspen	i	Exc	= Ex	cused	i	)	II = IIIn	ess		Oth	= Other		Sus =	Suspension	Unx = Unexcused	
Unv = Unverified		w														



#### ATP401 - Period Attendance List

PAD Location: Synergy SIS>Attendance>Reports Period>List

The ATP401 report will print a period attendance list for a selected date or date range.



#### **Report Options:**

Date Range: Includes absences that fall within the date range indicated.

Absence Definition: Select reason codes to filter data included in the report. Selecting an absence reason type will include all reasons that match the selected type. Selecting an individual reason will include all reasons that are tagged with the selected reason flag.

Cumulative Totals: Selecting this checkbox will include cumulative totals in the report.

Period Abs Threshold: Filters report output to show only absences that meet a minimum number of absences.





#### Hope High School Period Attendance List from 01/03/2011 to 05/24/2011

Year: 2010-2011 Report: ATP401

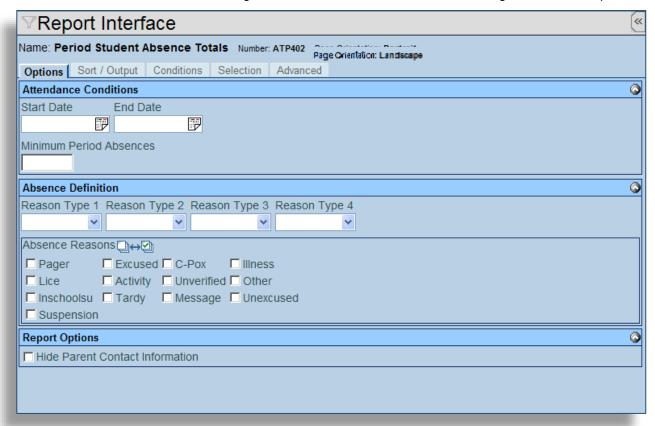
Student Name	Perm ID	Grd	Relation	Parent Name	Туре	Phone	Ext	Date	Atte 0	nda 1	nce 2	By 3	Peri 4	od 5	6	7	8	9	
Abbott, Billy C.	905483	12	Mother	Aaron, Kathleen	Home	480-555-1214		03/28/2011	0	th O	th (	Oth	- 3						
			Father	Aaron, Phillip	Cell	480-555-6767		03/29/2011	0	th O	th (	Oth							
								03/30/2011	0	th O	th (	Oth	Unx	Unx	Unx				
								03/31/2011	0	th O	th (	Oth							
								04/04/2011	0	th O	th (	Oth	Oth	Oth	Oth				
								04/05/2011					Oth	Oth	Oth				
								04/06/2011					Oth	Oth	Oth				
								04/07/2011	0	th O	th (	Oth	Oth	Oth	Oth				
								04/08/2011	0	th O	th (	Oth	Oth	Oth	Oth				
								9 days	0	7	7	7	6	6	6	0	0	0	
Ackley, Brian R.	913948	11	Father	Ackley, Eugene	Home	480-555-6641		03/31/2011		ū			Tdy						
			Mother	Ackley, Paula	Cell	602-555-4377		05/19/2011	Te	ty -	٠.								
				7.				2 days	0	1	0	0	1	0	0	0	0	0	
Addington, Paula M.	871686	12	Father	Addington, Craig	Home	480-555-4628		03/04/2011	No.	-						. 1			
Hoorigion, Facia M.	07 1000	12	Mother	Addington, Diana	Cell	480-555-4628		03/31/2011	2000								2		
			mouner	Addington, Diana	Cen	400-333-4020		04/01/2011		. 0									
								3 days	3	0	0	0	0	0	0	0	0	0	
Arvanitas, Christina T.	******	40	Managa	Arvanitas, Kathleen	Work	602-555-5506													
Arvanicas, Christina 1.	092/90	12	Mother					03/31/2011	_			_	Tdy		_	-	_	_	
			Father	Arvanitas, Craig	Work	602-555-2537		1 days	0	0	0	0	1	0	0	0	0	0	
Bailly, George	874872	12	Mother	Bailly, Joyce	Cell	480-555-7980		03/30/2011				. 9	Unv			. 1			
			Father	Bailly, Russell	Cell	602-555-4390		03/31/2011					Unv						
								2 days	0	0	0	0	2	0	0	0	0	0	
Brady, Kenneth P.	874026	12	Father	Patrick J Brady, Gary	Home	480-555-6218		03/30/2011		2			Unv						
			Mother	Brady, Irene	Pager	480-555-6475		1 days	0	0	0	0	1	_	0	0	0	0	



#### ATP402 - Period Student Absence Totals

PAD Location: Synergy SIS>Attendance>Reports Period>List

The ATP402 report prints a list of students that have a minimum period absence amount as indicated by the user within a selected date or date range. Attendance, administrative, and teaching staff use this report.



## **Report Options:**

Date Range Start/End: Includes absences that fall within the date range indicated.

Minimum Period Absences: Filter students to be included on this report by the minimum amount of period absences that occurred within the date range.

Absence Definition: Select reason codes to filter data included in the report. Selecting a type will include all reasons that match the selected type.





# Hope High School Period Student Absence Totals

Students Absent 1 or more times from 08/08/2011 to 11/07/2011

Year: 2011-2012 Report: ATP402

Track:																		
Student	Dawn ID	C4	Dalation	Davant	T	Dhana	F.utus		tenc	lanc	е То	tals	By F	Perio	d_		•	
Student	Perm ID	Grd	Relation	Parent	Туре	Phone	Extn	0	1	2	3	4	5	ь		8	9	10
Conner, Jean L.	158743	12	Father	Conner, Ronald	Home	775-555-9727		0	-	0	-	1	1	0	0	0	0	0
			Mother	Sonner, Norma	Home	775-555-9727												
			Grandmother	Presby, Stephanie	Home	480-555-7833												
Curry, Donna E.	170120	11	Mother	Curry, Donna	Home	480-555-6962		0	-	0	-	1	-	0	0	0	0	0
			Mother	Curry, Carolyn	Home	623-555-9934												
			Father	Curry, Jeffrey	Home	480-555-6962												
Joy, Randy P.	908356	12	Father	Joy, Steven	Home	480-555-0232		0	0	0	1	0	0	0	0	0	0	0
			Mother	Joy-Deleon, Marilyn														
Miner, Angela M.	887081	12	Father	Miner, Wayne	Home	480-555-8985		0	0	0	1	0	0	0	0	0	0	0
			Mother	Miner, Sharon	Home	480-555-8985												
Roe-Langley, Rebecca M.	957450	12	Foster Mother	Langley, Lori	Home	480-555-9655		0	0	0	2	0	0	0	0	0	0	0
Zuniga, Kathleen	117756	12	Father	Zuniga, Victor	Home	480-555-1964		0	2	3	1	-	2	2	0	0	0	0
			Mother	Zuniga, Annie	Work	480-555-2890												
					Tra	ick Totals		-	0		1	8			8			0
									1	5			2			1		
											6		1	11			0	

Printed by Admin User at 11/07/2011 4:36 PM

Edupoint School District

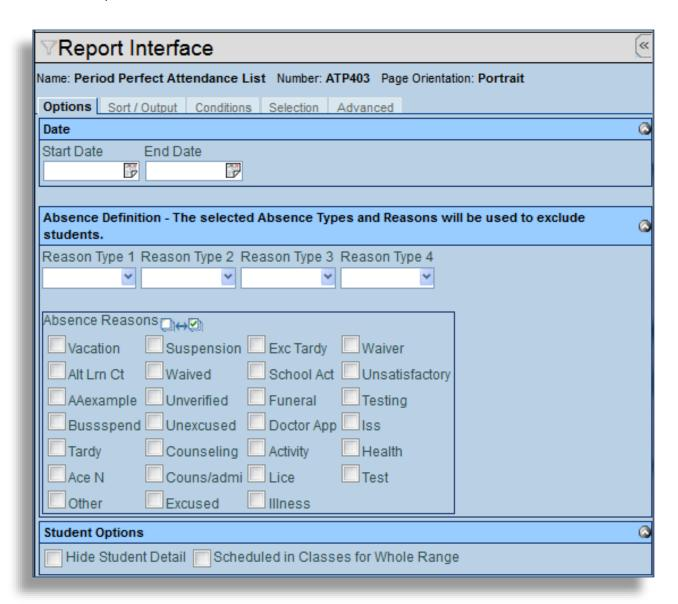
Page 2 of 3



#### ATP403 – Period Perfect Attendance List

PAD Location: Synergy SIS>Attendance>Reports Period>List

The ATP403 report prints a list of students who were <u>not</u> absent or tardy for a given date range, by section. It also includes parent contact numbers.



## **Report Options:**

Date Range Start/End: Includes absences that fall within the date range indicated.

Absence Definition: Check Reason Types and/or Absence Reasons to filter data to exclude in the report.

Student Options: Check Hide Student Detail to exclude all personal information from the report, including permanent ID, parent/guardian, and phone. Check Scheduled in Classes for Whole Range to require students to be enrolled during the selected date range.





## Hope High School Period Perfect Attendance List

From 08/24/2012 to 04/16/2013

Year: 2012-2013 Report: ATP403

Section N/A	N/A	N/A		N/A	e	Teacher N/A		N/A	
Student		Perm ID	Grade	Gender	Relation	Parent	Туре	Phone	Extr
Adams, Larry A.		889314	11	Male	Mother	Adams, Jacqueline	Work	480-555-1234	CEL
					Father	Adams, Steve	Work	480-555-1234	CEL
Anaya, Anthony C.		118268	12	Male	Mother	Anaya, Amy	Home	480-555-1234	
					Father	Anaya, Christopher	Home	480-555-1234	
Berdanier, David E.		159293	10	Male	Mother	Berdanier, Annie	Home	480-555-1234	
					Foster Father	Del Rio, Alan	Work	480-555-1234	
					Father	Berdanier, Joseph	Home	480-555-1234	
Blair, Peter W.		140884	10	Male	Father	Blair, Sean	Work	602-555-1234	
					Mother	Blair, Julia	Home	480-555-1234	
Dillon, Ann E.		873405	12	Female	Father	Dillon, Billy	Work	480-555-1234	
					Mother	Dillon, Denise	Home	480-555-1234	
Flores, Terry		942037	10	Male	Father	Flores, Timothy	Work	480-555-1234	
					Mother	Campa, Melissa	Home	480-555-1234	
Frank, Evelyn R.		109787	12	Female	Father	Frank, Jesse	Home	480-555-1234	
Green, Kimberly		877362	12	Female	Father	Scott, Gary	Cell	602-555-1234	
					Mother	West, Diana	Home	480-555-1234	
Haas, Kathy M.		874347	12	Female	Father	Haas, Russell	Work	480-555-1234	
					Mother	Haas, Michelle	Work	480-555-1234	
Hamblin, Christina L		888178	11	Female	Father	Hamblin, Lawrence	Pager	602-555-1234	
					Mother	Hamblin, Donna	Work	480-555-1234	
Henderson, Doris		151697	10	Female	Father	Henderson, Carl	Home	915-555-1234	
					Step-Father	Pickering, Clarence	Cell	480-555-1234	
					Mother	Pickering, Doris	Cell	480-555-1234	
Hudson, Nicole L.		171521	10	Female	Mother	Hudson, Julia	Home	480-555-1234	
					Father	Hudson, Henry	Work	602-555-1234	
Ingham, Stephanie B	3.	886414	11	Female	Father	Ingham, Martin	Home	480-555-1234	
					Mother	Ingham, Annie	Cell	480-555-1234	
Johnston, Joan J.		171732	10	Female	Mother	McCabe, Marilyn	Home	505-555-1234	
					Father	Johnston, Frank	Cell	602-555-1234	
Kellar, Joyce L.		125038	12	Female	Mother	Kellar, Jennifer	Cell	602-555-1234	
-					Father	Kellar, Eric	Work	480-555-1234	
Manley, Alice R.		868750	11	Female	Mother	Manley, Amanda	Home	480-555-1234	
					Father	Manley, Nicholas	Home	480-555-1234	
McPeck, Joshua A.		901999	10	Male	Grandfather	Norman, Henry	Work	480-555-1234	
					Grandmother	Mary, Stephanie	Home	480-555-1234	
Mechem, Rebecca N	И.	875009	12	Female	Father	Mechem, Howard	Pager	602-555-1234	
					Mother	Mechem, Beverly	Home	480-555-1234	
Merrill, Pamela		172038	10	Female	Father	Merrill, Jose	Home	480-555-1234	
					Mother	Merrill, Melissa	Home	480-555-1234	
Molesworth, Sandra	L.	888628	11	Female		Molesworth, Lawrence	Cell	480-555-1234	
					Mother	Molesworth, Marilyn	Work	480-555-1234	

Printed by Admin User at 04/16/2013 8:47 AM

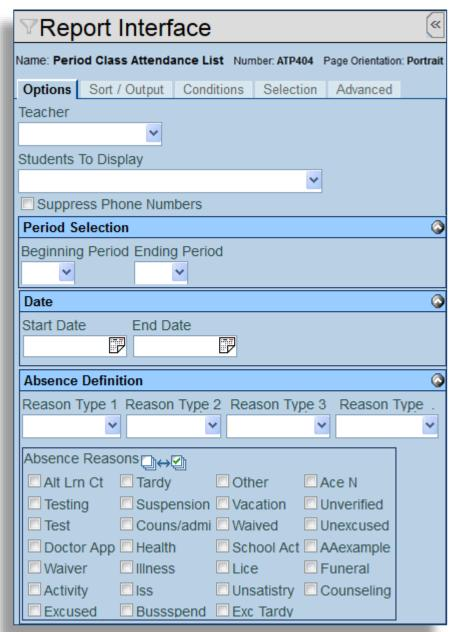
Edupoint School District



#### ATP404 - Period Class Attendance List

PAD Location: Synergy SIS>Attendance>Reports Period>List

The ATP404 report prints a list of all students in a section on a given date and lists the reason for each student's absence in a period. ATP404 groups by teacher and section. Teachers use this report by to confirm student absences.



#### **Report Options:**

Teacher: Filter report output to include just the selected teacher.

Students to Display: Selects which students are included in the report. Options include:

Absent In Class, Show Class Attendance Only

Absent In Class, Show All Attendance,

Enrolled In Class, Show All Attendance

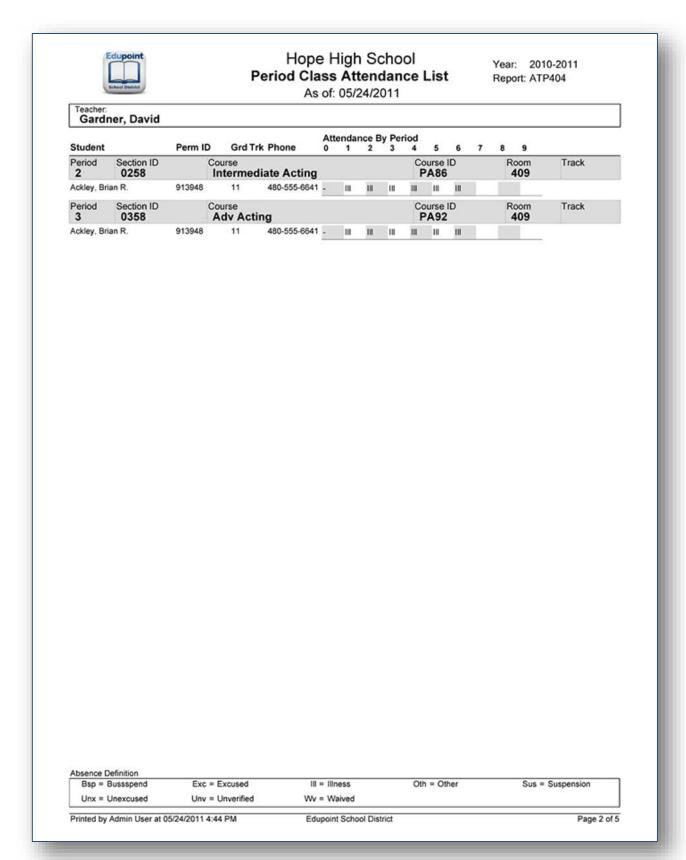
Suppress Phone Numbers: Report does not display student and parent phone numbers.

Beginning Period / Ending Period: Includes only selected class periods in the report.

Start Date / End Date: Includes attendance events for a particular date or date range.

Reason Types: Includes only selected Reason Types in the report.





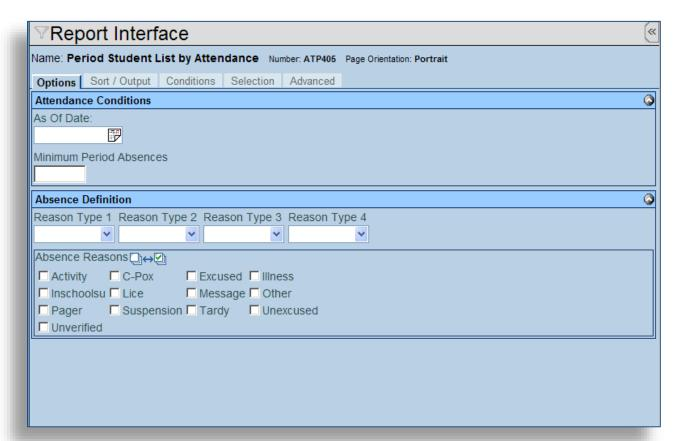
Absence Reasons: Includes only selected Absence Reasons in the report.



## ATP405 - Period Student List by Attendance

PAD Location: Synergy SIS>Attendance>Reports Period>List

The ATP405 report lists students who have a selected minimum number of period absences as of selected date. Attendance staff uses this report to verify student absences.



## **Report Options:**

As of Date: Date used to calculate the output of the report.

Minimum Period Absences: Filters report output to show students with absences above a certain threshold number.

Absence Definition: Select reason codes to filter data included in the report. Selecting a type will include all reasons that match the selected type. Selecting an individual reason will include all reasons that are tagged with the selected reason flag.





# Hope High School Period Student List by Attendance

Year: 2010-2011 Report: ATP405

Students Absent 1 or more times as of date 05/24/2011

Student	Perm ID	Grd	
Ackley, Brian R.	913948	11.	_

Printed by Admin User at 05/24/2011 4:44 PM

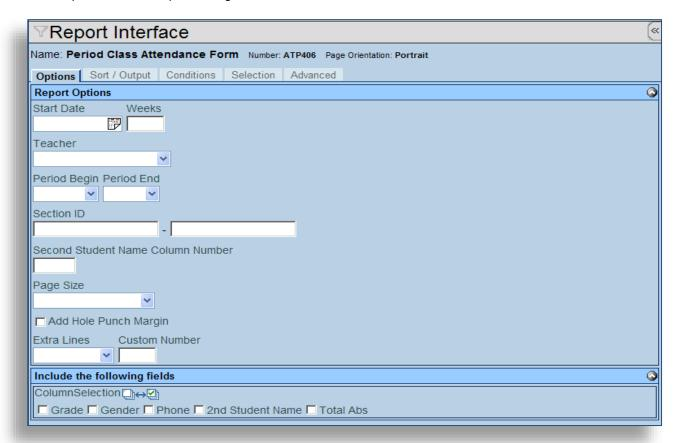
Edupoint School District



#### ATP406 - Period Class Attendance Form

PAD Location: Synergy SIS>Attendance>Reports Period>List

The ATP406 report shows attendance details for all students in the section. Up to four weeks of attendance can be printed on the report, along with total absence information.



#### **Report Options:**

Start Date: Date to start reporting attendance.

Weeks: The number of weeks to display on the report.

Teacher: Filter report output to include just the selected teacher.

Period Begin/End: Determines period absences included in the report.

Section ID: Filter report output to include just the selected section ID.

Second Student Name Column Number: Student names inserted after selected value. (column number)

Page Size: Size of the page the document will fit on. (Ex: Letter or Legal)

Add Hole Punch Margin: Spacing added to left side of printed form to punch holes for binding.

Include Blank Lines: Blank lines will print for ad-hoc write-ins.

Include the following fields: Selection will print on the report next to name.

2nd Student Name: Student name will print on the report a second time in the additional column.

Total Abs: Absence totals will be included on the report.



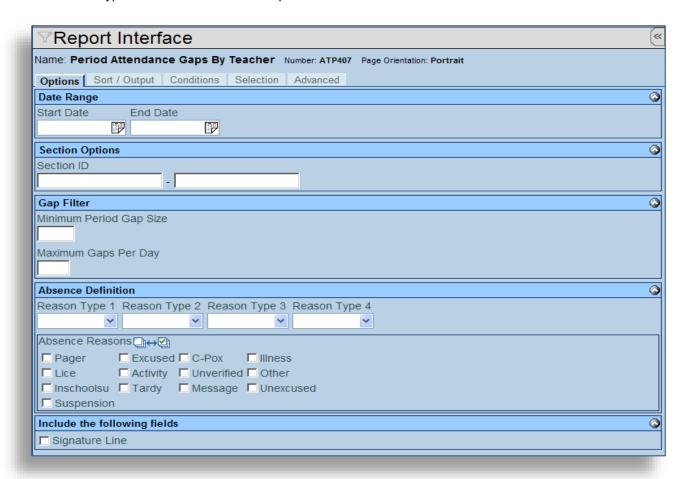
0004 English 101	2011 Room Teacher 100 Aden	Year 2	08/29/2011	08/30/2 011	08/31/2011	09/01/2011	09/02/2 011	00/05/2 011	00/06/2 011	00/07/2011	00/08/2 011	00/00/2 011	00/12/2 011	00/13/2011	09/14/2 011	08/15/2 011	110 2/21/00	00/19/2 011	08/20/2 011	102/12/00	09/22/2 011	110 2/52/00	
NO STUI	DENT NAME		Mon	Tues	First	Thu	Fri	Mon	Tues	Second Wed	Thu	Fri	Mon	T	Third	Thu	Fri	14	Tues	Fourth	Thu	Fri	۰
1 Acuna, Teresa N.			N/E	N/E	N/E	N/E	N/E	N/E	N/S	N/S	N/S	N/S	N/S	ues	vved	Inu	FII	IVIDIT	1003	vvec	Inu	FFI	+
2 Adams, Thomas L.			N/E	N/E	N/E	N/E	N/E	N/E	N/S	N/S	N/S	N/S	N/S										1
3 Breckerridge, Cerald E. Ji	۹		N/E	N/E	N/E	N/E	N/E	N/E	N/S	N/S	N/S	NJS	N/S										d
4 Brodie, Patricia			N/E	N/E	N/E	N/E	N/S	N/S	N/S	N/S	N/S	N/S	N/S										f
5 Brody, Monica			N/E	N/E	N/E	N/E	ΝÆ	N/E	N/S	N/S	N/S	N/S	N/S										ı
6 Calderas, Shirley			N/E	N/E	N/E	N/E	N/E	N/E	N/S	N/S	N/S	N/S	N/S									-	٦
7 Chandler, Gloria N.			N/E	N/E	N/E	N/E	N/E	N/E	N/S	N/S	N/S	NJS	N/S										ı
8 Christensen, Christopher J	L.		N/E	N/E	N/E	N/E	N/E	N/E	N/S	N/S	N/S	N/S	N/S										Ī
9 Creen, Hannah			N/E	N/E	N/E	N/E	ΝÆ	N/E	N/S	N/S	N/S	N/S	N/S										Ī
10 Drake, Debra C.			N/E	N/E	N/E	N/E	N/E	N/E	N/S	N/S	N/S	N/S	N/S										_
11 English, Carlton T.			N/E	N/E	N/E	N/E	N/E	N/E	N/E	N/E	N/E	N/S	N/S										Ī
12 Fahlna, Gary K.			N/E	N/E	N/E	N/E	ΝÆ	N/E	N/S	N/S	N/S	N/S	N/S									_	-
13 Faitina, Ryan T. JR			N/E	N/E	N/E	N/E	ΝÆ	N/E	N/S	N/S	N/S	N/S	N/S										Ī
14 Leal, Paula N.			N/E	N/E	N/E	N/E	N/E	N/E	N/S	N/S	N/S	N/S	N/S										٦
15 Lopez, Mario			N/E	N/E	N/E	N/E	N/E	N/E	N/E	N/E	N/E	ΝE	N/S										I
16 Ponce, Mark S.			N/E	N/E	N/E	N/E	N/E	N/E	N/S	N/S	N/S	N/S	N/S										Ī
17 Pugmire, Kevin B.			N/E	N/E	N/E	N/E	N/E	N/E	N/S	N/S	N/S	N/S	N/S										Ī
10 Fildel, Amanda N.			N/E	N/E	N/E	N/E	N/E	N/E	N/S	N/S	N/S	N/S	N/S										
19 Rocha, Marilyn R.			N/E	N/E	N/E	N/E	N/E	N/E	N/S	N/S	N/S	N/S	N/S										ı
20 Rodriguez, Pamela L.			N/E	N/E	N/E	N/E	ΝÆ	N/E	N/S	N/S	N/S	N/S	N/S										Π
21 Smith, Steve C.			N/E	N/E	ΝÆ	N/E	ΝÆ	N/E	N/S	N/S	N/S	N/S	N/S										
zz stamps, cyntna J.			N/E	N/E	N/E	N/E	N/E	N/E	N/5	N/5	N/5	N/5	N/S										
23 Stamps, Jane D.			N/E	N/E	N/E	N/E	N/E	N/E	N/S	N/S	N/S	N/S	N/S										1
24 Tapaha, Kevin L.			N/E	N/E	N/E	N/E	N/E	N/E	N/S	N/S	N/S	N/S	N/S										
25 Tauvell, Edward T.			N/E	N/E	ΝÆ	N/E	ΝÆ	N/E	N/S	N/S	N/S	N/S	N/S										
zo Taylor, Helen L.			N/E	N/E	N/E	N/E	N/E	N/E	N/5	N/5	N/5	N/5	N/S										
27 Velasco, Andrea L.			N/E	N/E	N/E	N/E	N/E	N/E	N/S	N/S	N/S	N/S	N/S										ı
28 Velasquez, Doris M.			N/E	N/E	N/E	N/E	ΝÆ	N/E	N/S	N/S	N/S	N/S	N/S										٦
29 Vivian, Jose A.			N/E	N/E	N/E	N/E	N/E	N/E	N/S	N/S	N/S	N/S	N/S										1
30 Voeixer, Cheryl M.			N/E	N/E	N/E	N/E	N/E	N/E	N/5	N/5	N/5	N/5	N/5										
31 Wasiawski, Alice M.			N/E	N/E	N/E	N/E	N/E	N/E	N/S	N/S	N/S	N/S	N/S										
32 Watts, Rose J.			N/E	N/E	N/E	N/E	N/E	N/E	N/S	N/S	N/S	N/S	N/S										
33 Yazzie, Kimberly E.			N/E	N/E	N/E	N/E	N/E	N/E	N/S	N/S	N/S	N/S	N/S										1



## ATP407 - Period Attendance Gaps by Teacher

PAD Location: Synergy SIS>Attendance>Reports Period>List

The ATP407 report displays gaps for missing values in attendance by teacher. Missing attendance values display as a dash for the period. Alternately, attendance that was reported displays the code for the attendance type that was selected for the period.



#### **Report Options:**

Start/End Date: Includes attendance gap information that falls within the date range indicated.

Section ID: Filter report output to include just the selected section ID.

Minimum Period Gap Size: Filter report output to filter by minimum gap value indicated.

Maximum Gaps Per Day: Filter report output to filter by maximum gap value indicated.

Absence Definition: Select reason codes to filter data included in the report. Selecting a type will include all reasons that match the selected type.

Signature Line: Option to include a Teacher's signature line on the report.





## Hope High School Period Attendance Gaps By Teacher

Year: 2010-2011 Report: ATP407

Teacher: Davis, Jeffrey

								Per	riod	s							
Prd	Section ID	Room	Student Name	Perm ID	Grd	Gen	Date	0	1	2	3	4	5	6	7	8	9
5	1569	P-13	Adams, Scott M.	939208	12	М	04/27/2011			-	-		-	-			
			Adams, Scott M.	939208	12	M	05/18/2011	$\left[ \star \right]$	-								
6	1678	P-13	Abbott, Billy C.	905483	12	M	03/28/2011		0	0	0		$\sim$	4			
			Abbott, Billy C.	905483	12	M	03/29/2011		0	0	0						
			Abbott, Billy C.	905483	12	M	03/31/2011		0	0	0			-			

Printed by Admin User at 05/24/2011 3:49 PM

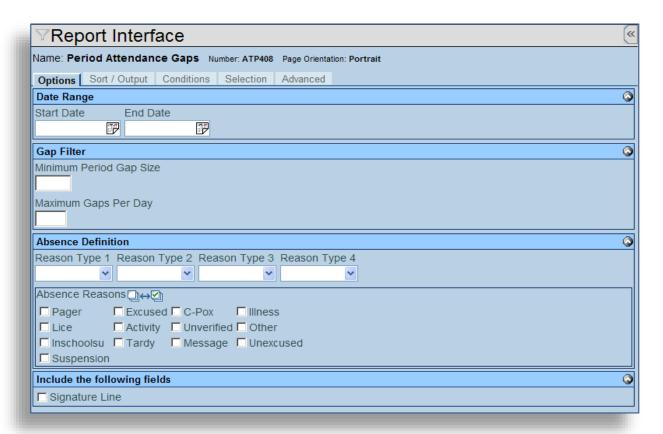
Edupoint School District



## **ATP408 – Period Attendance Gaps**

PAD Location: Synergy SIS>Attendance>Reports Period>List

The ATP408 report displays gaps for missing values in attendance in alphabetical order by student name. Missing attendance values display as a dash for the period. Alternately, attendance that was reported displays the code for the attendance type that was selected for the period.



## **Report Options:**

Start/End Date: Includes attendance gap information that falls within the date range indicated.

Minimum Period Gap Size: Filter report output to filter by minimum gap value indicated.

Maximum Gaps Per Day: Filter report output to filter by maximum gap value indicated.

Absence Definition: Select reason codes to filter data included in the report. Selecting a type will include all reasons that match the selected type.

Signature Line: Option to include a Teacher's signature line on the report.





## Hope High School Period Attendance Gaps

Year: 2010-2011 Report: ATP408

				Pe	riod	S							
Student Name	Perm ID	Grade G	n Date	0	1	2	3	4	5	6	7 8	9	
Abbott, Billy C.	905483	12 M	04/04/201	1	0	0	0	0	0	0			
			03/29/201	1	0	0	0		-				
			04/07/201	1	0	0	0		0	0			
			03/31/201	1	0	0	0	$\mathbf{k}$	$\boldsymbol{\cdot}$	-			
			03/30/201	i .	0	0	0		U	U			
			03/28/201	1	0	0	0		•				
			04/08/201	1	0	0	0	0	0	0			
Acevedo, Andrew	886630	11 M	04/05/201						$\mathbf{r}^{\dagger}$	•			
			03/30/201	1									
			04/01/201	1	-					-			
			04/06/201	1	-				•				
			03/31/201	(									
			03/29/201	(									
			04/04/201						8				
			03/28/201	1									
			04/07/201	1									
Acosta, Eugene A.	873921	12 M	04/27/201	1									
			05/17/201										
			04/26/201	1									
Adams, Howard T.	873985	12 M	04/28/201										
Adams, Scott M.	939208	12 M	04/27/201										
			05/18/201		2								
Addington, Paula M.	871686	12 F	03/31/201	т				į.	2		j.		
and one action of the second of			04/01/201	т							0		
Amundsen, Jose W.	885416	12 M	05/20/201		2			è	2		0		
			05/19/201		0	121			2	٠	0		
Anaya, Anthony C.	118268	12 M	05/17/201						2				
			04/29/201										
Becklund, Joan D.	943213	12 F	05/18/201										
Coleman, Jose L.	874305	12 M	03/01/201					·			o.		
			03/31/201										
Cooley, Carolyn A.	922759	12 F	03/01/201		·								
Gilbert, Tina K.	121590	12 F	03/31/201					į,	į,				
Grant, Timothy M.	867200	12 M	03/30/201										
Johnson, James L. II	877344	11 M	03/01/201										
Kanaga, Betty A.	874087	12 F	03/02/201						į,				
Klein, William J.	873376	12 M	03/02/201								ų.		
Sabin, Betty R.	872037	12 F	03/02/201										
Shirley, Ruby M.	914972	12 F	03/02/201								-		
Wilkins, Doris M.	879867	12 F	03/02/201		-								

Printed by Admin User at 05/24/2011 3:51 PM

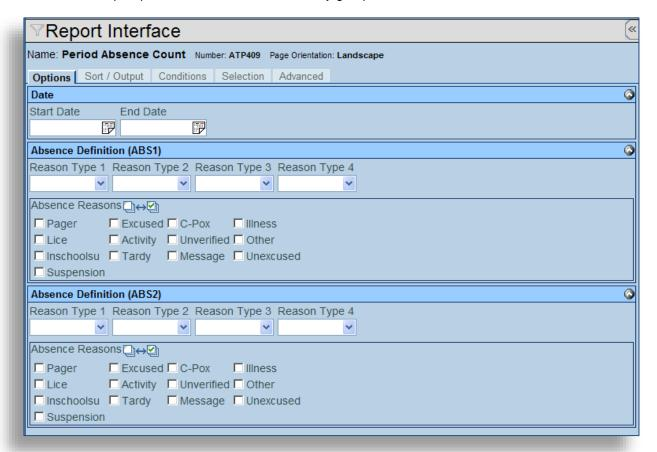
Edupoint School District



#### ATP409 - Period Absence Count

PAD Location: Synergy SIS>Attendance>Reports Period>List

The ATP409 report prints the total absence count by group selection.



## **Report Options:**

Date Range Start/End: Filter report output to include attendance information for a specified date range.

Absence Definition (ABS1): Select the type of reasons to be used in the report to specify Absence Reason total 1.

Absence Definition (ABS2): Select the type of reasons to be used in the report to specify Absence Reason total 2.



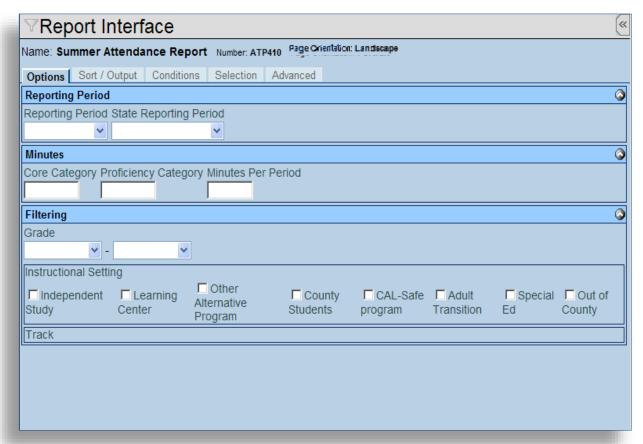
								Pe	eriod			Scho ce Co		nt					0.7		2010-2 t: ATP40		
			Period 0		Period 1	Pe	riod 2		Period 3	Perio	od 4	Period	5	Period 6		Period 7	Period 8	ı	Period 9		Total Absences	Day	Days
Student Name	Grade	Track		-	ABS1 ABS	_				_					_					_		Absences	
Abbott, Billy C.	12	Track	17	0	56 (	2 3	9	0	56 0	56	0	39	0	39	0	0 0	0	0	0	0	302 0	14	167
(Abemethy, Anne E.)	10	-	0	0	0 (	5	0	0	0 0	. 0	0	0	0	0	0	0 0	0	0	0	0	0 0		118
Acevedo, Andrew	11		0	0	0 (		0	0	0 0	0	0	0	0	0	0	0 0	0	0	0	0	0 0	. 0	167
(Acevedo, Ashley)	10		0	0	0 (	1	2	0	12 0	12	0	12	0	12	0	0 0	0	0	0	0	60 0	2	122
Ackley, Brian R.	11		0	0	3 (		0	٥	0 0	. 1	0	0	0	0	0	0 0	0	0	0	0	4 0	3	166
Acosta, Eugene A.	12		0	٥	13 (	1	0	0	6 0	7	0	4	0	4	0	1 0	0	0	0	0	45 0	13	167
Acosta, John A.	11		0	0	8 (			0	0 0	0	0		0		0	0 0	0	0	0	0	8 0		167
Acunia, Kenneth O.	10		0	0	33	3	2	0	30 0	31	0	31	0	30	0	0 0	0	0	0	0	187 0	10	167
Adair, Alan W.	11		0	0	9 (	1	3	0	5 0	8	0		0		0	0 0	0	0	0	0	45 0		167
Adair, Diane N.	10		0	٥	1 (			0	1 0	0	0	0.00	0		0	0 0	0	0	0	0	3 0		167
Adair, Timothy S.	11		16	٥	12 (			٥	14 0	13	. 0		0		0	0 0	0	0	0	0	92 0		167
(Adams, Albert L.)	11		1	0	0 (		0	b	3 0	2	0	- 1	0	0	0	0 0	0	0	0	0	7 0		126
Adams, Howard T.	12		20	0	25			0	22 0	23	. 0	20	0	20	0	20 0	0	0	0	0	172 0		167
Adams, Larry A.	11		6	0	6 (			0	6 0	6	0		0		0	0 0	0	0	0	0	43 0		
Adams, Martin C.	11		18	0	18	1	8	0	18 0	18	0	18	0	18	0	0 0	0	0	0	0	126 0		
Adams, Scott M.	12		5	0	8 (	5	8	٥	6 0	7	0	. 5	0	7	0	0 0	0	0	0	0	46 0		167
(Adams, Sean B.)	12		16	0	23 (	. 1	8	0	12 0	16	. 0	16	0	16	0	4 0	0	0	0	0	121 0		
Adams, Stephen J.	10		7	0	6 (	0	6	0	6 0	6	0	6	0	6	0	0 0	0	0	0	0	43 0	2	167
Adamski, Alan M.	10		0	0	25 (	2	4	٥	25 0	27	0	24	0	24	0	0 0	0	0	0	0	149 0	9	167
Addington, Paula M.	12		6	0	5 (		-	0	4 0	4	0		0		0	4 0	4	0	0	0	40 0		167
Aelvoet, Jesse J.	12		3	0	10 (			0	5 0	3	. 0		0		0	0 0	0	0	0	0	32 0		167
(Aguado, Bobby J.)	10		0	0	1 (		-	0	0 0	0	0	0.7	0		0	0 0	0	0	0	0	2 0		
Aguado, Karen C.	12		5	0	5	5	-	0	5 0	5	0		0		0	0 0	0	0	0	0	36 0		
Aguilar, Carolyn C.	10		0	0	0 (		-	٥	0 0	1	0	0.75	0		0	0 0	0	0	0	0	3 0		167
(Aguilar, Kathleen G.)	10		0	0	0 (			٥	0 0	0	0		0		0	0 0	0	0	0	0	0 0		
Agular, Roger F.	12		0	0	3 (			0	8 0	0	0		0	-	0	0 0	0	0	0	0	20 0		
Aguilar, Stephen A.	11		0	0	4	3 /		0	0 0	0	0		0	10 11	0	0 0	0	0	0	0	6 0		167
Aguirre, Jason K.	12		6	0	11 (			0	7 0	6	0	1.5	0		0	6 0	6	0	0	0	68 0		
Aguirre, Mary R.	11		0	0	1 1			0	2 0	4	0		0		۰	0 0	0	0	0	0	11 0		167
Ahlstrom, Jack M.	11		0	0	0 (	9	-	٥	0 0	0	0	0.7	0		۰	0 0	0	0	0	0	2 0		167
Ahlstrom, Linda K.	10		0	0	11 (			0	10 0	11	0		0		0	0 0	0	0	0	0	63 0		167
Altchison, Alice E.	12							•					10.75		•			0	0	100			
Altchison, Karen L.	10		. 6	0	7 0			0	6 0	8	0		0	-	0	0 0	0	0	0	0 0	49 0		167
Akagawa, Adam H.	11		0	0	0 (		-	-	0 0	0	0		0		0	0 0	0	0	0	0	3 0		167
Ake, Joshua J.	10		50	0	7			0	51 0	51	0		0		0		0	0	0	0	312 0		167
Akin, Andrea E. (Akpan, Tina N.)	10		0	0	0			0	0 0	0	0		0		0	0 0	0	0	0	0	0 0		
(Akpan, Tina N.) Alarcon, Frank	10		18	0	22			5	18 0	18	0		0		0	0 0	0	0	0	0	131 0		167
Alcazar, Eugene	10		0	ò	20			5	19 0	20	0		0		ě	0 0	0	0	0	0	157 0		
Alcazar, Eugene A.	10		0	0	14			9	19 0	12	0		0		0	0 0	0	0	0	0	75 0		
(Alcorn, Donald A.)	11		0	ò	0			5	0 0	0	0		0			0 0	0	0	0	0	0 0		
Alder, Brenda I.	10		5	ò					5 0	5	. 0		0		ě	0 0	0	0	0	0	37 0		
Alder, Lawrence S.	12		5	ŏ				Š	6 0	7	0	100	0	-		5 0	0	0	0	0	46 0		
Alder, Sarah C.	12		0	ŏ			-	Ď	0 0	2	. 0		0		ě	0 0	0	0	o	0	3 0		
Aldrich, Steve K.	12		0	ŏ	0	2	-	5	0 0	0	0		0			0 0	0	ó	0	0	1 0		167
Alexander, Fred D.	12		0	0	3			5	0 0	0	0		0		ě	0 0	0	0	0	0	3 0		
Alexander, George M.	12		0	ŏ	1			Š	0 0	0	0		0		ě	0 0	0	ò	0	0	2 0		
Alexander, Joseph J.	10		6	0	6 (		-	0	7 0	6	0		0	100	0	0 0	0	0	0	0	49 0		167
															-			-		-			- 40



## **ATP410 – Summer Attendance Report**

PAD Location: Synergy SIS>Attendance>Reports Period>List

The ATP410 report is used by schools that use positive attendance for summer school apportionment. The report displays the Student ID, Student Name, Grade, Period, Course ID, Course Title, Apportionment Category, Course Type Classification, and Apportionment. The total minute calculations for this report are divided between proficiency and core type apportionment values as defined on the District Course screen and the report interface.



## **Report Options:**

Reporting Period: Filters report output to a selected reporting period.

State Reporting Period: Filters report output to a selected state reporting period.

Core Category: Filters report output to a core category.

Proficiency Category: Filters report output to a proficiency category.

Minutes Per Period: Filters report output to minutes per period.

Grade: Filters report output to include just the selected grade or grade range.

Instructional Setting: Filters report output to the selected instructional setting(s).

Track: Filter report output to include select track(s).





## Hope High School Summer Attendance Report

Reporting Period: Period 3, 10/25/2010-11/19/2010

Year: 2010-2011 Report: ATP410

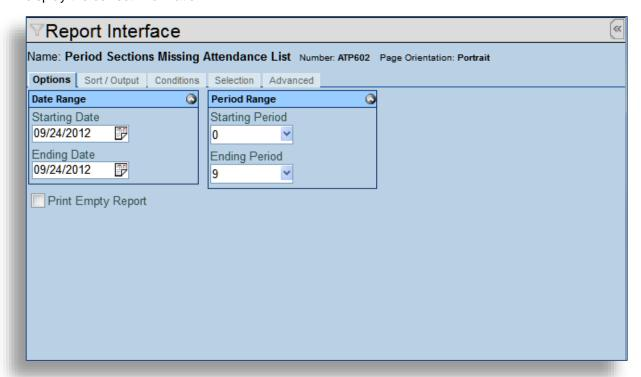
Track:	Instructional S	etting:									
		200	2000000	BY 100 CO 100 CO	Programme C	men			ionment	20/00/27/20/10 10	02-0012-002-0
Student ID	Student Name	Gr	Pr	Crs ID	Course Title	APC	CRT P/C	Prof.	Core	Min Total	Total Mir
888116	Allen, Ruby D.	11									
877993	Allen, Shawn C.	12									
887820	Allinder, Benjamin R.	11									
992737	Allison, Kenneth B.	11									
992672	Allison, Pamela D.	12									
888126	Allred, David A.	11									
966707	Alnas, Kelly M.	11									
920153	Alonso, Raymond G.	11									
874439	Alpin, Steven J.	12									
981303	Alvis, Jeremy T.	11									
877916	Alwine, Roy M.	12									
889325	Amann, Walter A.	11									
167096	Amatova, Tammy C.	11									
886362	Ament, Alice J.	11									
871884	Amiri, Margaret M.	12									
888836	Amundsen, Russell A.	11									
118268	Anaya, Anthony C.	12									
873834	Anderson, Ann M.	12									
886310	Anderson, Louis H.	11									
886734	Anderson, Marie	11									
879286	Anderson, Paula N.	12									
903455	Anderson, Peter W.	11									
875456	Andrews, Jean L.	12									
873838	Apple, Diana	12									
171008	Applegate, Sharon D.	11									
873298	Arambula, Pamela A.	12									
140843	Ardis, Anne L.	12									
914682	Arnold, Jason K.	12									
839443	Arnow, Kelly L.	12									
873840	Arnow, Wayne M.	12									
892796	Arvanitas, Christina T.	12									
872129	Arviso, Anthony M.	12									
873507	Ashoor, Carl S.	11									
956523	Asturias, Jesse A. JR	11									



## **ATP602 – Period Sections Missing Attendance List**

PAD Location: Synergy SIS>Attendance>Reports Period>List

The ATP602 report lists teachers who have not submitted attendance for the selected date and period range. This report is used by school attendance staff to determine what attendance has not been completed by the teaching staff. Teachers needs to take attendance within TeacherVUE for the report to be updated and display the correct information



## **Report Options:**

Date Range Start/End: Includes teachers that have not submitted attendance data within the date range indicated.

Period Range Start/End: Determines missing attendance data that should be included on the report.





# Hope High School Period Sections Missing Attendance

Date: 05/23/2011 (T)

Year: 2010-2011 Report: ATP602

Period	<b>Teacher Name</b>	Section ID	Course Title	Room #	Sheet #	Time Of Day
0	Attend Office, Attend	1800	Stu Asst Attend	OFC		AM/PM
0	Audio Visual, Audio Visua	1757	Stu Asst Av-Mc	AV		AM/PM
0	Blackburn M., Matt	0977	P/c Sports Inj	ANNX		AM/PM
0	Burgener S., Scott	1057	Jazz Band	410		AM/PM
0	Edelstein, Anne	1840	Biology	121		AM/PM
0	Evit Teacher, Rel T Per	1990	Personal Release Time	SEM		AM/PM
0	Frommer, Kathy	0987	Student Store	STOR		AM/PM
0	Guidance Off, Guidance Of	1700	Stu Asst Couns	CNSL		AM/PM
0	Haws, Kayle	1044	Trig/collg Math	P-01		AM/PM
0	Jackson, Kathy	0077	Am Govt 123	216		AM/PM
0	Jackson, Kathy	1077	Am Govt 123	216		AM/PM
0	Jackson, Kathy	9077	Am Govt 123			AM/PM
0	Joseph, Thomas	1960	Adv Wt Boys	ANNX		AM/PM
0	Kretschmer, James	1047	Algebra II	135		AM/PM
0	Lewis, Jeff	1048	Geometry	P-14		AM/PM
0	Media Center, Media Cente	0968	St Assist Media	LIBR		AM/PM
0	Mellyn, William	1050	CI Prep Chem	118		AM/PM
0	Mhs Rotc, Mhs Rotc	0023	Colorgrd/drill	MHS		AM/PM
0	Powell, Rosemary	1807	Stu Asst Nurse	NURS		AM/PM
0	Rel Time, Rel Time	1868	Rel Time A Hr	No R		AM/PM
0	Rel Time, Rel Time	1869	Rel Time A Hr	No R		AM/PM
0	Rel Time, Rel Time	1870	Rel Time A Hr	No R		AM/PM
0	Rmhs Armyrotc, Rmhs Jrotc	1867	Jrotc Spec Team	RMHS		AM/PM
0	Robinson, Robert	1024	Lit Explor	P-21		AM/PM
0	Sullivan, Joe	1006	Beg Jewelry	403		AM/PM
0	Summers, Kim	1022	Prin Eng I	209		AM/PM
0	Wheeler, Jerry	1920	Adv Wt Boys	ANNX		AM/PM
0	Wischhusen, Ted	1665	Prin&prac Econ	215		AM/PM
0	Wong, Lillian	1076	Amer History II	218		AM/PM
1	Aderson, Gordon	1140	Algebra II	128		AM/PM
1	Arthur A., Andrea	1179	Mathematics	232A		AM/PM
1	Attend Office, Attend Off	1801	Stu Asst Attend	OFC		AM/PM
1	Audio Visual, Audio Visua		Stu Asst Av-Mc	AV		AM/PM
1	Baniszewski, Nancy	1111	AA Sop	229		AM/PM
1	Bayer M., Michelle	1148	Std Math I	102		AM/PM
1	Becker A., Allison	00000001	Chemistry	104		AM/PM
1	Becker A., Allison	00000002	Chemistry	104		AM/PM
1	Becker A., Allison	1_054_SA99	Student Aid	403		AM/PM
1	Becker A., Allison	1152	Algebra II	104		AM/PM
1	Becker C., Chris	1109	Accounting II	125		AM/PM

Printed by Admin User at 06/08/2011 8:27 AM

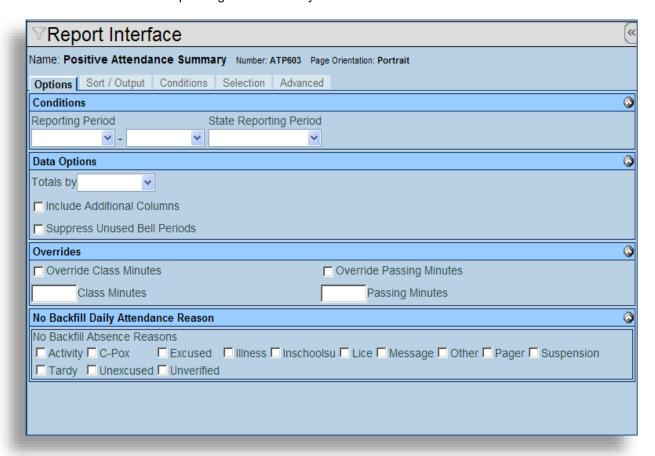
Edupoint School District



## ATP603 - Period Attendance Summary

PAD Location: Synergy SIS>Attendance>Reports Period>Summary

The ATP 603 report is used by schools that use positive attendance. The calculations on the report can be broken down either by day or by hour. This report calculates for ADA. Schools can select to use the option to override class minutes or passing minutes if they do not have a bell schedule defined.



#### **Report Options:**

Reporting Period: Includes attendance information that falls within the reporting period range indicated.

Totals by: Select days to show totals by day or select hours to display totals by hour.

Override Class Minutes: Select if no bell schedule has been defined at the school.

Class Minutes: Enter a value if no bell schedule has been defined at the school.

Override Passing Minutes: Select if no bell schedule has been defined at the school.

Passing Minutes: Enter a value if no bell schedule has been defined at the school.



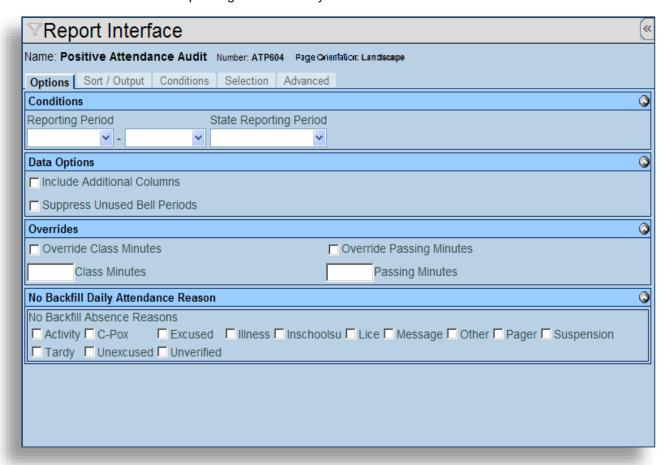
Edupoint				Continuation High School Positive Attendance Summary							Year: 2010-2011 Report: ATP603					
Instructional Sett	ing: Speci	al Ed	Date R	ange: 0	8/30/2010	0-05/27/2	011	Days Taught:	177							
Student Name	Period	Week	Mon 12345	Tue 5712345	Wed 6712345		Fri 567123456	,		Hours	Hours Unx	Appr.	Hours Over		Hours N/E	
Hadix, Gary C. III		09/20/2010	AAAA	AAAA	AAAA	AAAA	****	ì		0.00	14.67		0.00	0.00	0.00	_
126924	12 M		10.40.41		B. San	- Andrew	10.0.0		Period SubTotals	0.00	14.67		0.00	0.00	0.00	
	Period 2	09/27/2010		12.1.1		10.24		1		0.00	0.00	0.00	3.33	3.33	0.00	15.0
		10/04/2010	1							0.00	0.00	0.00	3.33	3.33	0.00	15.0
		10/11/2010	טטטט	UUUU	UUUU	UUUU				0.00	14.67	11.33	0.00	0.00	0.00	15.0
		10/18/2010								0.00	0.00	0.00	3.33	3.33	0.00	15.0
									Period SubTotals	0.00	14.67	11.33	10.00	10.00	0.00	60.
	Period 3	10/25/2010		10.00		2.2.	****	1		0.00	0.00	0.00	3.33	3.33	0.00	15.0
		11/01/2010								0.00	0.00	0.00	3.33	3.33	0.00	15.0
		11/08/2010					****			0.00	0.00	0.00	3.33	3.33	0.00	15.0
		11/15/2010								0.00	0.00	0.00	0.00	0.00	0.00	11.0
			-						Period SubTotals	0.00	0.00	0.00	10.00	10.00	0.00	56.0
	Period 4	11/22/2010			****	Holis	dayHolida	ž.		0.00	0.00	0.00	2.00	2.00	0.00	9.0
		11/29/2010	****		****		2.2.			0.00	0.00	0.00	3.33	0.67	0.00	15.0
		12/06/2010								0.00	0.00	0.00	3.33	0.00	0.00	15.0
		12/13/2010	****				****			0.00	0.00	0.00	3.33	0.00	0.00	15.0
									Period SubTotals	0.00	0.00	0.00	12.00	2.67	0.00	54.0
	Period 5	01/03/2011			****		****			0.00	0.00	0.00	3.33	0.00	0.00	15.0
		01/10/2011					****			0.00	0.00	0.00	3.33	0.00	0.00	15.0
		01/17/2011	****		****		****			0.00	0.00	0.00	3.33	0.00	0.00	15.0
		01/24/2011	****				****			0.00	0.00	0.00	3.33	0.00	0.00	15.0
									Period SubTotals	0.00	0.00	0.00	13.33	0.00	0.00	60.0
	Period 6	01/31/2011	****		****		****			0.00	0.00	0.00	3.33	0.00	0.00	
		02/07/2011	****		****		****			0.00	0.00	0.00	3.33	0.00	0.00	
		02/14/2011	****		****		****			0.00	0.00	0.00	3.33	0.00	0.00	15.0
		02/21/2011	****	••••	****	****	****			0.00	0.00	0.00	3.33	0.00	0.00	
	2000						· lancación de		Period SubTotals	0.00	0.00	0.00		0.00	0.00	
	Period 7		••••							0.00	0.00	0.00	3.33	0.00	0.00	
		03/07/2011	****		****		****			0.00	0.00	0.00	3.33	0.00	0.00	
		03/14/2011					****			0.00	0.00	0.00	3.33	0.00	0.00	
		03/21/2011	Holida	уногіа	ayHolid	ayHolic	layHolida	1		0.00	0.00	0.00	0.00	0.00	0.00	0.0
		03/28/2011	****		****		****		Bardad Bab War	0.00	0.00	0.00	3.33	0.00	0.00	
									Period SubTotals	0.00	0.00	0.00	13.33	0.00	0.00	60.
Printed by Admin Us							Edupoint Sch							art 1 of 1		



#### ATP604 - Positive Attendance Audit

PAD Location: Synergy SIS>Attendance>Reports Period>Summary

The ATP604 report is used by schools that use positive attendance. The report displays the date for which hours of credit was distributed to past weeks delinquent in credit hours. Schools can select to use the option to override class minutes or passing minutes if they do not have a bell schedule defined.



## **Report Options:**

Reporting Period: Includes attendance information that falls within the reporting period range indicated.

Override Class Minutes: Select if no bell schedule has been defined at the school.

Class Minutes: Enter a value if no bell schedule has been defined at the school.

Override Passing Minutes: Select if no bell schedule has been defined at the school.

Passing Minutes: Enter a value if no bell schedule has been defined at the school.



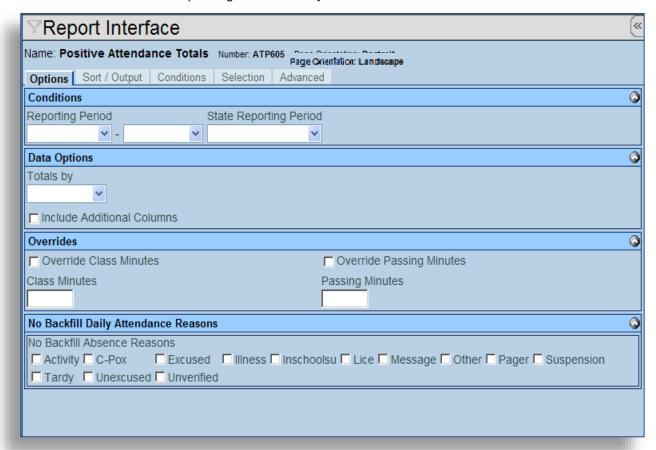
Name	Edupoint							igh School ance Audit	Year: 2010-2011 Report: ATP604			
Ferrod   F	Instructional Setting	Special Ed		Mon	7	Wad	Thu:	Ed				
March   Marc	Student Name	Period	Week									
128924	Hadix, Gary C. III			100000000000000000000000000000000000000		100000000000000000000000000000000000000	Marie Control	100 THE RES TO				
1004/2010   10011/2010   1000   1000   1000   1500   3.33   3.33 0ap202010   1500   0.00   1500   0.00   1500   0.00   1500   0.00   1500   0.00   1500   0.00   1500   0.00   1500   0.00   1500   0.00   1500   0.00   1500   0.00   1500   0.00   1000	126924 12	M		20.00	BES 10 11	1.00 00 00	860 . 60 . 60	100-00-00-0	Period SubTotal	15.00	0.00	0.00
10/11/2010		Period 2	09/27/2010			****		****		15.00	3.33	3.33 09/20/2010
10/18/2010   15.00   3.33   3.33   3.92   2020			10/04/2010							15.00	3.33	3.33 09/20/2010
Period 3 10/25/2010			10/11/2010	UUUU	0000	UUUU	υυυυ			15.00	0.00	0.00
Period 3 10/25/2010			10/18/2010			****		****		15.00	3.33	3.33 09/20/2010
11/01/2010   15:00 3.33 3.33 10/11/201									Period SubTotal	60.00	10.00	10.00
11/08/2010   11/15/2010   11/10 0.00 0.00		Period 3	10/25/2010					****		15.00	3.33	1.33 09/20/2010 2.00 10/11/2010
11/15/2010   11/2010   11/2010   11/2010   11/2010   11/2010   11/2010   11/2010   15/00   3.33   0.00   10/11/2011   11/2010   15/00   3.33   0.00   12/13/2010   15/00   3.33   0.00   15/00   3.33   0.00   12/13/2010   15/00   3.33   0.00			11/01/2010			****		****		15.00	3.33	3.33 10/11/2010
Period 4			11/08/2010			****		****		15.00		3.33 10/11/2010
Period 4			11/15/2010	****		****		20 - 20 -				
11/29/2010   15:00 3.33 0.07 10/11/201									Period SubTotal		-	1077770
12/06/2010   15:00 3.33 0.00		Period 4		8.8.			Holida	T-001-100-100-100-1				
12/13/2010   15:00 3.33 0.00				1.1.	8.0.0			8 8 3				200
Period 5 01/03/2011				20.00	0.70.70		80.0.0	0.0.0			-	
Period 5 01/03/2011			12/13/2010	F. F.		2.2.		****	Daried SubTotal			
01/10/2011		Period 5	01/03/2011	0.0.0	WO. U.N	0.0.0	mg. g. H	2.2.	Period Sub rotal			
Period 6				0.00								
Period 6 01/31/2011				0.0.				0.00				
Period 6 01/31/2011				0.000				100.00				
02/07/2011				M-10-10	1000		Marc. 14. 14.		Period SubTotal	60.00	13.33	0.00
02/14/2011		Period 6	01/31/2011		10.00	E-E-	2.2.	****		15.00	3.33	0.00
02/21/2011         15:00         3:33         0:00           Period 7         02/28/2011         15:00         3:33         0:00           03/07/2011         15:00         3:33         0:00           03/14/2011         15:00         3:33         0:00           03/21/2011         15:00         3:33         0:00           03/21/2011         15:00         3:33         0:00           03/21/2011         15:00         3:33         0:00           03/28/2011         15:00         3:33         0:00			02/07/2011							15.00	3.33	0.00
Period 7 02/28/2011			02/14/2011							15.00	3.33	0.00
Period 7 02/28/2011			02/21/2011			****				15.00	3.33	0.00
03/07/2011 15:00 3.33 0.00 03/14/2011									Period SubTotal		STATE OF THE PARTY.	- 5755
03/14/2011 15.00 3.33 0.00 03/21/2011 HollidayHollidayHollidayHollidayHolliday 03/28/2011 15.00 3.33 0.00		Period 7			1	****		18618				73.75
03/21/2011 HolidayHolidayHolidayHolidayHoliday 03/28/2011 15:00 3:33 0:00						****		****				
03/28/2011 15:00 3:33 0:00						****				100,000		
				0.0000	180.0.0.	190000000	y Holida	5910 0 0				
Period Sub fotal 60.00 13.33 0.00			03/28/2011	****		****		****	Desired Buck Water			
3.00									Period SubTotal	60.00	13.33	0.00



#### ATP605 - Period Attendance Totals

PAD Location: Synergy SIS>Attendance>Reports Period>Summary

The ATP 605 report is used by schools that use positive attendance. The report displays the date for which hours of credit was distributed to past weeks delinquent in credit hours. Schools can select to use the option to override class minutes or passing minutes if they do not have a bell schedule defined.



## **Report Options:**

Reporting Period: Includes attendance information that falls within the reporting period range indicated.

Override Class Minutes: Select if no bell schedule has been defined at the school.

Class Minutes: Enter a value if no bell schedule has been defined at the school.

Override Passing Minutes: Select if no bell schedule has been defined at the school.

Passing Minutes: Enter a value if no bell schedule has been defined at the school.





## Continuation High School Positive Attendance Totals

Year: 2010-2011 Report: ATP605

School	Inst. Setting	Date Range	Days	Exc	Unx	Unx	Over	Credit	N/E	Appr.
Continuation High School	Special Ed	05/02/2011-05/27/2011	20	0.00	0.00	0.00	0.00	0.00	0.00	0.00
		Scho	ol Totals	0.00	0.00	0.00	0.00	0.00	0.00	0.00
		Gra	nd Totals	0.00	0.00	0.00	0.00	0.00	0.00	0.00

Printed by Admin User at 06/27/2011 9:52 AM

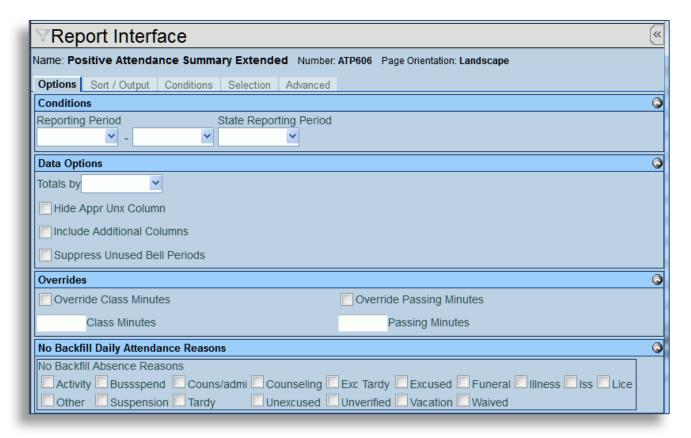
Edupoint School District



## ATP606 - Positive Attendance Summary Extended

PAD Location: Synergy SIS>Attendance>Reports Period>Summary

The ATP606 report prints a Positive Attendance analysis for each student.



## **Report Options:**

Reporting Period: Filters report output by the selected Reporting Period.

State Reporting Period: Filters report output by the selected State Reporting Period.

Totals by: Allows the report output to display by day or minutes analysis.

Hide Appr Unx Column: Option to hide the Apportioned Unexcused Absences column.

Override Class Minutes/Class Minutes: Option to override the class minutes defined in the Bell Schedule.

Override Passing Minutes/Passing Minutes: Option or override the passing minutes defined in Bell Schedule.



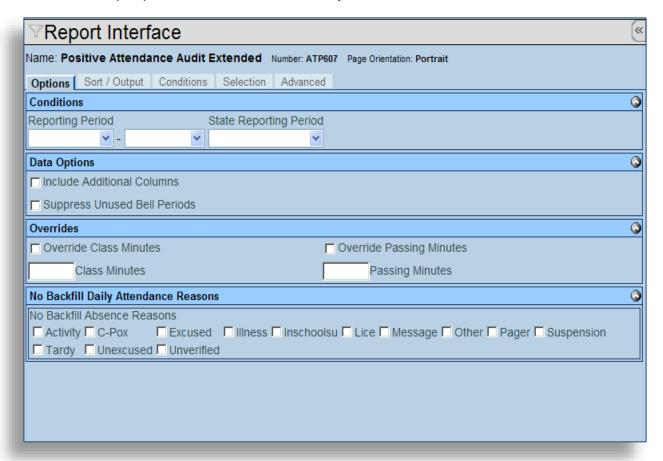
				Continuation High School Positive Attendance Summary Extended								Year: 2010-2011 Report: ATP606						
Student Name		nal Setting: Week	Special Ed Mon	Tue	Wed	2010-05/27/201 Thu	1 Days Taught: 177 Fri 6 7 1 2 3 4 5 6 7		Hours	Hours		Hours	Hours					
Hadix, Gary C. III	Period 1		AAAA	AAAA	AAAA	AAAA	PPPP		0.00	Unx 14.67	Unx 11.33	Over 0.00	0.00	App 3.6				
126924	12 M	09/20/2010	0000		Anna	10000	Rege	Period SubTotals	0.00	14.67	11.33	0.00	0.00	3.6				
	Period 2	09/27/2010	PPPP	PPPP	PPPP	PPPP	PPPP		0.00	0.00	0.00	3.33	0.00	15.0				
		10/04/2010	PPPP	PPPP	PPPP	PPPP	PPPP		0.00	0.00	0.00	3.33	0.00	15.0				
		10/11/2010	UUUU	UUUU	UUUU	UUUU	PPPP		0.00	14.67	11.33	0.00	0.00	3.6				
		10/18/2010	PPPP	PPPP	PPPP	PPPP	PPPP		0.00	0.00	0.00	3.33	0.00	15.0				
								Period SubTotals	0.00	14.67	11.33	10.00	0.00	48.6				
	Period 3	10/25/2010	PPPP	PPPP	PPPP	PPPP	PPPP		0.00	0.00	0.00	3.33	0.00	15.0				
		11/01/2010	PPPP	PPPP	PPPP	PPPP	PPPP		0.00	0.00	0.00	3.33	0.00	15.0				
		11/08/2010	PPPP	PPPP	PPPP	PPPP	PPPP		0.00	0.00	0.00		0.00	15.0				
		11/15/2010	PPPP	PPPP	PPPP	1 1 1 1 1 1 1 1 1 1 1 1 1 1 1 1 1 1 1	A . A .		0.00	0.00	0.00	0.00	0.00	11.0				
								Period SubTotals	0.00	0.00	0.00	10.00	0.00	56.0				
	Period 4	11/22/2010	PPPP	PPPP	PPPP	Holid	ayHoliday		0.00	0.00	0.00	2.00	0.00	9.0				
		11/29/2010	PPPP	PPPP	PPPP	PPPP	PPPP		0.00	0.00	0.00	3.33	0.00	15.0				
		12/06/2010	PPPP	PPPP	PPPP	PPPP	PPPP		0.00	0.00	0.00	3.33	0.00	15.0				
		12/13/2010	PPPP	PPPP	PPPP	PPPP	PPPP		0.00	0.00	0.00	3.33	0.00	15.0				
								Period SubTotals	0.00	0.00	0.00	12.00	0.00	54.0				
	Period 5	01/03/2011	PPPP	PPPP	PPPP	PPPP	PPPP		0.00	0.00	0.00	3.33	0.00	15.0				
		01/10/2011	PPPP	PPPP	PPPP	PPPP	PPPP		0.00	0.00	0.00	3.33	0.00	15.0				
		01/17/2011	PPPP	PPPP	PPPP	PPPP	PPPP		0.00	0.00	0.00	3.33	0.00	15.0				
		01/24/2011	PPPP	PPPP	PPPP	PPPP	PPPP		0.00	0.00	0.00	3.33	0.00	15.0				
								Period SubTotals	0.00	0.00	0.00	13.33	0.00	60.0				
	Period 6	01/31/2011	PPPP	PPPP	PPPP	PPPP	PPPP		0.00	0.00	0.00	3.33	0.00	15.0				
		02/07/2011	PPPP	PPPP	PPPP	PPPP	PPPP		0.00	0.00	0.00	3.33	0.00	15.0				
		02/14/2011	PPPP	PPPP	PPPP	PPPP	PPPP		0.00	0.00	0.00	3.33	0.00	15.0				
		02/21/2011	PPPP	PPPP	PPPP	PPPP	PPPP		0.00	0.00	0.00	4.44	0.00	15.0				
								Period SubTotals	0.00	0.00	0.00	13.33	0.00	60.0				
Printed by Admin User at	0607001135	PM			Edupoint School Datrict							Part 1	of 1 / Pag	e toff				



#### ATP607 - Positive Attendance Audit Extended

PAD Location: Synergy SIS>Attendance>Reports Period>Summary

The ATP607 report prints a Positive Attendance analysis for each student.



## **Report Options:**

Reporting Period: Filters report output by the selected Reporting Period.

State Reporting Period: Filters report output by the selected State Reporting Period.

Override Class Minutes/Class Minutes: Option to override the class minutes defined in the Bell Schedule.

Override Passing Minutes/Passing Minutes: Option to override the passing minutes defined in Bell Schedule.



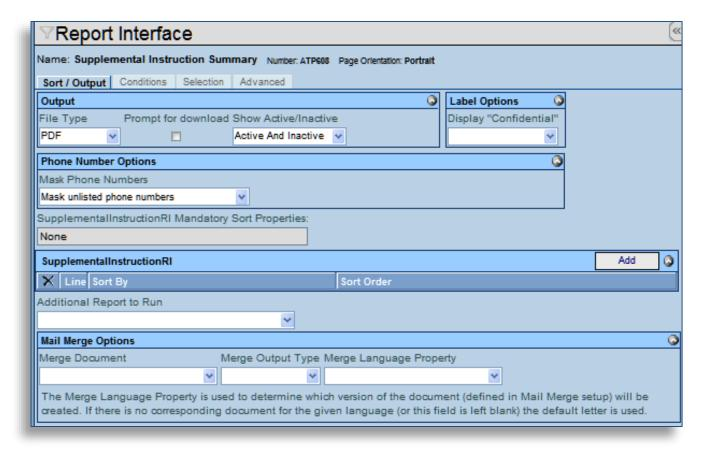
							High School a Audit Extended			2010-20 rt: ATP60	
Instructional Setting:	.,		Mon	Tue	Wed	Thu	Fri		Total	Hours	Hours
Student Name	Period	Week		571234567			671234567		Appr.	Over	Credit To Week
Hadix, Gary C. III	Period 1	09/20/2010	AAAA	AAAA	AAAA	AAAA	PPPP		15.00	0.00	0.00
126924 12		09/27/2010	PPPP	PPPP	PPPP	PPPP	PPPP	Period SubTotal	15.00	3.33	3.33 09/20/201
	Period 2	10/04/2010	PPPP	PPPP	PPPP	PPPP	PPPP		15.00	3.33	3.33 09/20/201
		10/11/2010	UUUU	UUUU	UUUU	UUUU	PPPP		15.00	0.00	0.00
		10/18/2010	PPPP	PPPP	PPPP	PPPP	PPPP		15.00	3.33	3.33 09/20/201
		10/10/2010	nenem	ME-E-	Regell	HC. C.	Rege	Period SubTotal	60.00	10.00	10.00
	Period 3	10/25/2010	PPPP	PPPP	PPPP	PPPP	PPPP	renou sectoral	15.00	3.33	1.33 09/20/201
	16,000	10/20/2010	0000	10.00	0.00	9.9.	ece.		10.00	0.00	2.00 10/11/201
		11/01/2010	PPPP	PPPP	PPPP	PPPP	PPPP		15.00	3.33	3.33 10/11/201
		11/08/2010	PPPP	PPPP	PPPP	PPPP	PPPP		15.00	3.33	3.33 10/11/201
		11/15/2010	PPPP	PPPP	PPPP	0.8	10000		11.00	0.00	0.00
			ALC: NO.					Period SubTotal	56.00	10.00	10.00
	Period 4	11/22/2010	PPPP	PPPP	PPPP	Holid	yHoliday		9.00	2.00	2.00 10/11/201
		11/29/2010	PPPP	PPPP	PPPP	PPPP	PPPP		15.00	3.33	0.67 10/11/201
		12/06/2010	PPPP	PPPP	PPPP	PPPP	PPPP		15.00	3.33	0.00
		12/13/2010	PPPP	PPPP	PPPP	PPPP	PPPP		15.00	3.33	0.00
								Period SubTotal	54.00	12.00	2.67
	Period 5	01/03/2011	PPPP	PPPP	PPPP	PPPP	PPPP		15.00	3.33	0.00
		01/10/2011	PPPP	PPPP	PPPP	PPPP	PPPP		15.00	3.33	0.00
		01/17/2011	PPPP	PPPP	PPPP	PPPP	PPPP		15.00	3.33	0.00
		01/24/2011	PPPP	PPPP	PPPP	PPPP	PPPP		15.00	3.33	0.00
								Period SubTotal	60.00	13.33	0.00
	Period 6	01/31/2011	PPPP	PPPP	PPPP	PPPP	PPPP		15.00	3.33	0.00
		02/07/2011	PPPP	PPPP	PPPP	PPPP	PPPP		15.00	3.33	0.00
		02/14/2011	PPPP	PPPP	PPPP	PPPP	PPPP		15.00	3.33	0.00
		02/21/2011	PPPP	PPPP	PPPP	PPPP	PPPP	2-1-12-17-17	15.00	3.33	0.00
	Derived T	02000011	PPPP	PPPP	0000	PPPP	pppp	Period SubTotal	15.00	13.33	0.00
	Period 7	02/28/2011 03/07/2011	PPPP	PPPP	PPPP	PPPP	PPPP		15.00	3.33	0.00
		03/07/2011	PPPP	PPPP	PPPP	PPPP	PPPP		15.00	3.33	0.00
		03/21/2011	Holida	1885/ 5/ 33	Holid	100001 241 65	- DIC DIC 100		0.00	0.00	0.00
		03/28/2011	PPPP	PPPP	PPPP	PPPP	ayHoliday PPPP		15.00	3.33	0.00
		03202011	Rege	mer er	E-K-	ErEr	E C E C	Period SubTotal	60.00	13.33	0.00
								renou secrotal	94.00	10.00	



## **ATP608 – Supplemental Instruction Summary**

PAD Location: Synergy SIS>Attendance>Reports Period>Summary

The ATP608 report lists the number of hours recorded for each type of supplemental funding.



No Report Specific Options



# Elementary Supplemental Instruction Summary Year: 2010-2011 Report: ATP608

Year	Ext	CAHSEE	CAHSEE Intervention	Rec'd For Retention	K-12 Core Inst.	Low Star Score	Risk of Ret.	K12 Core Inst. (Raw)	Low Star Score (Raw)	Risk of Ret. (Raw)
Grant El	lementa	iry								
2010	R	0.00	0.00	0.00	0.00	0.00	0.00	0.00	0.00	0.00
Total		0.00	0.00	0.00	0.00	0.00	0.00	0.00	0.00	0.00
Grand	Total	0.00	0.00	0.00	0.00	0.00	0.00	0.00	0.00	0.00

Printed by Admin User at 06/28/2011 6:04 PM

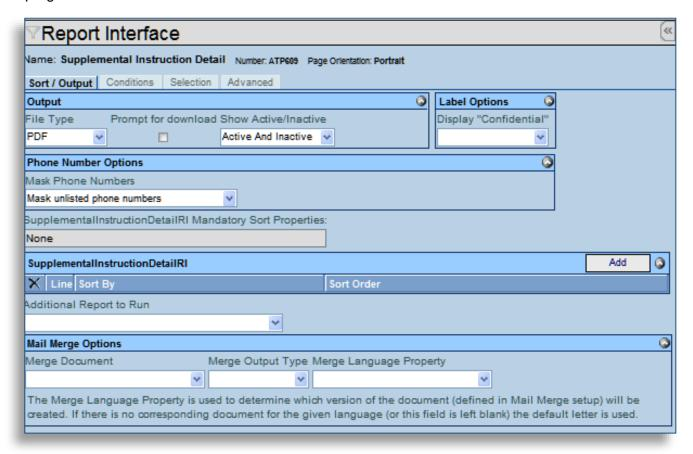
Edupoint School District



## **ATP609 - Supplemental Instruction Detail**


PAD Location: Synergy SIS>Attendance>Reports Period>Summary

The ATP609 report prints lists the number of hours recorded for supplemental instruction by student by date, as well as a summary of the total hours by student and the total number of hours by program.



No Report Specific Options



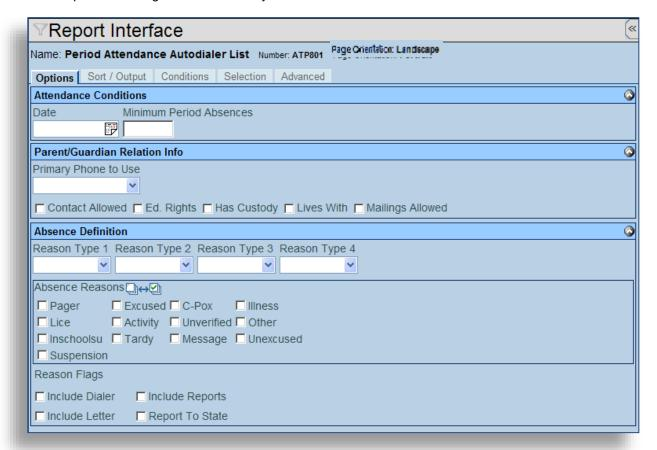




#### ATP801 – Period Attendance Autodialer List

PAD Location: Synergy SIS>Attendance>Reports Period>List

The ATP801 report is used in conjunction to an auto dialer system that is operated at the school site. The user can select specific absences that will generate the report. This is utilized by school staff to generate calls to parents through an auto dialer system to inform of student absences.



#### **Report Options:**

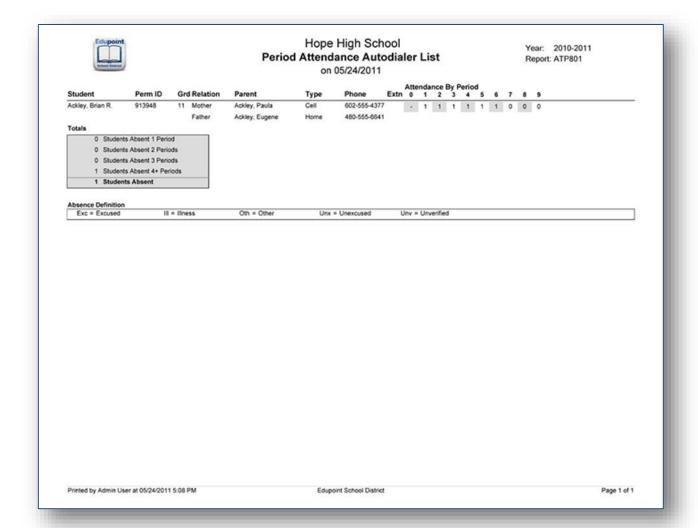
Attendance Conditions Date: Date of absence.

Attendance Conditions Minimum Period Absences: Filter report output to include just students with the minimum period absences specified on selected date.

Parent/Guardian Relationship Info Primary Phone to Use: Select primary phone to be dialed by the auto dialer. Filters report output of parent/guardian will be included on the report and be contacted by the auto dialer.

Absence Definition: Select reason codes to filter data included in the report. Selecting a type will include all reasons that match the selected type. Selecting a reason flag will include all reasons that are tagged with the selected reason flag.



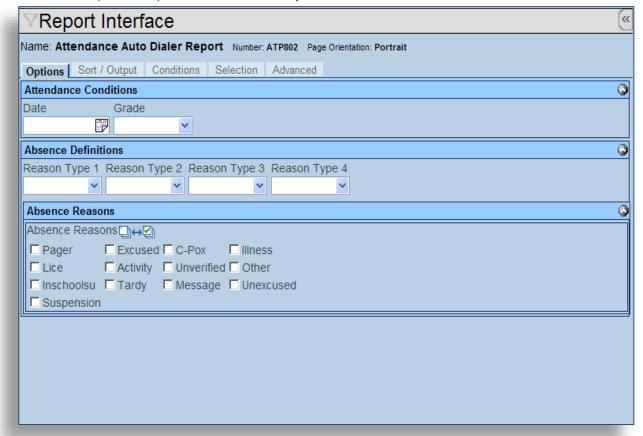




# ATP802 - Attendance Auto Dialer Report

PAD Location: Synergy SIS>Attendance>Reports Period>List

The ATP802 prints a report formatted for use by the school's selected auto dialer.



### **Report Options:**

Date: Filters report output to reference a specific date.

Absence Definitions: Filters report output by selected reason type or types.

Absence Reasons: Filters report output by selected absence reasons.



```
"ReferenceCode","Institution","Periods"
   109560","276","1,2,3,4,5,6"
  "121318","276","1,2,3,4,5,6,9"
"123996","276","4,5,6"
"124090","276","5,6"
  "127597", "276", "1,2,3,4,5,6,9"
"130867", "276", "1,2,3,4,5,6,7"
"131290", "276", "1,3"
131290 ", 276 ", 1,3  
133508 ", 276 ", 5,9  
133716 ", 276 ", 1,2,3,4,5,6  
134313 ", 276 ", 2,3,4,9  
134552 ", 276 ", 0,1,2,4,5,6  
140067 ", 276 ", 1,2,3,4,5,6,9  
145750 ", 276 ", 1,2,3,4,5,6,9  
151098 ", 276 ", 1,2,3,4,5,6,9  
153108 ", 276 ", 1,2,3,4,5,6  
154935 ", 276 ", 1,2,3,4,5,6  
154935 ", 276 ", 1,2,3,4,5,6  
157729 ", 276 ", 1,2,3,5  
163908 ", 276 ", 1,2,3,5  
163908 ", 276 ", 1,2,3,5  
163908 ", 276 ", 1,2,3,5  
163908 ", 276 ", 1,2,3,5  
163908 ", 276 ", 1,2,3,5  
163908 ", 276 ", 1,2,3,5  
163908 ", 276 ", 1,2,3,5  
163908 ", 276 ", 1,2,3,5  
163908 ", 276 ", 1,2,3,5  
163908 ", 276 ", 1,2,3,5  
163908 ", 276 ", 1,2,3,5  
163908 ", 276 ", 1,2,3,5  
163908 ", 276 ", 1,2,3,5  
163908 ", 276 ", 1,2,3,5  
163908 ", 276 ", 1,2,3,5  
163908 ", 276 ", 1,2,3,5  
163908 ", 276 ", 1,2,3,5  
163908 ", 276 ", 1,2,3,5  
163908 ", 276 ", 1,2,3,5  
163908 ", 276 ", 1,2,3,5  
163908 ", 276 ", 1,2,3,5  
163908 ", 276 ", 1,2,3,5  
163908 ", 276 ", 1,2,3,5  
163908 ", 276 ", 1,2,3,5  
163908 ", 276 ", 1,2,3,5  
163908 ", 276 ", 1,2,3,5  
163908 ", 276 ", 1,2,3,5  
163908 ", 276 ", 1,2,3,5  
163908 ", 276 ", 1,2,3,5  
163908 ", 276 ", 1,2,3,5  
163908 ", 276 ", 1,2,3,5  
163908 ", 276 ", 1,2,3,5  
163908 ", 276 ", 1,2,3,5  
163908 ", 276 ", 1,2,3,5  
163908 ", 276 ", 1,2,3,5  
163908 ", 276 ", 1,2,3,5  
163908 ", 276 ", 1,2,3,5  
163908 ", 276 ", 1,2,3,5  
163908 ", 276 ", 1,2,3,5  
163908 ", 276 ", 1,2,3,5  
163908 ", 276 ", 1,2,3,5  
163908 ", 276 ", 1,2,3,5  
163908 ", 276 ", 1,2,3,5  
163908 ", 276 ", 1,2,3,5  
163908 ", 276 ", 1,2,3,5  
163908 ", 276 ", 1,2,3,5  
163908 ", 276 ", 1,2,3,5  
163908 ", 276 ", 1,2,3,5  
163908 ", 276 ", 1,2,3,5  
163908 ", 276 ", 1,2,3,5  
163908 ", 276 ", 1,2,3,5  
163908 ", 276 ", 1,2,3,5  
163908 ", 276 ", 1,2,3,5  
163908 ", 276 ", 1,2,3,5  
163908 ", 276 ", 1,2,3,5  

163908 ", 276 ", 1,2,3,5  

163908 ", 276 ", 1,2,3,5  

163908 ", 276 ", 1,2,3,5  

163908 ", 276 ", 1,2,3,5  

163908 ", 276 ", 1,2,3,5  

163908 ", 276 ", 1,2,3,5  

163908 ", 276 ", 1,2,3,5  

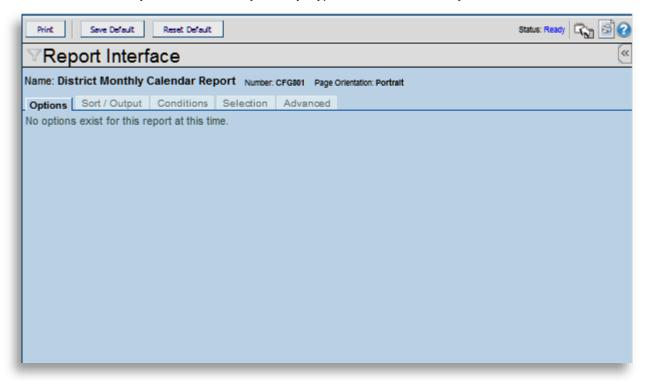
163908 ", 
  "163908","276","1,2,3,4,5,6"
"164379","276","1,3,4,5,6,9"
"164380","276","1,2,3,4,5,6
  "165063", "276", "1,2,3,4,5,6,9"
"165860", "276", "1,2,3,4,5,6,9"
 "168141", "276", "5,6"
"168533", "276", "1,2,3,4,5,6,9"
"169667", "276", "1,4,9"
"170187", "276", "5,6,9"
"837302", "276", "1,2,3,4,5"
  862061", 276", 4,5
866886", 276", 1,2,4
  '871940","276","1,2,3"
 "872371", "276", "1,2,3,4,5,6"
"874173", "276", "4,6"
  874952", "276", "2,3"
  875097 , 276 , 1,2,3,4,5
875375 , 276 , 1,2,3,4,5
   877128","276","1,2,3,5,6"
  880253","276","1,2,3,4,5,6,9"
"887086","276","1,3"
  887148", "276", "1,2,3,4,5,6,9"
"888908", "276", "5,6"
"889460", "276", "1,2,3,4,5,6,9"
  "889847","276","1,2,3,4,5,6"
"892005","276","5,6"
  "894150","276","3,4,5"
"894154","276","1,2,3,4,5,6"
  "895330"."276"."1,2,3,4,5,6,9"
  "900602"."276"."3.6"
  "901192", "276", "1,2,3,4,5,6,9"
"901429", "276", "0,1,2,3,4,5,6,9"
   901650"."276"."3.4.9"
  901841", 276", 1,2,3,4,5,6,9"
  901974", "276", "1,2,3,4,5,6.9"
```



# **CFG801 – District Monthly Calendar Report**

PAD Location: Synergy SIS>Attendance>Reports>Summary

The CG801 report is produces a printable version of the district calendar. The report displays the begin/end date for the school year, as well as any holidays/types for each school day.



No Report Specific Options





# Hope High School District Monthly Calendar Report

Year: 2010-2011 Report: CFG801

Calendar Range: 08/23/2010-05/21/2011

# August 2010

Mor	nday	Tues	sday	Wedn	esday	Thui	sday	Fri	day
Day	Type	Day	Туре	Day	Туре	Day	Type	Day	Туре
23		24		25		26		27	
30	Hol	31							in the second

# September 2010

Mor	nday	Tue	sday	Wedn	esday	Thu	sday	Fri	day
Day	Type	Day	Туре	Day	Туре	Day	Туре	Day	Туре
				1		2		3	
6		7		8		9		10	
13		14		15		16		17	
20		21		22		23		24	
27		28		29		30			

# October 2010

Mor	nday	Tue	sday	Wedn	esday	Thu	rsday	Fri	day
Day	Туре	Day	Туре	Day	Туре	Day	Туре	Day	Туре
								1	
4		5		6		7		8	
11		12		13		14		15	
18		19		20		21		22	
25		26		27		28		29	

# November 2010

Mor	nday	Tues	sday	Wedn	esday	Thui	sday	Fri	day
Day	Туре	Day	Туре	Day	Туре	Day	Туре	Day	Туре
1		2		3		4		5	
8		9		10		11		12	
15		16		17		18		19	
22		23		24		25	Hol	26	Hol
29		30							

# December 2010

Mor	nday	Tue	sday	Wedn	esday	Thur	rsday	Fri	day
Day	Туре	Day	Туре	Day	Type	Day	Туре	Day	Туре
				1		2		3	
6		7		8		9		10	
13		14		15		16		17	
20	Hol	21	Hol	22	Hol	23	Hol	24	Hol
27	Hol	28	Hol	29	Hol	30	Hol	31	Hol

Printed by Admin User at 06/27/2011 2:15 PM

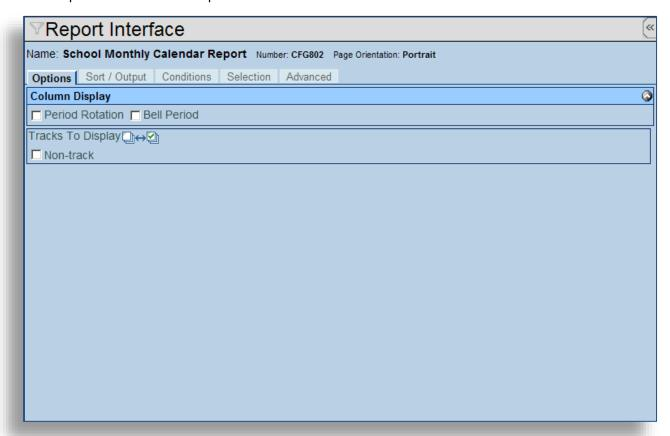
Edupoint School District



# CFG802 - School Monthly Calendar Report

PAD Location: Synergy SIS>Attendance>Reports>Summary

The CG802 report is produces a printable version of the school calendar. The report displays the begin/end date for the school year, as well as any holidays/types for each school day. Additionally, this report can include period rotation and bell period.



#### **Report Options:**

Period Rotation: Adds period rotation information to the report output.

Bell Period: Adds bell period information to the report output.

Tracks To Display: Filters report output to include selected track(s).





# Hope High School School Monthly Calendar Report

Year: 2010-2011 Report: CFG802

Calendar Range: 08/29/2010-06/04/2011

# August 2010

	Mon	day			Tues	sday			Wedn	esday			Thur	sday			Frie	day	
Day	Туре	Rot	Bell	Day	Туре	Rot	Bell	Day	Туре	Rot	Bell	Day	Туре	Rot	Bell	Day	Type	Rot	Bell
30	Hol			31															

# September 2010

	Mon	day			Tues	day			Wedn	esday			Thur	sday			Frie	day	
Day	Туре	Rot	Bell	Day	Туре	Rot	Bell	Day	Type	Rot	Bell	Day	Туре	Rot	Bell	Day	Туре	Rot	Bell
								1				2				3			
6				7				8				9				10			
13				14				15				16				17			
20				21				22				23				24			
27				28				29				30							

# October 2010

	Mon	day			Tues	day			Wedn	esday			Thur	sday			Frie	day	
Day	Туре	Rot	Bell	Day	Туре	Rot	Bell	Day	Type	Rot	Bell	Day	Туре	Rot	Bell	Day	Туре	Rot	Bell
																1			
4				5				6				7				8			
11				12				13				14				15			
18				19				20				21				22			
25				26				27				28				29			

# November 2010

	Mon	day			Tues	day			Wedn	esday			Thur	sday			Frie	day	
Day	Туре	Rot	Bell	Day	Туре	Rot	Bell	Day	Туре	Rot	Bell	Day	Туре	Rot	Bell	Day	Туре	Rot	Bell
1				2				3				4				5			
8				9				10				11				12			
15				16				17				18				19			
22				23				24				25	Hol			26	Hol		
29				30	1														

# December 2010

	Monday Type Rot Be				Tues	day			Wedn	esday			Thur	sday			Frie	day	,
Day	Туре	Rot	Bell	Day	Туре	Rot	Bell	Day	Type	Rot	Bell	Day	Туре	Rot	Bell	Day	Туре	Rot	Bell
								1				2				3			
6				7				8				9				10			
13				14				15				16				17			
20	Hol			21	Hol			22	Hol			23	Hol			24	Hol		
27	Hol			28	Hol			29	Hol			30	Hol			31	Hol		

Printed by Admin User at 06/27/2011 2:15 PM

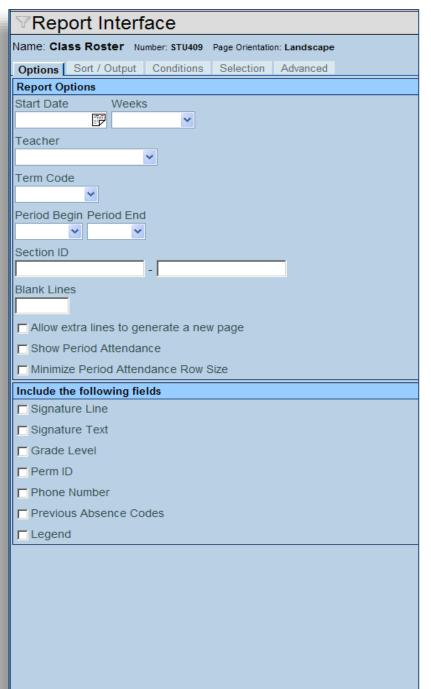
Edupoint School District



#### STU409 - Class Roster

PAD Location: Synergy SIS>Attendance>Reports Daily>List

The STU409 report prints a list of students that are scheduled in classes on the start date indicated on the report. It includes the teacher name and the name of additional staff if they are attached to the section. This report can be used as an attendance roster for recording attendance and for attendance verification. This report is utilized by the school attendance and teaching staff. This report may be used for both period and daily attendance.



#### **Report Options:**

Start Date: First date of attendance period for recording and/or verifying attendance.

Weeks: Determines number of weeks to be printed on report.

Teacher: Filter report output to include just the selected teacher.

Term Code: Filter report output to include selected term code.

Period Begin/End: Determines periods included in the report.

Section ID: Filter report output to include the selected section and range of sections.

Blank Lines: Selection determines the number of additional blank lines (to list additional students) to be generated on the report.

Allow extra lines to generate a new page: Allows extra lines to generate a new printed page if necessary.

Show Period Attendance: This option is for attendance verification only. The option Previous Absence Codes must also be selected. Period attendance absences will appear on this report if selected. For Daily attendance, absences will appear on this report if the Previous Absence Codes is selected and the Show Period Attendance option is not selected.

Include the following fields: Add columns/fields to report output to display selected information.





# Hope High School Class Roster

Year: 2012-2013 Report: STU409

Sec 000		eriod 6	Course SC49					rse T ology							acher offt, l					120	1		
	itional Staff Name(s vis, Jeffrey; Abel, I		ı; Bani	szew	ski, N	Nancy	,																
				05	/06/20	013			05	/13/20	113			05/	20/20	013			05	27/20	013		Т
	Student Name		M	Т	W	Т	F	М	Т	W	Т	F	М	Т	W	Т	F	М	Т	W	Т	F	
1	Adair, Diane N.																						
2	Alcazar, Eugene																						
3	Batchelder, Jesse [	D.																					
4	Bogar, Brenda L.																						Γ
5	Brenneman, Janice	E.																					
6	Coleman, Gloria N.																						
7	Danielson, Kenneth	M.																					
8	Frutos, Rachel A.																						T
9	Fultz, Laura N.																						T
10	Guthrie, Robert T.																						1
11	Harris, Ann L.																						1
12	Hebel, Anthony R.																						1
13	Heronema, Frances	s J.																					1
14	Kast, Louis R.																						1
15	Koivuniemi-Berg, J	erry A.																					1
16	Madsen, Norma J.																						1
17	McCloud, Russell N	И.																					1
18	Morris, Denise E.																						1
19	Muntz, Laura D.																						1
20	Pablo, Susan K.																						2
21	Pett, Stephanie A.																						2
22	Schmidt, Frank J.																						2
23	Semrad, Evelyn A.																						2
24	Walbeck, Joan M.																						2
25	Wright, Justin B.																						2

Printed by Connie Corea at 05/07/2013 9:09 AM

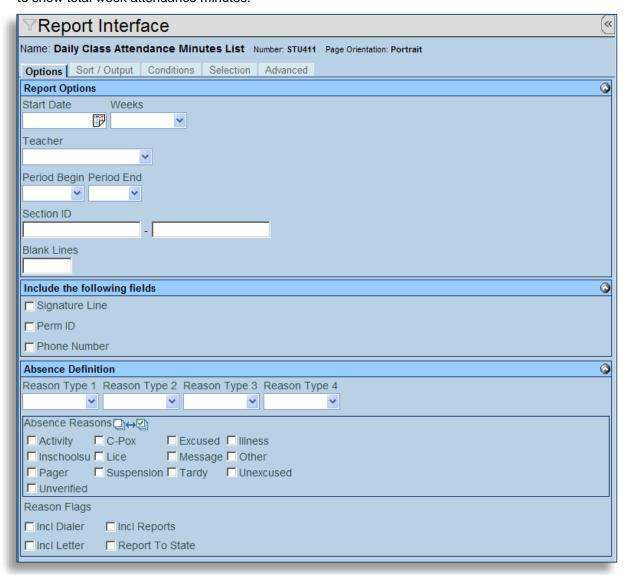
Edupoint School District



# STU411 - Daily Class Attendance Minutes List

PAD Location: Synergy SIS>Attendance>Reports Daily>List

The STU411 report displays student minutes attended per day sorted by section. A column is also displayed to show total week attendance minutes.



#### **Report Options:**

Start Date: Date of report.

Weeks: Select number of weeks to display.

Teacher: Filter report output to include just the selected teacher.

Period Begin/End: Filter report outputs by selecting period begin/end to print.

Section ID: Filter report output to include just the selected section ID.

Blank Lines: Enter a value for number of blank lines to print on the report.

Include the following fields: Check to include any to print on the report.

Absence Definition: Select reason codes to filter data included in the report. Selecting a type will include all reasons that match the selected type.



# Adams Elementary Year: 2007-2008 Daily Class Attendance Minutes List Report: STU411

		rse ID				ourse 1/2/3		i-Ag	е				cher N		alie		Ro O	om 002		Perio	bd
	Student Name				01/28	/2008					02/04	/2008	,				02/11	/2008			Ţ
- 20			М	Т	W	Т	F		М	Т	W	Т	F		M	Т	W	Т	F		ŀ
1	Alejandrez, Willie JR		0	0	0	0	0	0	0	0	0	0	0	0	0	0	0	0	0	0	L
2	Antonio Gonzalez, Ja	mes	0	0	0	0	0	0	0	0	0	0	0	0	0	0	0	0	0	0	L
3	Bahena, Joshua		0	0	0	0	0	0	0	0	0	0	0	0	0	0	0	0	0	0	L
4	Baker, Carlos W.		0	0	0	0	0	0	0	0	0	0	0	0	0	0	0	0	0	0	ı
5	Bradley, Linda R.		0	0	0	0	0	0	0	0	0	0	0	0	0	0	0	0	0	0	L
6	Bustamante, Aaron		0	0	0	0	0	0	0	0	0	0	0	0	0	0	0	0	0	0	
7	Cervantes Vazque, H	owar	0	0	0	0	0	0	0	0	0	0	0	0	0	0	0	0	0	0	Г
8	Charley, Jacqueline C		0	0	0	0	0	0	0	0	0	0	0	0	0	0	0	0	0	0	I
9	Chavez, Carl E.		0	0	0	0	0	0	0	0	0	0	0	0	0	0	0	0	0	0	Г
10	Covington, Louis L.		0	0	0	0	0	0	0	0	0	0	0	0	0	0	0	0	0	0	1
11	Dennis, Sandra M.		0	0	0	0	0	0	0	0	0	0	0	0	0	0	0	0	0	0	ŀ
12	Estrella Acuna, Brian	C.	0	0	0	0	0	0	0	0	0	0	0	0	0	0	0	0	0	0	ŀ
13	Flores Aldaba, Wanda	9	0	0	0	0	0	0	0	0	0	0	0	0	0	0	0	0	0	0	ŀ
14	Flores Nunez, Kathy	<b>/</b> .	0	0	0	0	0	0	0	0	0	0	0	0	0	0	0	0	0	0	1
15	Jackson, Dorothy P.		0	0	0	0	0	0	0	0	0	0	0	0	0	0	0	0	0	0	ŀ
16	Johnson, Alan M.		0	0	0	0	0	0	0	0	0	0	0	0	0	0	0	0	0	0	1
17	Jolley, Wayne S.		0	0	0	0	0	0	0	0	0	0	0	0	0	0	0	0	0	0	ŀ
18	Lowe, Ralph T.		0	0	0	0	0	0	0	0	0	0	0	0	0	0	0	0	0	0	1
19	Mancera Herrera, Kat	hryn	0	0	0	0	0	0	0	0	0	0	0	0	0	0	0	0	0	0	ŀ
20	Orduno, David J.		0	0	0	0	0	0	0	0	0	0	0	0	0	0	0	0	0	0	2
21	Valle, Jane L.		0	0	0	0	0	0	0	0	0	0	0	0	0	0	0	0	0	0	2
22	Vanetten, Shirley N.		0	0	0	0	0	0	0	0	0	0	0	0	0	0	0	0	0	0	2
23	Vega Gonzalez, Justin	n D.	0	0	0	0	0	0	0	0	0	0	0	0	0	0	0	0	0	0	2
24	Vela, Bonnie M.		0	0	0	0	0	0	0	0	0	0	0	0	0	0	0	0	0	0	2
25	Villanueva, Evelyn A.		0	0	0	0	0	0	0	0	0	0	0	0	0	0	0	0	0	0	2
26	Walker, Jean C.		0	0	0	0	0	0	0	0	0	0	0	0	0	0	0	0	0	0	2
27	Werito, Gerald L.		0	0	0	0	0	0	0	0	0	0	0	0	0	0	0	0	0	0	ŀ
28	Williams, Eugene		0	0	0	0	0	0	0	0	0	0	0	0	0	0	0	0	0	0	1
			0	0	0	0	0	0	0	0	0	0	0	0	0	0	0	0	0	0	ı

Printed by Admin User at 02/01/2008 4:11 PM

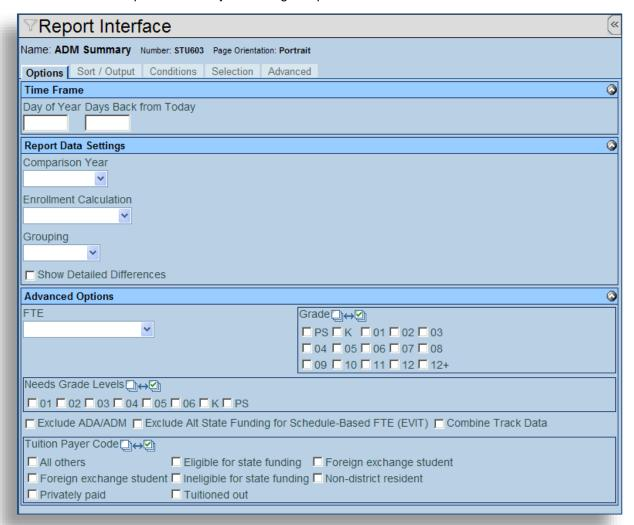
Edupoint School District



# STU603 - ADM Summary

PAD Location: Synergy SIS>Attendance>Reports Daily>Summary

The ADM Summary Report lists all grades at a school and compares the ADM by grade level for a range of dates to a previous year's ADM. For this report to print correctly, the school enrollment history must be loaded into the snapshot for both years being compared.



#### **Report Options:**

Time Frame: Filter time frame by entering Day of Year (such as 40 or 100) or number of Days Back From Today.

Report Data Settings: Select Comparison Year. Select Enrollment Calculation to compare ADM, Enrollments or State Funded. Select Grouping by Grade or by School. There is an option to check Show Detailed Differences.

Advanced Options: FTE (Full-Time Equivalent) value to use for all students instead of the data entered into Synergy SIS. Option to check grade levels to be included in the report. Option to check grades to include in Needs Grade Levels for student programs such as special education. Option to check Exclude ADA/ADM to remove the ADA/ADM calculations. Option to check Exclude Alt State Funding. Schools using track have option to combine them by checking Combine Track Data. Option to select multiple Tuition Payer Codes.



### Edupoint School District ADM Summary

Comparison Year: 2006-R, Grouping: Grade

Year: 2007-2008 Report: STU603

	Day	1	Day	2	Day	3	Day	4	Day	5	Day	6	Day	7	Day	8	
Grade	08/13/2007		08/14/2007		08/15/2007		08/16/2007		08/17/2007		08/20/2007		08/21/2007		08/22/2007		
P8	0.00	0.00	0.00	0.00	0.00	0.00	0.00	0.00	0.00	0.00	0.00	0.00	0.00	0.00	0.00	0.00	
K	99.50	0.00	101.50	0.00	102.31	0.00	102.79	0.00	103.60	0.00	104.61	0.00	105.19	0.00	105.91	0.00	
01	198.00	0.00	199.00	0.00	198.68	0.00	199.25	0.00	199.80	0.00	200.32	0.00	200.73	0.00	201.00	0.00	
02	236.00	0.00	238.00	0.00	238.68	0.00	239.25	0.00	239.80	0.00	241.00	0.00	241.89	0.00	242.54	0.00	
03	208.00	0.00	209.00	0.00	209.67	0.00	209.75	0.00	210.80	0.00	211.65	0.00	212.30	0.00	212.77	0.00	
04	180.00	0.00	180.50	0.00	180.67	0.00	180.75	0.00	181.40	0.00	182.16	0.00	182.73	0.00	183.14	0.00	
05	198.00	0.00	199.00	0.00	199.34	0.00	199.25	0.00	199.40	0.00	199.83	0.00	200.16	0.00	200.52	0.00	
06	159.00	0.00	160.00	0.00	160.34	0.00	160.75	0.00	162.20	0.00	163.31	0.00	164.30	0.00	164.89	0.00	
07	146.00	0.00	148.00	0.00	148.35	0.00	148.50	0.00	148.80	0.00	149.32	0.00	149.74	0.00	150.15	0.00	
08	150.00	0.00	151.00	0.00	152.00	0.00	152.50	0.00	152.80	0.00	153.00	0.00	153.28	0.00	153.51	0.00	
UNG-	0.00	0.00	0.00	0.00	0.00	0.00	0.00	0.00	0.00	0.00	0.00	0.00	0.00	0.00	0.00	0.00	
Total	1574.50	0.00	1596.00	0.00	1590.04	0.00	1592.79	0.00	1598.60	0.00	1605.20	0.00	1610.32	0.00	1614.43	0.00	
previo	us year diff	1574.50		1586.00		1590.04		1592.79		1596.60		1605.20		1610.32		1614.43	
previo	ous day diff			11.50		4.04		2.75		5.81		6.60		5.12		4.11	

Printed by Admin User at 02/06/2008 12:32 PM

Edupoint School District

Page 1-a







# Course Module

This section provides Course module sample reports. The sample reports shown on the following pages include:

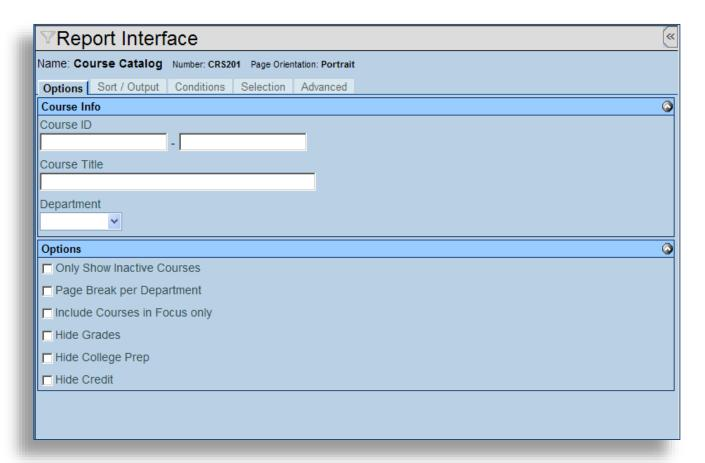
REPORT ID	DESCRIPTION
CRS201	Course Catalog
CRS401	Course List
CRS601	Course By School



# **CRS201 – Course Catalog**

PAD Location: Synergy SIS>Course>Reports>Individual

The CRS201 Report prints a Course Catalog for Individual schools or the district.



# **Report Options:**

Course ID: Option to filter report output by specific course IDs.

Course Title: Option to filter report output by a specific Course Title.

Department: Option to filter report output by Department.

Only Show Inactive Courses: Filter report output to print only Inactive Courses.

Page Break per Department: Order the report output to place a page break between Departments.

Include Courses in Focus only: Filter report output to print only Courses opted in by the Focus

Organization.





# Kennedy High School Course Catalog

Year: 2010-2011 Report: CRS201

7th Science Ahr Grades: 07 7th Science A Hr	College Prep: No	<b>SC071</b> Credit: 0.50	Cons Chemistry Grades: 11 - 12 Consumer Chemistry	College Prep: No	<b>SC70</b> Credit: 1.00
8th Science Ahr Grades: 07 - 08 8th Science Ahr	College Prep: No	<b>SC081</b> Credit: 0.50	Cp Chem Grades: 10 - 12 College Preparatory Che	College Prep: No	<b>SC72</b> Credit: 0.50
Anat/phys - De Grades: 10 - 12 Anat/phys - De	College Prep: No	SC55WX Credit: 0.50	Earth Science Grades: 11 - 12 Earth Science	College Prep: No	SC33 Credit: 1.00
Astronomy Grades: 10 - 12 Astronomy	College Prep: No	SC83 Credit: 0.50	Earth Science Grades: 10 - 12 Earth Science	College Prep: No	<b>SC331</b> Credit: 0.50
Bas Geology Grades: 10 - 12 Basic Geology	College Prep: No	<b>SC85</b> Credit: 0.50	Earth Science Grades: 10 - 12 Earth Science	College Prep: No	<b>SC332</b> Credit: 0.50
Biology Grades: 09 Biology	College Prep: No	<b>SC49</b> Credit: 0.50	Env Science Grades: 11 - 12 Environmental Science	College Prep: No	<b>SC50</b> Credit: 0.50
Biology Grades: 09 Biology	College Prep: No	<b>SC491</b> Credit: 0.50	Env Science 2nd Grades: 11 - 12 Environmental Science	College Prep: No	<b>SC502</b> Credit: 0.50
Biology Grades: 09 Biology	College Prep: No	<b>SC492</b> Credit: 0.50	Ess Elem Of Sci Grades: 09 Essential Elements Of Sci	College Prep: No	<b>SC09-2</b> Credit: 0.50
Biology Grades: 09 Biology	College Prep: No	<b>SC49-2</b> Credit: 0.50	Hu Anat & Phys Grades: 12 Human Anatomy And Ph	College Prep: No	<b>SC55</b> Credit: 1.00
Biology Hnr Grades: 10 - 12 Biology Honors (not Wtd)	College Prep: No	SC49-H Credit: 1.00	Hu Anat/phys Grades: 10 - 12 Human Anatomy And Ph	College Prep: No	<b>SC551</b> Credit: 0.50
Biotech Con&tec Grades: 10 - 12 Biotechnology Concepts	College Prep: No	SC48 Credit: 0.50	Hu Anat/phys Grades: 10 - 12 Human Anatomy And Ph	College Prep: No	<b>SC552</b> Credit: 0.50
Botany Grades: 10 - 12 Botany	College Prep: No	<b>SC40</b> Credit: 0.50	Ind Study Grades: 10 - 12 Independent Study	College Prep: No	<b>SC99</b> Credit: 0.50
Chemistry Grades: 10 - 12 Chemistry	College Prep: No	<b>SC71</b> Credit: 1.00	Int Science II Grades: 08 Integrated Science Ii	College Prep: No	<b>SC08-S</b> Credit: 0.50
Chemistry Grades: 10 - 12 Chemistry	College Prep: No	<b>SC711</b> Credit: 0.50	Life Science Grades: 10 - 12 Life Science	College Prep: No	SC42 Credit: 1.00
Chemistry Grades: 10 - 12 Chemistry	College Prep: No	<b>SC712</b> Credit: 0.50	Life Science Grades: 10 - 12 Life Science	College Prep: No	<b>SC422</b> Credit: 0.50
Col Prep Bio Grades: 10 - 12 College Preparatory Biolo	College Prep: No	SC44 Credit: 0.50	Marine Bio Grades: 10 - 12 Marine Biology	College Prep: No	<b>SC88</b> Credit: 0.50
Con Chemistry Grades: 10 - 12 Consumer Chemistry	College Prep: No	<b>SC702</b> Credit: 0.50	Marine Sci Grades: 10 - 12 Marine And Atmospheric	College Prep: No	<b>SC87</b> Credit: 0.50

Printed by Admin User at 04/21/2011 9:08 AM

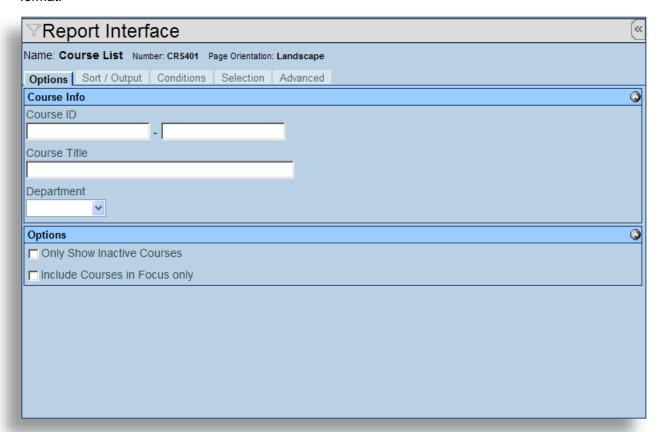
Edupoint School District



#### **CRS401 – Course List**

PAD Location: Synergy SIS>Course>Reports>List

The CRS401 report prints a list of courses including Academic Type and Schedule Priority in Landscape format.



# **Report Options:**

Course ID: Option to filter report output by specific course ID's.

Course Title: Option to filter report output by a specific Course Title.

Department: Option to filter report output by Department.

Options: Only Show Inactive Courses: Filter report output to print only Inactive Courses.

Include Courses in Focus only: Filter report output to print only Courses opted in by the Focus

Organization.





Printed by Admin User at 04/21/2011 9:11 AM

# Kennedy High School Course List

Year: 2010-2011 Report: CRS401

Course ID	Course Title	Department	College Prep	Credit	Max Credit	Academic Type	Schedule Priority
MA04	Math 4th Grade	Math	No	1.00	1.00		
MA07	Math 7	Math	No	0.50	0.50	Regular	Core (High)
MA071	Math 7	Math	No	0.50	0.50	Regular	Core (High)
MA072	Math 7	Math	No	0.50	0.50	Regular	Core (High)
MA07-2	General Math-7	Math	No	0.50	0.50	Regular	Core (High)
MA08	8th Pre-Alg	Math	No	0.50	0.50	Regular	Core (High)
MA081	8th Pre-Alg	Math	No	0.50	0.50	Regular	Core (High)
MA082	8th Pre-Alg	Math	No	0.50	0.50	Regular	Core (High)
MA08-2	8th Pre-Algebra	Math	No	0.50	0.50	Regular	Elective (Low)
MA10	Acc Math I	Math	No	0.50	0.50	Regular	Core (High)
MA101	Acc Math I	Math	No	0.50	0.50	Regular	Core (High)
MA102	Acc Math I	Math	No	0.50	0.50	Regular	Core (High)
MA10-2	Acc Math I	Math	No	0.50	0.50	Regular	Core (High)
MA17	Basic Math 7	Math	No	0.50	0.50	Regular	Core (High)
MA171	Basic Math 7	Math	No	0.50	0.50	Regular	Core (High)
MA172	Basic Math 7	Math	No	0.50	0.50	Regular	Core (High)
MA17-2	7th Basic Math	Math	No	0.50	0.50	Regular	Core (High)
MA18	Basic Math	Math	No	1.00	1.00	Regular	Core (High)
MA181	Math 8	Math	No	0.50	0.50	Regular	Core (High)
MA182	Math 8	Math	No	0.50	0.50	Regular	Core (High)
MA18-2	Basic Math-8th	Math	No	0.50	0.50	Regular	Elective (Low)
MA19	Math Enrichment	Math	No	0.50	0.50	Regular	Elective (Low)
MA20	Acc Math II	Math	No	0.50	0.50	Regular	Core (High)
MA21	Acc Math II	Math	No	0.50	0.50	Regular	Core (High)
MA22	Basic Math	Math	No	1.00	1.00	Regular	Core (High)
MA22-9	Math Intersec	Math	No	1.00	1.00	Regular	Elective (Low)
MA23	General Math	Math	No	1.00	1.00	Regular	Core (High)
MA23-9	General Math	Math	No	0.50	0.50	Regular	Elective (Low)
MA24	Consumer Math	Math	No	1.00	1.00	Regular	Core (High)
MA25	Pre-Algebra	Math	No	1.00	1.00	Regular	Core (High)
MA25-9	Pre Algebra	Math	No	0.50	0.50	Regular	Elective (Low)
MA26	Math Connection	Math	No	1.00	1.00	Regular	Core (High)
MA27	Algebra I	Math	No	1.00	1.00	Regular	Core (High)
MA271	Algebra I	Math	No	0.50	0.50	Regular	Core (High)
MA2712	Algebra I A-Hr	Math	No	0.50	0.50	Regular	Core (High)

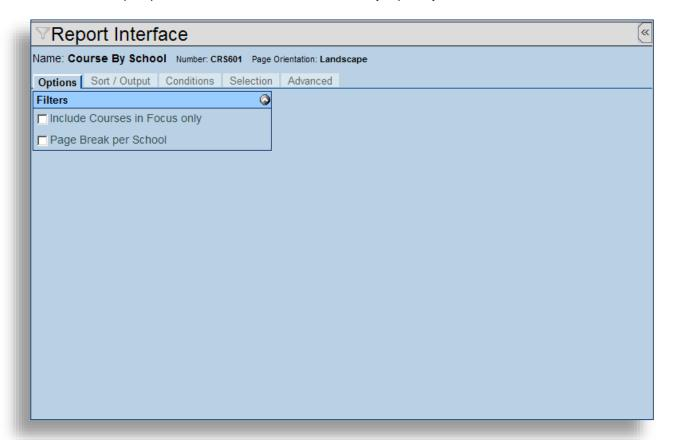
Edupoint School District



# CRS601 - Course By School

PAD Location: Synergy SIS>Course>Reports>Summary

The CRS601 report prints an abbreviated Course Summary report by school.



# **Report Options:**

Include Courses in Focus only: Filter report output to the Focus Organization only.

Page Break per School: Order the report output to place a page break between schools.





# Kennedy High School Course By School

Year: 2010-2011 Report: CRS601

#### School: Kennedy High School

Course ID	Course Title						
PE491	AA Boys Sp	PE492	AA Boys Sp	PE501	AA Girls Sp	PE502	AA Girls Sp
EN39W	AA J	EN35W	AA Sop	AD86W	Academic Decath	AD86W2	Academic Decath
MA41W	Accel Alg II	BE47	Accounting I	BE48	Accounting II	PE54	Adv Aerobics
AB14	Adv Collision	AR34	Adv Photo	SC82W	Adv Physics	PE55	Aerobics
PE552	Aerobics	MA27	Algebra I	MA40	Algebra II	MA31-B	Alt Geom Block
MA31	Alt Geometry	PP76	Am Govt	SS51Z	Am Govt (wtp)	SS51	Am Govt 123
SS30	Am Hist - Dream	WL18	Am Sign Lang I	WL19	Am Sign Lang II	SS34	Amer History I
SS35	Amer History II	EN57	American Lit	MA51W	Ap Calc Bc	MA50W	Ap Calc/ana Geo
SS52W	Ap Gov&econ Wtp	SS51W	Ap Govt (wtp)	WL24W	Ap Spanish IV	RD30	App Read I
RD31	App Read II	MS33	Armjrotc Let-3	MS31	Armjrotc Let-I	MS32	Armjrotc Let-II
MS34	Armjrotc Let-IV	PP61	Art/rec/leisure	PE87	Athletic Wt Trn	IT92	Auto Repair II
IT93	Auto Sys Dg III	IT91	Auto Tech I	SA65TV	Avmed Coyote Tv	BE51	Basics Of Inves
AR41	Beg Ceramics	PE70	Beg Dance	AR63	Beg Drawing	MU29	Beg Guitar
MU29E	Beg Guitar Elec	AR54	Beg Jewelry	AR60	Beg Painting	AR32	Beg Photo
RD22	Begin Esl-Rdg	EN11	Beginning Esl	SC49	Biology	PE47	Boys Pe
PE472	Boys Pe	BE30	Bus 21st Cntury	BE39	Bus Cons Law	IT63	Cabinetmkg I&II
IT32	Cad - Arch I	IT34	Cad - Eng I	IT31	Cad & Drafting	PP21	Career Expl
PP22	Career Expl	IT64	Carpentry I&II	WE90	Сер	SC71	Chemistry
FS51	Child Dev I	FS52	Child Dev II	MU75	Chorus-Chorale	MU76	Chorus-Mad Jazz
MU77	Chorus-Soubrett	MU74	Chorus-Vivo	BE75-7	Coe 7-8	BE75	Coe Bus Intern
EN101	Comm Coll En101	PP53	Community Ed	PP53SL	Community Ed SI	CB12	Comp Apps II
CB10	Comp Foundation	CB11	Computer Apps	MU90	Concert Orch	CCSS34	Corr Am His I
CCSS35	Corr Am/az HsII	CCEN46	Corr Eng III	CCEN33	Corr P/eng I	CCEN34	Corr P/eng II
CCEN54	Corr Paper Lit	CCPE91	Corr Pe Bowling	CCFS32	Corr Pers Devl	CCEN42	Corr Short Stry
CCEN09	Corres 9th Eng	CCSS51	Corres Am Govt	CCEN57	Corres Amer Lit	CCSS58	Corres Economic
CCEN51	Corres Lit Ex	CCSS22	Corres Wld St 2	CCSS21	Corres Wld St I	IT97	Cosmetology
SC72W	Cp Chemistry	SS69	Criminology	FS41	Culinary Arts 1	FS42	Culinary Arts 2
BE92-7	Dce Admin S 7-8	BE92	Dce Admin Suprt	FS96	Dce Child Care	FS96-7	Dce Child Cr7-8
FS98	Dce Foods	FS98-7	Dce Foods 7-8	BE91	Dce Sales & Mkt	BE91-7	Dce Salesmkt7-8
SC55W	De Human Anat	FS63	Design & Merch	CB18	Desktop Publish	PE75	Dn Comp/perf
TS321	Driver Educ	TS322	Driver Educ	PP20	Driver Train	CCCO15	Drugs/society
SC33	Earth Science	IT54	Electronics 1	EN60	Eng (brit) Lit	PP83A	English
PP83B	English	PP83SL	English	SC50	Env Science	PP27	Evep

Printed by Admin User at 04/21/2011 9:17 AM

Edupoint School District







# **Course History Module**

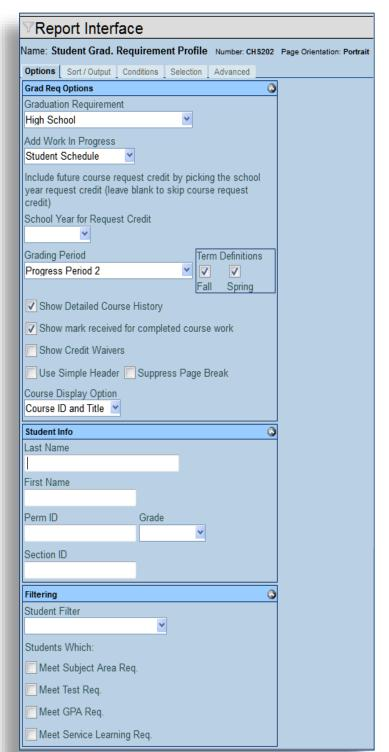
This section provides Course History module sample reports. The sample reports shown on the following pages include:

REPORT ID	DESCRIPTION					
CHS202	Student Grad. Requirement Profile					
CHS401	Student Credit Check					
CHS402	Graduation Requirement List					
CHS403	Repeat Course					
CHS404	Student Graduation Check					
CHS405	Locally Awarded Verified Credits					
CHS801	Course History Labels with GPA					
CPL201	Student Career Plan Profile					
CTE401	CTE Program Participation List					
CTE601	40th and 100th Day CTE Totals					
SLP201	Student Service Learning Profile					
SLP401	Student Service Learning List					
STU204	Student Transcript					



# CHS202 - Student Grad. Requirement Profile

PAD Location: Synergy SIS>Course History>Reports>Individual



The CHS202 report prints a profile of a student's graduation requirements information. The user must select a graduation requirement to print. The user can also select work in progress, grading period, detailed course history, marks received for completed course work and the course display option. The report includes the student information, credit requirements and test requirements information. High school counselors use this report to aid the placement of students into classes.

# **Report Options:**

Graduation Requirement: Filter report output for a specific graduation requirement.Add Work In Progress: Select work in progress to print on report.

Grading Period: Filter report output for specified grading period.

Term Definitions: Filter report output for specified term.

Show Detailed Course History: Select checkbox to show courses that complete subject area requirement.

Show mark received for completed course work: Displays the mark received for courses when checked in conjunction with show detailed course history.

Show Credit Waiver: Select checkbox to show if there were any credit waivers.

Use Simple Header: Filter report output to print simple header on report.

Suppress Page Break: Filter report output suppress the page break.

Course Display Option: Filter report output to print specified course option.

Last/First Name/Perm ID: Filter report output to include just the students with the specified last/first name/Perm ID.

Grade: Filter report output to include just the selected grade.

Section ID: Filter report output by entering a section ID to print.

Filtering: Filter report output using additional student filters.





# Hope High School Student Grad. Requirement Profile

WIP: Third Quarter

Year: 2010-2011 Report: CHS202

General Information								
Student Name: Abbott, Billy C.	SisNumber <b>905483</b>	Gen:	Grade: 12	Enter Date: 08/31/2010	Leave Date:			
Last Name Goes By:	Nickname:	Birth Date: Home Address: 05/12/1993 1954 S Va						
Home Phone: <b>480-555-1214</b>	Home Language: Spanish	Two or	More	Mesa	a, AZ 85234			
Credit Requirements								
Subject Area	Req'd Credits	Credits Completed		Credits In Progress	Credits Needed			
English Literature	2.00		2.00					
Mathematics	5.00		5.00					
Science Required	2.00		2.00					
American History	2.50		2.00		0.50			
Government	1.00		1.00					
Electives	7.00		14.00	13.50				
Total	19.50		26.00	13.50	0.50			

Test Requirements										
Test Name	Performance Level	Performance Level Score								
AIMS Reading	Approaches	650	Not Passed							
AIMS Writing	Exceeds	800	Passed							
AIMS Math	Meets Standard	Meets Standard 690								
	Service Learning Req	uirement								
Required Hours	Hours	Hours								
40.00	60.00	60.00								

Printed by Admin User at 06/02/2011 11:14 AM

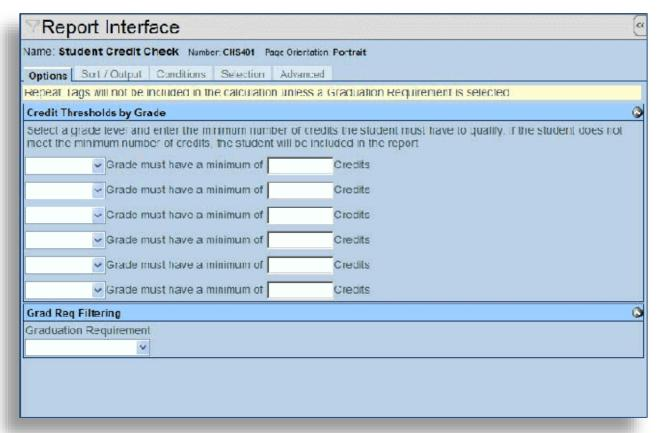
Edupoint School District



#### CHS401 - Student Credit Check

PAD Location: Synergy SIS>Course History>Reports>List

The CHS401 report prints a list of student's by grade and minimum credits completed amount. The user can select one or several grades and the minimum credits for those grades to print. The report includes the student name, sis number, gender, credits attempted, and credits completed. High school staff and counselors use this report for class and grade placement and college planning.



#### **Report Options:**

\_\_\_\_Grade must have a minimum of \_\_\_\_ Credits: Filter report output for specific grades and credit amounts.





# Hope High School Student Credit Check

Year: 2010-2011 Report: CHS401

Grade 12	students	with	less than	15.000 credits	as of 6/6/2011	

Student Name	SIS Number	Gender	Credits Attempted	Credit Complete
Bruhn, Gary A.	169949	Male	3.000	3.00
Jacobson, Susan	15	Female	0	
Kellar, Joyce L	125038	Female	1.500	1.50
Maines, Luis	17	Male	C	
Nunes, Abigail	13	Female	0	
Picon, Lori	168257	Female	2.000	1.50
Rodriguez, Angela	19	Female	0	
Toth, Gloria	168390	Female	3.500	3.50

Printed by Admin User at 06/06/2011 1:18 PM

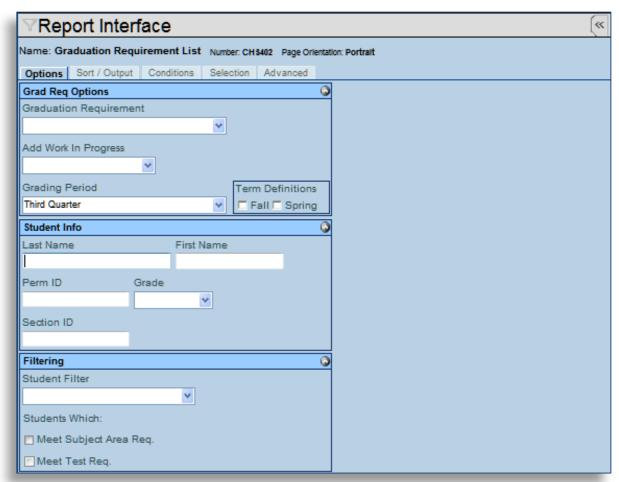
Edupoint School District



# **CHS402 – Graduation Requirement List**

PAD Location: Synergy SIS>Course History>Reports>List

The CHS402 report prints a list of students who have not met the specified graduation requirements. The user must select a graduation requirement to print. The user may also select to add work in progress or a specific grading period for the report. The report includes the student name, perm ID, grade, and gender. High school staff and counselors use this report for class and grade placement and college planning.



#### **Report Options:**

Graduation Requirement: Filter report output to include the graduation requirement selected.

Add Work In Progress: Filter report output to include the work in progress.

Grading Period: Filter report output to include the grading period selected.

Term Definitions: Filter report output to include the terms selected.

Last/First Name: Filter report output to include just the students with the specified last/first name.

Perm ID: Filter report output to include just the specified student attached to the permanent ID.

Grade: Filter report output to include just the selected grade.

Section ID: Filter report output to include just the selected section ID.

Filtering: Student filter to "include/exclude/show all students" used in conjunction with "Students Which" (check) "Meet Subject Area Req" and/or "Meet Test Req".





# Hope High School Graduation Requirement List

Grad Reg: High School

Year: 2010-2011 Report: CHS402

Student Name	Perm ID	Grade	Gender	Student Name	Perm ID	Grade	Gender
Abbott, Billy C	905483	12	М	Allen, Eugene C.	887238	11	M
(Abernethy, Anne E.)	902870	1.0	F	Allen, Helen L.	874910	12	F
Acevedo, Andrew	885630	11	M	Aller, Jeremy 5,	879216	10	M
(Acevedo, Ashley)	801830	10	F	Allen, Judith D.	803040	10	F
Askley, Brian R.	613948	11	M	Aller, Karen	873986	12	F
Acosta, Eugene A.	873921	12	М	Allen, Karen	80198G	11	F
Acosta, John A.	150265	11	M	Allen, Karen T.	871328	12	F
Asunia, Kenneth O.	110412	10	М	Allen, Ruby D.	888116	11	F
Adair, Alan W.	871626	11	М	Allen, Sandra E.	901631	10	F
Adair, Diane N.	903912	10	F	Allen, Shawn C.	877993	12	M
Adair, Timothy S.	888621	11	м	Allen, Tammy	901931	10	F
(Adams, Albert L.)	889844	11	м	Allinder, Benjamin R.	887820	-11	M
Adams, Howard T.	873985	12	M	Allison, Kenneth B.	992737	11	M
Adams, Larry A.	009314	11	M	Allison, Pamela D.	992072	12	F
Adams, Martin C.	887623	111	M	Allred, David A.	888126	11	M
Adams, Scott M.	939208	12	M	(Allred, Edward L.)	904916	10	M
(Adams, Sean B.)	877340	12	М	Alnas, Kelly M.	966707	11	F
Adams, Stephen J.	901622	10	М	Alonso, Raymond G.	920153	11	M
Adamski, Alan M.	872035	10	М	Alpin, Steven J.	874439	12	M
Addington, Paula M.	871686	12	F	Alston, Douglas G.	901639	10	M
Actvoot, Jesse J.	944233	12	М	(Alvarado, Barbara M.)	901753	10	F
(Aguado, Bobby J.)	943822	10	M	Alvis, Jeremy T.	981303	11	M
Aguado, Karen C.	135319	12	E.	Alwine, Roy M.	877916	12	M
Aguilar, Carolyn C.	602662	10	F.	Amann, Walter A.	889326	41	M
(Aguilar, Kathleen G.)	132888	10	F	Amatova, Tammy C.	167096	-11	F
Aguilar, Roger F.	991071	12	M	(Amaya, Janet L.)	904224	111	E
Aguilar, Stephen A.	108367	11	M	Ament, Alice J.	886362	11	F
Aguirre, Jason K.	952357	12	й	Amin, Margaret M.	871884	12	E
Aguirre, Mary R.	952375	11	E	Amos, Billy B.	965573	10	M
Ahlstrom, Jack M.	888112	11	м	Amos-Brown, Patrick N.	154480	10	M
Ahistrom, Linda K.	120451	10	F	Amundsen, Jose W.	885416	12	M
Atchison, Alice E.	871731	12	F	Amundsen, Russell A.	888836	11	M
Atchison, Karen L.	902990	10	-	Anaya, Anthony C.	110200	12	M
Akagawa, Adam H.	165923	11	М	Andazaia, Kathicen E.	900923	10	E
Ako, Joshua J.	889794	11	M	Anderson, Ann M.	873834	12	_
Akin, Andrea E.	902875	10	E		871825	11	M
			Ē	Anderson, Bobby A.		10	M
(Akpan, Tina N.)	165110	10		(Anderson, John J.)	930738		
Alarcon, Frank	886651	10	M	Anderson, Louis H.	886310	11	M F
Alcazar, Eugene	141666	10	М	Anderson, Marie	886734	11	-
Alcazar, Eugene A.	141517	10	M	(Anderson, Mark M.)	117346	-11	M
(Alcorn, Donald A.)	929994	11	M	Anderson, Paula N.	879286	12	F
Alder, Brenda I.	967569	10	P .	Anderson, Peler W.	903455	11	M
Alder, Lawrence S.	610024	12	М	Andreson, Harry A.	871678	10	M
Alder, Sarah C.	968416	12	F	Andrews, Jean L.	875456	12	F
Aldrich, Steve K.	873815	12	М	Andrews, Phillip D.	893555	10	M
Alexander, Fred D.	975140	12	М	Apple, Diana	873838	12	F
Alexander, George M.	975141	12	М	Applegate: Sharon D.	171008	11	F
Alexander, Joseph J.	901626	10	М	Arambarri, Sean J.	980186	10	M
(Alexander, Victor I.)	169473	11	М	Arambula, Pamela A.	873298	12	F
Alger, Nicole C.	874433	12	F	Araujo, Daniel J.	120700	10	M
Alger, Phyllis A.	149884	10	F	Archer, Annie C.	915423	10	F
Alen, Aaron L. JR	992938	10	14	Ardis, Anne L.	140043	12	5
Alen, Andrea	904134	10	F	Arellano, Lisa R.	904050	10	F
(Allon, Cheryl L.)	080882	12	F	Arias, Kelly M.	132436	10	F
Allen, Cynthia	874997	12	F	Armenta, Brian A.	903942	10	M
Alen, Diane B.	901507	10	F	Arnett, Janice	903731	10	F
Alen, Donald J.	883223	10	м	Arnold, Cynthia C.	914681	10	F
(Allen, Douglas S.)	905926	10	М	Arnold, Jason K.	914682	12	M
(Alient, Dubules 3.)							

Printed by Admin User at 05/06/2011 1:12 PM

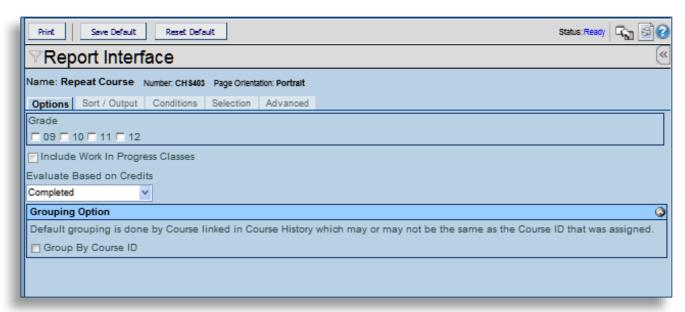
Edupoint School District



### CHS403 - Repeat Course

PAD Location: Synergy SIS>Course History>Reports>List

The CHS403 report prints a list of students who have repeat courses. The user must select a grade(s) to print. The user may also select to print the report by the Course ID specified in the Course History screen instead of the district course ID link. The report includes the grade, student name, perm ID, course title, max credit, term, mark, and credit. High school staff and counselors use this report to track students' progress in repeat courses.



#### **Report Options:**

Grade: Filter report output to include just the selected grade(s).

Group By Course ID: Filter report output to group by course ID in the Course History screen.





# Hope High School Repeat Course

Year: 2010-2011 Report: CHS403

Grouped by: Course History Course

		Groupe	d by: Cou	irse History Cou	irse			
Grade	Student Name	Sis Number	Course ID	Course Title	<b>Nax Credit</b>	Term	Mark Co	mpleted
10	(Abernethy, Anne E.)	902870	8009	Science 9	0.50	12/2003	A	0.500
						5/2004	A	0.500
	(Acevedo, Ashley)	901830	MA28	Algebra One	0.50	12/2003	В	0.500
						5/2004	В	0.500
			MA60	Math Concepts	0.50	12/2003	В	0.500
						5/2004	В	0.500
			8000	Science 0	0.50	12/2003	C	0.500
						5/2004	В	0.500
	Acunia, Kenneth C.	110412	MA28	Algebra One	0.50	12/2003	C	0.500
						5/2004	¢	0.500
			MA60	Math Concepts	0.50	12/2003	В	0.500
			111-100	Man Concepts	0.00	5/2004	c	0.500
			SC09	Science 9	0.50	12/2003	ć	0.500
			Secur	SCIENCE S	0.341	5/2004	В	0.500
	Activity Discounts)	903942	pene	O. O	0.50			
	Adair, Diane N.	903912	PE09	Pe 9	0.50	12/2003	A	0.000
			cone	Calaura C	0.50	5/2004	A	0.500
			SC09	Science 9	0.50	12/2003	A	0.500
	4	070005	*****	African Occ	0.00	5/2004	A	0.500
	Adamski, Alan M.	872035	MA28	Algebra One	0.50	12/2002	c	0.500
						5/2003	D	0.500
			MA60	Math Concepts	0.50	12/2002	В	0.500
						5/2003	D.	0.500
	(Aguado, Bobby J.)	943822	MA28	Algebra One	0.50	12/2003	C	0.500
						5/2004	C	0.500
			MA60	Math Concepts	0.50	12/2003	В	0.500
						5/2004	В	0.500
			SC09	Science 9	0.50	12/2003	В	0.500
						5/2004	В	0.500
			PE28	Sports Pe	0.50	12/2003	A	0.500
						5/2004	Α	0.500
	Aguilar, Carolyn C.	902692	MA28	Algebra One	0.50	12/2003	Α	0.500
						5/2004	Α	0.500
			MA60	Math Concepts	0.50	12/2003	A	0.500
						5/2004	A	0.500
			SA58	Stu Asst Cafe	0.50	12/2003	P	0.500
						5/2004	P	0.500
	(Aguilar, Kathleen G.)	132888	MA28	Algebra One	0.50	12/2003	В	0.500
						5/2004	A	0.500
			RD22	Begin Esl-Rdg	0.50	12/2003	Α	0.500
						5/2004	A	0.500
			EN11	Beginning Est	0.50	12/2003	Α	0.500
				-		5/2004	Α	0.500
			MA60	Math Concepts	0.50	12/2003	В	0.500
			-			5/2004	A	0.500
	Ahlstrom, Linda K.	120451	MA33P	Math	0.50	12/2003	В	0.500
						5/2004	В	0.500
							-	

\*\* Signifies that courses had to be grouped by a default course since Course ID did not exist

Printed by Admin User at 06/02/2011 11:33 AM

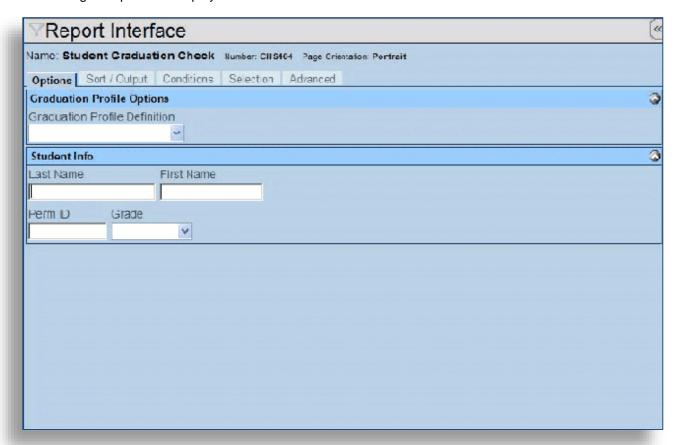
Edupoint School District



#### CHS404 - Student Graduation Check

PAD Location: Synergy SIS>Course History>Reports>Individual

The CHS404 report prints the Student Graduation Check. This report displays all requirements for graduation with detail of the student's progress in meeting those requirements. A complete student course history, summary test results, GPA, class rank, total service learning hours, and credit progress in each subject area, are among the options to display.



#### **Report Options:**

Graduation Profile Definition: Filter report output by a specific Graduation Profile Definition.

Last Name: Filter the report output to include just the students with the specified last name.

First Name: Filter the report output to include just the students with the specified first name.

Perm ID: Filter the report output to include just the student with a specific Perm ID.

Grade: Filter the report output to just one grade level.

\*\* Report output is dependent on custom user setup in the Graduation Requirement Profile Definition View.





# Hope High School Student Graduation Check

as of 06/02/2011

Year: 2010-2011 Report: CHS404

Abbott, Billy C.								12	9054		_
Crs ID	Course Title	Mark	Crd Cmp / Att				ts Met Check List				
Bialock High Scho	ool					<b>V</b>	Service Lear	ning			
12/2001 R EN09	Forthb 0		Grade 0.01	09	0.00		GPA				
R EN09 MU21	English 9 Symahoric Band	F C	0.00	,	0.50						
MU21 5A02	Symphonic Band Stu Asst Dours	P	0.54	/	0.50	GPA			Class	Rank out o	F 82-
SC09	Science 9	ć	0.54	,	0.50	"			51055	rear in our o	-
SS21	World Hist/g		0.54	,	0.50	C	UM GPA		2.0	44	1
	-		0.04	,	0.30	l c	rant GPA		2	16	702
Hope High School 5/2002			Grade	no		١ ٥	I allit GFA		2.	10	/ 02
CD11	Computer Apps	r	0.00	/	0.50	Tota	I Credits Atter	mpted:		27	.50
EN09	English 9	ć	0.50	,	0.50						
MA2T	Algebra I	A	1.54	7	1.50	Tota	I Credits Com	pleted:		20	3.00
MU21	Symphonic Band	B	0.50	,	0.50	Tota	I Credits Requ	uired to Gr	aduate:	15	9.50
3009	Science 9	0		7	0.50						
SS22	World Hist/G	c		,	0.50	⊢—					
		C	0.04	,	0.50						
Hope High School			0				Student has	e Complete	ad enn	0 hrs.	
6/2002			Grade			l	Student na	s complet	eu 00.0	v IIIs.	
EN09	English 9	В	0.54		0.50	├					
MA27	Algebra I	D-	1.54	/	1.50	l					
Hope High School						l					
12/2002			Grade	10		All	/IS Reading		05/2010	Failed	
EN51	Lit Explor	F	0.00	1	0.00	AllA	MS Writing		05/2010	Passed	
MA31	Alt Geometry	ċ	0.54	1	0.50						
MU29	Deg Gultar	D-	0.54	/	0.50	All	AS Math		05/2010	Passed	
MU38	Symphoric Band	A	0.50	1	0.50	-					
MU41	March Band	B	0.50	1	0.50	l					
PA90	Thea Arts I	E	0.50	1	0.50	l					
9C48	Biology	F	0.00	1	0.00	l					
Hope High School						l					
5/2003			Grade	40		l					
	Onno Foundation	F		, 10	0.50	l					
CB10 CB18	Comp Foundation Desktop Publish	,	0.54	1	0.50	l					
EN33	Prin Engl			,	0.50	l					
EN51	Lit Explor	8	0.54	,	0.50	l					
		E F	0.04	,	0.00	l					
MA31	Alt Geometry Symphonic Band	Ā	0.54	7	0.50	l					
MU38		, A		,	0.50	l					
9049	Biology		0.54	,	0.50	l					
Hope High School						l					
6/2003			Grade			l					
SC49	Biology	В	0.50	/	0.50	l					
Hope High School						l					
7/2003			Grade	10		l					
F832C	Co-Persni Dev.	٨	0.54	1	0.50	l					
Hope High School						l					
12/2003			Crado	44		l					
	Drin Famil		Grade	: 111	0.50						
EN34	Prin Eng II	0	0.54		0.50						
IT71	Welding I	F	0.00	,	0.50						
MU38	Symphonic Band										
MU41	March Band Amer History I	A	0.54	-	0.50						
SS34		C		1							
TS32	Tr. Safety French I	B C	0.54	,	0.50						
WL41		C	0.54	r	0.60						
Hope High School											
5/2004			Grade								
EN52	Mythology	C		1	0.50						
MA31	Alt Geometry	D	1.50	/	1.50						
MU38	Symphoric Band	A		/	0.50						
PA91	Thea Arts Ii	C		1	0.50						
PE76	Weight Tin Boys	c		1	0.50						
\$535	Amer History II	В	1.50	/	1.50						
Brea Olinda											
10/2009			Grade	11							
CA10	Commercial Art	A	0.50		0.50						
		^	en and	,							
Hope High School			0	40							
10/2010			Grade								
AR54	Beg Jewelry	c	0.54		0.50						
EN60	Eng (brit) Lit			/	0.50						
PE761	Weight Tin Boys	E	0.50	1	0.50						

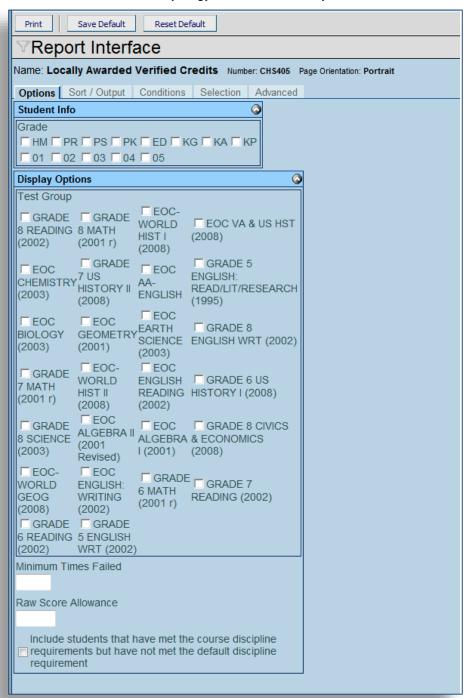


# **CHS405 - Locally Awarded Verified Credits**

PAD Location: Synergy SIS>Course History>Reports>List

The CHS405 identifies students eligible for locally awarded verified credits. This report returns a list of students that have a specified diploma type and have failed selected tests more than once, but with score very near pass.

**Note:** Your district must be setup for Verified Credit to use this feature. For more information on setup of Verified Credit, refer to the Synergy SIS Course History Administrator Guide Chapter 7: Verified Credit.



# **Report Options:**

Student Info: Filter report output to include just the selected grade or grade range

Display Options: Filter report output to include Test Group

Minimum Times Failed: Number of times Student must have failed to be included on report output

Raw Score Allowance: Number of points allowed below the Raw Score to be included on report output





### FIRST AMERICAN HIGH SCHOOL **Locally Awarded Verified Credits**

Year: 2011-2012 Report: CHS405

Term Mark Test Date Test Name Grade: StudentName SIS Number Course ID Course Title Score AP ENGLISH 12 LITERATURE & COMPOSITION YR A 06/06/2012 SOL EOC - AA-English 12 Abbler, Ron M. 206156 LA1196 249

Printed by Admin User at 06/07/2012 6:08 PM

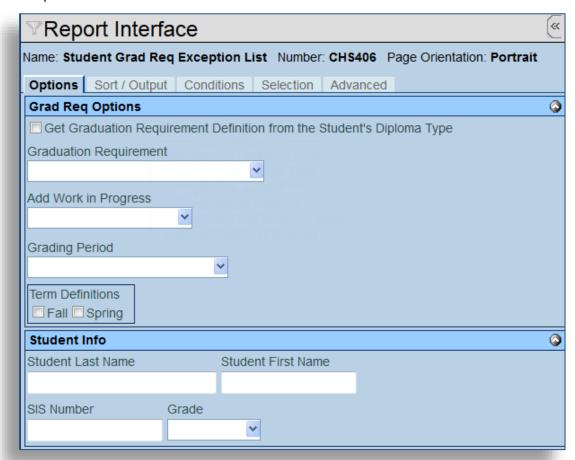
Edupoint Public Schools



## **CHS406 - Student Grad Reg Exception List**

PAD Location: Synergy SIS>Course History>Reports>List

Student Graduation Exception List shows a list of students that are deficient in their subject area graduation requirements.



#### **Report Options:**

Get Graduation Requirement Definition from the Student's Diploma Type:

If checked, the report examines Diploma Type to determine the graduation requirement. Graduation requirements can already be bound to a Diploma type on the Graduation Requirements screen. If the student has no diploma type set that is tied to a graduation requirement, it relies on the Graduation Requirement selected on the report interface.

If not checked, the report determines credit deficiencies against the Graduation Requirement selected, regardless of the student's diploma type.

Add Work in Progress:

Student Grades - Completed credits from grades in posting marks are included and count towards credits required. Credits appear as In Progress.

Student Schedule - Completed credits from grades in posting marks as well as scheduled credits are included and count towards credits required. Credits appear as In Progress.

Term Definitions - Fall/Spring: Filter report to determine which term definition to include.

Student Info; Filter report to display students with a certain last name, first name or by a student SIS number.

Grade: Filter report to display a students of a certain grade level.





# Hope High School Student Grad Req Exception List

Year: 2013-2014 Report: CHS406

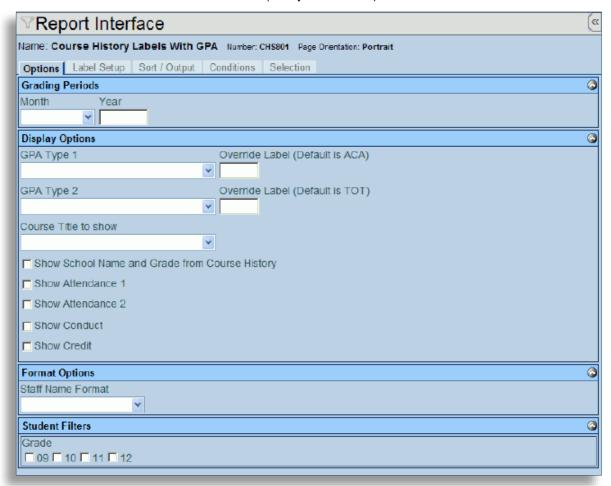
				Calc Grad				- Cred	lits —	
Student Name	SIS Number	Gen	Grd	Req. Yr.	Grad Req	Subject Area	Req	Cmp	InPrg	Nee
(Abbott, Billy C.)	905483	М	11	2011	High School	American History	3.00	2.00	0.00	1.
						English Literature	3.00	2.00	0.00	1.
						Government	3.00	0.50	0.00	2
						Science Required	3.00	2.00	0.00	1
Abnernethy, Anne E	879	F	10	2011	Community College Requirement	niArts	1.00	0.00	0.00	- 1
						Electives	3.00	2.50	0.00	0
						English	2.00	0.00	0.00	2
						Foreign Language	2.00	0.00	0.00	2
						History	2.00	1.00	0.00	1
						Lab Science	2.00	1.00	0.00	1
						Mathematics	3.00	0.00	0.00	3
Aguilar, Kathleen G	132888	F	10	2010	Community College Requirement	ni Arts	1.00	0.50	0.00	(
						English	2.00	0.00	0.00	2
						Foreign Language	2.00	0.00	0.00	2
						History	2.00	1.00	0.00	1
						Lab Science	2.00	0.00	0.00	2
						Mathematics	3.00	0.00	0.00	3
Akpan, Tina N.)	165110	F	10	2010	Community College Requirement	ni Arts	1.00	0.00	0.00	1
						Electives	3.00	0.00	0.00	3
						English	2.00	0.00	0.00	2
						Foreign Language	2.00	0.00	0.00	2
						History	2.00	0.00	0.00	2
						Lab Science	2.00	0.00	0.00	2
						Mathematics	3.00	0.00	0.00	3
Allen, Douglas S.)	905926	М	10	2010	Community College Requireme	entArts	1.00	0.00	0.00	1
					, , , ,	Electives	3.00	0.00	0.00	3
						English	2.00	0.00	0.00	2
						Foreign Language	2.00	0.00	0.00	2
						History	2.00	0.00	0.00	2
						Lab Science	2.00	0.00	0.00	2
						Mathematics	3.00	0.00	0.00	3
rinted by Admin User a	at 04/21/2014 9:2	7 AM		Fo	lupoint School District				Page 1	1 of



# CHS801 - Course History Labels with GPA

PAD Location: Synergy SIS>Course History>Reports>Labels

The CHS801 report prints course history labels with GPA for use on permanent record cards. The user must select a month and year to print. The user may also select up to two GPA's, attendance, conduct, and credit to print. The user can filter the report for a specific grade or check all the grades to print. The labels include the Student Name, Stu ID, Grade, Course Title, Teacher, Mark, and Academic GPA. If selected on the report options, the labels will print absences, total credits attempted and completed. These labels must be printed on a label size no less than 1 ½ x 2 13/16 (Avery 5360 Label).



#### **Report Options:**

Month: Filter report output to include selected month.

Year: Filter report output to include selected year.

GPA Type 1: Filter report output to print GPA type selected. GPA Type 2: Filter report output to print GPA type selected. Show Attendance 1: Filter report output to print absences. Show Attendance 2: Filter report output to print absences.

Show Conduct: Filter report output to print conduct.

Show Credit: Filter report output to print credit.

Grade: Filter report output to include just the selected grade(s).



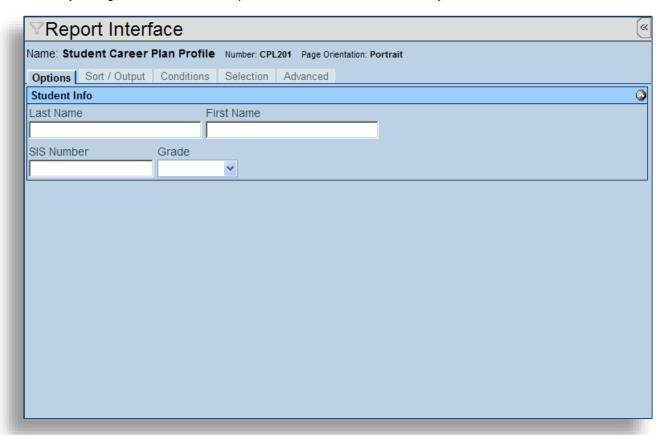
bbott, Billy C.			Hope High School	Addington, Paulia N	Α.		Hope High School
tu ID:905483	Grade:12		12/2001	Stu ID:871696	Grade:12:		12/200
tle	Teacher	Mk		Title	Teacher	Mik	
gebra I		© .		Algebra I		B-	
ngish 9		F		Einglish 9		B-	
cience 9		C		Science 9		A.	
u Asst Couns		P		Spanish E		Α.	
ymphonic Band		C		World Hist/g		B.	
lorld Hist/g		Ď					
TOT CRED A	TOT CRED C	ACA GPA		TOT CRED A	TOT CRIED CI	AICA GPA	
20.000	20.000	1.41		25.000	25.000	3.06	
ckley, Brian R.			Hope High School	Aelvoet, Jiesse J.			Hope High School
tu IDI:913948	Grade:12		12/2001	Stu IID:944233	Grade:12:		12/200
tle	Teacher	Mk		Title	Teacher	Mik	
dv Dirama		A		Algebra One		B-	
ngish 9		В		Comp Foundation		Ä.	
eometry		c		English 9		G:	
cience 9		č		Math Concepts		B:	
panish li		č		Pe 9		C:	
/orld Hist/g		Ā		World Hist/g		C:	
TOT CRED A	TOT CRED C	ÂCA GPA		TOT CRED A	TOT CRED CI	AICA GPA	
25.000	25.000	2.66		50.000	30.000	2.326	
				53.000			
costa, Eugene A. tu ID:873921	Grade:12		Hope-High School 12/2001	Aguado, Karen C. Stu ID:135319	Grade:12:		Hope High School 12/200
tu (DH9739/21 Itle	Grade:12 Teacher	Mk	12/2001	Title	Graide:12: Teacher	100	12/200
	- eduler				resource	Mik	
a English		8		Algebra I		A.	
igebra I		В		Phys Educ		Α.	
eg Guitar		A		Spanish lii		A.	
iologry		В		Tr English		A.	
rafts/ceramics		A		Tr Science		A.	
lorld Histig		Α		Tr Science		A	
30,000	30,000	ACA GPA 3.326		Tr <b>EQT SBUD-A</b> 35.000	35,000	A:CA GPA 3.68	
dams, Howard T			Hope High School	Aquilar, Roger F.			Hape High School
tu ID:873985	Grade:12		12/2001	Stu ID:991071	Graide:12:		12/200
		Mk	122001		Teacher		12/200
itie - Sanfah	Teacher			Title	Teacher	Mik F	
a English		A		Algebra One		C:	
rench li		^		Intermed Est			
eometry		A		Math Concepts		D-	
ports Pe		A		Science 9		D-	
/gt Tiralining		A		Wgt Training		Α.	
Vorld Hist/g	TOT COED 6	A		World Hist/g	TOT COTO C:	F	
30.000	30.000	ACA GPA 3.826		TOT CRED A 25.000	20.000	A/CA GPA 1.328	
d ****			Hann With Cohood	Acries Harris			Mana Mah Cahasi
dams, Scott M.	D		Hope-High School	Aguirre, Jason K.	Our de de		Hape High School
u ID:939208	Grade:12		12/2001	Stu ID:952357	Grade:12:		12/200
tle	Teacher	Mk		Title	Teacher	Mik	
gebra One		В		Algebra I		B-	
ys Sports		A		Boys Sports		Α.	
ngish 9		В		English 9		B-	
ath Concepts		A		Science 9		¢:	
eanish li		В		Spanish I		B-	
lorid Hist/g		В		World Hist/g		C:	
30.000	30.000	AGA GPA 2.993		TOT CRED A 30.000	30.000	2.493	
			Here Hist Water				Man-18-4 A -
dams, Sean B. tu ID:877340	Grade:12		Hope High School 12/2001	Altchison, Alice E. Stu ID:871731	Graide:12:		Hope High School 12/200
tie	Teacher	Mk		Title	Teacher	Mik	
gebra I		ć		Algebra I		A.	
ngish 9		В		English 9		B.	
		Ā		Girls Pe		A.	
		Ā		Science 9		A.	
9		8				A. B.	
ience 9		9		Spanish li		_	
9 ilenice 9 vanish I						Α.	
e 9 sience 9 sanish I lorld Hist/g	TOT CRED C	C ACA GPA		World Hist/g	TOT CRED C		
e 9 cience 9 panish I lorld Hist/g TOT CRED A 30,000	TOT CRED CI	C ACA GPA 2.66		TOT CRED A 30,000	TOT CRED CI 30,000	3.326	



#### CPL201 - Student Career Plan Profile

PAD Location: Synergy SIS>Course History>Reports>Individual

The CPL201 report prints a student's Career Plan. It shows what a student has already taken, what they are currently taking, and what has been planned for them to take in future years as set in their Career Plan.



#### **Report Options:**

Last Name: Filter report output to include students with selected last name. First Name: Filter report output to include students with selected first name.

SIS Number: Filter report output to include just the student with selected SIS Number.

Grade: Filter report output to include just the selected grade or grade range.





# Hope High School Student Career Plan Profile

Year: 2010-2011 Report: CPL201

General	Inf	formation

Abbott, Billy C.		SIS Number 905483				Enter D 08/3	ate 31/2010	Leave Date 06/08/2011	
Last Name Goes By		Nick Name	k Name			993	Home Address 1954 S Val Vista Dr		
Phone Home Language Spanish			Ethnic Code Two or More				Mesa, AZ 85234		

Required		Completed	i		In Progress		Planned	Needed
Subject Area	Crd	Course Title	Mark	Crd	Course Title	Crd	Course Title Cro	Credits
English Literature		EN09-English 9	С	0.500				0.000
		EN09-English 9	F	0				
		EN09-English 9	В	0.500				
		EN51-Lit Explor	В	0.500				
		EN51-Lit Explor	F	0				
		EN52-Mythology	С	0.500				
Mathematics	5.000	MA27-Algebra I	D-	1.500				0.000
		MA27-Algebra I	А	1.500				
		MA31-Alt Geometry	D	1.500				
		MA31-Alt Geometry	F	0				
		MA31-Alt Geometry	С	0.500				
Science Required	2.000	SC09-Science 9	D	0.500				0.000
		SC09-Science 9	С	0.500				
		SC49-Biology	В	0.500				
		SC49-Biology	D	0.500				
		SC49-Biology	F	0				
American History	2 500	SS21-World Hist/g	D	0.500				0.500
enoncen matory	2.500	SS35-Amer History II	В	1.500				0.000
Government	1.000	SS34-Amer History I	С	0.500				0.000
Sovernment	1.000	SS51-Am Govt 123	A	0.500				0.000
Elective	7.000		C		AR54-Beg Jewelry	0.500		0.000
Elective	7.000	AR54-Beg Jewelry	-					0.000
			A		EN45-Col Prep Wrt	0.500		
			D		EN46-Prin Eng III	0.500		
		EN33-Prin Eng I	С		EN60-Eng (brit) Lit	0.500		
		EN34-Prin Eng II	D		EN60-Eng (brit) Lit	0.500		
		EN60-Eng (brit) Lit	D		FS77-Prin&prac Econ	0.500		
		FS32C-Cc-PersnI Dev.			SS51-Am Govt 123	0.500		
		MU21-Symphonic Band		0.500				
		MU21-Symphonic Band		0.500				
		MU29-Beg Guitar	D-	0.500				
		MU38-Symphonic Band	Α	0.500				
		MU38-Symphonic Band	A	0.500				
		MU38-Symphonic Band	A	0.500				
		MU38-Symphonic Band	Α	0.500				
		MU41-March Band	В	0.500				
		MU41-March Band	Α	0.500				
		PA90-Thea Arts I	В	0.500				
		PA91-Thea Arts li	С	0.500				
		PE76-Weight Trn Boys	С	0.500				
		PE761-Weight Trn Boys	В	0.500				
		SA62-Stu Asst Couns	Р	0.500				
		SA99-Student Aid	Α	0.500				
		SC49-Biology	A-	0.500				
		SS22-World Hist/G	С	0.500				

Printed by Admin User at 06/08/2011 9:41 AM

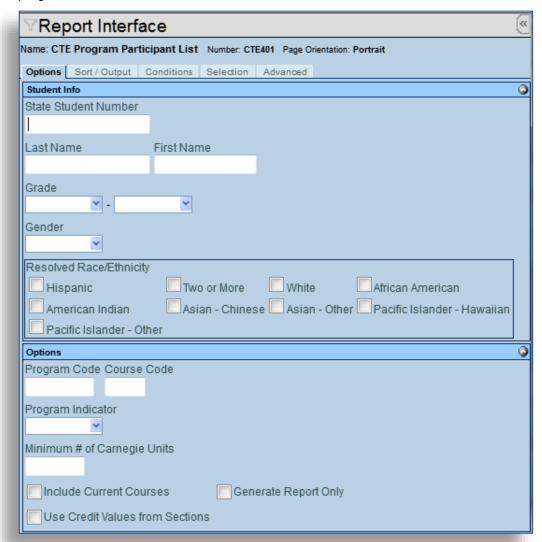
Edupoint School District



# **CTE401 – CTE Program Participation List**

PAD Location: Synergy SIS>Course History>Reports>List

The CTE401 report displays a list of students involved in the Career Technical Education program-by-program code and class.



#### **Report Options:**

State Student Number: Filter report output to include the specified student attached to state number.

Gender: Filter report output to include just the selected gender group.

Last/First Name: Filter report output to include just the selected student(s) by name.

Grade: Filter report output to include just the selected grade or grade range.

Gender: Filter report output to include just the selected gender.

Resolved Race/Ethnicity: Filter the report output to include the selected ethnicities.

Program/Course Code: Filter report output to include just the selected program/course code.

Program Indicator: Filter report output to display students in the selected program indicatory.

Minimum # of Carnegie Units: Filter report to display by a minimum number of Carnegie Units.

Filter report output by checking any additional options.





# Edupoint High School CTE Program Participant List

Year: 2010-2011 Report: CTE401

Program CIP Code: 100300	Course	Cod	e:	Description:	Intro to D	igital Studio		
Student Name	Student Needs	LEP	State ID Number	Grade	Gender	Ethnicity	Race	Carnegie Units
Bresnahan, Sue L.			2829393	220	F	Non-Hispanic	White	0.50
Cano, Martin T.		<b>V</b>	18578454	220	M	Hispanic	Hispanic	0.50
Carrillo, Manuel G.			768924	200	M	Non-Hispanic	White	0.50
Clark, Abbey C.			2798726	1 210	F	Non-Hispanic	White	0.50
Cortazzo, Tomas D.			2372009	1 220	M	Non-Hispanic	White	0.50
Cruz, Bethany E.			1108664	200	F	Non-Hispanic	White	0.50
Fischer, Ronnie W.			24317870	220	F	Non-Hispanic	White	0.50
Flores, Kristie M.			933018	210	F	Hispanic	Hispanic	0.50
Gamez, Victoria B.		$\checkmark$	787055	200	F	Hispanic	Hispanic	0.50
Grobmeler, Daria K.			1111756	220	F	Non-Hispanic	White	0.50
Hayes, Katerina H.			22307019	9 220	F	Non-Hispanic	White	0.50
Lewis, Serena W.			1156759	220	F	Non-Hispanic	White	0.50
Madson, Steffy O.			22517593	3 220	F	Non-Hispanic	Asian	0.50
Mattingly, Mathieu V.			1113091	220	M	Non-Hispanic	White	0.50
Ramirez, Jazzmine J.			1119022	220	F	Hispanic	Hispanic	0.50
Sprenger, Miguel P.			1050075	200	M	Non-Hispanic	White	0.50
Wade, Timmay F.			1158678	220	M	Non-Hispanic	White	0.50
Whincup, Edwina N.			1162510	210	F	Non-Hispanic	White	0.50
Zelkovich, Adriana Q.			1032538	220	F	Non-Hispanic	White	0.50

Printed by Admin User at 06/29/2011 2:28 PM

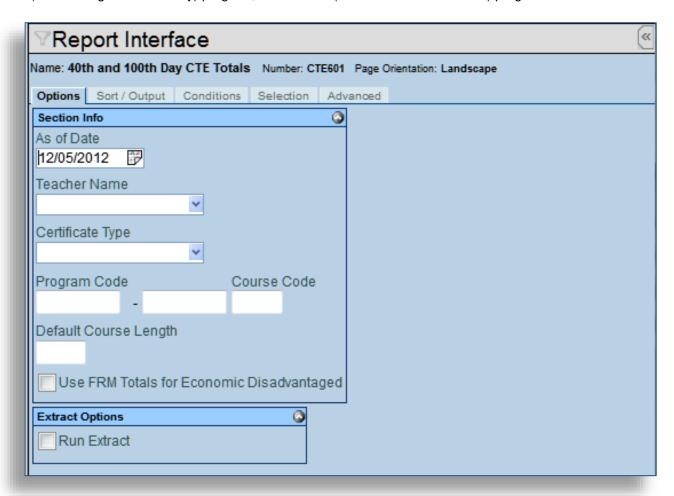
Edupoint High School



# CTE601 - 40th and 100th Day CTE Totals

PAD Location: Synergy SIS>Course History>Reports>Summary

The CTE601 report lists total number of students in each CTE course as of report run date. It displays totals by grade level, gender, SPED (Special Education) program, ELL (English Language Learners) program, LEP (Limited English Proficiency) program, and/or FRM (Free and Reduced Meals) program.



#### **Report Options:**

Teacher Name: Provides the ability to filter by Teacher Name.

Certificate Type: Provides the ability to filter by Certificate Type.

Program Code: Provides the ability to filter by Program Code.

Course Code: Provides the ability to filter by Course Code.

Default Course Length: Allows a default course length to display on the course even when the Default Course Length was not completed on the course.

Use FRM Totals for Economic Disadvantaged: Check to use Free and Reduced Meal totals on the report.

Extract Options: Check to run extract.





# Hope High School 40th and 100th Day CTE Totals

Year: 2011-2012 Report: CTE601

Program	Course	•			Course					Grade	Leve		Gen	der		− Spe	ecial —		-
Code	Code	Course Name	Term	Per	Length	Room	Teacher Name	Certificate #	09	10	11	12	M	F	SPED	LEP	Econ	SP	Total
102035	50	Alternative Education S1	S1	1		OffCan	Thor, GBarnhill, D.						0	0					0
102035	50	Alternative Education S1	S1	1		OffCan	m Stan, D.						0	0					0
102035	50	Alternative Education S1	S1	2		OffCan	mStein, M.						0	0					0
102035	50	Alternative Education S1	S1	2		OffCan	n						0	0					0
102035	50	Alternative Education S1	S1	3		G-5							0	0					0
102035	50	Alternative Education S1	S1	3		OffCan	mBarnhill, D.						0	0					0
102035	50	Alternative Education S1	S1	3		OffCan	mThor, G.						0	0					0
102035	50	Alternative Education S1	S1	4		G-5	Stan, D.						0	0					0
102035	50	Alternative Education S1	S1	4		OffCan	n						0	0					0
102035	50	Alternative Education S1	S1	4		OffCan	n						0	0					0
102035	50	Alternative Education S1	S1	5		Coun	Stein, M.						0	0					0
102035	50	Alternative Education S1	S1	5		OffCan	n						0	0					0
102035	50	Alternative Education S1	S1	5		OffCan	mBarnhill, D.						0	0					0
102035	50	Alternative Education S1	S1	5		OffCan	n						0	0					0
102035	50	Alternative Education S1	S1	5		OffCan	mThor, G.						0	0					0
102035	50	Alternative Education S1	S1	5		OffCan	nThomas, M.						0	0					0

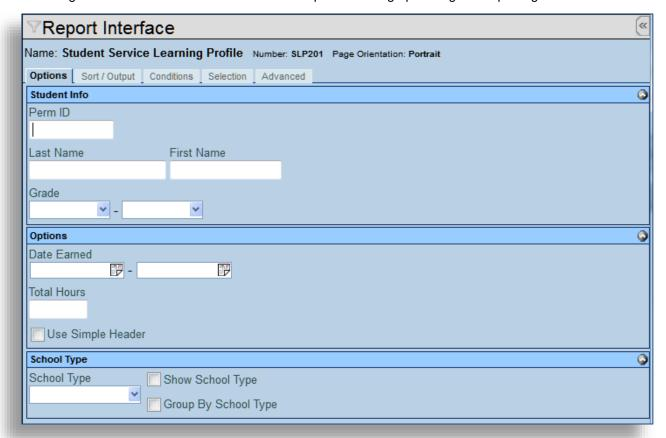
 Legend
 SPED = Special Education
 LEP = Limited English Proficiency
 Econ = Economically Disadvantaged
 SP = Single Parent



# **SLP201 – Student Service Learning Profile**

PAD Location: Synergy SIS>Course History>Reports>Individual

The SLP201 report prints a profile of a student's service learning hours. The user can select a student by entering a perm ID, last name, or first name. The user can also select a grade or grade range to print. Options for what is printed are date or date range to print or total hours. An example of this is if the user enters a five (5) in total hours the report will produce student profile (s) that include students who have five (5) or more hours of service learning information entered. If nothing is entered in the total hours, the report will print all student profiles whether they have any service learning hours or not. The report includes the student name, perm ID, grade, gender, date earned, category, project name, hours per project and total hours. High school staff and counselors use this report for college planning and reporting.



#### **Report Options:**

Perm ID: Filter report output for a specific student perm ID.

Last Name: Filter report output to include just the students with the specified last name.

First Name: Filter report output to include just the students with the specified first name.

Date Earned: Filter report output for a specific date or date range.

Total Hours: Filter report output for total hours specified.

Use Simple Header: Filter report output to print only the students name, perm ID, gender, and grade.

School Type: Filter by School Type with additional options to display the School Type and Group by School Type.





# Hope High School Student Service Learning Profile

Year: 2010-2011 Report: SLP201

Abbott, Billy C.	905483	Gender M	Grade 12		Address			
Last Name Goes By	ck Name			th Date <b>)5/12/1</b>	993	1954 S Val Mesa, AZ 85		,
Phone 480-555-1214			Reso Tv	vo or	More	ter Date 08/31/2010	Leave Date	

Date Earned	Category	Project Name		Hours
02/01/2011	1	Town community center after hours help		50.00
12/21/2010	1	Homeless shelter assistance		10.00
			Total Hours	60.00

Printed by Admin User at 06/02/2011 11:20 AM

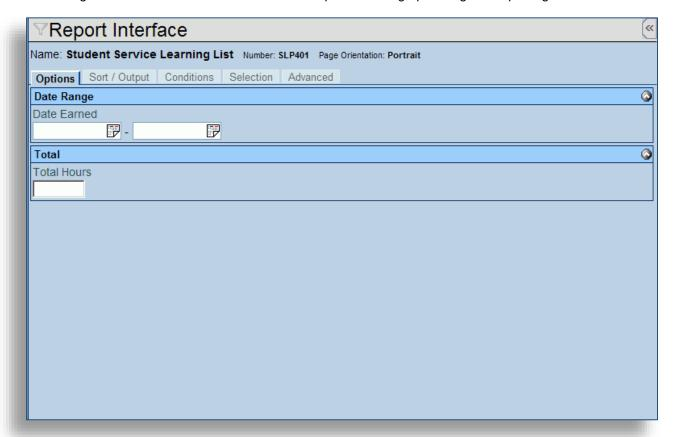
Edupoint School District



## **SLP401 – Student Service Learning List**

PAD Location: Synergy SIS>Course History>Reports>List

The SLP401 report prints a list of student's service learning hours. The user can select a date or date range to print. The user can also select total hours, for example if the user enters a five (5) in total hours the report will produce a list that includes all students who have five (5) or more hours of service learning information entered. If nothing is entered in the total hours, the report will print all students on the list whether they have any service learning hours or not. The report includes the student name, perm ID, grade, gender, and total hours. High school staff and counselors use this report for college planning and reporting.



# **Report Options:**

Date Earned: Filter report output for a specific date or date range.

Total Hours: Filter report output for total hours specified.





# Hope High School Student Service Learning List

Year: 2010-2011 Report: SLP401

Student Name	Perm ID	Grade	Gender	Total Hours
Abbott, Billy C.	905483	12	Male	60.00
(Abernethy, Anne E.)	902870	10	Female	0.00
Acevedo, Andrew	886630	11	Male	0.00
(Acevedo, Ashley)	901830	10	Female	0.00
Ackley, Brian R.	913948	11	Male	0.00
Acosta, Eugene A.	873921	12	Male	0.00
Acosta, John A.	150265	11	Male	0.00
Acunia, Kenneth O.	110412	10	Male	9.50
Adair, Alan W.	871626	11	Male	0.00
Adair, Diane N.	903912	10	Female	0.00
Adair, Timothy S.	888621	11	Male	0.00
(Adams, Albert L.)	889844	11	Male	0.00
Adams, Howard T.	873985	12	Male	0.00
Adams, Larry A.	889314	11	Male	0.00
Adams, Martin C.	887623	11	Male	0.00
Adams, Scott M.	939208	12	Male	0.00
(Adams, Sean B.)	877340	12	Male	0.00
Adams, Stephen J.	901622	10	Male	0.00
Adamski, Alan M.	872035	10	Male	0.00
Addington, Paula M.	871686	12	Female	0.00
Aelvoet, Jesse J.	944233	12	Male	0.00
(Aguado, Bobby J.)	943822	10	Male	0.00
Aguado, Karen C.	135319	12	Female	0.00
Aguilar, Carolyn C.	902692	10	Female	0.00
(Aguilar, Kathleen G.)	132888	10	Female	0.00
Aguilar, Roger F.	991071	12	Male	0.00
Aguilar, Stephen A.	108367	11	Male	0.00
Aguirre, Jason K.	952357	12	Male	0.00
Aguirre, Mary R.	952375	11	Female	0.00
Ahlstrom, Jack M.	888112	11	Male	0.00
Ahlstrom, Linda K.	120451	10	Female	0.00
Aitchison, Alice E.	871731	12	Female	0.00
Aitchison, Karen L.	902998	10	Female	0.00
Akagawa, Adam H.	165923	11	Male	0.00
Ake, Joshua J.	889794	11	Male	0.00
Akin, Andrea E.	902875	10	Female	0.00
(Akpan, Tina N.)	165110	10	Female	0.00
Alarcon, Frank	886651	10	Male	0.00
Alcazar, Eugene	141666	10	Male	0.00
Alcazar, Eugene A.	141517	10	Male	0.00
Albazai, Eugerie A.	141517	10	widle	0.00

Printed by Admin User at 06/02/2011 11:45 AM

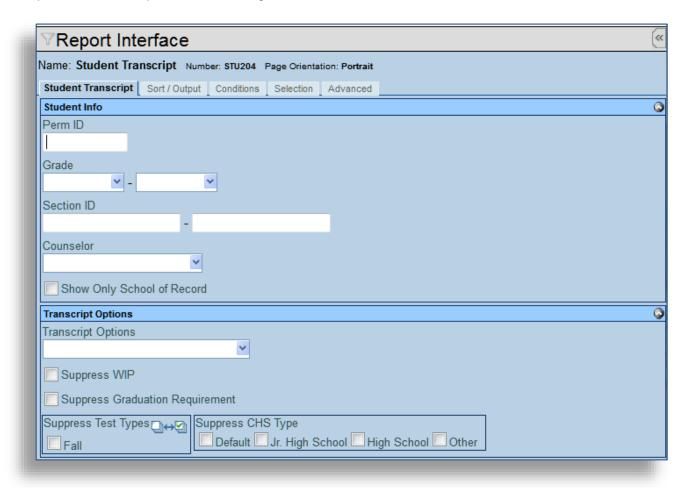
Edupoint School District



### STU204 - Student Transcript

PAD Location: Synergy SIS>Course History>Reports>Individual

The STU204 report prints a student transcript. The user must select a transcript option to print. The user can also select a specific student by perm ID, a grade or grade range, section ID or range of sections and/or a counselor. The report includes the student information, classes, and grades for each term and year. Options available are class rank, GPA summary information, notes, graduation requirements, test history, achievements, and service learning. High school staff and counselors use this report to guide student class placement. This report is sent to colleges and universities, also.



### **Report Options:**

Perm ID: Filter report output to include just the specified student attached to the permanent ID.

Grade: Filter report output to include just the selected grade or grade range.

Section ID: Filter report output to include just the selected section ID or range.

Counselor: Filter report output to include just the selected counselor's students.

Show Only School of Record: Filter report output to include students who are not currently at another school in the district but who were previously at the focus school.

Transcript Options: Filter report output to print the selected transcript type. Filter report to suppress Work in Progress (WIP), Graduation Requirement, Test Types, and Course History Type (CHS).



Student Name Abbott, Billy C						School District		ranscript gh School			
905483 0001341311 12 M				Gen M	nope n	iign school	June (	June 02, 2011			
Date Of Birth 05/12/1993		Phone 480-55	55-121	4	Enter Date 08/10/2010	Leave Date	Phone 949-555-1212	Fax 949-555-1213			
iome Address 1954 S Val Vista Dr Mesa, AZ 85234					ss of 2011	School Address 123 Main St Phoenix, AZ 85694					

Crs ID	Course Title 1		red Cmp Abs	1 Crs ID	Course Title		red Cmp Abs 1	Crs ID	Course Title		ed Cmp Ab
	Blalock High Scho	ol			Hope High Sch	ool			Bryant Circle High	School	
Yr: 2004	Term: Fall	Gra	ide: 09	Yr: 2005	Term: Spri	ing Gr	ade: 10	Yr: 2010	Term: \$1	Gra	de:
R EN09	English 9	F	0.0	CB10	Comp Foundation	F	0.0	A700	Air Cond Tech	A	0.5
MU21	Symphonic Band	C	0.5	CB18	Desktop Publish	D	0.5	Cred Att: 0.5	Cred Cma: 0	.5	GPA: 3.60
SA62	Stu Asst Cours	P	0.5	EN33	Prin Eng I	C	0.5		Brea Olinda	1	
SC09	Science 9	С	0.5	EN51	Lit Explor	В	0.5	Yr: 2010	Term: \$1	Gra	de: 11
5521	World Hist/g	D	0.5	MA31	Alt Goo	F	0.0	CA10	Commercial Art	A	0.5
Cred Att: 2.0	Cred Crec: 2.0		GPA: 1.327	MU38	Symphonic Band	A	0.5	Cred Att: 0.5	Cred Cres: 0	.5	GPA: 3.60
	Hope High Schoo			SC49	Bio I	D	0.5		Hope High Sch	lool	
Yr: 2004	Term: Spring	Gra	ida: 09	Cred Att: 3.0			GPA: 1.660	Yr: 2010	Term: S1		de: 12
CB11	Computer Apps	F	0.0		Hope High Sch		}	AR54	Beg Jewelry	Ċ	0.5
EN09	English 9	C	0.5	Yr: 2006	Term:	***** Gr	ade: 10	ENG0	Eng (brit) Lit	D	0.5
MA27	Algebra I	Α	1.5	FS32C	Co-Persni Dev.	A	0.5	PE761	Weight Tim Boys	B	0.5
MU21	Symphonic Band	B	0.5	SC49	Bio I	В	0.5	SA99	Student Aid	A	0.5
SC09	Science 9	D	0.5	Cred Att: 1.0	Cred Cmp; 1	.0	GPA: 3.100	SC49	Bio I	A.	0.5
5522	World Hist/Geo	С	0.5		Hope High Sch	ool		\$851	Am Govt	Ä	0.5
Cred Att: 4.0	Cred Crep: 3.5		GPA: 2.203	Yr: 2006	Term: Fall	Gr	ade: 11	WL22	Spanish II	C+	0.5
	Hope High Schoo	d		EN34	Prin Eng li	D	0.5	Cred Att. 3.5	Cred Crep: 3	.5	GPA: 2.66
Yr: 2004	Term: Junior	* Gra	ide: 09	IT71	Welding I	F	0.0		Work in Progr	055	
EN09	English 9	В	0.5	MU38	Symphonic Band	A	0.5		Hope High Sch	ool	
MA27	Algebra I	D-	1.5	MU41	March Band	A	0.5	Yr: 2008	Term: S2	Gra	de: 12
Cred Att: 2.0	Cred Cmp: 2.0		GPA: 0.913	5534	Amer History I	C	0.5	AR54	Beg Jewelry	0.0	0.0
	Hope High Schoo	d		TS32	Tr. Safety	В	0.5	EN45	Cal Prep Wirt		0.0
Yr: 2005	Term: Fall	Gra	ide: 10	WL41	French I	c	0.5	EN46	Prin Eng IIi		0.0
EN51	Lit Explor	F	0.0	Cred Att: 3.5			GPA: 1.994	ENG0	Eng (brit) Lit		0.0
MA31	Alt Geo	C	0.5		Hope High Sch	ool		EN60	Eng (brit) Lit		0.0
MU29	Beg Guitar	D-	0.5	Yr: 2006	Term: Spri	ing Gr	ade: 11	FS77	Prinsprac Econ		0.0
MU38	Symphonic Band	A	0.5	EN52	Mythology	C	0.5	SS51	Am Govt		0.0
MU41	Merch Band	В	0.5	MA31	All Geo	D	1.5	Cred Att. 3.5	Cred Cmp:		GPA:
PA90	Thea Arts I	В	0.5	MU38	Symphonic Band	A	0.5				
SC49	Bio I	F	0.0	PA91	Thea Arts Ii	C	0.5				
Cred Att: 2.5	Cred Omo: 2.5		GPA: 2.194	PE76	Weight Tm Boys	C	0.5				
				\$835	Amer History II	В	1.5				
				Cred Att 5.0	Cred Crep: 5		GPA: 1.860				

Grade Point Legend   Mark   Normal Honors   A   4.00   5.00   B   3.00   4.00   C   2.00   3.00   D   1.00   1.00	GPA Summary Cummulative GPA 2.044					
D 1.00 1.00  Enter Date 08/10/2010	Cummulative GPA	Billy will not gra by 04/30/2011.		NOTES ass unless he can pass	the Exit Exam	190
Leave Date	Graduation Date					3
Class	of 2011	Enter Date 08/10/2010	Leave Date	Class Rank 1 out of 1	Graduation Date	Class of 2011

Transcript is not official unless signed and sealed

06/02/2011







# **Discipline Module**

This section provides Discipline module sample reports. The sample reports shown on the following pages include:

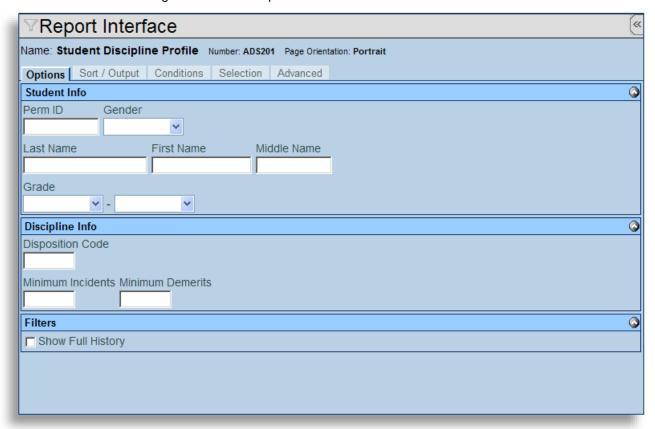
REPORT ID	DESCRIPTION
ADS201	Student Discipline Profile
ADS401	Student Discipline Listing
ADS402	Student Demerit List
ADS403	Discipline Disposition List
ADS601	Discipline Summary by Grade
ADS602	Discipline Summary by Ethnic Code



### **ADS201 – Student Discipline Profile**

PAD Location: Synergy SIS>Discipline>Reports>Individual

The ADS201 report prints discipline information on a per incident basis for a student. The incident includes the description and disposition date and disposition code. The report will display a full discipline history for a selected student. A principal may use this report to review an individual student's discipline history or to conduct a formal meeting with a student's parents.



#### **Report Options:**

Perm ID: Filter report output to include just the specified student attached to the permanent ID.

Gender: Filter report output to include just the selected gender group.

Last Name: Filter report output to include just the students with the specified last name.

First Name: Filter report output to include just the students with the specified first name.

Middle Name: Filter report output to include just the students with the specified middle name.

Grade: Filter report output to include just the selected grade or grade range.

Disposition Code: Filter report output to include just the selected disposition code.

Minimum Incidents: Filter report output based on indicated value for minimum incidents.

Minimum Demerits: Filter report output based on indicated value for minimum demerits.

Filters: Show Full History: Displays full discipline history for the student.





# Hope High School Student Discipline Profile

Year: 2010-2011 Report: ADS201

Student Info												
Student Name Abbott,				Perm ID <b>905483</b>			Gender	Grade 12	Tra	ck	Address	
Last Name Go	es By		Nick Na	ame				th Date <b>)5/12/</b>	1993	3	1954 S Val Mesa, AZ 8	
			Home La			Resolv <b>Tw</b>	o or l	More	Enter Date 08/31/2010			Leave Date
Custodial In	formation	1										
Mother Aaron, K	athleen		Phone 1	• •	Phor 48		5-121	4	Exten	sion		
✓ Cont	act Allowed	Has	Custody	Lives W	/ith	<b>✓</b>	]Ed. Rig	ghts	<b>✓</b>	] Maili	ngs Allowed	
Father <b>Aaron, P</b>	hillip		Phone 7	Гуре	Phor 48	-	5-676	7	Exten	sion		
✓ Conf	act Allowed	I Has	Custody	/ Lives W	/ith		]Ed. Rig	jhts	<b>✓</b>	] Maili	ngs Allowed	
Incident Date	Disciplir Code		ription	Discipli Code	ne	Hours		ipline e	De	meri	ts School	
10/04/2010	09	Defia	nce	ALC		0	10/0	)4/2010	0		0 Hope Hig	h School
		Billy wo		ed to go to class	after t	he first	bell ra	ng. He	swore	at M	r. Weathers a	nd was sent to the
		Dispositio	n Date	Disposition			0	uration			Staff Name	
		10/04/2010	)	ALC - Alternation	e Lear	ning					McGrew, Tom	
10/05/2010	06	Rus				0					0 Hone Hig	h School

Student used bad language towards the bus driver on the ride home from school. Student was moved to the front of the bus for the remainder of the ride.

Printed by Admin User at 06/06/2011 2:32 PM

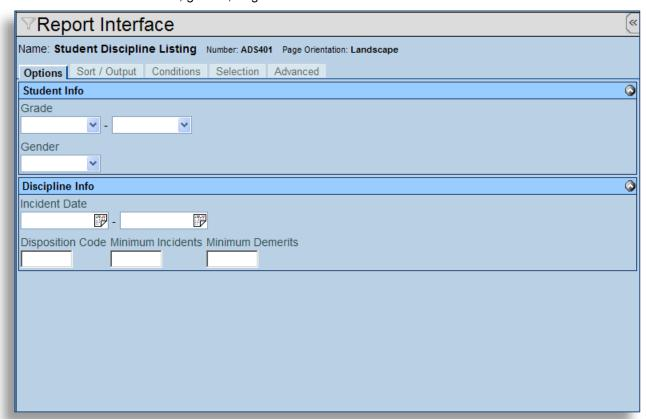
Edupoint School District



# **ADS401 – Student Discipline Listing**

PAD Location: Synergy SIS>Discipline>Reports>List

The ADS401 report displays student's names along with discipline incident date, code, and description in a list format. This report gives school personnel a quick way to view all discipline incident information for students for a selected date, gender, or grade.



#### **Report Options:**

Grade: Filter report output to include just the selected grade or grade range.

Gender: Filter report output to include just the selected gender group.

Discipline Info: Incident Date: Date of report incident.

Discipline Info: Disposition Code: Filter report output to include just the selected disposition code.

Minimum Incidents: Filter report output based on indicated value for minimum incidents. Minimum Demerits: Filter report output based on indicated value for minimum demerits.





# Hope High School Student Discipline Listing

Year: 2010-2011 Report: ADS401

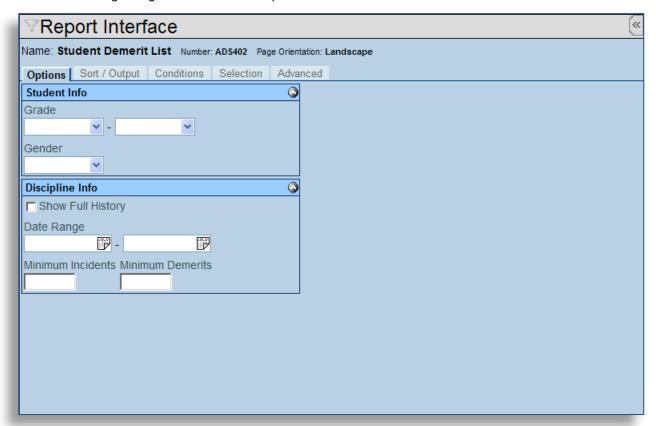
Student Name	Perm ID	Grade Gender	
Abbott, Billy C.	905483	12 Male	
Incident Da	e Discipline Code	Description	
1 10/04/2010	09	Defiance  Billy was asked to go to class after the first bell rang.	He swore at Mr. Weathers and was sent to the office.
2 10/05/2010	06	Bus	
		Student used bad language towards the bus driver o the remainder of the ride.	n the ride home from school. Student was moved to the front of the bus for
Adamski, Alan M.	872035	10 Male	
Incident Da	e Discipline Code	Description	
1 09/15/2010	15	Fighting	
(Aguado, Bobby J.)	943822	10 Male	
Incident Da	e Discipline Code	Description	
1 03/04/2010	11	Disorder Cond R:GARDNER=STEWART S WS TAKN TO THE OFF OFFENSIVE PICT ON STEWART'SPAPER.WRND	LEFT MATH PAPR BEHINDOSCAR & ANOTHR STUDENT DREW AN
Aguilar, Carolyn C.	902692	10 Female	
Incident Da	e Discipline Code	Description	
1 12/07/2009	11	Disorder Cond  ATTENDANCE/ROMER-PURCHAED SODAS FOR PARTY."	STUDENTS AND PASSED THEMOUT IN THE CLASS SAYING "IT'S A
2 01/06/2010	99	No Description Code In Sasi 3 1ST NO SHOW; TALKED TO MOM	
(Aguilar, Kathleen G.)	132888	10 Female	
Incident Da	e Discipline Code	Description	
1 04/08/2010	33	Unex Ab/ditch R:WILKINS=DITCHED 6TH HR ON 3/31.ASSIGN PI	M DETENTION IN RM302.
2 04/13/2010	12	Dress Standard R:POWELL=SHIRT OFF SHOULDER;LOANER FRO	DM NURSE.
Aguilar, Roger F.	991071	12 Male	
Incident Da	e Discipline Code	Description	
1 03/24/2010	09	Defiance	
Ahlstrom, Linda K.	120451	ST DISRESPTFUL TO TEACHERS-CF  10 Female	



#### ADS402 - Student Demerit List

PAD Location: Synergy SIS>Discipline>Reports>List

The ADS402 report has number of discipline incidents and demerits a student has received. Included in the list are parent names and phone numbers. A school official may use this list to determine if a parent should be contacted regarding the number of discipline incidents and/or demerits their child has received.



#### **Report Options:**

Grade: Filter report output to include just the selected grade or grade range.

Gender: Filter report output to include just the selected gender group.

Discipline Info-Minimum Incidents: Filter report output based on indicated value for minimum incidents.

Minimum Demerits: Filter report output based on indicated value for minimum demerits.





# Hope High School Student Demerit List

Year: 2010-2011 Report: ADS402

Student Name	Perm ID	Grd	Gen	Relation	Parent Name	Туре	Phone Ext	n Incident	Demerit
Aldrich, Steve K.	873815	12	М	Mother	Aldrich, Theresa	Cell	480-555-2861	0	
				Father	Aldrich, Edward	Home	480-555-7733		
Alexander, Fred D.	975140	12	М	Mother	Ann, Anne	Home	480-555-6217	0	
				Father	Alexander, Joe	Pager	888-555-3288		
Alexander, George M.	975141	12	М	Father	Alexander, Joshua	Work	480-555-7844	0	
				Mother	Ann, Kathryn	Home	480-555-6217		
Alexander, Joseph J.	901626	10	М	Father	Alexander, Joe	Home	480-555-6641	0	
				Mother	Alexander, Ruby	Work	480-555-4775		
(Alexander, Victor I.)	169473	11	М	Father	Alexander, Steven	Home	480-555-8362	1	
				Mother	Alexander, Sharon	Home	480-555-8362		
Alger, Nicole C.	874433	12	F	Mother	Alger, Pamela	Home	480-555-7807	0	
				Father	Alger, Jeremy	Home	480-555-7807		
Alger, Phyllis A.	149884	10	F	Father	Alger, Michael	Pager	480-555-2827	3	
Allen, Aaron L. JR	992938	10	М	Father	Allen, Richard	Cell	480-555-6225	0	
				Grandmother	Allen, Marie	Home	480-555-2985		
				Mother	Rojo, Beverly				
Allen, Andrea	904134	10	F	Mother	Allen, Brenda	Cell	480-555-2797	0	
				Father	Allen, Christopher	Cell	480-555-4797		
(Allen, Cheryl L.)	980882	12	F	Mother	Watson, Martha	Home	480-555-1423	0	
				Father	Allen, Eric	Home	480-555-2924		
Allen, Cynthia	874997	12	F	Mother	Allen, Patricia	Cell	480-555-2797	0	
				Father	Allen, Eric	Pager	602-555-5219		
Allen, Diane B.	901507	10	F	Mother	Allen, Cheryl	Home	480-555-0610	0	
				Mother	Allen, Heather	Home	480-555-0610		
				Father	Allen, Willie	Home	480-555-0610		
				Father	Allen, Scott	Home	480-555-0610		
Allen, Donald J.	883223	10	М	Father	Allen, Benjamin	Home	480-555-8964	4	
				Mother	Allen, Michelle	Cell	480-555-8241		
Allen, Douglas S.)	905926	10	М	Father	Allen, Larry			0	
				Mother	Allen, Evelyn	Work	480-555-0472 835	9	
Allen, Elizabeth	886019	11	F	Mother	Allen, Margaret	Cell	480-555-0980	0	
				Father	Allen, Clarence	Work	480-555-1964		
Allen, Eugene C.	887238	11	М	Mother	Allen, Ashley	Home	480-555-8985	0	
				Father	Allen, Kenneth	Home	480-555-8985		
Allen, Helen L.	874910	12	F	Father	Allen, Fred	Work	602-555-0952	0	
				Mother	Allen, Amy	Work	480-555-5985		
Allen, Jeremy S.	879216	10	М	Mother	Allen, Rose	Home	480-555-5833	0	
				Father	Allen, William	Home	480-555-5833		
Allen, Judith D.	903040	10	F	Mother	Allen, Donna	Work	480-555-6985	0	
				Father	Allen, Terry	Cell	480-555-5510		
Allen, Karen	873986	12	F	Father	Allen, Ralph	Home	480-555-1834	0	
				Mother	Allen, Kathy	Cell	480-555-4241		
Allen, Karen	891989	11	F	Father	Allen, Nicholas	Work	480-555-1969	0	
				Mother	Allen, Rachel	Work	480-555-0844		
Allen, Karen T.	871328	12	F	Father	Allen, Gregory	Home	602-555-1870	0	
				Mother	Allen, Brenda	Home	480-555-9962		

Printed by Admin User at 06/06/2011 2:34 PM

Edupoint School District

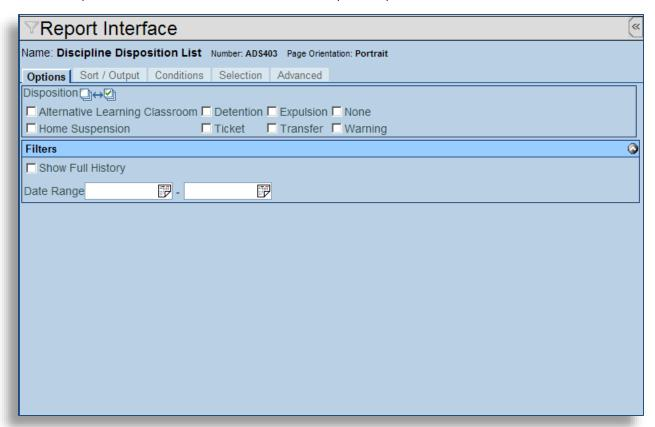
Page 3 of 148



# **ADS403 – Discipline Disposition List**

PAD Location: Synergy SIS>Discipline>Reports>List

The ADS403 report displays discipline information for students sorted by disposition. School personnel may use this report to view all students with the same discipline disposition.



## **Report Options:**

Disposition: Filters report output to include just the selected disposition(s).

Show Full History: Report output prints full discipline history for each student.

Date Range: Option to filter report output by a date or date range.





# Hope High School Discipline Disposition List

Year: 2010-2011 Report: ADS403

Disposition	Grade	Student Name	D	ate	Perm ID	Gender	School
ALC - Alternative Learning Classroom	12	Abbott, Billy C.	1	0/04/2010	905483	Male	Hope High School
DET - Detention	10	Adamski, Alan M.	0	9/15/2010	872035	Male	Hope High School
	10	Akin, Andrea E.	0	5/24/2010	902875	Female	Hope High School
	10	Alcazar, Eugene A.	0	5/18/2010	141517	Male	Hope High School
EXP - Expulsion	10	Ahlstrom, Linda K.	0	2/16/2010	120451	Female	Hope High School
TCK - Ticket	10	Aguilar, Carolyn C.	0	1/06/2011	902692	Female	Hope High School

Printed by Admin User at 06/06/2011 2:40 PM

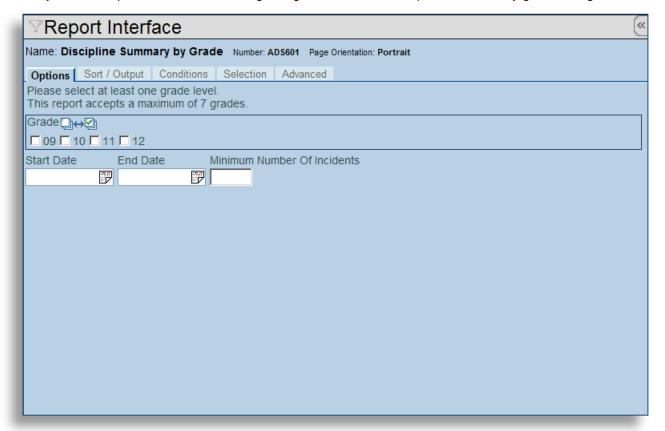
Edupoint School District



## **ADS601 – Discipline Summary by Grade**

PAD Location: Synergy SIS>Discipline>Reports>Summary

The ADS601 report displays all discipline incidents and shows totals by grade and gender. School personnel may use this report to view statistics regarding the number of discipline incidents by grade and gender.



## **Report Options:**

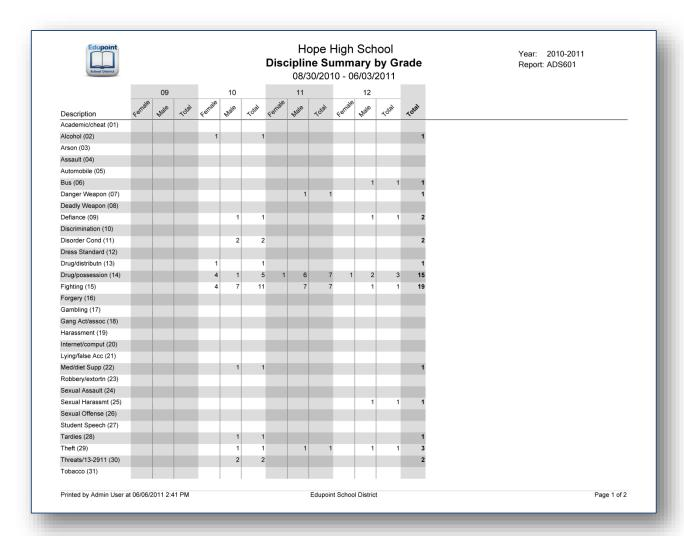
Grade: Filter report output to include just the selected grade or grade range.

Start Date: Includes discipline incidents that fall within the date range indicated.

End Date: Includes discipline incidents that fall within the date range indicated.

Minimum Number of Incidents: Filter report output based on indicated value for minimum incidents.



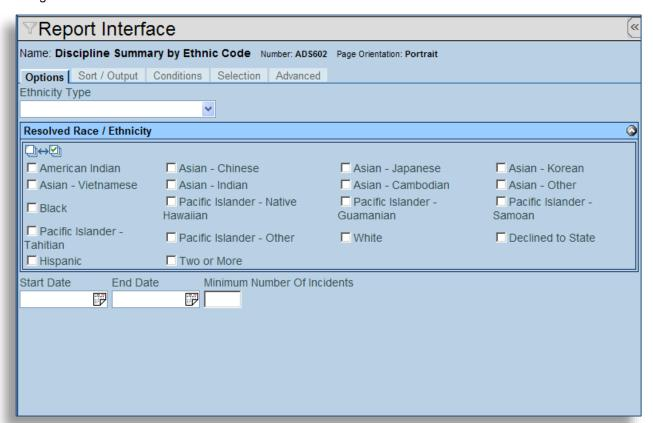




## ADS602 - Discipline Summary by Ethnic Code

PAD Location: Synergy SIS>Discipline>Reports>Summary

The ADS602 report displays all discipline incidents and shows totals by ethnic code and gender. School personnel may use this report to view statistics regarding the number of discipline incidents by ethnic code and gender.



#### **Report Options:**

Ethnic Code: Filter report output to include just the selected ethnic code.

Start Date: Includes discipline incidents that fall within the date range indicated. End Date: Includes discipline incidents that fall within the date range indicated.

Minimum Number of Incidents: Filter report output based on indicated value for minimum incidents.



School District		Hope High School  Discipline Summary by Ethnic Code  08/30/2010 - 06/03/2011  Sender  American Indian Chinese Japanese Korean Jennamese Asian As																
Description	October	America	in Indian	Veigu .	Japanese Asian - N	Korean	Jietnames Asian - I	ndian ndian	Black Cambodia	n Gacific I	slander - 1 Pacific I	Plauder Plauder Pative	lander - T	Muite Plauder -	Hispanic	TWO Or N	Other	Total
Discrimination (10)	Gender	0	0	0	0	0	0	0	0	0	0	0	0	0	0	0	0	0
Discrimination (10)	Male	0	0	0	0	0	0	0	0	0	0	0	0	0	0	0	0	0
	Total	0	0	0	0	0	0	0	0	0	0	0	0	0	0	0	0	0
Disorder Cond (11)	Female	0	0	0	0	0	0	0	0	0	0	0	0	0	0	0	0	0
	Male	0	0	0	0	0	0	0	0	0	0	0	0	2	0	0	0	2
	Total	0	0	0	0	0	0	0	0	0	0	0	0	2	0	0	0	2
Dress Standard (12)	Female	0	0	0	0	0	0	0	0	0	0	0	0	0	0	0	0	0
	Male	0	0	0	0	0	0	0	0	0	0	0	0	0	0	0	0	0
	Total	0	0	0	0	0	0	0	0	0	0	0	0	0	0	0	0	0
Drug/distributn (13)	Female	0	0	0	0	0	0	0	0	0	0	0	0	1	0	0	0	1
	Male	0	0	0	0	0	0	0	0	0	0	0	0	0	0	0	0	0
	Total	0	0	0	0	0	0	0	0	0	0	0	0	1	0	0	0	1
Drug/possession (14)	Female	0	0	0	0	0	0	0	0	0	0	0	0	6	0	0	0	6
	Male	1	0	0	0	0	0	0	0	0	0	0	0	8	0	0	0	9
	Total	1	0	0	0	0	0	0	0	0	0	0	0	14	0	0	0	15
Fighting (15)	Female	0	0	0	0	0	0	0	0	0	0	0	0	2	2	0	0	4
	Male	0	0	0	0	0	0	0	0	0	0	0	0	12	3	0	0	15
	Total	0	0	0	0	0	0	0	0	0	0	0	0	14	5	0	0	19
Forgery (16)	Female	0	0	0	0	0	0	0	0	0	0	0	0	0	0	0	0	0
	Male	0	0	0	0	0	0	0	0	0	0	0	0	0	0	0	0	0
	Total	0	0	0	0	0	0	0	0	0	0	0	0	0	0	0	0	0
Gambling (17)	Female	0	0	0	0	0	0	0	0	0	0	0	0	0	0	0	0	0
	Male	0	0	0	0	0	0	0	0	0	0	0	0	0	0	0	0	0
	Total	0	0	0	0	0	0	0	0	0	0	0	0	0	0	0	0	0
Gang Act/assoc (18)	Female	0	0	0	0	0	0	0	0	0	0	0	0	0	0	0	0	0
	Male	0	0	0	0	0	0	0	0	0	0	0	0	0	0	0	0	0
	Total	0	0	0	0	0	0	0	0	0	0	0	0	0	0	0	0	0







# **Discipline Incident Module**

This section provides Discipline Incident module sample reports. The sample reports shown on the following pages include:

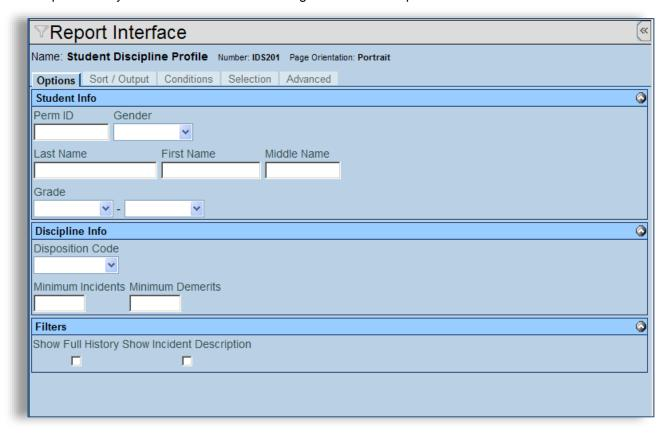
REPORT ID	DESCRIPTION
IDS201	Student Discipline Profile
IDS202	School Incident
IDS401	Student Discipline Listing
IDS402	Student Demerit List
IDS403	Discipline Disposition List
IDS601	Discipline Summary by Grade
IDS602	Discipline Summary by Ethnic Code



## **IDS201 - Student Discipline Incident Profile**

PAD Location: Synergy SIS>Discipline Incident>Reports>Individual

The IDS201 report prints discipline information on a per incident basis for a student. The incident includes the description and disposition date, disposition code and details of the incident. The report will display a full discipline history for a selected student. A principal may use this report to review an individual student's discipline history or to conduct a formal meeting with a student's parents.



#### **Report Options:**

Perm ID: Filter report output to find a student by their permanent ID number.

Gender: Filter report output by Gender.

Last Name: Filter report output to include just the students with the specified last name.

First Name: Filter report output to include just the students with the specified first name.

Middle Name: Filter report output to include just the students with the specified middle name.

Grade: Filter report output to include just the selected grade or grade range.

Disposition Code: Filter report output to include a specified Disposition Code.

Minimum Incidents: Filter report output to include a specified number of incidents.

Minimum Demerits: Filter report output to include a specified number of Demerits.

Show Full History: Report may be set to include a full history of Discipline Incidents.





# Hope High School Student Discipline Profile

Year: 2010-2011

Student Name Farnsworth, Jose R.		Perm ID <b>164938</b>			nder <b>M</b>	Grade 10	Tra	ick	Address	
Last Name Goes By	Nick N	ame		'		rth Date <b>01/13/</b>	199	4	2535 E Bos Tempe, AZ	
Phone 480-555-2962	Home L Eng	anguage <b>lish</b>		Resolved White					er Date 8/31/2010	Leave Date
Custodial Information										
Father Farnsworth, Scott	Phone Wor	* .	Phor 48	ne <b>80-555-</b>	989	92	Exter	nsion		
✓ Contact Allowed ✓ Ha	s Custod	y V Lives W	ith	<b>✓</b> Ed	d. Ri	ghts	v	<b>∕</b> ] Ma	ilings Allowed	
Mother Farnsworth, Frances	Phone Hon		Phor 48	ne <b>80-555-</b> :	296	62	Exter	nsion		
✓ Contact Allowed ✓ Ha	s Custod	y V Lives W	ith	<b>✓</b> Ed	d. Ri	ghts	V	<b>∕</b> ] Ma	ilings Allowed	
Incident Information Incident Date Incident Role 10/09/2010 Offende	ır	Incident ID		Demerits 0		lours 0			on Name High School	
	•	_							ngir conce	

Printed by Admin User at 06/03/2011 9:42 AM

Knife with a blade length of less than 2.5 inches

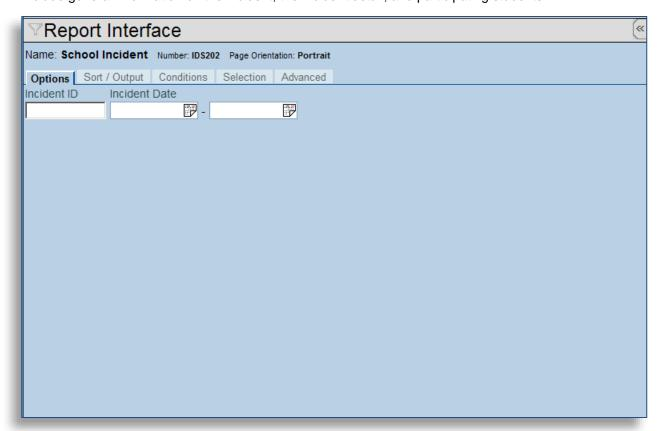
Edupoint School District



#### IDS202 - School Incident

PAD Location: Synergy SIS>Discipline Incident>Reports>Individual

The IDS202 report outputs Incidents that have occurred at the school currently focused to. The output will include general information on the incident, the incident detail, and participating students.



## **Report Options:**

Incident ID: Filter report output to display only a single incident ID.

Incident Date: Filter report output to display the incidents that occurred within date range.





# Hope High School School Incident

Year: 2010-2011 Report: IDS202

ncident ID:	Incident Date: 10/09/2010		cident Time: 7:15 PM	Organization Hope		School
	nts had an alted					potball game. A separate student he incident.
Referred By: <b>Jones, Dav</b>	vid .			Referral Date 10/09/20		Staff Name: Wilson, Rob
			'			
cident Detail						
ncident Cost.	Gang Related:		Hate Rel	ated:		
ncident Context C	ode: ool Hrs, Sch. Sp	ons		dent Context (		t: game on 10/08/2010
Location			Location Text			
Athletic Field	l or Playground		Football	field		
Organization Name:	h 0 - h l					
Kennedy Hig	n School					
tudent Partici	pants					
Student Name:	•		Perm ID:	Gender:	Grade:	School Of Enrollment:
Abbott, Billy	C.		905483	M	12	Hope High School
ncident Role: 2 - Victim		Injurie	s Sustained:	Violations: Fighting		
Student Name: Abers, Dougl	lae I		Perm ID: 900757	Gender:	Grade: 10	School Of Enrollment: Kennedy High School
ncident Role:		Injurie	s Sustained:	Violations:		Remedy Fight Concer
1 - Offender				Assault; inches	Fighting	g; Knife with a blade length of less than 2.5
Student Name:			Perm ID:	Gender:	Grade:	
Acosta, Kath	leen D.		889755	F	11	Kennedy High School
ncident Role: 2 - Victim		Injurie	s Sustained:	Violations:		
Student Name:			Perm ID:	Gender:	Grade:	School Of Enrollment:
Adams, Albe	rt R.		872978	M	12	Kennedy High School
ncident Role: 1 - Offender		Injurie	s Sustained:	Violations: Assault; inches	Fighting	g; Knife with a blade length of less than 2.5
Student Name:	'		Perm ID:	Gender:	Grade:	School Of Enrollment:
Farnsworth,	Jose R.		164938	M	10	Hope High School
ncident Role:		Injurie	s Sustained:	Violations: Assault; inches	Fighting	g; Knife with a blade length of less than 2.5

Printed by Admin User at 06/03/2011 9:42 AM

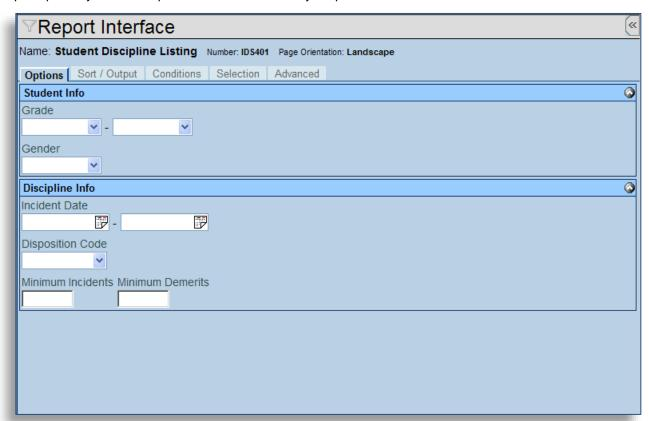
Edupoint School District



#### **IDS401 – Student Discipline Listing**

PAD Location: Synergy SIS>Discipline Incident>Reports>List

The IDS401 report prints discipline list information on a per student basis. The incidents include the incident date, violations and brief details of the incident. The report will display a full discipline history for students. A principal may use this report to review incidents by Disposition Code.



### **Report Options:**

Grade: Filter report output to include just the selected grade or grade range.

Gender: Filter report output by Gender.

Incident Date: Filter report by Incident Date range.

Disposition Code: Filter report output to include a specified Disposition Code.

Minimum Incidents: Filter report output to include a specified number of incidents.

Minimum Demerits: Filter report output to include a specified number of Demerits.





# Hope High School Student Discipline Listing

Year: 2010-2011 Report: IDS401

Student Name	Perm ID	Grade	Gender
Abbott, Billy C.	905483	12	Male
Incident Date	e Violations		
1 10/09/2010	Fighting		
		Billy has carried inapp	ropriate weapons on to school property in the past. Refer to Incident # 134.
Acosta, John A.	150265	11	Male
Incident Date	e Violations		

1 04/20/2011 Automobile; Possession

Farnsworth, Jose R. 164938 10 Male

Incident Date Violations
1 10/09/2010 Assault; Fighting; Knife with a blade length of less than 2.5 inches

Printed by Admin User at 06/03/2011 9:43 AM

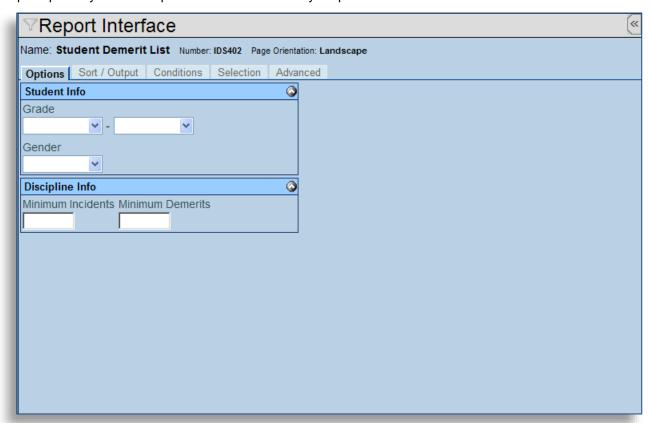
Edupoint School District



#### **IDS402 – Student Demerit List**

PAD Location: Synergy SIS>Discipline Incident>Reports>List

The IDS402 report prints discipline list information on a per student basis. The incidents include the incident date, violations, and brief details of the incident. The report will display a full discipline history for students. A principal may use this report to review incidents by Disposition Code.



#### **Report Options:**

Grade: Filter report output to include just the selected grade or grade range.

Gender: Filter report output by Gender.

Minimum Incidents: Filter report output to include a specified number of incidents. Minimum Demerits: Filter report output to include a specified number of Demerits.





# Hope High School Student Demerit List

Year: 2010-2011 Report: IDS402

Student Name	Perm ID	Grd	Gen	Relation	Parent Name	Туре	Phone E	xtn Inciden	t Demerits
Abbott, Billy C.	905483	12	М	Mother	Aaron, Kathleen	Home	480-555-1214	1	0
				Father	Aaron, Phillip	Cell	480-555-6767		
(Abernethy, Anne E.)	902870	10	F	Mother	Abernethy, Christina	Cell	480-555-7225	(	0
				Father	Abernethy, Willie	Home	480-555-5844		
Acevedo, Andrew	886630	11	М	Father	Acevedo, Harold	Work	602-555-2574	(	0
				Mother	Acevedo, Jean	Home	480-555-2807		
(Acevedo, Ashley)	901830	10	F	Father	Acevedo, Willie	Work	480-555-2574	(	0
				Mother	Acevedo, Heather	Home	480-555-2807		
Ackley, Brian R.	913948	11	М	Father	Ackley, Eugene	Home	480-555-6641	(	0
				Mother	Ackley, Paula	Cell	602-555-4377		
Acosta, Eugene A.	873921	12	M	Father	Acosta, Gregory	Work	602-555-0284 E	MEF (	0
				Mother	Acosta, Heather	Work	602-555-3300		
Acosta, John A.	150265	11	М	Father	Preciado, Joshua	Home	480-555-2545	1	0
				Mother	Alvarez, Louise	Home	662-555-2252		
				Mother	Avila, Rebecca	Cell	480-555-0720		
				Father	Acosta, Donald	Home	662-555-2252		
Acunia, Kenneth O.	110412	10	M	Mother	Acunia, Tina	Home	480-555-1962	(	0
				Father	Ovante, Daniel	Work	602-555-7997		
Adair, Alan W.	871626	11	М	Father	Adair, Kevin	Work	480-555-0969	(	0
				Mother	Adair, Joan	Home	480-555-7898		
Adair, Diane N.	903912	10	F	Mother	Adair, Dorothy	Home	480-555-0835	(	0
				Father	Adair, Peter	Home	480-555-0835		
Adair, Timothy S.	888621	11	M	Mother	Adair, Katherine	Cell	602-555-0292	(	0
				Father	Adair, Clarence	Cell	602-555-4620		
(Adams, Albert L.)	889844	11	M	Father	Adams, Andrew	Home	480-555-4580	(	0
				Mother	Adams, Margaret	Home	480-555-1610		
Adams, Howard T.	873985	12	M	Father	Adams, Louis	Work	480-555-0833	(	0
				Mother	Adams, Rachel	Home	480-555-1964		
Adams, Larry A.	889314	11	M	Father	Adams, Steve	Work	480-555-1332 C	ELL (	0
				Mother	Adams, Jacqueline	Work	480-555-4326 C	ELL	
Adams, Martin C.	887623	11	M	Grandfather	Adams, Jerry	Home	480-555-4833	(	0
				Mother	Adams, Katherine	Cell	480-555-9205		
Adams, Scott M.	939208	12	М	Mother	Adams, Rebecca	Home	480-555-2832	(	0
				Father	Adams, Carl	Cell	602-555-4989		
(Adams, Sean B.)	877340	12	М	Father	Adams, George	Cell	480-555-4529	(	0
				Mother	Adams, Rachel	Cell	480-555-1250		
Adams, Stephen J.	901622	10	M	Mother	Adams, Amanda	Home	480-555-6832	(	0
				Father	Adams, Jose	Work	480-555-4924		
Adamski, Alan M.	872035	10	М	Mother	Adamski, Wanda	Home	480-555-2830	(	0
Addington, Paula M.	871686	12	F	Father	Addington, Craig	Home	480-555-4628	(	0
				Mother	Addington, Diana	Cell	480-555-4628		
Aelvoet, Jesse J.	944233	12	М	Mother	Aelvoet, Sharon	Home	480-555-0668	(	0
				Father	Aelvoet, Robert	Work	480-555-7250		
(Aguado, Bobby J.)	943822	10	М	Father	Aguado, Arthur	Cell	480-555-4600	(	0
				Mother	Cuevas, Paula	Work	480-555-0831		

Printed by Admin User at 06/03/2011 9:44 AM

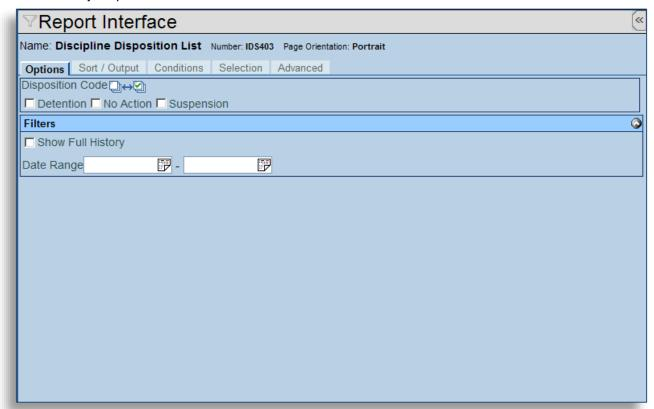
Edupoint School District



#### **IDS403 – Discipline Disposition List**

PAD Location: Synergy SIS>Discipline Incident>Reports>List

The IDS403 report prints discipline list information on a per student basis. The incidents include the Disposition Code and Start Date sorted by Disposition Code. A principal may use this report to review incidents by Disposition Code.



#### **Report Options:**

Disposition Code: Filter report output by Disposition Code.

Show Full History: Option to include the full incident history for each student. Grade: Filter report output to include just the selected grade or grade range.





# Hope High School Discipline Disposition List

Year: 2010-2011 Report: IDS403

Disposition Code	Grade Student Name	Start Date Perm ID	Gender	School
SU Suspension	12 Abbott, Billy C.	11/01/2010 905483	Male	Hope High School
	10 Earhart, Eric R.	05/02/2011 903115	Male	Hope High School

Printed by Admin User at 06/03/2011 10:05 AM

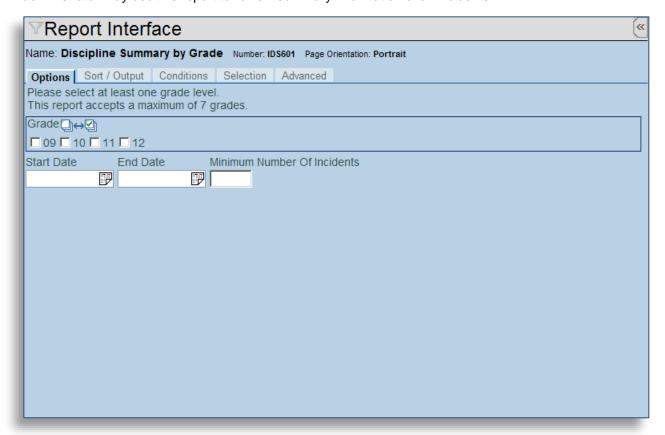
Edupoint School District



## IDS601 - Discipline Summary by Grade

PAD Location: Synergy SIS>Discipline Incident>Reports>Summary

The IDS601 report prints discipline summary information by incident description and grade level. An administrator may use this report to review summary information of all incidents.



#### **Report Options:**

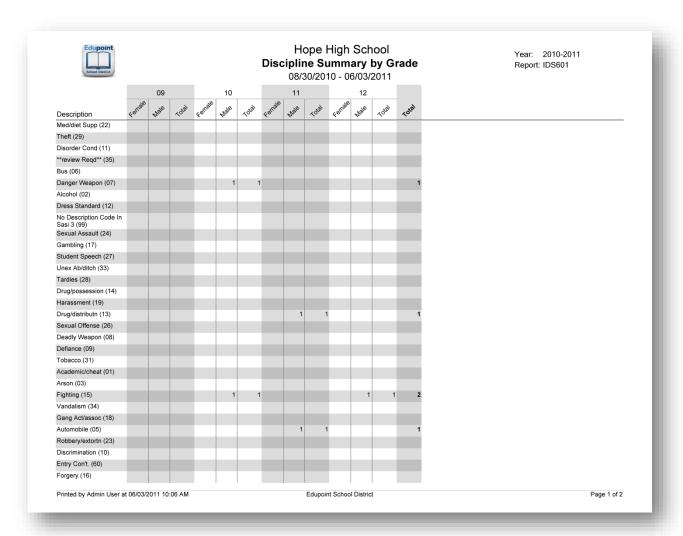
Grade: Filter report output to include just the selected grades.

Start/End Date: Filter report by Incident Date range.

Disposition Code: Filter report output to include a specified Disposition Code.

Minimum Number Of Incidents: Filter report output by a specified number of incidents.



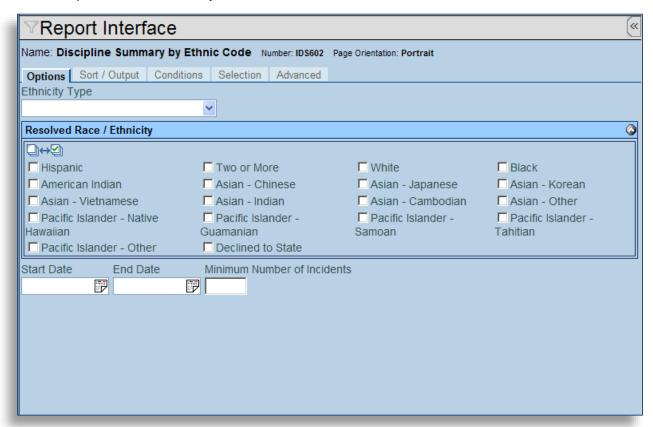




#### **IDS602 – Discipline Summary by Ethnic Code**

PAD Location: Synergy SIS>Discipline Incident>Reports>Summary

The IDS602 report prints discipline summary information by Gender, and Ethnic Code. An administrator may use this report to review summary information of all incidents.



#### **Report Options:**

Ethnic Code: Up to 15 Ethnic Codes may be selected to be displayed for summary counts.

Start/End Date: Filter report by Incident Date range.

Minimum Number Of Incidents: Filter report output by a specified number of incidents.



Sender Female Aale Total	Hispani 0 0 0 0 0 0 0	0 0 0 0 0 0	More White	0 0 0 0 0	America 0 0 0 0 0	Asian OOOOOOOOOOOOOOOOOOOOOOOOOOOOOOOOOOOO		Asian 0 0 0 0	Korean Asian 0 0 0	Vietnames Pacific II 0 0 0	0 0 0	lative  Pacific I  0  0  0	Pacific V	Samoan Samoan Pacific	rahitian Decliner 0 0 0	0 0 0	0 0 0
emale Aale Total  Female Aale Total  Female Total  Female Female Aale Fotal	0 0 0 0 0 0 0	0 0 0 0 0 0	0 0 0 0 0 0	0 0 0 0 0	0 0 0 0 0 0	0 0 0 0 0 0	0 0 0 0 0	0 0 0 0 0 0	0 0 0 0 0	0 0 0	0 0 0	0 0 0 0	0 0 0 0	0 0 0 0 0	0 0 0 0	0 0 0	0 0 0
emale Aale Total  Female Aale Total  Female Total  Female Female Aale Fotal	0 0 0 0 0 0 0	0 0 0 0 0 0	0 0 0 0 0 0	0 0 0 0 0	0 0 0 0 0 0	0 0 0 0 0 0	0 0 0 0 0	0 0 0 0 0 0	0 0 0 0 0	0 0 0	0 0 0	0 0 0 0	0 0 0 0	0 0 0 0 0	0 0 0 0	0 0 0	0 0 0
Alale Female Alale Fotal Fotal Fotal Female Alale Fotal Fotal Fotal Fotal	0 0 0 0	0 0 0 0 0	0 0 0 0 0	0 0 0 0 0	0 0 0 0 0 0 0 0	0 0 0 0 0 0	0 0 0 0	0 0 0 0 0	0 0 0 0	0 0 0 0	0 0 0 0	0 0 0 0	0 0 0	0 0 0	0 0 0 0	0 0 0 0	0
emale  fale  fotal  female  fale  fotal  female  fotal	0 0 0 0 0	0 0 0	0 0 0	0 0 0	0 0 0 0 0	0 0 0 0 0	0 0 0	0 0 0	0 0 0	0	0 0	0	0	0	0	0	0
fale Fotal  Female fale Fotal  Female	0 0 0 0 0	0 0 0 0	0 0 0 0	0 0 0	0 0 0	0 0 0	0 0	0 0	0	0	0	0	0	0	0	0	
otal  emale  Male  otal  emale	0 0 0 0	0 0 0	0 0 0	0 0 0	0 0 0	0 0 0	0	0	0		0						
emale Male otal emale Male	0 0 0	0 0 0	0 0 0	0	0	0	0	0		0		0	0	0	0		0
Male Total Temale Male	0 0	0	0	0	0	0			0						*	0	0
otal Female Male	0	0	0				0			0	0	0	0	0	0	0	0
emale Male	0			0	0			0	0	0	0	0	0	0	0	0	0
//ale		0	0			0	0	0	0	0	0	0	0	0	0	0	0
	0		U	0	0	0	0	0	0	0	0	0	0	0	0	0	0
otal	-	0	0	0	0	0	0	0	0	0	0	0	0	0	0	0	0
	0	0	0	0	0	0	0	0	0	0	0	0	0	0	0	0	0
emale	0	0	0	0	0	0	0	0	0	0	0	0	0	0	0	0	0
Male	0	0	0	0	0	0	0	0	0	0	0	0	0	0	0	0	0
otal	0	0	0	0	0	0	0	0	0	0	0	0	0	0	0	0	0
emale	0	0	0	0	0	0	0	0	0	0	0	0	0	0	0	0	0
//ale	0	0	0	0	0	0	0	0	0	0	0	0	0	0	0	0	0
otal	0	0	0	0	0	0	0	0	0	0	0	0	0	0	0	0	0
emale	0	0	0	0	0	0	0	0	0	0	0	0	0	0	0	0	0
Male	0	0	0	0	0	0	0	0	0	0	0	0	0	0	0	0	0
otal	0	0	0	0	0	0	0	0	0	0	0	0	0	0	0	0	0
emale	0	0	0	0	0	0	0	0	0	0	0	0	0	0	0	0	0
//ale			•														2
otal	0	1	1	0	0	0	0	0	0	0	U	0	U	0	0	0	2
emale	0	0	0	0	0	0	0	0	0	0	0	0	0	0	0	0	0
Male			0			0	0	0				0	0			0	0
otal	0	0	0	0	0	0	0	0	0	0	0	0	0	0	0	0	0
	emale lale otal emale lale otal emale lale otal emale lale emale lale emale	emale 0 lale 0 otal 0 emale 0 lale 0 otal 0 emale 0 otal 0 emale 0 otal 0 emale 0 otal 0 emale 0 otal 0	emale 0 0 0 0 1 1 1 1 1 1 1 1 1 1 1 1 1 1 1	emale 0 0 0 0 0 1 1 1 1 emale 0 0 0 0 0 1 1 1 1 emale 0 0 0 0 0 1 1 1 1 1 1 1 1 1 1 1 1 1 1	emale 0 0 0 0 0 0 0 1 1 1 0 0 1 1 1 0 0 1 1 1 0 1 1 1 0 1 1 1 1 0 1 1 1 1 0 1	emale 0 0 0 0 0 0 0 0 1 1 1 0 0 1 1 1 0 0 1 1 1 1 0 0 1 1 1 1 0 0 1	emale 0 0 0 0 0 0 0 0 0 0 0 1 1 1 0 0 0 0 1 1 1 0 0 0 0 1 1 1 1 0 0 0 1	emale 0 0 0 0 0 0 0 0 0 0 0 0 0 0 0 0 0 0 0	emale 0 0 0 0 0 0 0 0 0 0 0 0 0 0 0 0 0 0 0	emale 0 0 0 0 0 0 0 0 0 0 0 0 0 0 0 0 0 0 0	emale 0 0 0 0 0 0 0 0 0 0 0 0 0 0 0 0 0 0 0	emale 0 0 0 0 0 0 0 0 0 0 0 0 0 0 0 0 0 0 0	emale 0 0 0 0 0 0 0 0 0 0 0 0 0 0 0 0 0 0 0	emale 0 0 0 0 0 0 0 0 0 0 0 0 0 0 0 0 0 0 0	emale 0 0 0 0 0 0 0 0 0 0 0 0 0 0 0 0 0 0 0	emale 0 0 0 0 0 0 0 0 0 0 0 0 0 0 0 0 0 0 0	emale 0 0 0 0 0 0 0 0 0 0 0 0 0 0 0 0 0 0 0







# Fees Direct Payment Module

This section provides Fees module sample reports. The sample reports shown on the following pages include:

REPORT ID	DESCRIPTION
FDP201	Student Fee Profile
FDP202	Student Fee Receipt
FDP401	Student Fee List
FDP402	Student Fee Collection List
FDP403	Student Fee Refund List
FDP405	Fee Code Detail by Payment Method
FDP408	Fee by Class
FDP412	Fees Collected Detail
FDP414	Course Fees Collected Detail
FDP415	Student Fee Aging List
FDP416	Student Fee Daily Deposit
FDP417	Course Fee Totals List
FDP418	Student Fee Refund Paid List
FDP601	Fees Collected Summary
FDP602	Fee Code by Payment Method

**NOTE**: FDP409 - Course Fee Synchronization, FDP410 - Program Waiver Fee Synchronization, FDP411 - Enrollment Fee Synchronization, FDP419 - Family Fee Cap Synchronization, and the FDP801 - Fee Deposit Process are Fee - Direct Payment are synchronization processes. Please see: *Synergy SIS Fees Direct Payment Mode - Administrator & User Guide* for more information.

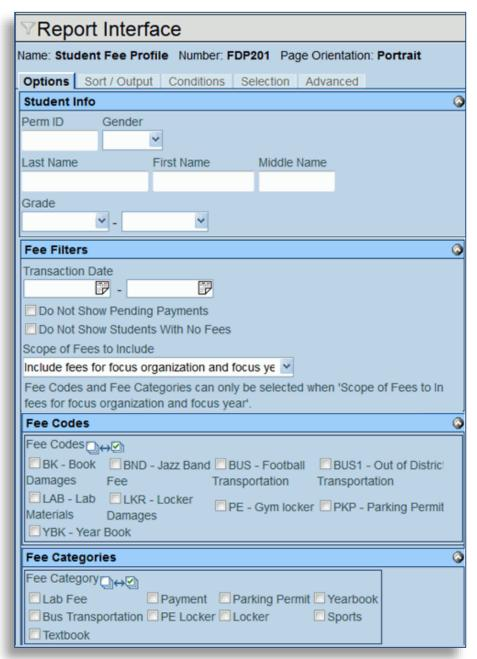


#### FDP201 - Student Fee Profile

PAD Location: Synergy SIS>Fees - Direct Payment>Reports>Individual

**NOTE:** The FDP201 report is also available on the Student Fees screen by selecting Menu> Report>Student Fee Profile.

The FDP201 report prints detailed individual reports of all fees assigned to each student. This report includes the date the fee was incurred, the fee code, fee category, a description of the fee, associated notes, the fee amount, any payments received, and the current balance due.



#### **Report Options:**

Student Info: Select an individual student or group of students based on the Student ID, Gender, Last Name, First Name, Middle Name, or Grade. Example: if grade 12 is selected the report prints an individual report for each student in grade 12.

Transaction Date: Includes fees for a particular date or date range, (MMDDYY) or click and select the date.

Do Not Show Pending Payments: Excludes students who have pending fee payments.

Do Not Show Students With No Fees: Excludes students who have no fees assigned to them.

Scope of Fees to Include: Selects how the fees will be displayed and summarized. The options include:

Total fees for focus organization and focus year (school focused only)

Total fees for focus organization and all years (school focused only)

Total fees for all organizations and focus year (district focused only)

Total fees for all organizations and all years (district focused only)

Fee Code: Only includes

selected fee codes in the report. Fee codes are defined in the School Fee Codes screen.





### Hope High School Student Fee Profile

Fees for all Schools - All Years

Year: 2013-2014 Report: FDP201

0	Andrews and an
General	Information

Student Name Abbott,				Perm ID: 905483	Gender: M	Grade: 12	Organization: Hope Hi	gh School		
Date	Fee Code D	escription / No	te	Course	Fees	Paymer	nts Waived	Refund Needed	Refund	Balance
07/08/2013	LRF L	earning Resourc	es 13-14 BVH		100.00	100.	0.00	)	0.00	0.00
	Payment Date	Trans. ID	Payment Method	Payment Note		St	atus	Amount		
	07/31/2013	1607859	Credit/Debit Card	(Approval Code: 05637)	B)	S	ocessful	100.00		
								100.00		
07/08/2013	TSF T	echnology Supp	ly Fee 13-14 BVH		15.00	15.	00.00	)	0.00	0.00
	Payment Date	Trans. ID	Payment Method	Payment Note		SI	atus	Amount		
	07/31/2013	1607859	Credit/Debit Card	(Approval Code: 05637)	B)	S	ucoessful	15.00		
								15.00		
07/31/2013	PRKPMT (	1 @ \$15.00) Parl	king Permit 13-14 BVH		15.00	15.	0.00	)	0.00	0.00
	Payment Date	Trans. ID	Payment Method	Payment Note		St	atus	Amount		
	07/31/2013	1607859	Credit/Debit Card	(Approval Code: 05637)	B)	S	ocessful	15.00		
								15.00		
07/31/2013	YRBOOK (	1 @ \$50.00) Yea	rbook 13-14 BVH		50.00	50.	00.00	)	0.00	0.00
	Payment Date	Trans. ID	Payment Method	Payment Note		S	atus	Amount		
	07/31/2013	1607859	Credit/Debit Card	(Approval Code: 05637)	B)	S	uccessful	50.00		
								50.00		
08/15/2013	APF A	ctivity Programn	ning Fee 13-14 BVH		120.00	120.	0.00	)	0.00	0.00
	Payment Date	Trans. ID	Payment Method	Payment Note		SI	atus	Amount		
	07/31/2013	1607859	Credit/Debit Card	(Approval Code: 05637)	B)	S	uccessful	120.00		
								120.00		
Hope High	School			Totals	300.00	300.	0.00	0.00	0.00	0.00

Printed by Admin User at 10/04/2013 9:53 AM

Edupoint School District

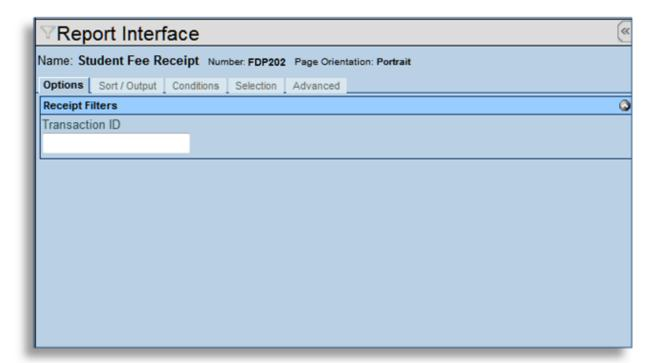


#### FDP202 - Student Fee Receipt

PAD Location: Synergy SIS>Fees - Direct Payment>Reports>Individual

The Student Fee Receipt report prints out an individual receipt for a specific payment. A Transaction ID number is required to run the report.

**NOTE:** The FDP202 report can also be run from the Student Fee Quick Payment screen by clicking the Print Receipt button.



#### **Report Options:**

Transaction ID: Insert desired Transaction ID number. (**Note:** Find Transaction ID numbers by navigating to the History tab of the Student Fees screen. Select a fee from the Student Fees grid and click Show Detail. Transaction IDs will be listed in the Payment History grid.)



Hope High School Year: 2013-2014 Report: FDP202 Student Fee Receipt Abbott, Billy C. Transaction ID: 145 1959 S Val Vista Dr Payment Date: 05/16/2012 Mesa, AZ 85234 Perm ID: 905483 Payment Method Payment Amount \$12.50 Check Payment Note Fee Code Description Course Amount BDI Band Instrument Rental \$12.50

Printed by Admin User at 05/17/2012 10:17 AM

Edupoint School District



#### FDP401 - Student Fee List

PAD Location: Synergy SIS>Fees - Direct Payment>Reports>List

The FDP401 report prints out a list of only those students with a fee balance. This report includes the student's name & Perm ID, the total fees & payments the student has incurred, and the student's current balance due. All students are compiled into a single list.



#### **Report Options:**

Grade: Filter report output to include just the selected grade or grade range.

Transaction Date:
Includes fees for a
particular date or date
range, (MMDDYY) or
click and select the
date.

Balances To Include: Includes either all balances or only nonzero balances.

Scope of Fees to Include: Selects how the fees will be displayed and summarized. The options include:

Total fees for focus organization and focus year (school focused only)

Total fees for focus organization and all years (school focused only)

Total fees for all organizations and focus year (district focused only)

TTotal fees for all organizations and all years (district focused only)

Fee Code: Only includes selected fee codes in the report. Fee codes are defined in the School Fee Codes screen.

Fee Category: Only includes selected fee categories in the report. Fee categories are defined in the Fee Category Lookup Table. Fee Code: Filter report output to include students with the selected fee code.



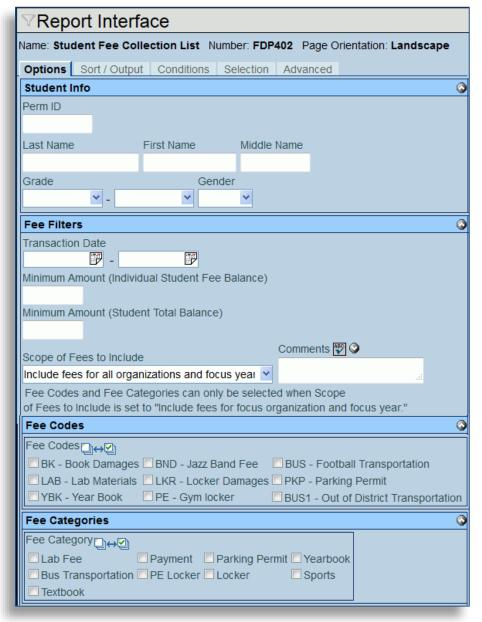
				Hope High School Student Fee List All Orgs All Years			Year: 2013-2014 Report: FDP401	
Student Name	Perm ID	Gender	Grade	Total Fees Total Payments	Total Walved Reft	and Needed	Total Refunds	Balance
Abbott, Billy C.	905483	Male	12	173.00	35.00	0.00	35.00	0.00
Acevedo, Ashley	901830	Female	10	0.00	0.00	0.00	0.00	10.00
Acunia, Kenneth O.	110412	Male	10	0.00	0.00	0.00	0.00	10.00
Adair, Diane N.	903912	Female	10	0.00	0.00	0.00	0.00	10.00
Adair, Timothy S.	888621	Male	11	0.00	0.00	0.00	0.00	25.00
Adams, Billy A.	889314	Male	11	0.00	0.00	0.00	0.00	25.00
Adams, Stephen J.	901622	Male	10	0.00	0.00	0.00	0.00	10.00
Adamski, Alan M.	872035	Male	10	0.00	0.00	0.00	0.00	10.00
Aguado, Bobby J.	943822	Mare	10	0.00	0.00	0.00	0.00	10.00
Agullar, Carolyn C.	902692	Female	10	0.00	0.00	0.00	0.00	10.00
Ahistrom, Linda K.	120451	Female	10	0.00	0.00	0.00	0.00	10.00
Altohison, Karen L.	902998	Female	10	0.00	0.00	0.00	0.00	10.00
Akin, Andrea E.	902875	Female	10	0.00	0.00	0.00	0.00	10.00
Alarcon, Frank	886651	Male	10	0.00	0.00	0.00	0.00	10.00
Alcazar, Eugene	141666	Mare	10	0.00	0.00	0.00	0.00	10.00
Alcazar, Eugene A.	141517	Male	10	0.00	0.00	0.00	0.00	10.00
Alder, Brenda I.	967569	Female	10	0.00	0.00	0.00	0.00	10.00
Alexander, Joseph J.	901626	Male	10	0.00	0.00	0.00	0.00	10.00
Alger, Phyllis A.	149884	Female	10	0.00	0.00	0.00	0.00	10.00
Allen, Aaron L. JR	992938	Male	10	0.00	0.00	0.00	0.00	10.00
Allen, Andrea	904134	Female	10	0.00	0.00	0.00	0.00	10.00
Allen, Diane B.	901507	Female	10	0.00	0.00	0.00	0.00	10.00
Allen, Donald J.	883223	Male	10	0.00	0.00	0.00	0.00	10.00
Allen, Elizabeth	886019	Female	11	0.00	0.00	0.00	0.00	25.00
Allen, Jeremy S.	879216	Male	10	0.00	0.00	0.00	0.00	10.00
Allen, Judith D.	903040	Female	10	0.00	0.00	0.00	0.00	10.00
Allen, Ruby D.	888116	Female	11	0.00	0.00	0.00	0.00	25.00
Allen, Sandra E.	901631	Female	10	0.00	0.00	0.00	0.00	10.00
Allen, Tammy	901931	Female	10	0.00	0.00	0.00	0.00	35.00
Alired, David A.	888126	Male	11	0.00	0.00	0.00	0.00	25.00
Alnas, Kelly M.	966707	Female	11	0.00	0.00	0.00	0.00	25.00
Alonso, Raymond G.	920153	Male	11	0.00	0.00	0.00	0.00	25.00
Alston, Douglas G.	901639	Mare	10	0.00	0.00	0.00	0.00	10.00
Amiri, Margaret M.	871884	Female	12	0.00	0.00	0.00	0.00	25.00
Amos, Billy B.	965573	Male	10	0.00	0.00	0.00	0.00	10.00
Amos-Brown, Patrick N.	154480	Male	10	0.00	0.00	0.00	0.00	10.00
Andazola, Kathleen E.	900923	Female	10	0.00	0.00	0.00	0.00	10.00
Andresen, Harry A.	971678	Male	10	0.00	0.00	0.00	0.00	10.00
Andrews, Phillip D.	893555	Male	10	0.00	0.00	0.00	0.00	10.00
Arambam, Sean J.	980186	Male	10	0.00	0.00	0.00	0.00	10.00
Araujo, Daniel J.	120700	Male	10	0.00	0.00	0.00	0.00	10.00
Archer, Annie C.	915423	Female	10	0.00	0.00	0.00	0.00	10.00
Arellano, Lisa R.	904050	Female	10	0.00	0.00	0.00	0.00	10.00
Arlas, Kelly M.	132436	Female	10	0.00	0.00	0.00	0.00	10.00
Armenta, Brian A.	903942	Male	10	0.00	0.00	0.00	0.00	35.00
Amett, Janice	903731	Female	10	0.00	0.00	0.00	0.00	10.00



#### FDP402 - Student Fee Collection List

PAD Location: Synergy SIS>Fees - Direct Payment>Reports>List

The FDP402 report creates detailed individual reports of all fees that students currently owe. This report includes the date the fee was incurred, the fee code, fee category, a description of the fee, the fee amount, any payments received, any waived or refunded amounts, and the current balance due.



#### **Report Options:**

Student Info: Select an individual student or group of students based on the Student ID, Gender, Last Name, First Name, Middle Name, or Grade. Example: if grade 12 is selected the report prints an individual report for each student in grade 12.Fee Code: Filter report output to include students with the selected fee code.

Transaction Date: Includes fees for a particular date or date range, (MMDDYY) or click and select the date.

Minimum Balance Amount: Filter report output to dsplay a minimum balance amount owed to be included on the list. If the minimum balance is \$100, then only students who owe more than \$100 will be included in the report.

Scope of Fees to Include: Selects how the fees will be displayed and summarized. The options include:

Total fees for focus organization and focus year (school focused only)

Total fees for focus organization and all years (school focused only)

Total fees for all organizations and focus year (district focused only)

Total fees for all organizations and all years (district focused only)

Comments: Enter a message or description that appears on each student's collection fee list report.

Fee Code: Only includes selected fee codes in the report. Fee codes are defined in the School Fee Codes screen.



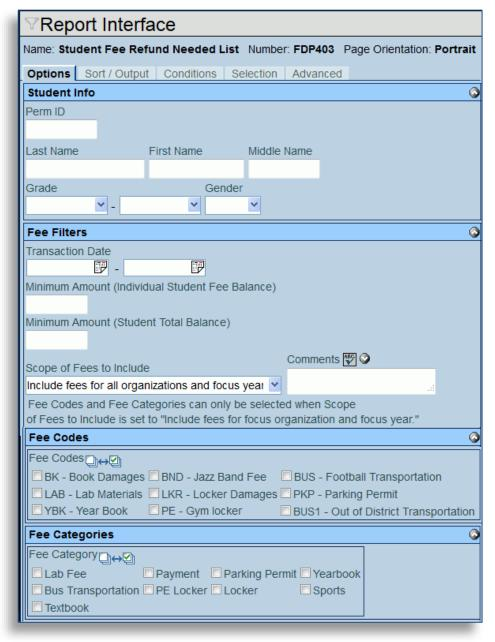
Student Inf	our signist	ı		\$	Hope Hi Student Fee All Orgs.	Collec	tion List				ar: 2013-2 port: FDP40		
Student Nam Abbott		<b>.</b>			Perm ID: 905483		Gender: M	Grade: 12					
Parent Info	rmation												
Parent Nan					Home Address:				Mail Addr	955°			
Aaron,					1955 S Val Vista	Dr				Val Vista Dr			
Maron,	Fillip				Mesa, AZ 85234	Di .				AZ 85234			
Fee Inform	ation												
Date	Code	Catego	ry Description			Course			Fees	Payments	Waived	Refund	Balanc
10/04/2013	PKP	PKP	Parking Permit						\$10.00	\$0.00	\$0.00	\$0.00	\$10.0
Payme	nt Date	Payment	Method	Payment Notes								Amount	
											Sub To	tal:	
							Totals:		\$10.00	\$0.00	\$0.00	\$0.00	\$10.0



#### FDP403 - Student Fee Refund List

PAD Location: Synergy SIS>Fees - Direct Payment>Reports>List

The FDP403 report creates detailed individual reports of all students that are owed refunds for fees. This report includes the date the fee was incurred, the fee code, fee category, a description of the fee, the fee amount, any payments received, any waived or refunded amounts, and the current balance due.



#### **Report Options:**

Student Info: Filter report output to diplay an individual student or group of students based on the Perm ID, Last Name, First Name, Middle Name or Grade. For example, if grade 12 is selected the report prints an individual report for each student in grade 12.

Minimum Refund Amount: Filter report output to diplay the minimum refund owed to be included on the list. If the minimum refund is \$100, then only students who are owed more than \$100 will be included in the report.

Scope of Fees to Include: Selects how the fees will be displayed and summarized. The options include:

> Total fees for focus organization and focus year (school focused only)

Total fees for focus organization and all years (school focused only)

Total fees for all organizations and focus year (district focused only)

Total fees for all organizations and all years (district focused only)

Fee Code: Only includes selected fee codes in the report. Fee codes are defined in the School Fee Codes screen.





## Hope High School Student Fee Refund Needed List

All Refunds for 2013-2014

Year: 2013-2014 Report: FDP403

Student Name Fee Code

Perm ID Description Grade

12

Course ID And Title

Refund Amount

Needed

Hope High School

BK

Abbott, Billy C.

905483

Lost Book: Algebra II

45.00

Hope High School Total

**Grand Total** 

Total

45.00 45.00

45.00

Printed by Admin User at 10/04/2013 3:30 PM

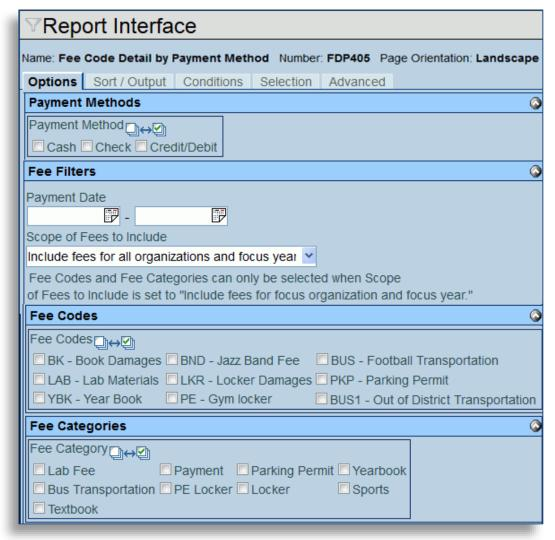
Edupoint School District



#### FDP405 - Fee Code Detail by Payment Method

PAD Location: Synergy SIS>Fees - Direct Payment>Reports>List

The FDP405 report creates a detailed report of all payments made. This report is broken down by payment method and then fee code, and includes the fee was incurred, the fee code, fee category, a description of the fee, the fee amount, any payments received, and any waived or refunded amounts.



#### **Report Options:**

Payment Method: Select the payment types that will be included in the report.

Payment Date:
Filter report to
include payments
for a particular
date or date
range
(MMDDYY) or
click and
select date. If left
blank, the default
date range is the
current school
year.

Scope of Fees to Include: Selects how the fees will be displayed and summarized. The options include:

Total fees for focus organization and focus year (school focused only)

Total fees for focus organization and all years (school focused only)

Total fees for all organizations and focus year (district focused only)

Total fees for all organizations and all years (district focused only)

Fee Code: Only includes selected fee codes in the report. Fee codes are defined in the School Fee Codes screen.





# Hope High School Fee Code Detail by Payment Method From: To: - All Orgs. - All Years

Year: 2013-2014 Report: FDP405

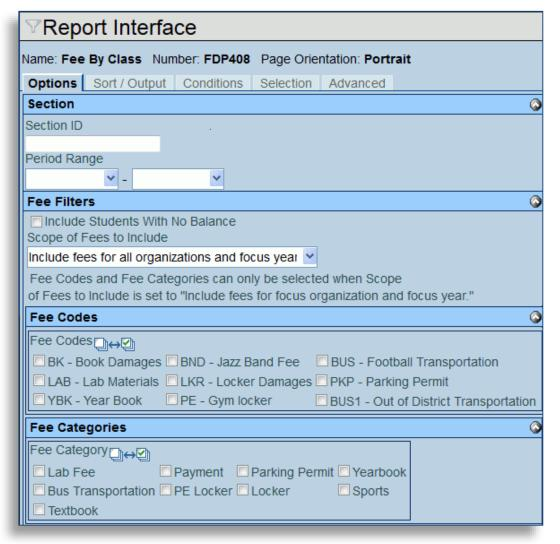
					rai orgo rai re	al S	
Payment Method	Fee Cod	Perm ID	ription Student Name	Trans ID	Payment Note	Payment Date	Payment Amount
Adams Elen	nentary						
Cash	BUS1	Out of Dis	trict Transportation				
		156076	Youvella, Ann L.	6		09/09/2013	550.00
						Fee Totals	550.00
Cash	MUS	Instrumen	t Rental				
		129442	Aaron, lan	2		03/25/2014	25.00
						Fee Totals	25.00
Cash	TRP	Field Trip					
		129442	Aaron, lan	2		03/25/2014	5.00
						Fee Totals	5.00
						Cash Totals	580.00
Check	BND	Jazz Band	I Fee				
		116796	Zamarripa, Jenna A.	4		09/09/2013	950.00
						Fee Totals	950.00
Check	BUS1	Out of Dis	trict Transportation				
		150613	Zamaripa Enrique, Thomas F.	5		09/09/2013	10.00
						Fee Totals	10.00
Check	MUS	Instrumen	t Rental				
		129442	Aaron, lan	1	Check #116	03/25/2014	15.00
						Fee Totals	15.00
rinted by Admir	User at 10/11	/2013 10:38 /	M	Edupo	nt School District		



#### FDP408 - Fee by Class

PAD Location: Synergy SIS>Fees - Direct Payment>Reports>List

The FDP408 report lists the students who have a balance due by section. This report includes section ID & period, course name & title, staff name and room name for the section listed, and then a list of the students with a balance. For each student, it shows the student's name and Perm ID, their grade and gender, and their total fees, total payments and balance due.



#### **Report Options:**

Section ID: Filter report output by Section ID.

Period Range: Filter report output by a specific period or period range.

Include Students
With No Balance:
Filter report output
to include or
exclude students
without a fee
balance.

Scope of Fees to Include: Selects how the fees will be displayed and summarized. The options include:

Total fees for focus organization and focus year (school focused only)

Total fees for focus organization and all years (school focused only)

Total fees for all organizations and focus year (district focused only)

Total fees for all organizations and all years (district focused only)

Fee Code: Only includes selected fee codes in the report. Fee codes are defined in the School Fee Codes screen.





# Hope High School

Year: 2013-2014 Report: FDP408

# Fee By Class

0140	Period 1	MA40		se Title gebra II		Staff Name Aderson, Gordon	Room Name 128
Student Name		Perm ID	Grd	Gen	Balance Due No	tes	
Adams, Billy A.		889314	11	M	\$25.00		
Bowser, Kathryn	J.	920454	10	F	\$10.00		
Cabrera, Daniel	C.	115459	10	M	\$10.00		
Clark, Martha K.		101651	11	F	\$25.00		
Gardner, Adam L		903175	10	M	\$10.00		
Jennings, Jacque	eline E.	123020	10	F	\$10.00		
John, Mildred E.		995845	11	F	\$25.00		
Johnson, Bobby	E.	163912	11	M	\$25.00		
McPeck, Joshua	A.	901999	10	M	\$10.00		
Miller, Steve R.		888061	11	M	\$25.00		
Mortensen, Matt	new K.	901880	10	M	\$10.00		
Nielsen, Robert J	J. JR	981787	10	M	\$10.00		
Rohde, Jack S.		888781	11	M	\$25.00		
Wamboldt, Albert	t R.	903451	10	M	\$10.00		
Ward, Jennifer L.		887407	11	F	\$25.00		
Whipple, France	s E.	901345	10	F	\$10.00		

Printed by Admin User at 10/04/2013 3:38 PM

Edupoint School District

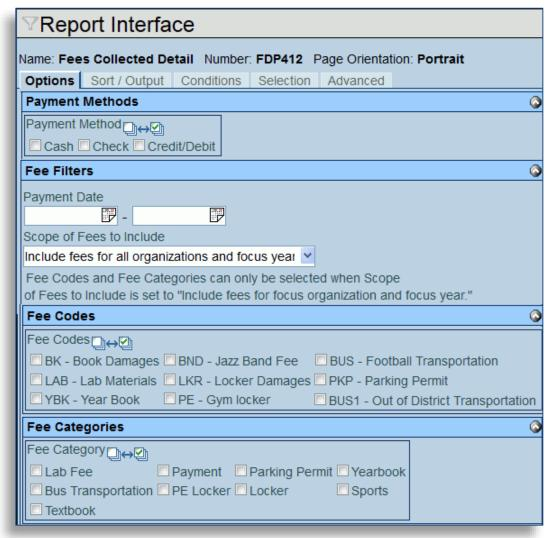
Page 3 of 1279



#### FDP412 - Fees Collected Detail

PAD Location: Synergy SIS>Fees - Direct Payment>Reports>List

The FDP412 report creates a detailed report of fees paid by students for different fee categories. A total of all fees paid is included at the end of the report. This report is for the school in focus, and is broken down by fee code, then by payment method. It includes the fee category, a description of the fee, the fee amount, the student the fee was assigned to and their student ID.



#### **Report Options:**

Payment Method: Select the payment types that will be included in the report.

Payment Date:
Filter report to
include payments
for a particular
date or date
range (MMDDYY)
or click and
select date. If left
blank, the default
date range is the
current school
year.

Scope of Fees to Include: Selects how the fees will be displayed and summarized. The options include:

> Total fees for focus organization and focus year (school focused only)

Total fees for focus organization and all years (school focused only)

Total fees for all organizations and focus year (district focused only)

Total fees for all organizations and all years (district focused only)

Fee Code: Only includes selected fee codes in the report. Fee codes are defined in the School Fee Codes screen.





#### Edupoint School District Fees Collected Detail

From: To: - All Orgs. - All Years

Year: 2013-2014 Report: FDP412

Fee Co	ode Fee Description		FullYear	Fee Category			
	Student Name	Perm ID	Payment Method		Trans ID	Payment Date	Amount
Adams	s Elementary						
BND	Jazz Band Fee		2013-2014	BUS			
	Zamarripa, Jenna A.	116796	Check		4	09/09/2013	950.00
						Total:	950.00
BUS1	Out of District Transp	ortation	2013-2014	BUS			
	Youvella, Ann L.	156076	Cash		6	09/09/2013	550.00
	Zamaripa Enrique, Thomas F.	150613	Check		5	09/09/2013	10.00
						Total:	560.00
MUS	Instrument Rental		2013-2014	TXT			
	Aaron, lan	129442	Check		1	03/25/2014	15.00
	Aaron, Ian	129442	Cash		2	03/25/2014	25.00
						Total:	40.00
TRP	Field Trip		2013-2014	BUS			
	Aaron, lan	129442	Cash		2	03/25/2014	5.00
						Total:	5.00

Printed by Admin User at 10/04/2013 4:17 PM

Edupoint School District

Page 1 of 2

1,555.00

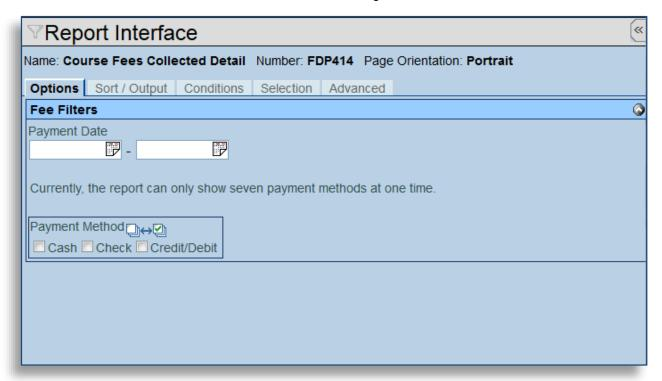
Adams Elementary Total:



#### FDP414 - Course Fees Collected Detail

PAD Location: Synergy SIS>Fees - Direct Payment>Reports>List

The FDP414 report creates a detailed report of course fees paid. A total of all fees paid is included at the end of the report. This report is for the school or district in focus, and is broken down by department and payment method. It includes the course, the student the fee was assigned to, and their student ID.



#### **Report Options:**

Payment Date: Filter report to include payments for a particular date or date range (MMDDYY) or click and select date. If left blank, the default date range is the current school year.

Payment Method: Select the payment types that will be included in the report.

**NOTE:** The FEE414 report can only accommodate seven payment methods headings across the report. If no payment method filters are selected, only the first seven payment methods will show on the report.



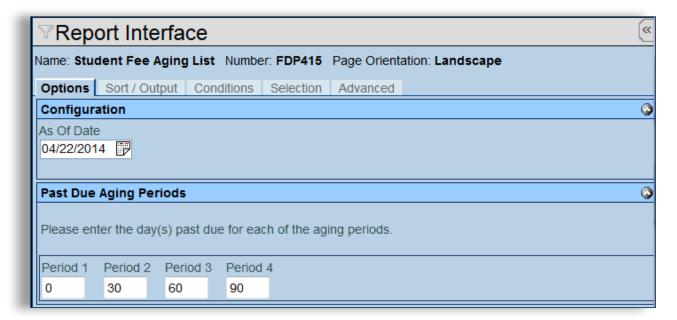
School District			Course Fee:	High School s Collected Detail om: To:	Year: 2013-2014 Report: FDP414
		Cash	Check	Credit/Debit	
Hope High School					
Department	FS - Family and Consumer S	ciences			
Course Title	FS41 - Culinary Arts 1				
Werner, Jason M.	891204		15.00		
Wilbur, Stephen R.	889452		15.00		
Willhelm, Andrew M.	902994	15.00			
Winn, Joan E.	903695	15.00			
Wolf Black, Juan C.	904967			15.00	
Woodbury, Kenneth 8	B. 874256		15.00		
	Course Totals:	30.00	45.00	15.00	



#### FDP415 – Student Fee Aging List

PAD Location: Synergy SIS>Fees - Direct Payment>Reports>List

The FDP415 report creates a detailed report of fees that are past due, divided by the period that the fee is overdue. The report includes the student, their school, and the overdue amount.. This report is broken down by fee code. The students who have overdue fees are listed alphabetically under the fee code. Overdue amounts and totals are listed at the end of every fee code list and grand totals are listed on the last page of the report.



#### **Report Options:**

As of Date: Date of report. This includes fees up to a date entered, (MMDDYY) or click and select date. The default date is the current school year.

Past Due Aging Periods: Filter report to print the amount of days past due to be included on list.





# Hope High School Student Fee Aging List As Of Date: 10/4/2013

Year: 2013-2014 Report: FDP415

LAB Lab Mat	erials								
			Transaction			— Pasti	Due ——		
lame	Perm ID	Course	Date	Fee Amount	0 Days	30 Days	60 Days	90 Days	Total Due
Adair, Timothy S.	888621		10/04/2013	25.00	25.00				25.00
Adams, Billy A.	889314		10/04/2013	25.00	25.00				25.00
Adams, Sean B.	877340	FS41 - Culinary Arts 1	10/04/2013	15.00	15.00				15.00
Allen, Elizabeth	888019		10/04/2013	25.00	25.00				25.00
Allen, Ruby D.	888116		10/04/2013	25.00	25.00				25.00
Allen, Tammy	901931		10/04/2013	25.00	25.00				25.00
Allred, David A.	888126		10/04/2013	25.00	25.00				25.00
Alnas, Kelly M.	966707		10/04/2013	25.00	25.00				25.00
Alonso, Raymond G.	920153		10/04/2013	25.00	25.00				25.00
Amiri, Margaret M.	871884		10/04/2013	25.00	25.00				25.00
Anderson, Marie	886734	FS41 - Culinary Arts 1	10/04/2013	15.00	15.00				15.00
Arellano, Lisa R.	904050	FS41 - Culinary Arts 1	10/04/2013	15.00	15.00				15.00
Armenta, Brian A.	903942		10/04/2013	25.00	25.00				25.00
Arnow, Wayne M.	873840	FS41 - Culinary Arts 1	10/04/2013	15.00	15.00				15.00
Ashoor, Carl S.	873507		10/04/2013	25.00	25.00				25.00
Baker, Michael I.	972425		10/04/2013	25.00	25.00				25.00

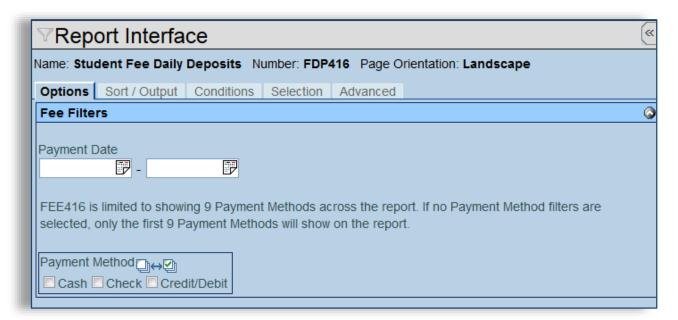


## FDP416 - Student Fee Daily Deposit

PAD Location: Synergy SIS>Fees - Direct Payment>Reports>List

The FDP416 report lists the totals for all payment types that have been received on an individual day. This report is broken down by payment type and date. If a date range is selected, all the dates are totaled as well.

**NOTE:** The FDP416 report can only accommodate nine payment methods headings across the report. If no payment method filters are selected, only the first nine payment methods will show on the report.



#### **Report Options:**

Payment Date: Filter report to include payments for a particular date or date range (MMDDYY) or click and select date. If left blank, the default date range is the current school year.

Payment Method: Select the payment types that will be included in the report.





## Hope High School Student Fee Daily Deposits

Date Range: To:

Year: 2013-2014 Report: FDP416

Hope High School				
Date	Cash	Check	Credit/Debit	Total
10/03/2013	5.00	88.00	80.00	173.00
10/04/2013	75.00	105.00	25.00	205.00
Totals:	80.00	193.00	105.00	378.00
Grand Totals:	80.00	193.00	105.00	378.00

Printed by Admin User at 10/04/2013 4:56 PM

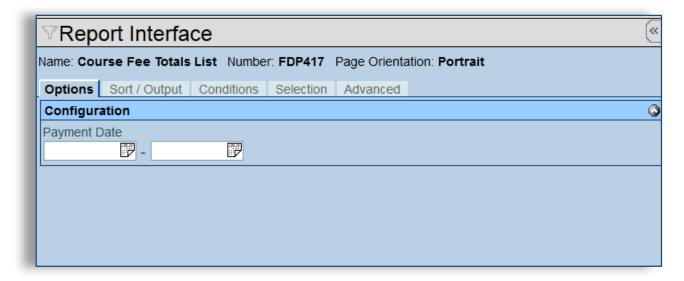
Edupoint School District



#### FDP417 - Course Fee Totals List

PAD Location: Synergy SIS>Fees - Direct Payment>Reports>List

The FDP417 report creates a detailed report of fees for each course. The Fees are divided alphabetically by department and then by course. The report includes the total fees assessed for the course, the total amount of fees waived, the payment totals, the total amount of fees refunded, and the total current balance for the course. There is also a grand total of all these amounts on the last page of the report.



#### **Report Options:**

Payment Date: Filter report to include payments for a particular date or date range (MMDDYY) or click and select date. If left blank, the default date range is the current school year.





#### Hope High School Course Fee Totals List

Year: 2013-2014 Report: FDP417

#### Hope High School

Department: FS								
Course		Fee Amount	Waivers	Net	Payments	Refunds	Net Payments	Balance
FS41 - Culinary Arts 1		2010.00	0.00	2010.00	135.00	0.00	135.00	1875.00
FS42 - Culinary Arts 2		600.00	0.00	600.00	30.00	0.00	30.00	570.00
	Totals:	2610.00	0.00	2610.00	165.00	0.00	165.00	2445.00
	Grand Totals:	2610.00	0.00	2610.00	165.00	0.00	165.00	2445.00

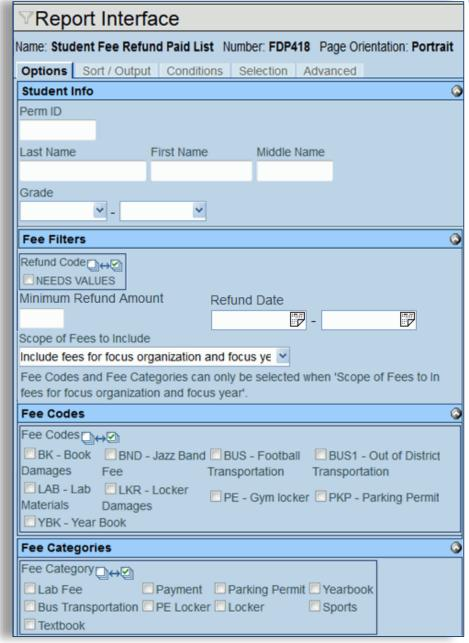
Printed by Admin User at 10/11/2013 10:46 AM

Edupoint School District



#### FDP418 - Student Fee Refund Paid List

The FDP418 report creates detailed individual reports of all fees that have been refunded to students. This report includes the student to whom the refund was issued, date the fee was refunded, the fee code, fee category, a description of the fee, the refund amount, the refund code, reason, and the grand total of refund issued.



#### **Report Options:**

Student Info: Select an individual student or group of students based on the Student ID, Gender, Last Name, First Name, Middle Name, or Grade. Example: if grade 12 is selected the report prints an individual report for each student in grade 12.

Refund Code: Only includes selected refund codes in the report.

Minimum Balance Amount: The minimum amount refunded to be included on the list. If the minimum balance is \$100, then only students who were refunded more than \$100 will be included in the report.

Refund Date: Includes refunds for a particular date or date range. If left blank, the default date range is the current school year.

Scope of Fees to Include: Selects how the fees will be displayed and summarized. The options include:

Total fees for focus organization and focus year (school focused only)

Total fees for focus organization and all years (school focused only)

Total fees for all organizations and focus year (district focused only)

Total fees for all organizations and all years (district focused only)

Fee Code: Only includes selected fee codes in the report. Fee codes are defined in the School Fee Codes screen.

Fee Category: Only includes selected fee categories in the report. Fee categories are defined in the Fee Category Lookup Table.





# Hope High School Student Fee Refund Paid List All Orgs. - All Years

Year: 2013-2014 Report: FDP418

Refund

Student Name	Perm ID	Grade	Fee Code	Description	Refund ID	Date	Refund Code	Amount
Abbott, Billy C.	905483	12	BK	Lost Book: Algebra II		10/03/2013	NEEDS VALUES	\$35.00
Grand Total								\$35.00

Printed by Admin User at 10/11/2013 10:50 AM

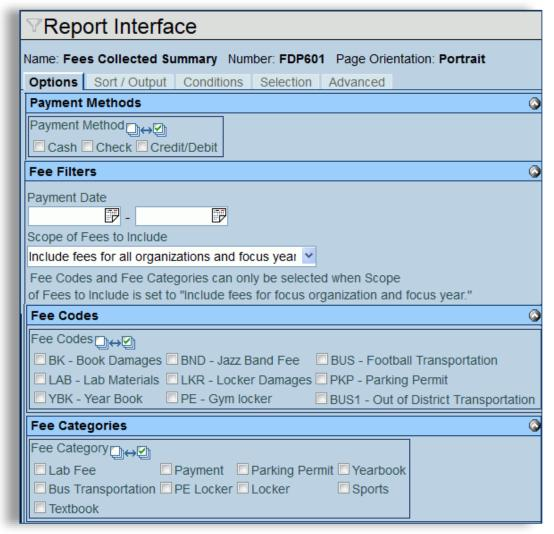
Edupoint School District



#### FDP601 - Fees Collected Summary

PAD Location: Synergy SIS>Fees - Direct Payment>Reports>Summary

The FDP601 report creates a report of total fees paid by fee code. A total of all fees paid is included at the end of the report. This report is for the school in focus. If the focus is on the district, the report includes all school in the district.



#### **Report Options:**

Payment Date:
Filter report to
include payments
for a particular
date or date range
(MMDDYY) or
click and select
date. If left blank,
the default date
range is the
current school
year.

Payment Method: Select the payment types that will be included in the report.

Scope of Fees to Include: Selects how the fees will be displayed and summarized. The options include:

Total fees for focus organization and focus year (school focused only)

Total fees for focus organization and all years (school focused only)

Total fees for all organizations and focus year (district focused only)

Total fees for all organizations and all years (district focused only)

Fee Code: Only includes selected fee codes in the report. Fee codes are defined in the School Fee Codes screen.

Fee Category: Only includes selected fee categories in the report. Fee categories are defined in the Fee Category Lookup Table.



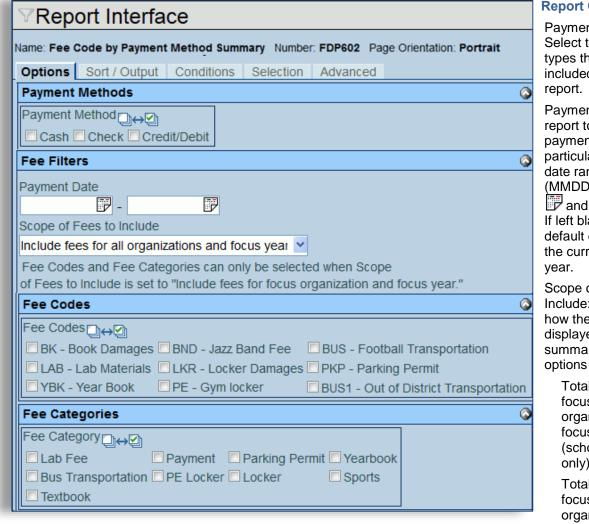
Scher Benns			r: 2013-2014 ort: FDP601		
Organization Name Fee Code	Fee Description	FullYear	Fee Category		Amount
	-				
Adams Elementary					
BND	Jazz Band Fee	2013-2014	BUS		950.00
BUS1	Out of District Transportation	2013-2014	BUS		560.00
MUS	Instrument Rental	2013-2014	TXT		40.00
TRP	Field Trip	2013-2014	BUS		5.00
				Total:	1,555.00
Hope High School					
BK	Book Damages	2013-2014	TXT		85.00
LAB	Lab Materials	2013-2014	LAB		145.00
LKR	Locker Damages	2013-2014	LKR		18.00
PE	Gym locker	2013-2014	GYM		60.00
YBK	Year Book	2013-2014	YBK		70.00
				Total:	378.00
				Grand Total:	1,933.00
	10/07/2013 12:48 PM	Edupoint Sd			Page 1 o



#### FDP602 - Fee Code by Payment Method

PAD Location: Synergy SIS>Fees - Direct Payment>Reports>Summary

The FDP602 report creates a report of all payments made. This report is broken down by payment method.



#### **Report Options:**

Payment Method: Select the payment types that will be included in the report

Payment Date: Filter report to include payments for a particular date or date range (MMDDYY) or click and select date. If left blank, the default date range is the current school year

Scope of Fees to Include: Selects how the fees will be displayed and summarized. The options include:

> Total fees for focus organization and focus year (school focused only)

Total fees for focus organization and all years (school focused only)

Total fees for all organizations and focus year (district focused only)

Total fees for all organizations and all years (district focused only)

Fee Code: Only includes selected fee codes in the report. Fee codes are defined in the School Fee Codes screen.

Fee Category: Only includes selected fee categories in the report. Fee categories are defined in the Fee Category Lookup Table.

.





#### Hope High School Year: 2013-2014 Fee Code by Payment Method Summary Report: FDP602

From: To: - All Orgs. - All Years


#### Organization Name

Payment Method		Payment Amount	Count
Adams Elementary			
Cash		580.00	3
Check		975.00	3
	Total	1,555.00	6
Hope High School			
Cash		80.00	6
Check		193.00	10
Credit/Debit		105.00	3
	Total	378.00	19
	Grand Total	1,933.00	25

Printed by Admin User at 10/07/2013 12:53 PM

Edupoint School District







#### **Fees Standard Module**

This section provides Fees module sample reports. The sample reports shown on the following pages include:

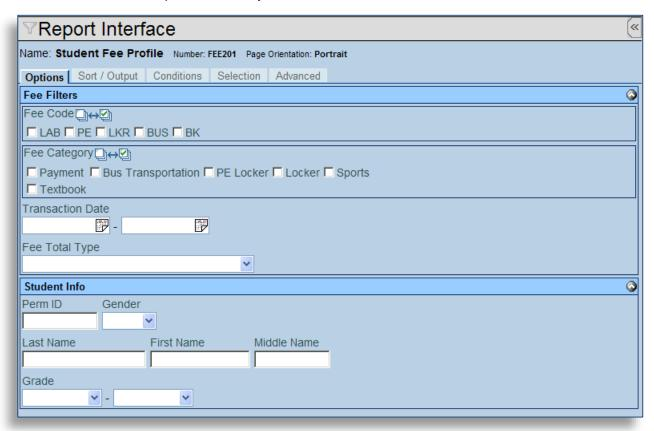
REPORT ID	DESCRIPTION
FEE201	Student Fee Profile
FEE401	Student Fee List
FEE402	Student Fee Collection List



#### FEE201 - Student Fee Profile

PAD Location: Synergy SIS>Fees>Reports>Individual

The FEE201 report prints details of a student fees that include the list of fees with their charge, amount paid and balance due. This report is utilized by school administrative staff, and bookstore staff.



#### **Report Options:**

Fee Code: Filter report output to include students with the selected fee code.

Fee Category: Filter report output to include students with the selected fee category.

Transaction Date: Filter report output to include students with fee transactions on the selected date or range of dates.

Fee Total Type: Option to filter report output by focus year and organization.

Perm ID: Filter report output to include just the specified student attached to the permanent ID.

Gender: Filter report output to include just the selected gender group.

Last Name: Filter report output to include just the students with the specified last name.

First Name: Filter report output to include just he students with the specified first name.

Middle Name: Filter report output to include just the students with the specified middle name.

Grade: Filter report output to include just the selected grade or grade range.





#### Hope High School Student Fee Profile

Fees for Hope High School - 2011-2012

Year: 2011-2012 Report: FEE201

Abbott	, Billy C.		100	em ID: 905483	Gender:	Grade:	
Date	Fee Code	Description	Note	Payments	Fees	Balance	Cat
11/15/2011	CBK	Book Damages		\$5.00		(\$5.00)	PAY
01/12/2012	СВК	Lost Book: Algebra II			\$45.00	\$40.00	TXT
03/01/2012	CBK	Book Damage: Invisible Man - spilled drink			\$15.00	\$55.00	TXT
03/08/2012	CBK	Damage	Fee: AFTR - After School Program	b		\$55.00	TXT
03/08/2012	CBK	torn	Fee: Test - TestBall		\$5.00	\$60.00	TXT
03/30/2012	LAB	Lab Materials			\$35.00	\$95.00	TXT
03/30/2012	LAB	Lab Materials			\$12,00	\$107.00	TXT
05/01/2012	BUS	Fleidtrip Transportation			\$10.00	\$117.00	BUS
05/04/2012	BDL	Band Locker			\$10.00	\$127.00	SPT
05/04/2012	BDU	Band Uniform			\$25.00	\$152.00	SPT
05/04/2012	BDI	Band Instrument Rental			\$50.00	\$202.00	SPT
05/09/2012	BUS	Sports Transportation			\$25.00	\$227.00	SPT
05/15/2012	BDU	Band Uniform			\$25.00	\$252.00	SPT
05/16/2012	FTG	Field Trip - Senior Graduation			\$10.00	\$262.00	SCH
05/17/2012	LKR	School Locker			\$15.00	\$277.00	ENF
05/17/2012	CMP	Student Assigned Computer (netbook)			\$150.00	\$427.00	SCH

Totals:

\$5.00

\$432.00

\$427.00

Printed by Admin User at 05/18/2012 10:56 AM

Deposit

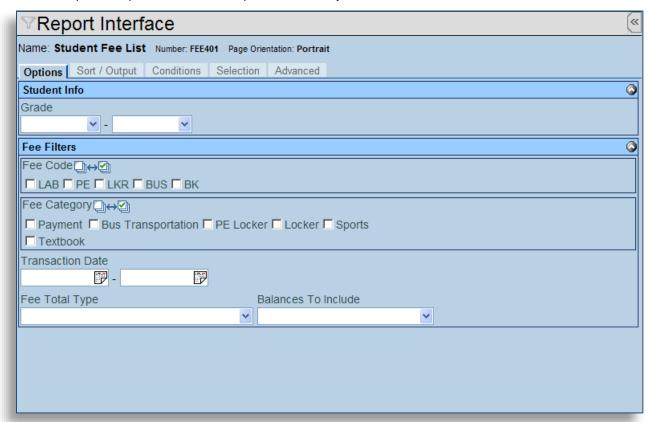
Edupoint School District



#### FEE401 - Student Fee List

PAD Location: Synergy SIS>Fees>Reports>List

The FEE401 report lists students who have a fee record. The user may select fee code and fee category to filter the report for specific fees. This report is utilized by school administrative staff and bookstore staff.



#### **Report Options:**

Grade: Filter report output to include just the selected grade or grade range.

Fee Code: Filter report output to include students with the selected fee code.

Fee Category: Filter report output to include students with the selected fee category.

Transaction Date: Filter report output to include students with fee transactions on the selected data or range of dates.

Fee total Type: Option to filter report output by focus year and organization.

Balances To Include: Option to filter between all balances and non-zero balances.





## Adams Elementary Student Fee List

Year: 2010-2011 Report: FEE401

Student Name	Perm ID	Gender	Grade	Total Fees	Total Payments	Balance
Aaron, lan	129442	Male	04	\$60.00	\$40.00	\$20.00
Aaron, Theresa	126855	Female	01	\$10.00	\$0.00	\$10.00
Abdulbari, Kathy A.	135578	Female	02	\$10.00	\$0.00	\$10.00
Acosta, John	170135	Male	PS	\$50.00	\$0.00	\$50.00
(Acosta, Teresa B.)	144281	Female	02	\$10.00	\$0.00	\$10.00
(Acosta Mendivil, Lisa)	129443	Female	02	\$40.00	\$0.00	\$40.00
Cabrera Ramos, Marilyn K.	163683	Female	K	\$40.00	\$0.00	\$40.00
Daggett, Jose D.	132508	Male	03	\$20.00	\$0.00	\$20.00
Jack, Chris E.	135183	Male	01	\$10.00	\$0.00	\$10.00
Walker, Jean C.	150747	Female	03	\$20.00	\$0.00	\$20.00

Printed by Admin User at 06/06/2011 1:26 PM

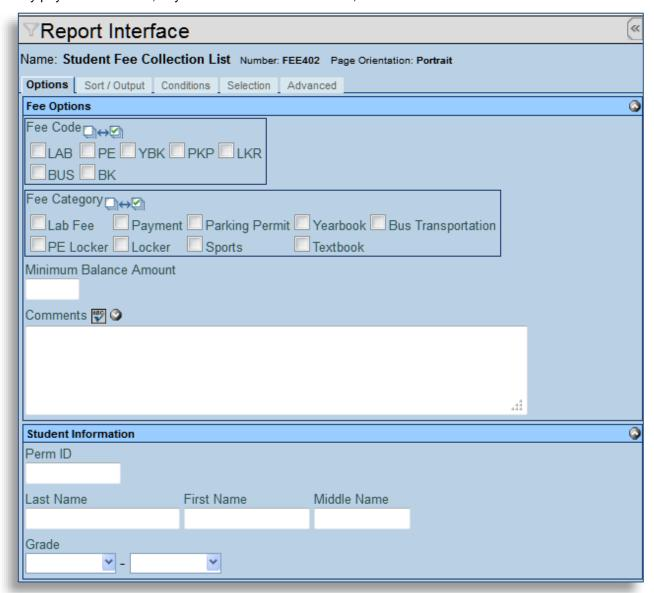
Edupoint School District



#### FEE402 - Student Fee Collection List

PAD Location: Synergy SIS>Fees>Reports>List

The FEE402 report creates detailed individual reports of all fees that students currently owe. This report includes the date the fee was incurred, the fee code, fee category, a description of the fee, the fee amount, any payments received, any waived or refunded amounts, and the current balance due.



#### **Report Options:**

Fee Code: Filter report output to include students with the selected fee code.

Fee Category: Filter report output to include students with the selected fee category.

Minimum Balance Amount: Filter report output to dsplay a minimum balance amount owed to be included on the list. If the minimum balance is \$100, then only students who owe more than \$100 will be included in the report.

Comments: Enter a message or description that appears on each student's collection fee list report.

Student Information: Select an individual student or group of students based on the Perm ID, Last Name, First Name, Middle Name or Grade. For example, if grade 12 is selected the report prints an individual report for each student in grade 12.





#### Hope High School Student Fee Collection List

All fees for 2011-2012

Year: 2011-2012 Report: FEE402

Student Information

 Student Name:
 Perm ID:
 Gender:
 Grade:

 Abernathy, Bruce V.
 879138
 M
 12

Parent Information							
Home Address:	Mail Address:						


Fee Information

Date	Fee Code	Description	Category Course	Fees	Payments	Walved	Refund	ed Balance
04/03/2012	СВК	Book Damages	TXT	\$15.00	\$0.00			\$15.00
04/03/2012	Payment		PaySchools Payment Damages	Book	\$15.00			
337			Sub Total	\$15.00	\$0.00			\$15.00
04/04/2012	CBK	Damage	TXT	\$15.00	\$0.00			\$15.00
			Sub Total					
05/14/2012	FTG	Fleid Trip - Senior Graduation	SCH	\$10.00	\$0.00			\$10.00
(3)		100	Sub Total					
05/15/2012	LAB	Lab Materiais	CRS	\$35.00	\$0.00	\$35.00		\$0.00
× 11			Sub Total					
05/16/2012	FTG	Fee Payment	PAY		\$0.00			\$0.00
			Sub Total					
05/17/2012	CMP	Student Assigned Computer (netbook) Deposit	SCH	\$150.00	\$0.00			\$150.00
XV		-77	Sub Total					
05/17/2012	LKR	School Locker	ENR	\$15.00	\$0.00			\$15.00
13		75-45-6-4-6-6-6	Sub Total					****
			Totals:	\$240.00	\$0.00	\$35.00	\$0.00	\$205.00

Printed by Admin User at 05/17/2012 12:42 PM

Edupoint School District







#### **Grade Book Module**

This section provides Grade Book module sample reports. The sample reports shown on the following pages include:

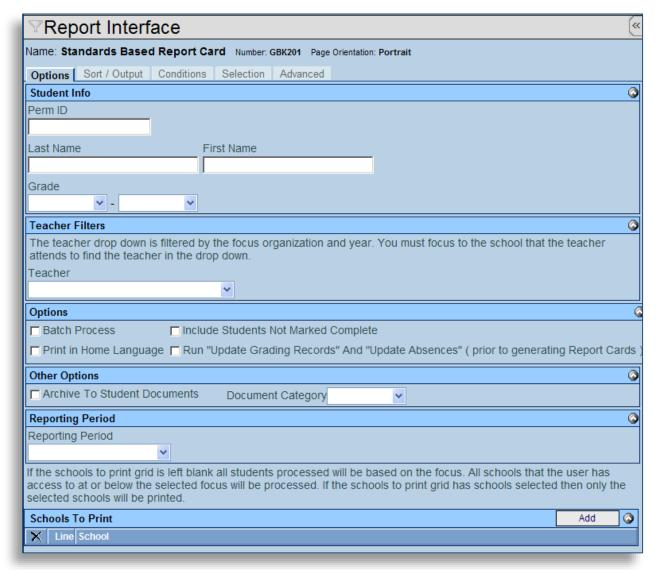
REPORT ID	DESCRIPTION					
GBK201	Standards Based Report Card					
GBK401	Teacher Grade Book Activity					
GBK601	Standards Based Missing Report Card					
GBK602	Missing Marks and Comments Report					
GBK603	Student Recognition Report					
GBK604	Detailed Missing Mark Report					
GBK623	Grade Reporting Highlights					
GBK626	Mark Verification By Teacher					
GBK628	Mark Exception Report					
GBK631	Mark Distribution By Subject					
GBK632	Mark Distribution By Ethnicity					
GBK633	Mark Distribution By Gender					
GBK634	Mark Distribution By Score Type					
GBK635	Comment Summary Report					
GBK638	Comment Analysis Report					
REPORTS AV	AILABLE WITHIN GRADE BOOK:					
	ssing the Grade Book Report Interface					
	Book Report Options					
	Detailed Progress Report					
	Summary Progress Report					
	Summary Progress Report by Report Card Area					
	Detailed Progress Report by Subject					
	Print Grade Book					
	Blank Grade Book					
	Assignment Detail Report					
	Student Missing Assignments Report					
	Missing Assignments Summary Report					
	Class Summary Report					



#### **GBK201 – Standards Based Report Card**

PAD Location: Synergy SIS>Grade Book>Reports>Individual

The GBK201 prints the Standards Based Report Card generated in Grade Book.



#### **Report Options:**

Student Info: Filter for specific student using Perm ID or Last and First Name. Filter for specific grade range.

Teacher Filters: Filter for specific teacher.

Options: Check appropriate options. Run "Update Grading Records" And "Update Absences" (prior to generating Report Cards): Runs Synergy SIS processes required to populate attendance on report cards prior to generating report output.

Other Options: Check Archive to Student Documents to archive report to Student>Documents tab, in selected Document Category. NOTE: This option displays when Batch Process is deselected.

Reporting Period: Select to include the specified grading period, only.



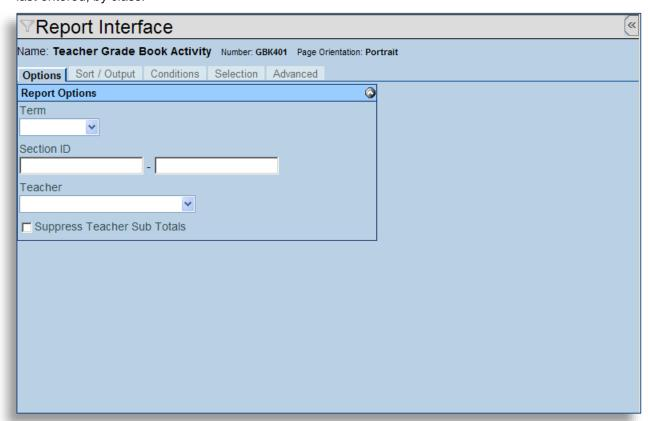
The GBK201 Standards Based Report Card report output displays students' Standards Based Report Cards, which vary by school district.



#### **GBK401 – Teacher Grade Book Activity**

PAD Location: Synergy SIS>Grade Book>Reports

The GBK401 Teacher Grade Book Activity report prints Grade Book usage in each class, by teacher. This report includes the total assignment count, as well as the dates of the last assignment created and scores last entered, by class.



#### **Report Options:**

Term: Filter report output to include selected term.

Section ID range: The report output may be limited to show only a selected Section ID range.

Teacher: Filter report output to include only classes for the selected teacher.

Suppress Teacher Sub Totals: Filter report to not show total assignment count by teacher.





### Hope High School Teacher Grade Book Activity

As of: 06/06/2011

Year: 2010-2011 Report: GBK401

					Assignment —— Last Activ							
Staff Name	Per	Term	Section ID	Course	Count	Assignments	Scores Entered					
Aderson, Gordon	1	S1	0140	MA40 - Algebra II	5	09/21/2010	09/11/2009					
	1	S2	1140	MA402 - Algebra II	5	09/20/2010	09/11/2009					
	1	YR	1_021_SA99	SA99 - Student Aid	0							
	2	S1	0240	MA40 - Algebra II	5	09/21/2010	09/11/2009					
	2	S2	1240	MA402 - Algebra II	5	09/17/2010	09/11/2009					
	3	S1	0340	MA51W - Ap Calc Bc	6	04/22/2011	09/11/2009					
	3	S2	1340	MA51W2 - Ap Calculus Bc	5	09/20/2010	09/11/2009					
	3	YR	3_021_SA99	SA99 - Student Aid	0							
	4	S1	0440	MA40 - Algebra II	5	09/18/2010	09/11/2009					
	4	S2	1424	AG31 - Animal Science	0							
	4	S2	1440	MA402 - Algebra II	5	09/21/2010	09/11/2009					
	5	S1	0540	MA40 - Algebra II	5	09/16/2010	09/11/2009					
	5	S2	1540	MA402 - Algebra II	5	09/21/2010	09/11/2009					
					Total: 51							
Arthur A., Andrea	1	S1	0179	PP01X - Mathematics	5	09/21/2010	09/11/2009					
	1	S2	1179	PP01X - Mathematics	5	09/16/2010	09/11/2009					
	2	S1	0279	PP03 - Rdg & Writing	5	09/19/2010	09/11/2009					
	2	S2	1279	PP032 - Ess Reading/wri	5	09/17/2010	09/11/2009					
	3	S1	0379	PP09 - Ind Instr	5	09/21/2010	09/11/2009					
	3	S2	1379	PP04 - Personal Mgt	5	09/17/2010	09/11/2009					
	4	S2	0973	PP09 - Ind Instr	5	09/21/2010	09/11/2009					
	5	S1	0579	PP01 - Basic Math	5	09/19/2010	09/11/2009					
	5	S2	1579	PP012 - Mathematics	5	09/19/2010	09/11/2009					
	6	S1	0679	PP09 - Ind Instr	5	09/18/2010	09/11/2009					
	6	S2	1679	PP092 - Ind Instr	5	09/21/2010	09/11/2009					
	6	YR	6_035_SA99	SA99 - Student Aid	0							
					Total: 55							

Printed by Admin User at 06/06/2011 3:16 PM

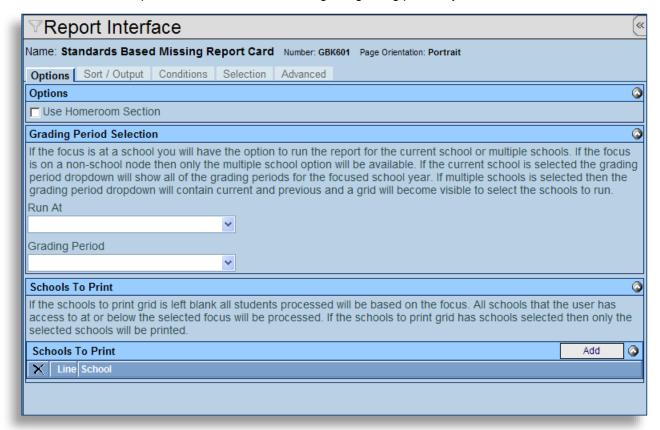
Edupoint School District



#### **GBK601 - Standards Based Missing Report Card**

PAD Location: Synergy SIS>Grade Book>Reports

The GBK601 Standards Based Missing Report Card report prints a list of students missing a completed Standards Based Report Card in Grade Book for a given grading period by school or district.



#### **Report Options:**

Run At: Filter report output to include students from the focus school or multiple schools. Multiple schools can be added in the Schools to Print Grid.

Grading Period: The report output may be limited to show only a certain grading period.

Schools to Print: Filter report output to include students missing Standards Based Report Cards from selected school(s). The Schools to Print grid only appears if "Multiple Schools" is selected in the Run At table.





### Adams Elementary Year: 2010-2011 Standards Based Missing Report Card Report: GBK601

Class: Berriz, C Kind Pm(1)
Teacher: Berriz, Cynthia
Grade Period: Third Quarter

SIS Number	Student	Grade	Report Card Template
drop 126855	Aaron, Theresa	01	1st Grade
140190	Gutierrez Galvez, Douglas Andre	01	1st Grade
147426	Guzman, Gary Armando	01	1st Grade
143646	Haro, Diana	01	1st Grade
156024	Haynes, Melissa Coolisha Mari	01	1st Grade
120777	Herrera, Eugene	01	1st Grade
153122	Hines, Terry Traemon	01	1st Grade
140703	Hinton, Joshua Kishon	01	1st Grade
152569	Hinton, Ronald Arshon	01	1st Grade
144179	Holguin, Chris	01	1st Grade
152915	Howell, Julia Elizabeth	01	1st Grade
127215	Hudson, Aaron L	01	1st Grade
135183	Jack, Chris E	01	1st Grade
147405	Kashoya, Daniel Aimery	01	1st Grade
147088	Lewis, Tina Theresa Dede	01	1st Grade
152205	Lopez Ayala, Walter David	01	1st Grade
148368	Rabinowitz, Rose Allison	01	1st Grade
157640	Ramos, Heather Mya	01	1st Grade
151243	Ruiz, Diana Rose	01	1st Grade
150478	Sabin, Heather Rachael	01	1st Grade
143400	Saldana, Thomas Jimenez	01	1st Grade
144233	Saldivar, Joshua	01	1st Grade
127352	Sanchez, Jerry Bobadilla	01	1st Grade
130832	Sanchez, Ronald Ghally	01	1st Grade
131034	Sandoval, Carol Del Carmen	01	1st Grade
144609	144609 Seamster, Rebecca Lyn		1st Grade

Printed by Admin User at 06/06/2011 3:20 PM

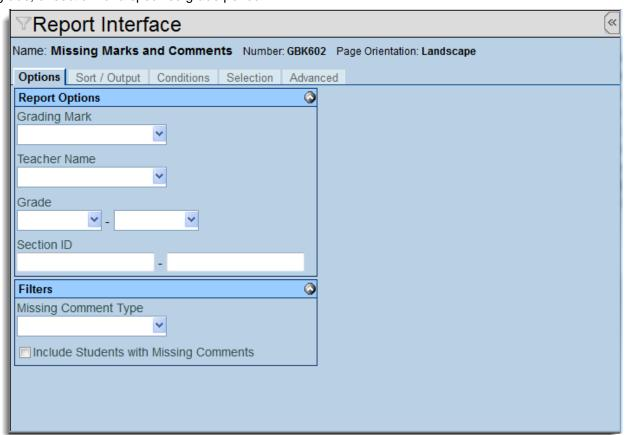
Edupoint School District



#### **GBK602 – Missing Marks and Comments Report**

PAD Location: Synergy SIS > Grade Book > Reports

The GBK602 Missing Marks and Comments Report lists all the missing assignments from students by teacher, grade, or section for a specified grade period.



#### **Report Options:**

Grading Mark: The report output is limited by grade period. A grade period must be selected.

Teacher Name: The report output may be limited to show only a certain teacher's classes.

Grade: The report output may be limited to include specified grade(s).

Section ID: The report output may be limited to show only a selected Section ID range.

Missing Comment Type: Filter the output by either All Comments or Automatic Comments Only.





## Adams Elementary Missing Marks and Comments Qtr 1

Year: 2011-2012 Report: GBK602

Section ID Period		Course ID	Course Title	Teacher Name		Room			
0547	1	0500	5th Grade			Garski, Melissa	0047		
Student Name		SI	S Number	Grade	Gender	Report Card Name	Missing Marks	Total Comment Count	
Burgess, Bruce		10	1133	Grade 01	м	1st Grade - ELD	38	0	
Gantt, Alice		99	3473	Grade 01	F	1st Grade - ELD	38	0	
Lafnear, Philip		96	4882	Grade 01	M	1st Grade - ELD	38	0	

Printed by Admin User at 06/27/2011 3:44 PM

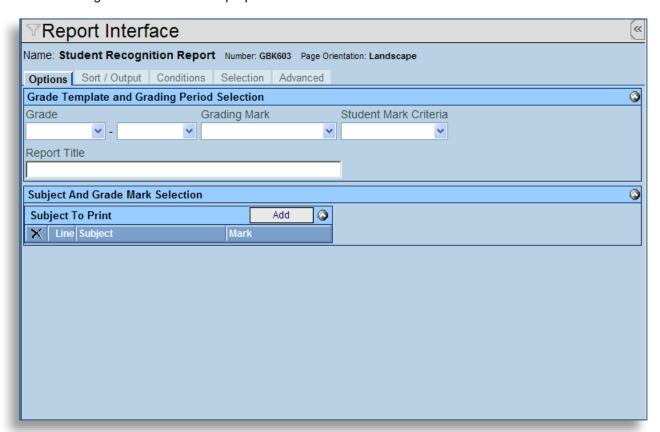
Edupoint School District



#### **GBK603 - Student Recognition Report**

PAD Location: Synergy SIS>Grade Book>Reports

The GBK603 report displays a list of students who meet specified report card mark criteria, by section. This report can be assigned a user-defined title at runtime, allowing the end user to generate lists of students for various recognition or remediation purposes.



#### **Report Options:**

Grade: Filter report output to include specified grade(s).

Grading Mark: Filter report output to include specified grading mark.

Student Mark Criteria: Options include May Meet Any or Must Meet All. Criteria apply to selected Subjects to Print in the "Subject and Grade Mark Selection" grid.

Report Title: Overrides Report Title to specified text.

Subjects to Print: Output will include student results matching specified subject/mark using the Student Mark Criteria selection.





### Adams Elementary Student Recognition Report

3rd Trimester Accelerated Readers Year: 2010-2011 Report: GBK603

Section ID	Period	Course ID	Course Title	Teacher Name	Room
0547	1	0500	5th Grade	Garski, Melissa	0047

Student Name	Student ID	Grade	Gender	Teacher Name	
Burgess, Bruce	101133	Grade 05	М	Garski, Melissa	
Gantt, Alice	993473	Grade 05	F	Garski, Melissa	
Lafnear, Philip	964882	Grade 05	М	Garski, Melissa	

Total number of students: 3

Printed by Admin User at 06/27/2011 3:44 PM

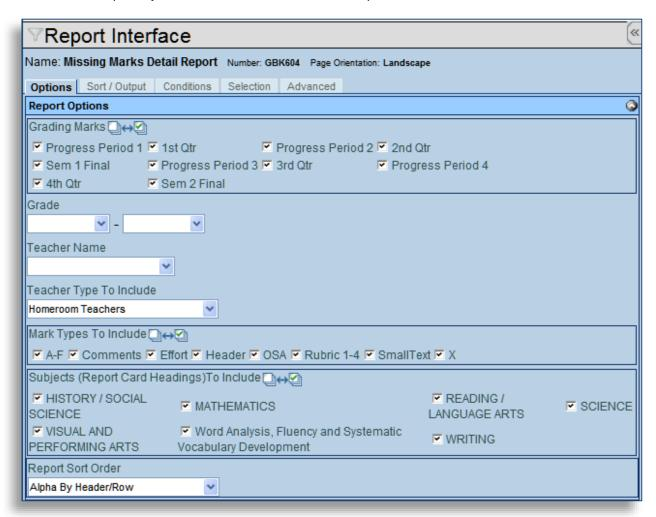
Edupoint School District



#### **GBK604 - Detailed Missing Mark Report**

PAD Location: Synergy SIS>Grade Book>Reports

The GBK604 Missing Mark Report provides a list of all missing marks and summary totals by student. Totals of the overall report, by Teacher and Grade Level are also provided.



#### **Report Options:**

Grading Marks: Select the Grading Mark periods to include in the report.

Grade: Select a single grade or range of grades to include in the report. If no selection is made, all grades are included.

Teacher Name: Select a specific teacher to include from a list of all available teachers. If no selection is made, all teachers are included.

Teacher Types To Include: Select the teacher types to include in the report. The list of Teacher Types includes Homeroom Teachers and Specialist/Delegated Teachers. If no selection is made, all teacher types are included.

Mark Types To Include: Select one or more score types to include in the report.

Subjects (Report Card Headings) To Include: Select one or more subjects to include in the report.

Report Sort Order: Select how the report is sorted and displayed.





#### Hope High School Missing Marks Detail Report 1st Qtr

Year: 2012-2013 Report: GBK604

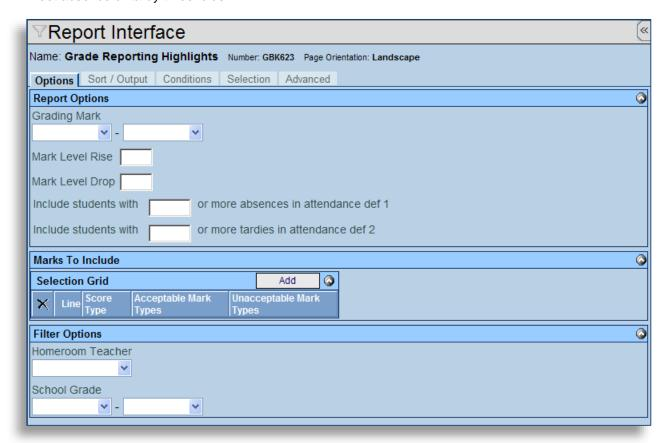
Section ID         Period           0469         1st Qtr		Course ID SS51	Course Title Am Govt	Teacher N Jackson	RoomName 216	
SIS Number	Student Name	Grade	e Entry Date	Report Card Heading	Report Card Row	Cour
44581	Garza, Annie	Grade	01 11/12/2012	HISTORY / SOCIAL SCIENCE	Geography	
				HISTORY / SOCIAL SCIENCE	Virginia History 1	
				MATHEMATICS	Algebra and Functions	
				MATHEMATICS	Measurement and Geometry	
				MATHEMATICS	Number Sense	
				MATHEMATICS	Problem Solving and Mathema Reasoning	tical
				MATHEMATICS	Statistics, Data Analysis, and Probability	
				READING / LANGUAGE ARTS	Comprehension and Analysis of	f Text
				READING / LANGUAGE ARTS	Literary Response and Analysis	5
				READING / LANGUAGE ARTS	Vocabulary Development	
				SCIENCE	Earth-Rocks & Minerals	
				SCIENCE	Life-Adaptations and Ecosyster	ms
				SCIENCE	Physical - Electricity	
				VISUAL AND PERFORMING ARTS	Performing Art	
				VISUAL AND PERFORMING ARTS	Visual Arts	
				WRITING	Informative Reports	
				WRITING	Listening Skills	
				WRITING	Mechanics/Grammar	
				WRITING	Narrative Writing	
				WRITING	Response to Literature	



#### **GBK623 - Grade Reporting Highlights**

PAD Location: Synergy SIS>Grade Book>Reports

The GBK623 report displays lists of students whose marks have risen or dropped by a specified mark rise or drop value, by section. Additionally, this report displays lists of students who have acceptable marks or unacceptable marks in selected report card areas. Attendance data can also be displayed for students who meet absence or tardy thresholds.



#### **Report Options:**

Grading Mark: Filter report output to include specified grading mark.

Mark Level Rise: Filter report output to display students whose marks have risen by a specified mark level value or greater i.e., Mark Level Rise of 1 would display students whose marks improved from C to B or greater.

Mark Level Drop: Filter report output to display students whose marks have dropped by a specified mark level value, or more i.e., Mark Level Drop of 1 would display students whose marks decrease from B to C, or lower

Include students with \_\_ or more absences in attendance def 1: Displays absence data for students who meet the specified threshold.

Include students with \_\_ or more tardies in attendance def 2: Displays tardy data for students who meet the specified threshold.

Selection Grid: Output will include students who earned acceptable or unacceptable marks on specified score types.

Homeroom Teacher: Filter report output to include specified homeroom teacher.

School Grade: Filter report output to include specified grade(s).





## Adams Elementary Grade Reporting Highlights 2nd Trimester

(Compared to 1st Trimester)

Year: 2010-2011 Report: GBK623

L	Student ID	Student Name		Grade	Entry Date	Absent	Tardy	Message	Grade Level Commer
	0102	1	0300	3/4 G	3/4 Grade		Ca	rroll, Natalie	0002
	Section ID	Period	Course ID	Cours	Course Title		Teacher Name		Room

992706	Alejandrez, Willie	Grade 03	8/31/2010	Lower mark for Comprehension and Analysis of Text (4/3)
				Higher mark for Problem Solving and Mathematical Reasoning (3/4)
				Lower mark for Geography (O/N)
				Lower mark for Arizona History (4/1)
130333	Bustamante, Aaron	Grade 03	8/31/2010	Acceptable mark for Reading / Language Arts Overall Grade(A)
				Lower mark for Vocabulary Development (4/3)
				Acceptable mark for Mathematics Overall Grade(A)

Total number of students: 2

Printed by Admin User at 06/27/2011 3:46 PM

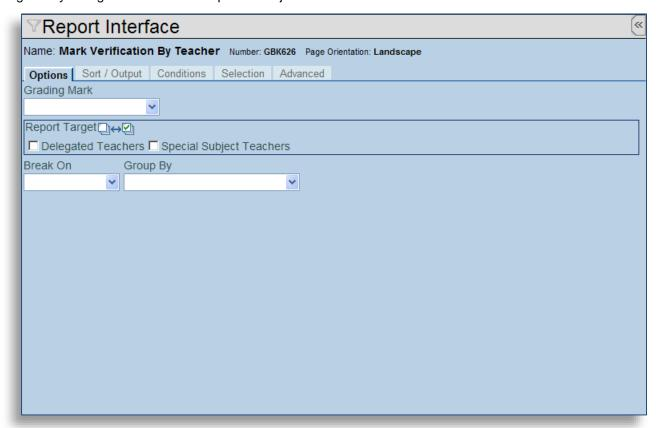
Edupoint School District



#### **GBK626 – Mark Verification By Teacher**

PAD Location: Synergy SIS>Grade Book>Reports

The GBK626 report displays a list of all marks and comments given to students by specialists or delegated teachers, by homeroom section or specialist/delegated teacher. This report can be filtered to display marks given by Delegated Teachers or Special Subject Teachers.



#### **Report Options:**

Grading Mark: Filter report output to include specified grading mark.

Report Target: Filter report output to include marks given to students by delegated teachers and/or special subject teachers.

Break On: Page break report on either report card subject or teacher.





## Adams Elementary Mark Verification By Teacher 3rd Trimester

Year: 2010-2011 Report: GBK626

Homeroom Teacher

Carroll, Natalie

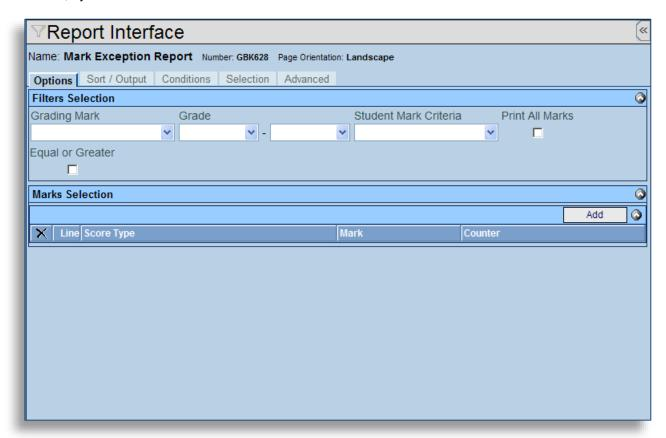
Student Name	Student ID	Grade	Specialist	Type	Report Card Area	Mark	Comment
Alejandrez, Willie	992706	Grade 03	Carroll, Natalie	SPECIALIST	Narrative Writing Informative Reports Summaries Response to Literature Mechanics/Grammar Spelling Visual Arts Performing Art	4 4 4 2 4 4 3 3	No Comment Given
		Grade 03	Locatis, Abby	DELEGATE	Word Recognition Vocabulary Development Literary Response and Analysis	ABOVE 3 N/A	No Comment Given
		Grade 03	Spelling, Tori	SPECIALIST	Writing Strategies & Application	4	No Comment Given
Antonio Gonzalez, James	105613	Grade 03	Carroll, Natalie	SPECIALIST	Narrative Writing Informative Reports Summaries Response to Literature Mechanics/Grammar Spelling Visual Arts Performing Art	4 4 4 2 4 4 3 3	No Comment Given
		Grade 03	Locatis, Abby	DELEGATE	Word Recognition Vocabulary Development	ABOVE 4	No Comment Given
Bahena, Joshua	129454	Grade 03	Carroll, Natalie	SPECIALIST	Narrative Writing Informative Reports Summaries Response to Literature Mechanics/Grammar Spelling Visual Arts Performing Art	4 3 4 2 4 4 3 3	No Comment Given
		Grade 03	Locatis, Abby	DELEGATE	Word Recognition Vocabulary Development	ABOVE 2	No Comment Given
Baker, Carlos	151640	Grade 03	Carroll, Natalie	SPECIALIST	Narrative Writing Informative Reports Summaries Response to Literature Mechanics/Grammar Spelling Visual Arts Performing Art	M N/A 3 2 3 3 3 3	No Comment Given
		Grade 03	Locatis, Abby	DELEGATE	Word Recognition Vocabulary Development Literary Response and Analysis	ABOVE 1 N/A	No Comment Given
Printed by Admin User a	at 06/27/2011 3:47	PM		Edu	point School District		Page 1 of



#### **GBK628 – Mark Exception Report**

PAD Location: Synergy SIS>Grade Book>Reports

The GBK628 report displays lists of students who have earned a specified number of marks on their report card, by section. The report output displays the report card area/subject where the specified marks were earned, by student.



#### **Report Options:**

Grading Mark: Filter report output to include specified grading mark.

Grade: Filter report output to include specified grade(s).

Student Mark Criteria: Options include May Meet Any Marks or Must Meet All Marks. Criteria apply to selected Score Types in the "Marks Selection" grid.

Print All Marks: Filter report output to include all report card marks, in addition to those that met the criteria in the Marks Selection grid.

Equal or Greater: Filter report output to include results that are greater than or equal to the 'Counter' value for selected score types.

Marks Selection: Output will include student results matching specified score types/marks/counters using the Student Mark Criteria selection.





# Adams Elementary Mark Exception Report 3rd Trimester

Year: 2010-2011 Report: GBK628

Section ID	Period	Course ID	Course Title	Teacher Name	Room
0547	1	0500	5th Grade	Garski, Melissa	0047

Student Name	Student ID	Grade	Gender	Teacher	Subject	Mark
Bahena, Sean	979319	Grade 05	М	Garski, Melissa	READING / LANGUAGE ARTS	A
Flores Esparza, Marie	141786	Grade 05	F	Garski, Melissa	READING / LANGUAGE ARTS	Α
Galindo, Andrew	969776	Grade 05	M	Garski, Melissa	READING / LANGUAGE ARTS	Α
Gifford, Walter	170411	Grade 05	M	Garski, Melissa	READING / LANGUAGE ARTS	Α
Gomez, Brian	158098	Grade 05	M	Garski, Melissa	READING / LANGUAGE ARTS	Α
Guillen, Judy	971719	Grade 05	F	Garski, Melissa	READING / LANGUAGE ARTS	Α
Johnson, Johnny	154281	Grade 05	M	Garski, Melissa	READING / LANGUAGE ARTS	Α
Krantz, Amanda	148354	Grade 05	F	Garski, Melissa	READING / LANGUAGE ARTS	Α
Lindsey, Ralph	158634	Grade 05	M	Garski, Melissa	READING / LANGUAGE ARTS	Α
Lopez, Melissa	992571	Grade 05	F	Garski, Melissa	READING / LANGUAGE ARTS	Α
Lopez Gomez, Marie	154465	Grade 05	F	Garski, Melissa	READING / LANGUAGE ARTS	Α
Luster, Johnny	964883	Grade 05	M	Garski, Melissa	READING / LANGUAGE ARTS	Α
Mahon, Ruth	980736	Grade 05	F	Garski, Melissa	READING / LANGUAGE ARTS	Α
Martin Reyes, Lori	146497	Grade 05	F	Garski, Melissa	READING / LANGUAGE ARTS	Α
McCarthy, Betty	984376	Grade 05	F	Garski, Melissa	READING / LANGUAGE ARTS	Α
Mejia, Diana	972698	Grade 05	F	Garski, Melissa	READING / LANGUAGE ARTS	Α
Mimila Hurtado, Justin	988538	Grade 05	M	Garski, Melissa	READING / LANGUAGE ARTS	Α
Moldero, William	100509	Grade 05	M	Garski, Melissa	READING / LANGUAGE ARTS	Α
Montoya Cipriano, Susan	102509	Grade 05	F	Garski, Melissa	READING / LANGUAGE ARTS	Α
Total number of students:	19					

Printed by Admin User at 06/27/2011 3:50 PM

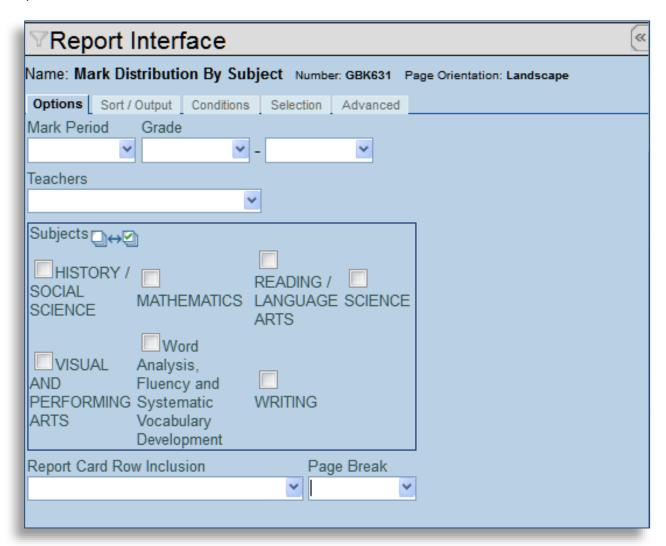
Edupoint School District



#### **GBK631 - Mark Distribution By Subject**

PAD Location: Synergy SIS>Grade Book>Reports

The GBK631 report provides the mark distribution for each report card item or parent for a given grading period.



#### **Report Options:**

Mark Period: Filter report output to run for a selected mark period. Grade: Filter report output to run for a selected grade level range.

Teacher: Filter report output to run for a selected teacher.

Subjects: Filter report output to run for a selected subject area.

Report Card Row Inclusion: Filter report output to include Summary By Parent/Subject or Summary For

Each Report Card Row.

Page Break: Filter report output to break on teacher, subject, or grade level.





# Adams Elementary Mark Distribution By Subject

Year: 2011-2012 Report: GBK631

1st Qtr

Teacher Grade Level Carroll, Natalie Grade 03

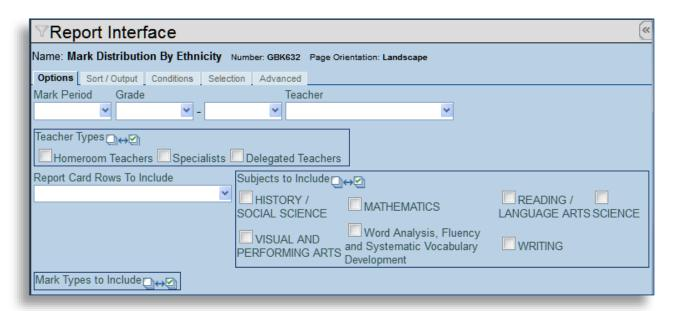
Subject				R	Rubric	1-4		
		4	3	2	1	М	N/A	Total
Number Sense	Count	22	17	6	7	0	0	52
	Subject Mark %	42.3%	32.7%	11.5%	13.5%	0.0%	0.0%	
Algebra and	Count	24	13	7	8	0	0	52
Functions	Subject Mark %	46.2%	25.0%	13.5%	15.4%	0.0%	0.0%	
Measurement and	Count	22	12	10	8	0	0	52
Geometry	Subject Mark %	42.3%	23.1%	19.2%	15.4%	0.0%	0.0%	
Statistics, Data	Count	23	12	7	10	0	0	52
Analysis, and Probability	Subject Mark %	44.2%	23.1%	13.5%	19.2%	0.0%	0.0%	
Problem Solving and	Count	21	15	8	8	0	0	52
Mathematical Reasoning	Subject Mark %	40.4%	28.8%	15.4%	15.4%	0.0%	0.0%	
Tea	cher Subject Total	112	69	38	41	0	0	260
1	Feacher Subject %	43.1%	26.5%	14.6%	15.8%	0.0%	0.0%	



#### **GBK632 - Mark Distribution By Ethnicity**

PAD Location: Synergy SIS>Grade Book>Reports

The GBK632 report provides the mark distribution, by ethincity, for each report card item or parent for a given grading period.



#### **Report Options:**

Mark Period: Filter report output to run for a selected mark period.

Grade: Filter report output to run for a selected grade level range.

Teacher: Filter report output to run for a selected teacher.

Teacher Types: Filter report output to run for a selected teacher types.

Report Card Row to Include: Filter report output to include Summary By Parent/Subject or Summary For Each Report Card Row.

Mark Types to Include: Filter report output to run for a selected mark types.

Subjects to Include: Filter report output to run for a selected subject area.





# Adams Elementary Mark Distribution By Ethnicity 1st Qtr

Year: 2011-2012 Report: GBK632

Subject Grade Level
Number Sense Grade 03

Ethnic Cod	е				Rub	ric 1-4			
			4	3	2	1	М	N/A	Total
American In Alaskan Nat		Count Ethnic Mark %	2 100.0%	0.0%	0 0.0%	0 0.0%	0 0.0%	0 0.0%	2
Black or Afri American	can	Count Ethnic Mark %	1 25.0%	0 0.0%	1 25.0%	2 50.0%	0 0.0%	0 0.0%	4
Hispanic		Count Ethnic Mark %	4 66.7%	1 16.7%	1 16.7%	0 0.0%	0 0.0%	0 0.0%	6
White		Count Ethnic Mark %	6 50.0%	0 0.0%	2 16.7%	4 33.3%	0 0.0%	0 0.0%	12
		evel Subject Total		1	4	6 25.0%	0 0%	0	24
	Grad	e Level Subject %	34.2%	4.2%	16./76	20.0%	0.076	0.0%	

Subject	Grade Level
Algebra and Functions	Grade 03

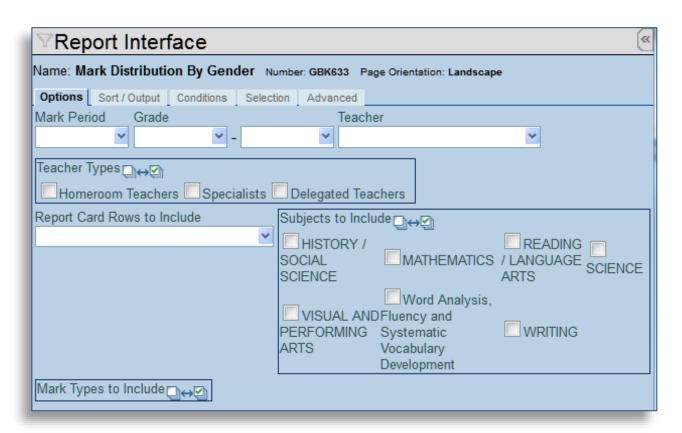
Ethnic Code					Rub	ric 1-4			
			4	3	2	1	М	N/A	Total
American Indi Alaskan Nativ		Count Ethnic Mark %		0.0%	0 0.0%	0 0.0%	0.0%	0 0.0%	2
Black or Africa American	an	Count Ethnic Mark %	1 25.0%	0 0.0%	1 25.0%	2 50.0%	0 0.0%	0 0.0%	4
Hispanic		Count Ethnic Mark %	4 66.7%	1 16.7%	1 16.7%	0 0.0%	0 0.0%	0 0.0%	6
White		Count Ethnic Mark %	6 50.0%	0 0.0%	2 16.7%	4 33.3%	0 0.0%	0 0.0%	12
Grade I		evel Subject Total		1	4	6	0	0	24
	Grade	e Level Subject %	54.2%	4.2%	16.7%	25.0%	0.0%	0.0%	



### **GBK633 - Mark Distribution By Gender**

PAD Location: Synergy SIS>Grade Book>Reports

The GBK633 report provides the mark distribution, by gender, for each report card item or parent for a given grading period.



#### **Report Options:**

Mark Period: Filter report output to run for a selected mark period.

Grade: Filter report output to run for a selected grade level range.

Teacher: Filter report output to run for a selected teacher.

Teacher Types: Filter report output to run for a selected teacher types.

Report Card Row to Include: Filter report output to include Summary By Parent/Subject or Summary For Each Report Card Row.

Mark Types to Include: Filter report output to run for a selected mark types.

Subjects to Include: Filter report output to run for a selected subject area.





#### Adams Elementary Mark Distribution By Gender 1st Qtr

Year: 2011-2012 Report: GBK633

Subject Grade Level
Number Sense Grade 03

Gender				Rub	ric 1-4			
		4	3	2	1	М	N/A	Total
Female	Count Gender Mark %						0.0%	12
Male	Count Gender Mark %						0 0.0%	12
	Grade Level Subject Total Grade Level Subject %							24

!	Subject	Grade Level
1	Algebra and Functions	Grade 03

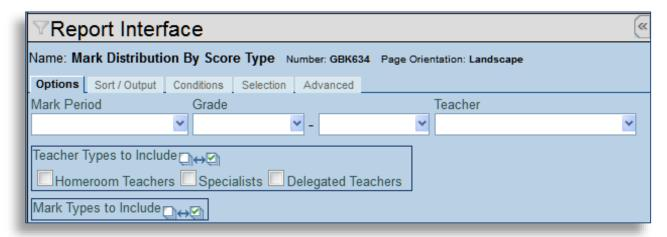
Gender				Rub	ric 1-4			
		4	3	2	1	м	N/A	Total
Female	Count Gender Mark %			2 16.7%				12
Male	Count Gender Mark %			2 16.7%				12
	Grade Level Subject Total	13	1	4	6	0	0	24
	Grade Level Subject %	54.2%	4.2%	16.7%	25.0%	0.0%	0.0%	



#### **GBK634 - Mark Distribution By Score Type**

PAD Location: Synergy SIS>Grade Book>Reports

The GBK634 report provides the mark distribution for each report card item for a given grading period and selected score type(s). The report can be filtered to run for a selected grade level range, score types, teacher types (Homeroom Teachers, Specialists, or Delegated Teachers), and/or teacher.



#### **Report Options:**

Mark Period: Filter report output to run for a selected mark period. Grade: Filter report output to run for a selected grade level range.

Teacher: Filter report output to run for a selected teacher.

Teacher Types: Filter report output to run for a selected teacher types.

Mark Types to Include: Filter report output to run for a selected mark types.





### Adams Elementary Mark Distribution By Score Type

1st Qtr Rubric 1-4 Year: 2011-2012 Type Report: GBK634

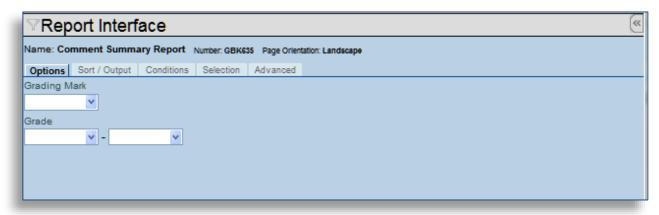
Section ID P	eriod	Course	ID	С	ourse	Title				Teacher Name	Grade Level
0102 1	1	0300		3	4 Grad	ie				Carroll, Natalie	Grade 03
Report Card	Area				Rub	ric 1-4	ı				
			4	3	2	1	м	N/A	Total		
Mechanics / Grammar	Ma	rk Count Mark %		1 4.2%	0 0.0%	2 8.3%	0 0.0%	0 0.0%	24		
Spelling	Ma	rk Count Mark %		1 4.2%	0 0.0%	2 8.3%	0 0.0%	0 0.0%	24		
Jses Legible Penmanship	Ma	rk Count Mark %		1 4.2%	0 0.0%	2 8.3%	0 0.0%	0 0.0%	24		
istening Skills.	Ma	rk Count Mark %	21 87.5%	1 4.2%	0 0.0%	2 8.3%	0 0.0%	0 0.0%	24		
Speaking Applications	Ma	rk Count Mark %		1 4.2%	0 0.0%	2 8.3%	0 0.0%	0 0.0%	24		
Number Sense	Mai	rk Count Mark %	13 54.2%	1 4.2%	4 16.7%	6 25.0%	0 0.0%	0 0.0%	24		
Algebra and Functions	Mai	rk Count Mark %	13 54.2%	1 4.2%	4 16.7%	6 25.0%	0 0.0%	0 0.0%	24		
Measurement and Geometry	I Ma	rk Count Mark %	13 54.2%	1 4.2%	4 16.7%	6 25.0%	0 0.0%	0 0.0%	24		
Statistics, Data Analysis, and Probability	Ma	rk Count Mark %		1 4.2%	4 16.7%	6 25.0%	0 0.0%	0 0.0%	24		
Problem Solving a Mathematical Reasoning	and Ma	rk Count Mark %		1 4.2%	4 16.7%	6 25.0%	0 0.0%	0 0.0%	24		
Earth-Rocks & Minerals	Ma	rk Count Mark %		19 79.2%	3 12.5%	1 4.2%	0 0.0%	0 0.0%	24		
ife-Adaptations a Ecosystems	ınd Ma	rk Count Mark %		19 79.2%	3 12.5%	1 4.2%	0 0.0%	0 0.0%	24		
Physical - Electrici	ity Ma	rk Count Mark %		19 79.2%	3 12.5%	1 4.2%	0 0.0%	0 0.0%	24		
Grade	Level Teach	ner Total	173	67	29	43	0	0	312		
Gra	acher %	55.4%	21.5%	9.3%	13.8%	0.0%	0.0%				



## **GBK635 – Comment Summary Report**

PAD Location: Synergy SIS>Grade Book>Reports

The GBK635 report displays a list of all comments a student received, by section.



#### **Report Options:**

Grading Mark: Filter report output to include specified grading mark.

Grade: Filter report output to include specified grade(s).





# Adams Elementary Comment Summary Report 4th Quarter

Year: 2010-2011 Report: GBK635

Section ID	Period	Course ID	Course Title	Teacher Name	Room	
0102	1	0300	3/4 Grade	Carroll, Natalie	0002	

 Student Name
 Student ID
 Grade
 Gender
 Teacher Name

 Alejandrez, Willie
 992706
 Grade 03
 M
 Carroll, Natalie

Willie was a pleasure to have in class. He always tried his hardest on classwork and was very well behaved during class discussions. Willie is a fantastic reader and always enjoyed reading in class. I would like to see him focus on his writing - at times, his handwriting can be illegible - especially when he is in a rush. I hope Willy has a great summer and I look forward to seeing him on campus next year!

Baker, Carlos 151640 Grade 03 M Carroll, Natalie

I enjoyed having Carlos in class this year. Carlos always gave his best in class and was quick to lend a hand to any students in need of help. I hope Carlos has a great summer and I look forward to seeing him on campus next year!

Total number of students: 2

Printed by Admin User at 06/27/2011 4:16 PM

Edupoint School District

Page 1 of 2

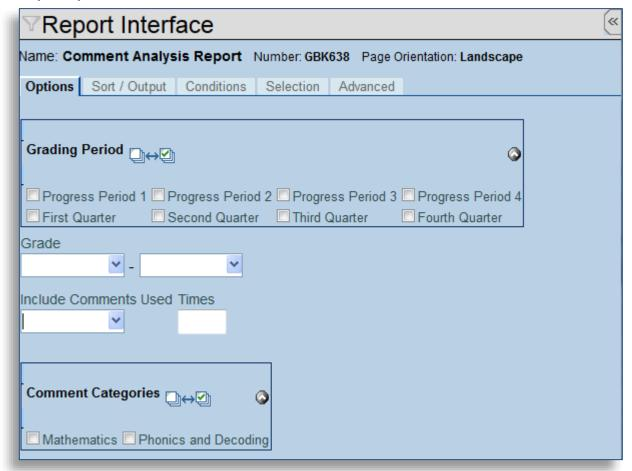


#### **GBK638 - Comment Analysis Report**

PAD Location: Synergy SIS>Grade Book>Reports

The GBK638 report provides a list of comments used on standards-based report cards, the comment category, and the number of times the comment was used. The report can be run for multiple grading periods and can be filtered to run for a selected grade range, comment category, and/or comments used "Equal to", "Greater Than", or "Less Than" a specified number of times.

#### **Report Options:**



Grading Period: Filter report output to display only the grading periods checked.

Grade: Filter report output to display a grade or range of grades.

Include Comments Used/Times: Filter report output to display only comments that are Equal To, Greater Than, or Less Than a specified number of times.

Comment Categories: Filter report output to display selected Comment Categories.





## Adams Elementary School Comment Analysis Report

Year: 2011-2012 Report: GBK638

#### First Quarter

CommentCount Sorted: DESC,CommentCategory Sorted: ASC,Comment Sorted: ASC

Comment	Comment Category	Comment Count
A parent-teacher conference was held this quarter. Thank you for attending this conference.	Retention and Conference	74
< <userswap>&gt; expresses musicianship through singing.</userswap>	Music/Band/Strings	17
I look forward to our scheduled parent-teacher conference.	Retention and Conference	11
< <userswap>&gt; names pitches of the lines and spaces of the treble staff.</userswap>	Music/Band/Strings	9
Additional help has been provided to support your child's academic progress in mathematics.	Additional Help	6
Additional help has been provided to support your child's reading progress.	Additional Help	6
< <userswap>&gt; inconsistently names pitches of the lines and spaces of the treble staff.</userswap>	Music/Band/Strings	5
< <userswap>&gt; is learning to express musicianship through singing.</userswap>	Music/Band/Strings	5
< <userswap>&gt; inconsistently adds and subtracts numbers accurately.</userswap>	Math Computation	4
< <userswap>&gt; inconsistently checks written work to eliminate careless errors.</userswap>	Life, Work, and Citizenship Skills	2
< <userswap>&gt; routinely applies strategies to solve addition and subtraction problems.</userswap>	Math Computation	2
< <userswap>&gt; receives specialized instructional techniques to access the language arts curriculum.</userswap>	School Support Accommodations	2



## Reports within Grade Book

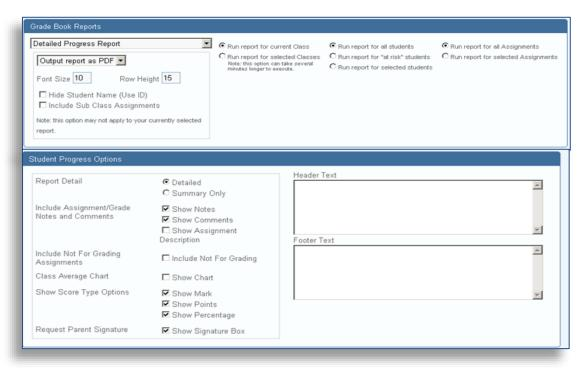
#### **Accessing the Grade Book Report Interface**

The Grade Book Main screen displays the Grade Book information for the selected class. From this screen, the user can select which Class, Grading Period, and/or Subject for which to print selected reports.

To access the Grade Book Report Interface, click the Grade Book Reports button on the Grade Book Main screen.



The list of available Grade Book Reports is found in the first table in the Grade Book Reports group box on the Grade Book Report Interface. Selecting a report in the table will display the Report Interface and available options for the specified report.





#### **Grade Book Report Options**

NOTE: Options vary by report.

Output: Report output to PDF file or Excel spreadsheet.

Row Height: Row Height for the report grids must be between 15 pixels and 45 pixels.

Font Size: Font size must be between 8pt and 14pt.

Hide Student Name: Student identified by Student ID rather than student name.

Include Sub Class Assignments: Filters report output to include Sub Class Assignments, as well as main class assignments.

Run Report for current Class: Filters report output to include only the current class.

Run report for selected Classes: This option will display a checkbox for each teacher's class allowing the user to select which class(es) for the report.

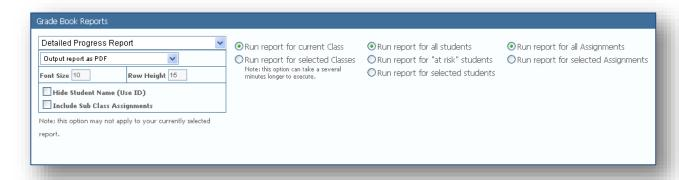
Run Report for all Students: Filters report output to include all students in the selected class.

Run report for "at risk" students: Filters report output to include only "at risk" students (as defined by the teacher in the Grade Book Options tab.)

Run report for selected students: This option will display a checkbox for each student in the selected class, allowing the user to select the desired students for the report.

Run report for All Assignments: Filters report output to show all assignments.

Run report for selected Assignments: This option will display a checkbox for each assignment in the selected class, allowing the user to select the desired assignments for the report.



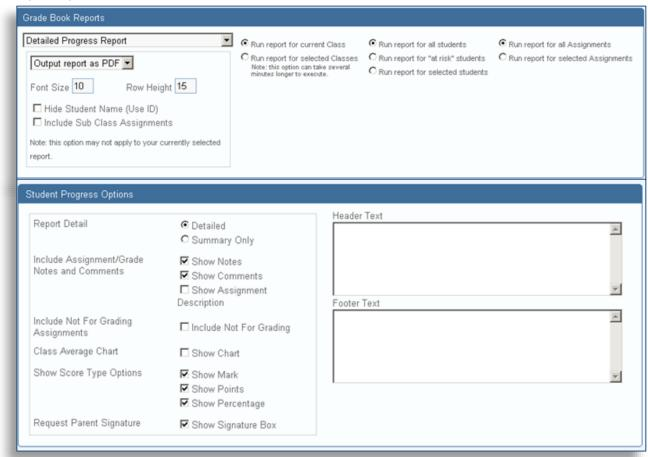


#### **Grade Book - Detailed Progress Report**

Grade Book Location: Grade Book Reports>Detailed Progress Report

The Detailed Progress Report displays each student's current overall progress in class, as well as overall progress by assignment category. Assignment details can also be included in this report.

#### **Report Options:**



Report Detail: Detailed adds Assignment Detail below Summary area, displaying a list of assignments with date, mark, points, percentage, assignment category, and assignment name. Summary Only excludes details.

Include Assignment/Grade Notes and Comments: Show Notes displays "Public" notes for assignments on report output. Show Comments displays comments teacher assigned to student for a given assignment. Show Assignment Description displays assignment description.

Include Not For Grading Assignments: Filters report output to hide/display Not For Grading Assignments.

Class Average Chart: Show Chart adds chart to top of report indicating selected student's overall class performance in relation to overall class average.

Show Score Type Options: Select options/details to display for each assignment.

Request Parent Signature: Show Signature Box adds "Parent Signature" line to bottom of report.

Header Text: Text entered in this text box will appear above the Assignment Detail.

Footer Text: Text entered in this text box will appear below the Assignment Detail.



#### Detailed Progress Report 06/06/2011 Grading Period: 1st Trimester

Student: Williams, Eugene Class: Carroll, N /Beverlin 3/4 Grade(1) SEC:0102

Teacher: Natalie Carroll

Area	Grade	Percentage
Homework (20.0%)		84.8%
Quiz (40.0%)		90.0%
Overall Class Grade		88.3%

For the first progress period, your child has been assessed on the following assignments:

Date	Category	Assignment	Points	Grade	Comment	Note
4/25/2011	Quiz	Writing	10.00 / 10.00	4 (100.0%)		
4/26/2011	Homework	Science HW	3.20 / 10.00	8 (32.0%)		
4/26/2011	Quiz	Math Quiz	0.90 / 1.00	45 (90.0%)		
4/26/2011	Test	Math Test 2	10.00 / 10.00	10 (100.0%)		
4/26/2011	Test	Math Test	9.00 / 10.00	18 (90.0%)		
4/26/2011	Quiz	Science	9.00 / 10.00	18 (90.0%)		
4/27/2011	Homework	Math HW	2.35 / 10.00	4 (23.5%)		
4/27/2011	Homework	Language Assign	4.00 / 10.00	4 (40.0%)		
4/27/2011	Homework	Functions	10.00 / 10.00	4 (100.0%)		
4/27/2011	Project	Math Project	8.00 / 10.00	8 (80.0%)		
4/28/2011	Homework	Home Note (NFG)	7.00 / 10.00	7 (70.0%)		
5/12/2011	Homework	Math HW	8.00 / 10.00	8 (80.0%)		
5/13/2011	Homework	Science Extra Credit (XC)	6.67 / 0.00	2 (66.7%)		
5/13/2011	Homework	Testing	9.00 / 10.00	9 (90.0%)		
5/13/2011	Homework	Dinosaurs	10.00 / 10.00	10 (100.0%)		
5/13/2011	Quiz	Social Studies HW	8.00 / 10.00	8 (80.0%)		

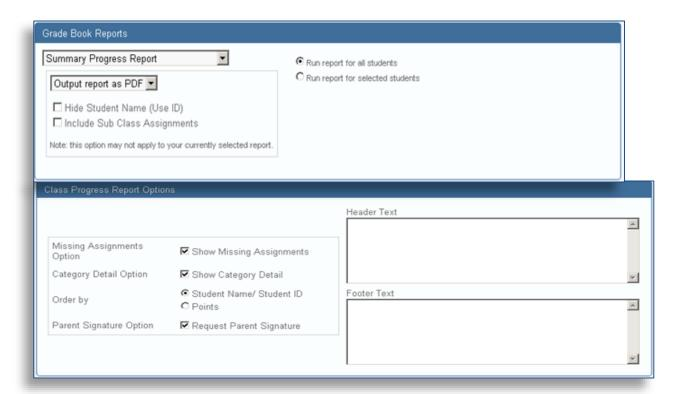
Please feel free to call me at 480-555-5555 with any questions. Thank you - Mrs. Smith



#### **Grade Book – Summary Progress Report**

Grade Book Location: Grade Book Reports>Summary Progress Report

The Summary Progress Report displays the student's current progress in class. Progress by assignment category can also be included in this report.



#### **Report Options:**

Missing Assignments Option: Selecting Show Missing Assignments adds a "Missing or Absent Assignments" box to the report. This box shows the date, assignment type, and assignment name of any assignment that the student is missing or was absent for.

Show Category Detail: Selecting Show Category Detail adds an assignment category-level detail to the report. This includes information about the number of assignments; points earned/points possible, percentage of points earned, and mark earned, by assignment category.

Order by: Selecting Student Name/Student ID will result in the Summary Progress Reports printing in alpha or numeric order. If "Hide Student Name" is selected, the report will print in numeric order, by Student ID. Selecting Points will result in the Summary Progress Reports printing, by student, in order of student points earned, highest to lowest.

Parent Signature Options: Selecting Request Signature Box adds a "Parent Signature" line to the bottom of the report.

Header Text: Text entered in this text box will appear below the student's name and above the class summary.

Footer Text: Text entered in this text box will appear below the Missing or Absent Assignments and above the Parent Signature line.



## Summary Progress Report 6/6/2011

Hope High School Collum, Evelyn Grading Period: Progress Period 1

Genice Bellus G.

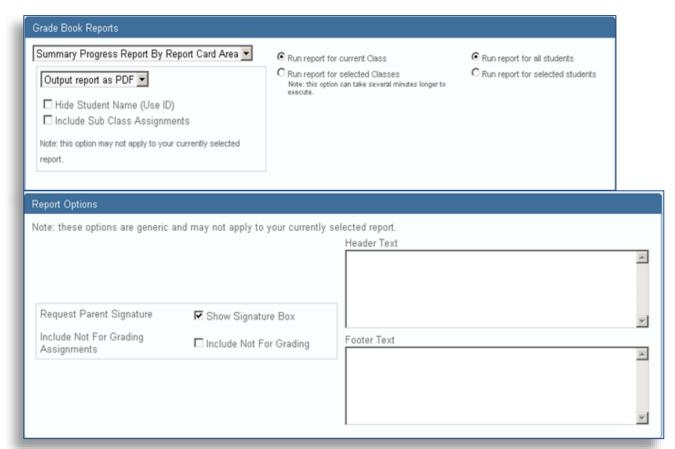
Bellus G., G Fit/aerobics(2) SEC:1982				64.0	D
Category: Homework	Weight 100.0%	Total Assignments: 1	5.20 /10.00	52.0%	F
Category: Quiz	Weight 100.0%	Total Assignments: 1	7.60 /10.00	76.0%	С
Category: Assignment	Weight 100.0%	Total Assignments: 1	3.60 /10.00	36.0%	F
Category: Project	Weight 100.0%	Total Assignments: 1	6.80 /10.00	68.0%	D+
Category: Test	Weight 100.0%	Total Assignments: 1	8.80 /10.00	88.0%	B+
Brook C., C Auto Tech I(5) SEC:0536				67.2	D+
Category: Homework	Weight 100.0%	Total Assignments: 1	6.80 /10.00	68.0%	D+
Category: Quiz	Weight 100.0%	Total Assignments: 1	8.00 /10.00	80.0%	B-
Category: Assignment	Weight 100.0%	Total Assignments: 1	4.00 /10.00	40.0%	F
Category: Project	Weight 100.0%	Total Assignments: 1	7.20 /10.00	72.0%	C-
Category: Test	Weight 100.0%	Total Assignments: 1	7.60 /10.00	76.0%	С
Harder, R Algebra II(3) SEC:1343				71.2	C-
Category: Homework	Weight 100.0%	Total Assignments: 1	3.60 /10.00	36.0%	F
Category: Quiz	Weight 100.0%	Total Assignments: 1	10.00 /10.00	100.0%	A+
Category: Assignment	Weight 100.0%	Total Assignments: 1	3.60 /10.00	36.0%	F
Category: Project	Weight 100.0%	Total Assignments: 1	9.20 /10.00	92.0%	A-
Category: Test	Weight 100.0%	Total Assignments: 1	9.20 /10.00	92.0%	A-
Harder, R Algebra II(6) SEC:0643				56.8	F
Category: Homework	Weight 100.0%	Total Assignments: 1	7.60 /10.00	76.0%	С
Category: Quiz	Weight 100.0%	Total Assignments: 1	4.00 /10.00	40.0%	F
Category: Assignment	Weight 100.0%	Total Assignments: 1	5.60 /10.00	56.0%	F
Category: Project	Weight 100.0%	Total Assignments: 1	5.20 /10.00	52.0%	F
Category: Test	Weight 100.0%	Total Assignments: 1	6.00 /10.00	60.0%	D-
Jackson, K Psychology I(2) SEC:0269				70.40	C-
Category: Homework	Weight 100.00%	Total Assignments: 1	10.00 /10.00	100.00%	A+
Category: Quiz	Weight 100.00%	Total Assignments: 1	9.60 /10.00	96.00%	А
Category: Assignment	Weight 100.00%	Total Assignments: 1	2.40 /10.00	24.00%	F
Category: Project	Weight 100.00%	Total Assignments: 1	5.20 /10.00	52.00%	F
Category: Test	Weight 100.00%	Total Assignments: 1	8.00 /10.00	80.00%	B-
Jackson, K Psychology II(1) SEC:1169				59.33	F
Category: Homework	Weight 100.00%	Total Assignments: 2	12.00 /10.00	120.00%	A+
Category: Quiz	Weight 100.00%	Total Assignments: 2	13.60 /20.00	68.00%	D+
Category: Assignment	Weight 100.00%	Total Assignments: 1	3.60 /10.00	36.00%	F
Category: Project	Weight 100.00%	Total Assignments: 1	3.20 /10.00	32.00%	F
Category: Test	Weight 100.00%	Total Assignments: 1	3.20 /10.00	32.00%	F
Mortensen, K Physics(4) SEC:0064				60.0	D-
Category: Homework	Weight 100.0%	Total Assignments: 1	8.80 /10.00	88.0%	B+
Category: Quiz	Weight 100.0%	Total Assignments: 1	6.00 /10.00	60.0%	D-



#### **Grade Book- Summary Progress Report By Report Card Area**

Grade Book Location: Grade Book Reports>Summary Progress Report By Report Card Area

The Summary Progress Report by Report Card Area displays current progress in class, broken down by report card area, by student. Report Card areas in this report are defined by the school's actual report card.



#### **Report Options:**

Parent Signature Options: Selecting Request Signature Box adds a "Parent Signature" line to the bottom of the report.

Header Text: Text entered in this text box will appear below the student's name and above the Report Card Area summary.

Footer Text: Text entered in this text box will appear below the Report Card Area Summary and above the Parent Signature line.



## **Student Progress Report**

Adams Elementary 6/6/2011 Grading Period: 1st Trimester

Williams, Eugene Natalie Carroll

Report Card Area		Mark
Vocabulary Development	Points: 4.00/10.00 (40.0%)	1
Comprehension and Analysis of Text	Points: 4.00/10.00 (40.0%)	1
Narrative Writing	Points: 10.00/10.00 (100.0%)	4
Informative Reports	Points: 24.00/30.00 (90.0%)	4
Summaries	Points: 10.00/10.00 (100.0%)	4
Response to Literature	Points: 14.00/20.00 (80.0%)	3
Mechanics/Grammar	Points: 10.00/10.00 (100.0%)	4
Spelling	Points: 10.00/10.00 (100.0%)	4
Uses Legible Penmanship	Points: 10.00/10.00 (100.0%)	4
Visual Arts	Points: 0.90/1.00 (90.0%)	4
Performing Art	Points: 0.90/1.00 (90.0%)	4
Number Sense	Points: 0.90/1.00 (90.0%)	4
Algebra and Functions	Points: 3.25/11.00 (67.8%)	2
Measurement and Geometry	Points: 12.35/20.00 (61.8%)	2
Statistics, Data Analysis, and Probability	Points: 20.35/30.00 (67.8%)	2
Problem Solving and Mathematical Reasoning	Points: 8.00/10.00 (80.0%)	3
Geography	Points: 8.00/10.00 (80.0%)	0
Arizona History	Points: 8.00/10.00 (80.0%)	3
Earth-Rocks & Minerals	Points: 9.87/10.00 (98.7%)	4
Life-Adaptations and Ecosystems	Points: 13.20/20.00 (66.0%)	2
Physical - Electricity	Points: 12.20/20.00 (61.0%)	2

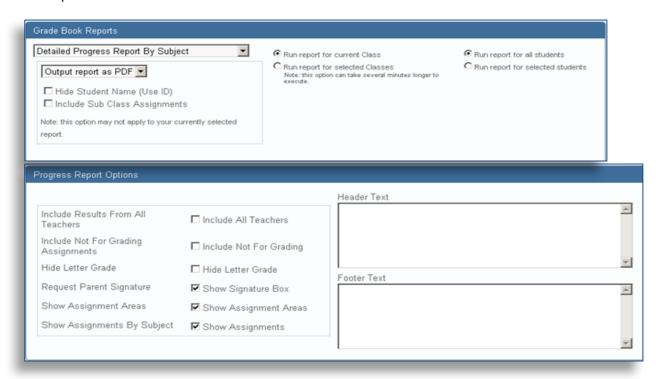
Parent Signature \_\_\_\_\_



#### **Grade Book- Detailed Progress Report By Subject**

Grade Book Location: Grade Book Reports>Detailed Progress Report By Subject

The Detailed Progress Report by Subject displays current performance in each subject area, by student. This report displays the points earned / points possible, percentage of points earned, and grade mark (if selected) in each subject area. Performance by assignment type and on specific assignments can also be displayed in this report.



#### **Report Options:**

Include Results from All Teachers: Include assignment results from all teachers or only teacher in current focus.

Include Not For Grading Assignments: Filters report output to include/exclude Not For Grading assignments.

Hide Letter Grade: Selecting Hide Letter Grade results in the letter grade not displaying in subject totals and assignment type totals if selected.

Request Parent Signature: Adds "Parent Signature" line to the bottom of the report.

Show Assignment Areas: Displays each assignment type, by subject area, and student's overall performance in them. Points earned / points possible, percentage of points earned, and letter grade (if selected) are reported for each assignment type.

Show Assignments By Subject: Displays list of all assignments in given subject and student's performance on them. If Show Assignment Areas is selected, assignments are broken down by assignment type. Date, assignment name, score (and percentage), and points earned / points possible are displayed for each.

Header Text: Text entered in this text box will appear below the school's name.

Footer Text: Text entered in this text box will appear below the Progress Report box.



## Progress Report Monday, June 06, 2011

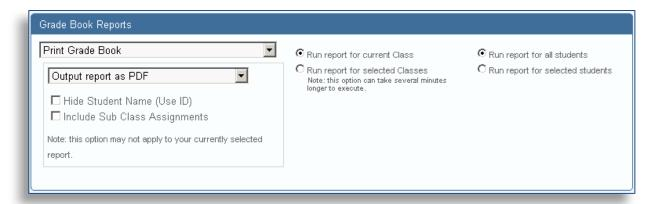
• •		47.50 (00.00 - 07.50) D.	
_anguage Arts		17.50 / 20.00 = 87.5% B+	
Homework		10.00 / 10.00 = 100.0% A+	
04/27/2011	Language Assign	Score: 10 (100.0%)	Points: 10.00 / 10.00
Quiz		7.50 / 10.00 = 75.0% C	
04/25/2011	Writing	Score: 3 (75.0%)	Points: 7.50 / 10.00
Math		55.82 / 61.00 = 91.5% A-	
Assignment		10.00 / 10.00 = 100.0% A+	
04/27/2011	Functions	Score: 4 (100.0%)	Points: 10.00 / 10.00
Bell Work		10.00 / 10.00 = 100.0% A+	
04/27/2011	Math HW	Score: 17 (100.0%)	Points: 10.00 / 10.00
Homework		9.00 / 10.00 = 90.0% A-	
05/13/2011	Testing	Score: 9 (90.0%)	Points: 9.00 / 10.00
Project		9.00 / 10.00 = 90.0% A-	
04/27/2011	Math Project	Score: 9 (90.0%)	Points: 9.00 / 10.00
Quiz		0.82 / 1.00 = 82.0% B-	
04/26/2011	Math Quiz	Score: 41 (82.0%)	Points: 0.82 / 1.00
Test		17.00 / 20.00 = 85.0% B	
04/26/2011	Math Test	Score: 18 (90.0%)	Points: 9.00 / 10.00
04/26/2011	Math Test 2	Score: 8 (80.0%)	Points: 8.00 / 10.00
Science		27.10 / 30.00 = 90.3% A-	
Homework		9.60 / 10.00 = 96.0% A	
04/26/2011	Science HW	Score: 24 (96.0%)	Points: 9.60 / 10.00
Quiz		7.50 / 10.00 = 75.0% C	
04/26/2011	Science	Score: 15 (75.0%)	Points: 7.50 / 10.00
Test		10.00 / 10.00 = 100.0% A+	
05/13/2011	Dinosaurs	Score: 10 (100.0%)	Points: 10.00 / 10.00
Social Studies		8.00 / 10.00 = 80.0% B-	
Quiz		8.00 / 10.00 = 80.0% B-	
05/13/2011	Social Studies HW	Score: 8 (80.0%)	Points: 8.00 / 10.00



#### **Grade Book- Print Grade Book**

Grade Book Location: Grade Book Reports>Print Grade Book

The Print Grade Book Report displays a printable version of the Grade Book. Each student is listed on the report as well as his or her performance on each assignment.



#### **Report Options:**

No additional options.



Carroll, N /Beverlin 3/4 Grade(1) SEC:0102 page 1 of 2

6/6/2011 3:58:34 PM

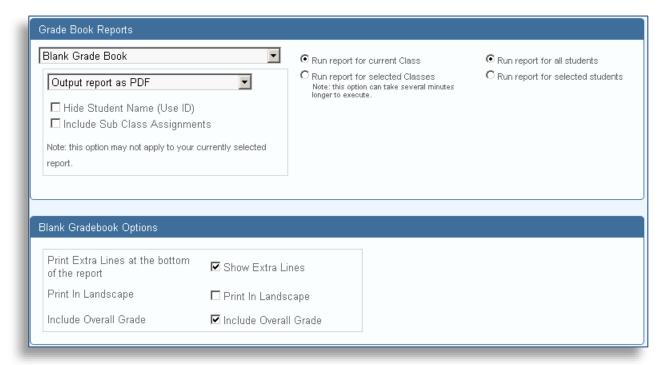
Student	Grade	Dinosaurs MAX:10.00 PTS:10.00 5/13/2011	Testing MAX:10.00 PTS:10.00 5/13/2011	Science Extra Credit MAX:3.00 PTS:0.00 5/13/2011	Social Studies HW MAX:10.00 PTS:10.00 5/13/2011	Math HW MAX:10.00 PTS:10.00 5/12/2011	Home Note MAX:10.00 PTS:10.00 4/28/2011	Math Project MAX:10.00 PTS:10.00 4/27/2011	Functions MAX:100.00 PTS:10.00 4/27/2011	Language Assign MAX:10.00 PTS:10.00 4/27/2011	Math HW MAX:17.00 PTS:10.00 4/27/2011
Williams, Eugene	88.3%	10	9	2	8	8	7	8	4	4	4
Werito, Gerald	100.0%	10	9								
Walker, Jean	100.0%	10	9								
Villanueva, Evelyn	100.0%	10	9								
Vela, Bonnie	100.0%	10	9								
Vega Gonzalez, Justin	100.0%	10	9								
Vanetten, Shirley	100.0%	10	9								
Valle, Jane	100.0%	10	9								
Martinez, Henry	100.0%	10	9								
Mancera Herrera, Kathry	100.0%	10	9								
Lowe, Raiph	100.0%	10	9								
Jolley, Wayne	100.0%	10	9								
Johnson, Alan	100.0%	10	9								
Jackson, Dorothy	100.0%	10	9								
Flores Nunez, Kathy	100.0%	10	9								
Flores Aldaba, Wanda	100.0%	10	9								
Estrella Acuna, Brian	100.0%	10	9								
Dennis, Sandra	100.0%	10	9								
Covington, Louis	87.5%	10	9	1	8	6	10	10	4	7	14
Chavez, Carl	86.2%	10	9	1	8	7	10	10	2	10	14
Charley, Jacqueline	89.5%	10	9		9	8	10	10	3	10	14
Cervantes Vazque, How	87.4%	10	9	1	7	9	10	10	3	8	17
Bustamante, Aaron	83.8%	10	9		8	8	0	9	4	10	17
Bradley, Linda	83.3%	10	9		8	0	10	9	4	10	18
Baker, Carlos	83.0%	10	9	2	7	10	10	8	3	10	14
Bahena, Joshua	86.5%	10	9	1	8		10	4	3	7	13
Antonio Gonzalez, Jame	89.8%	10	0 Mi	1	8	0 Mi	10	4	4	8	16
Alejandrez, Willie	100.1% N/A	10 La	9	2	9	8	10	8	4	9	17



#### Grade Book - Blank Grade Book

Grade Book Location: Grade Book Reports>Blank Grade Book

The Blank Grade Book Report displays a blank, printable version of the Grade Book. Each student is listed on the report as well as blank columns to add new assignments and scores.



#### **Report Options:**

Print Extra Lines at the bottom of the report: Selecting Show Extra Lines adds blank lines to the bottom of the report. This allows for new or transfer students' names to be written in.

Print in Landscape: Report output displays in Landscape orientation.

Include Overall Grade: Selecting Include Overall Grade adds an "Overall Grade" column to the report. The students' current overall grade will appear in this column.



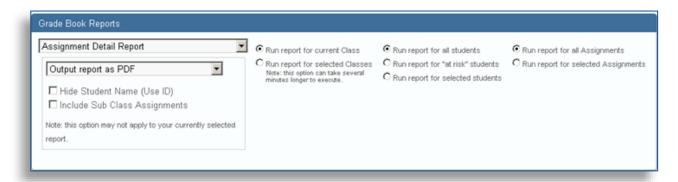
	Grade Book Grid													
Adams Elementary			6/6/2011						Grading Period: 1st Trimester					
Carroll, N /Beverlin 3/4 Grade(1) SEC:0102														
Williams, Eugene	88.3%													
Werito, Gerald	100.0%													
Walker, Jean	100.0%													
Villanueva, Evelyn	100.0%													
Vela, Bonnie	100.0%													
Vega Gonzalez, Justin	100.0%													
Vanetten, Shirley	100.0%													
Valle, Jane	100.0%													
Martinez, Henry	100.0%													
Mancera Herrera, Kathryn	100.0%													
Lowe, Ralph	100.0%													
Jolley, Wayne	100.0%													
Johnson, Alan	100.0%													
Jackson, Dorothy	100.0%													
Flores Nunez, Kathy	100.0%													
Flores Aldaba, Wanda	100.0%													
Estrella Acuna, Brian	100.0%													
Dennis, Sandra	100.0%													
Covington, Louis	87.5%													
Chavez, Carl	86.2%													
Charley, Jacqueline	89.5%													
Cervantes Vazque, Howard	87.4%													
Bustamante, Aaron	83.8%													
Bradley, Linda	83.3%													
Baker, Carlos	83.0%													
Bahena, Joshua	86.5%													
Antonio Gonzalez, James	89.8%													
Alejandrez, Willie	100.1%													



#### **Grade Book – Assignment Detail Report**

Grade Book Location: Grade Book Reports>Assignment Detail Report

The Assignment Detail Report displays each student's performance, by assignment. The students' marks, points earned/points possible, and notes are displayed in this report.



#### **Report Options:**

No additional report options.



#### Assignment Results 06/06/2011

#### **Natalie Carroll**

#### Carroll, N /Beverlin 3/4 Grade(1) SEC:0102

Testing Homework 5/13/2011

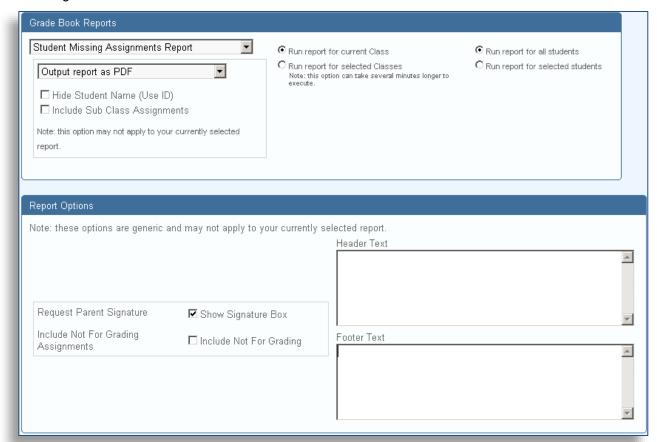
Student	Mark	Points	Notes	Status
Williams, Eugene	9	9.00 / 10.00		
Werito, Gerald	9	9.00 / 10.00		Dropped
Walker, Jean	9	9.00 / 10.00		Dropped
Villanueva, Evelyn	9	9.00 / 10.00		Dropped
Vela, Bonnie	9	9.00 / 10.00		Dropped
Vega Gonzalez, Justin	9	9.00 / 10.00		Dropped
Vanetten, Shirley	9	9.00 / 10.00		Dropped
Valle, Jane	9	9.00 / 10.00		Dropped
Martinez, Henry	9	9.00 / 10.00		Dropped
Mancera Herrera, Kathryn	9	9.00 / 10.00		Dropped
Lowe, Ralph	9	9.00 / 10.00		Dropped
Jolley, Wayne	9	9.00 / 10.00		Dropped
Johnson, Alan	9	9.00 / 10.00		Dropped
Jackson, Dorothy	9	9.00 / 10.00		Dropped
Flores Nunez, Kathy	9	9.00 / 10.00		Dropped
Flores Aldaba, Wanda	9	9.00 / 10.00		Dropped
Estrella Acuna, Brian	9	9.00 / 10.00		Dropped
Dennis, Sandra	9	9.00 / 10.00		Dropped
Covington, Louis	9	9.00 / 10.00		
Chavez, Carl	9	9.00 / 10.00		
Charley, Jacqueline	9	9.00 / 10.00		
Cervantes Vazque, Howard	9	9.00 / 10.00		
Bustamante, Aaron	9	9.00 / 10.00		
Bradley, Linda	9	9.00 / 10.00		Dropped
Baker, Carlos	9	9.00 / 10.00		
Bahena, Joshua	9	9.00 / 10.00		
Antonio Gonzalez, James	0	0.00 / 10.00	Missing	
Alejandrez, Willie	9	9.00 / 10.00		



#### **Grade Book – Student Missing Assignments Report**

Grade Book Location: Grade Book Reports>Student Missing Assignments Report

The Student Missing Assignments Report displays a list of all Missing or Absent Assignments, by student. The date, assignment type, assignment name, and notes are displayed for any assignment marked as "Missing" or "Absent" in the Grade Book.



#### **Report Options:**

Request Parent Signature: Selecting Show Signature Box adds a "Parent Signature" line to the bottom of the report.

Header Text: Text entered in this text box will appear below the student's name and above the Missing or Absent Assignments box.

Footer Text: Text entered in this text box will appear below the Missing or Absent Assignments Box and above the Parent Signature line.



## Student Missing Assignments Report 6/6/2011

Natalie Carroll 6/6/2011 1st Trimester

Antonio Gonzalez, James

Carroll, N /Beverlin 3/4 Grade(1) SEC:0102

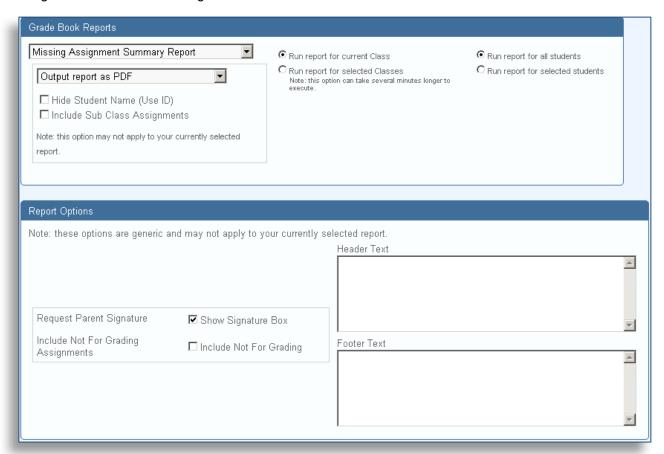
Date	Assignment Type	Subject	Assignment	Notes
5/12/2011	Homework	Math	Math HW	James went home early on 5/12 with a fever.
5/13/2011	Homework	Math	Testing	



#### **Grade Book – Missing Assignments Summary Report**

Grade Book Location: Grade Book Reports>Missing Assignments Summary Report

The Missing Assignments Summary Report displays a list of all students with Missing or Absent Assignments. The student name, date, assignment type, assignment name, and notes are displayed for any assignment marked as "Missing" or "Absent" in the Grade Book.



#### **Report Options:**

Request Parent Signature: Selecting Show Signature Box adds a "Parent Signature" line to the bottom of the report.

Header Text: Text entered in this text box will appear below the student's name and above the Missing or Absent Assignments box.

Footer Text: Text entered in this text box will appear below the Missing or Absent Assignments Box and above the Parent Signature line.



## Missing Assignment Summary Report 6/6/2011

#### Missing or Absent Assignments

**Grading Period: 1st Trimester** 

Carroll,	N /Beverlin	13/4 Grade(1	) SEC:0102
----------	-------------	--------------	------------

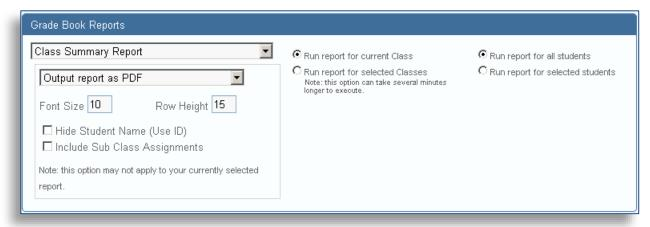
Student	Date	Туре	Assignment	Notes
Vanetten, Shirley	04/28/2011	Homework	Home Note	
Valle, Jane	04/27/2011	Project	Math Project	
Martinez, Henry	04/27/2011	Homework	Functions	
Mancera Herrera, Kathryn	04/27/2011	Homework	Language Assign	
Mancera Herrera, Kathryn	04/27/2011	Homework	Functions	
Antonio Gonzalez, James	05/12/2011	Homework	Math HW	James went home early on 5/12 with a fever.
Antonio Gonzalez, James	05/13/2011	Homework	Testing	



### **Grade Book - Class Summary Report**

Grade Book Location: Grade Book Reports>Class Summary Report

The Class Summary Report summarizes each student's performance in class. Overall Grade (percentage and mark), performance in each assignment type (percentage and mark), and number of missing assignments are displayed on this report.



#### **Report Options:**

No additional report options.



#### Class Summary Report 6/6/2011 4:05:10 PM

Grading Period: 1st Trimester

Class: Carroll, N /Beverlin 3/4 Grade(1) SEC:0102

Teacher: Natalie Carroll

Student	Overall Grade	Homework 20%	Quiz 15%	Assignment 15%	Project 20%	Test 25%	Bell Work 5%	Missing
Williams, Eugene	88.3%	92.2%	90.0%	100.0%	80.0%	96.7%	23.5%	
Werito, Gerald	100.0%					100.0%		
Walker, Jean	100.0%					100.0%		
Villanueva, Evelyn	100.0%					100.0%		
Vela, Bonnie	100.0%					100.0%		
Vega Gonzalez, Justin	100.0%					100.0%		
Vanetten, Shirley	100.0%					100.0%		1
Valle, Jane	55.6%				0.0%	100.0%		1
Martinez, Henry	62.5%			0.0%		100.0%		1
Mancera Herrera, Kathryn	71.7%	90.0%		0.0%		100.0%		2
Lowe, Ralph	100.0%					100.0%		
Jolley, Wayne	100.0%					100.0%		
Johnson, Alan	100.0%					100.0%		
Jackson, Dorothy	100.0%					100.0%		
Flores Nunez, Kathy	100.0%					100.0%		
Flores Aldaba, Wanda	100.0%					100.0%		
Estrella Acuna, Brian	100.0%					100.0%		
Dennis, Sandra	100.0%					100.0%		
Covington, Louis	94.5%	97.8%	83.2%	100.0%	100.0%	93.3%	82.4%	
Chavez, Carl	88.5%	106.4%	81.6%	50.0%	100.0%	93.3%	82.4%	
Charley, Jacqueline	90.6%	95.3%	88.5%	75.0%	100.0%	91.7%	82.4%	
Cervantes Vazque, Howard	90.6%	104.4%	81.7%	75.0%	100.0%	85.0%	100.0%	
Bustamante, Aaron	91.1%	95.3%	76.8%	100.0%	90.0%	90.0%	100.0%	
Bradley, Linda	91.3%	96.0%	75.2%	100.0%	90.0%	90.0%	105.9%	
Baker, Carlos	86.1%	119.6%	71.9%	75.0%	80.0%	80.0%	82.4%	
Bahena, Joshua	77.9%	107.7%	83.0%	75.0%	40.0%	83.3%	76.5%	
Antonio Gonzalez, James	77.7%	69.8%	92.8%	100.0%	40.0%	88.3%	94.1%	2
Alejandrez, Willie	95.1%	114.2%	95.9%	100.0%	80.0%	87.5%	100.0%	







## **Grading Module**

This section provides Grading module sample reports. The sample reports shown on the following pages include:

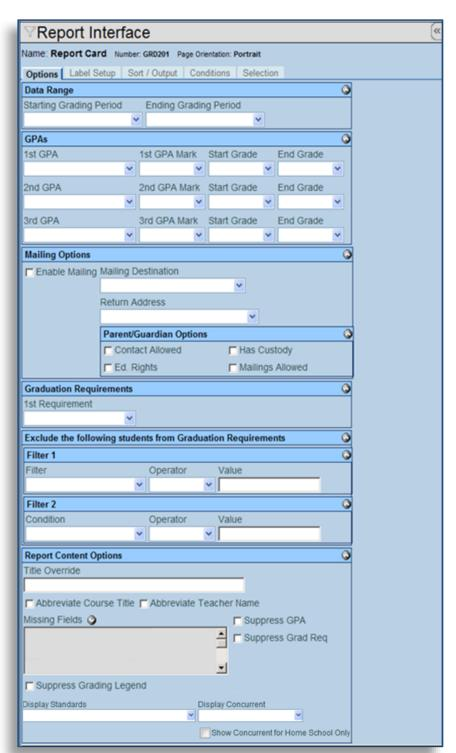
REPORT ID	DESCRIPTION
GRD201	Report Card (Generic)
GRD202	Report Card Tri Fold
GRD203	Report Card Pressure Seal Trifold
GRD204	Report Card Pressure Seal Trifold Preprinted
GRD205	Report Card Trifold B
GRD206	Report Card Pressure Seal Trifold Preprinted B
GRD207	Report Card Preprinted
GRD208	Report Card With Attendance Detail
GRD209	Report Card Selector
GRD401	Mark Listing By Student
GRD402	Mark Failing List
GRD403	Mark Verification by Teacher
GRD407	Mark Exception Report
GRD410	Mark Distribution by Teacher
GRD411	Mark Distribution by Course
GRD413	Honor Roll Report
GRD415	Student School Rank
GRD417	Eligibility Report
GRD418	Eligibility Detail Report
GRD419	Class Grading Form
GRD602	Mark Distribution by Ethnicity
GRD603	Sections Missing Marks List
GRD802	Grading Labels
GRD805	Grading Labels with GPA
GRD806	Grading Period Labels with GPA



#### **GRD201 - Report Card**

PAD Location: Synergy SIS>Grading>Reports>Individual

The GRD201 report prints one of the styles of report card available in Synergy SIS.



#### **Report Options:**

Date Range: Filters report output by a selected grading period or grading period range.

GPAs: Prints selected GPA information on the report card with other optional filtering.

Mailing Options: Defines mail to and return address information.

Graduation Requirements: Report output is based on a selected graduation requirement definition.

Exclude the following students from Graduation Requirements: Excludes students based on selected filters.

Report Content Options: Cosmetic and content parameters for the report card.



### **Enable Mailing Checked - Page 1**

ədt ni N	PTA meeting will be held on June 3, 2011 at 7:00 PN Library.	be held on June 14, 2011 at any	School Board election will school cafeteria or commo
	Hope High School Announcements:		District Announcements
	Counselor Department Phone	76998 Z∀	Tom McT 123 Main
Eclupo School Dist	123 Main St Phoenix, AZ 85694		PRESORTED FIRST-CLASS U.S. POSTAGE PAID 1234
	Kathleen/Phillip Aaron 1954 S Val Vista Dr Mesa, AZ 85234 IIIIIII.IIIIIIIIIIIIIIIIIIIII	ı	
- 2010-20	11		



#### **Enable Mailing Checked - Page 2**

Edupoint School District	Hope High School  Tom McGrew, Principal			Grade Legend
Edupoint School District				A = Outstanding B = Above Average C = Average
2010-2011	2010-2011 123 Main St Phoenix, AZ 85694 949-555-12		949-555-1212	D = Below Average F = Failure
Student Name: Abbott, Billy C.	Perm ID: <b>905483</b>	Home Room: 230	Grade:	WF = Withdraw/Fail I = Incomplete P = Pass

Period	Course ID	Course Title	3rd Qtr	Teacher	ABS	
0	SS51	Am Govt 123	A-	Jackson, Kathy	3	
	Comment	(s) Excellent Student				
1	EN46	Prin Eng III	В	Harder, Rachel	3	
2	PA86	Intermediate Acting	С	Gardner, David	2	
	Comment	(s) Showing Improvemen	t			
3	PE762	Weight Trn Boys	B-	Joseph, Thomas	2	
	Comment	(s) Good Participation In Needs To Follow Corr				
5	NC952	Rt 5th Per	Α	Rel Time, Rel Time	2	
	Comment(s) Shows Extra Effort					
6	NC962	Rt 6th Per	Α	Rel Time, Rel Time	1	
10	FS77	Prin&prac Econ	A-	Brandt P., Paula	2	

Class of 2011 Graduation Requirements						
Credits Credit Subject Area Required Earned						
Government	1.00	1.00				
Electives	7.00	14.00				
English Literature	2.00	2.00				
Mathematics	5.00	5.00				
Science Required	2.00	2.00				
American History	2.50	2.00				
Total Credits	19.50	26.00				

Grade Point Ave	rage
CUR GPA	3.195



#### **Enable Mailing Unchecked**

Edupoint School District	Hope High School  Tom McGrew, Principal		Grade Legend  A = Outstanding B = Above Average	
2010-2011	123 Main St Phoenix, AZ 85694	. "	949-555-1212	C = Average D = Below Average F = Failure
Student Name: Abbott, Billy C.	Perm ID: <b>905483</b>	Home Room: 230	Grade: 12	WF = Withdraw/Fail I = Incomplete P = Pass

Period	Course ID	Course Title	3rd Qtr	Teacher	ABS	
0	SS51	Am Govt 123	A-	Jackson, Kathy	3	
	Comment	(s) Excellent Student				
1	EN46	Prin Eng III	В	Harder, Rachel	3	
2	PA86	Intermediate Acting	С	Gardner, David	2	
	Comment	(s) Showing Improvemen	nt			
3	PE762	Weight Trn Boys	B-	Joseph, Thomas	2	
	Comment	(s) Good Participation In	Class			
		Needs To Follow Cor	rect Techn.			
5	NC952	Rt 5th Per	Α	Rel Time, Rel Time	2	
	Comment(s) Shows Extra Effort					
6	NC962	Rt 6th Per	Α	Rel Time, Rel Time	1	
10	FS77	Prin&prac Econ	A-	Brandt P., Paula	2	

Class of 2011 Graduation Requirements						
Credits Credits Subject Area Required Earned						
Government	1.00	1.00				
Electives	7.00	14.00				
English Literature	2.00	2.00				
Mathematics	5.00	5.00				
Science Required	2.00	2.00				
American History	2.50	2.00				
Total Credits	19.50	26.00				

Grade Point Ave	rage
CUR GPA	3.195



#### **GRD202 - Report Card Tri Fold**

PAD Location: Synergy SIS>Grading>Reports>Individual

The GRD202 report prints report cards which will tri-fold to fit in a #10 window envelope.



#### **Report Options:**

Date Range: Filters report output by a selected grading period or grading period range.

GPAs: Prints selected GPA information on the report card with other optional filtering.

Rank: Prints class rank on the printed output using selected GPA definition and grading period

Address Options: Defines mail to and return address information.

Parent/Guardian Options: Filters report by parent/guardian type.

Sort Options: Allows the report to be sorted by homeroom for hand-out instead of mailing.

Graduation Requirements: Report output is based on a selected graduation requirement definition.

Exclude the following students from Graduation Requirements: Excludes students based on selected filters.

Report Content Options: Cosmetic and content parameters for the report card.

Additional Filtering: Filters report output to include or exclude students based on Special Education or ELL program participation

Sort Type: Sorts report output using selected property.



Hope High School 123 Main St Phoenix, AZ 85694 949-555-1212

06/02/2011 10:32:28 AM

To the Parent/Guardian(s) of Abbott, Billy C.

1954 S Val Vista Dr Mesa, AZ 85234

Abbott, Billy C. Perm ID Grade

905483 12

Per. 0	Course / Teacher	3rd Qtr	ABS	Current Grading Period Comments
0 4	Am Govt 123	A-		Excellent Student
	Jackson, Kathy			
1 F	Prin Eng III	В		
H	Harder, Rachel			
2	ntermediate Acting	С		Showing Improvement
(	Gardner, David			
3 1	Weight Trn Boys	B-	2.00	Good Participation In Class
	Joseph, Thomas			Needs To Follow Correct Techn.
5 F	Rt 5th Per	Α		Shows Extra Effort
F	Rel Time, Rel Time			
6 F	Rt 6th Per	A		
F	Rel Time, Rel Time			
10 F	Prin&prac Econ	A-		
E	Brandt P., Paula			
С	UR GPA	3.195		
Di	istrict Announcements:			

Class Rank Current Marking Period 3.090000

17

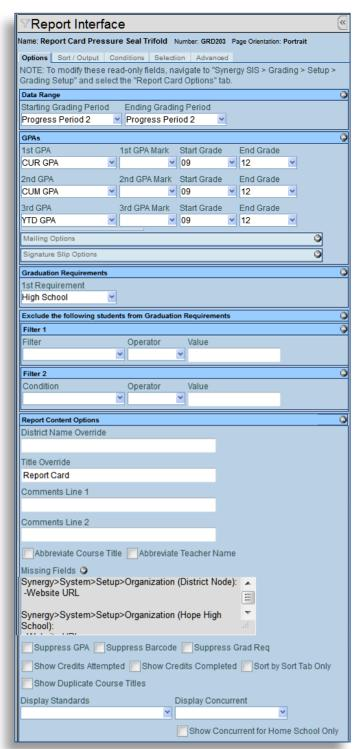
School Board election will be held on June 14, 2011 at any school cafeteria or commons area.



#### **GRD203 - Report Card Pressure Seal Trifold**

PAD Location: Synergy SIS>Grading>Reports>Individual

The GRD203 report prints a Trifold pressure sealed report card which can be converted to a report card with signature lines or no footer.



#### **Report Options:**

Date Range: Filters report output by a selected grading period or grading period range.

GPAs: Prints selected GPA information on the report card with other optional filtering.

Footer Options: Defines mailing and signature options.

Graduation Requirements: Prints a selected graduation requirement on the report.

Exclude the following students from Graduation Requirements: Excludes students based on filter choices.

Report Content Options: Cosmetic and content parameters for the report card.



#### **Pressure Sealed Trifold**

Hope High School Tom McGrew, Principal				Edupoint School District	Student Name: Abbott, Billy C.		
123 Ma Phoeni	ain St x, AZ 85694	949-55	5-1212	2010-2011	Perm ID: 905483	Grade:	Home Room: 230
Period	Course ID	Course Title	3rd Qtr	Teacher			ABS
0	SS51	Am Govt 123	A-	Jackson, Kathy			
	Commen	t(s) Excellent Student					
1	EN46	Prin Eng III	В	Harder, Rachel			;
2	PA86	Intermediate Acting	С	Gardner, David			
	Commen	t(s) Showing Improvement	ent				
3	PE762	Weight Trn Boys	B-	Joseph, Thomas			
	Commen	t(s) Good Participation In Needs To Follow Co					
5	NC952	Rt 5th Per	Α	Rel Time, Rel Time			
	Commen	t(s) Shows Extra Effort					
6	NC962	Rt 6th Per	Α	Rel Time, Rel Time			
10	FS77	Prin&prac Econ	A-	Brandt P., Paula			:
GF	PA CU	R GPA	3.195				
Grade Le		Outstanding B = , ncomplete P = I	Above Average Pass	C = Average D = Below Ave	rage F = F	ailure	WF = Withdraw/Fa

Class of 2011 Graduation Requirements						
Subject Area	Credits Required	Credits Earned				
Government	1.00	1.00				
Electives	7.00	14.00				
English Literature	2.00	2.00				
Mathematics	5.00	5.00				
Science Required	2.00	2.00				
American History	2.50	2.00				
Total Credits	19.50	26.00				



Hope High School 123 Main St Phoenix, AZ 85694

PRESORTED FIRST-CLASS U.S. POSTAGE PAID 1234

Kathleen/Phillip Aaron 1954 S Val Vista Dr Mesa, AZ 85234

HalaldaddaHalallald

- 2010-2011



### **Pressure Sealed Trifold with Signature Lines**

	Jana High Cal-	ما	E	dupoint Sc	hool Distr	rict	Student Nam				
F	Hope High Scho Fom McGrew, Princip	OI al	-	-			Abbott,	Billy C			
123 Main St Mission Viejo, C		 49-555-121:	2	First C 2007-			Perm ID: 905483	Grade:		Home Room: 403	
Period Cours	e ID Course Title		Tea	cher				Citz	Cond	WkHbt	Cur
0 SS51	Am Govt			son K, Kathy				0	0	0	
	nment(s) Excellent Stud			····,							
	Good Attitude Shows Extra I		ass								
1 AR54	Beg Jewelry			van J, Joe				S	S	S	0
Com	nment(s) Good Attitude Shows Extra I		ass								
2 PA86	Int Acting		B Gard	dner D, David				s	s	s	2
3 PE761	Weight Trn Boy	'S	B Jose	eph T, Thomas				s	s	S	0
	nment(s) Excellent Stud	dent									
4 EN60	Eng (brit) Lit		D Sny	der J. Joan				s	S	N	0
	nment(s) Please Conta							-	-	_	
5 NC951				Time, Rel Time				S	S	S	0
6 NC961				Time, Rel Time				S	S	S	0
GPA	CUR GPA	2.107	CUM		1.812	YTD G			107	14.5	Ithdraw/Fail
Frade Legend	A = Outstanding I = Incomplete	B = Above A	/erage	C = Average	D=E	Below Average	F=F	allure		VVF = VV	itnaraw/Faii
itz Legend	O = Outstanding	S = Satisfact		N = Needs Improv							
ond Legend	O = Outstanding	S = Satisfact		N = Needs Improv							
/kHbts Legend	O = Outstanding	S = Satisfact	ory	N = Needs Improv	ement						
Class of 2008	B Graduation Requir	ements									
		Credits	Credits								
Subject Area		Required	Earned								
Mathematics		3.00	3.00								
Science Requi		3.00	3.00 3.00								
American Hist	Ory	3.00	0.00								
Covernment		3.00									
	Geography	3.00	3.00								
Government World History Electives	Geography	3.00	3.00 160.00								
World History Electives		3.00 3.00 18.00	160.00 172.00								
		3.00	160.00								
World History Electives Total Credits  Please sign a	and return to home	3.00 18.00	160.00 172.00		<u>.</u>	omeroom T	eacher				
World History Electives Total Credits	and return to home	3.00 18.00	160.00 172.00		·	omeroom T	eacher				
World History Electives Total Credits  Please sign a	and return to home	3.00 18.00	160.00 172.00			omeroom T					



#### **Pressure Sealed Trifold - No Footer**

		ope High Sch			Edupoint S		rict	Student Nam Abbott,					
123 Maii Mission	n St		949-555-	1212		Quarter 7-2008		Perm ID: 905483		ade: 2	Home I	lome Room: 403	
Period	Course	ID Course Title			Teacher				Citz	Cond	WkHbt	Cur	
0	SS51	Am Govt		Α	Jackson K, K.				0	0	0		
	Com	ment(s) Excellent St Good Attitud Shows Extra	le/beha∨r l	in Class									
1	AR54	Beg Jewelry		С	Sullivan J, J.				S	S	S	C	
	Com	ment(s) Good Attitud Shows Extra		n Class									
2	PA86	Int Acting		В	Gardner D, D.				S	S	S	2	
3	PE761	Weight Trn Bo	oys	В	Joseph T, T.				S	S	S	C	
	Com	ment(s) Excellent St	udent										
4	EN60	Eng (brit) Lit		D	Snyder J, J.				S	S	N	(	
	Com	ment(s) Please Cont	act Teach	er									
5	NC951	Rt 5th Per		C+	Rel Time, R.				S	S	S	(	
6	NC961	Rt 6th Per		C+	Rel Time, R.				S	S	S	(	
GP.	A	CUR GPA	2.10	07	CUM GPA	1.812	YTD G	PA	2.1	07			
Grade Le		A = Outstanding I = Incomplete	B = Abo	ove Average	C = Average	D =	Below Average	F = F	ailure		WF = W	ithdraw/Fa	
Citz Lege	nd	O = Outstanding	S = Sat	isfactory	N = Needs Impr	rovement							
Cond Leg	end	O = Outstanding	S = Sat	isfactory	N = Needs Impi	ovement							
WkHbts L	egend	O = Outstanding	S = Sat	isfactory	N = Needs Impr	rovement							

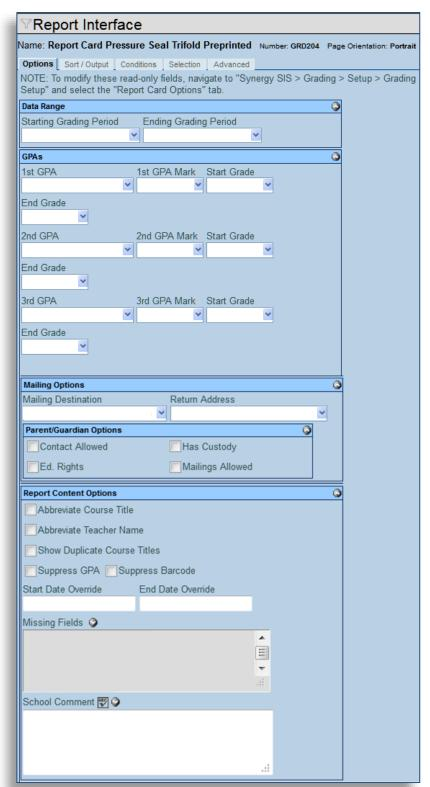
Class of 2008 Graduation Requir	ements	
Subject Area	Credits Required	Credits Earned
Mathematics	3.00	3.00
Science Required	3.00	3.00
American History	3.00	3.00
Government	3.00	0.00
World History Geography	3.00	3.00
Electives	3.00	160.00
Total Credits	18.00	172.00



### **GRD204 – Report Card Pressure Seal Trifold Preprinted**

PAD Location: Synergy SIS>Grading>Reports>Individual

The GRD204 report prints a Trifold pressure sealed report card which produces on a preprinted form.



#### **Report Options:**

Date Range: Filters report output by a selected grading period or grading period range.

GPAs: Prints selected GPA information on the report card with other optional filtering.

Mailing Options and Parent/Guardian Options: Defines mailing options.

Report Content Options: Cosmetic and content parameters for the report card.



Hope High School				Third Quarter		
Abbott, Billy C.			905483	12	01/03/2011	03/09/2011
0 Am Govt 123	Jackson, Kathy	A-	0.00	3 Excellent Stud	ent	
1 Prin Eng III	Harder, Rachel	В	0.00	3		
2 Intermediate Acting	Gardner, David	С	0.00	2 Showing Impro	ovement	
3 Weight Trn Boys	Joseph, Thomas	B-	0.00	2 Good Participa	ation In Class	
				Needs To Follo	ow Correct Techn.	
5 Rt 5th Per	Rel Time, Rel Time	Α	0.00	2 Shows Extra E	Effort	
6 Rt 6th Per	Rel Time, Rel Time	Α	0.00	1		
10 Prin&prac Econ	Brandt P., Paula	Α-	0.00	2		

Hope High School 123 Main St Phoenix, AZ 85694

> Kathleen/Phillip Aaron 1954 S Val Vista Dr Mesa, AZ 85234

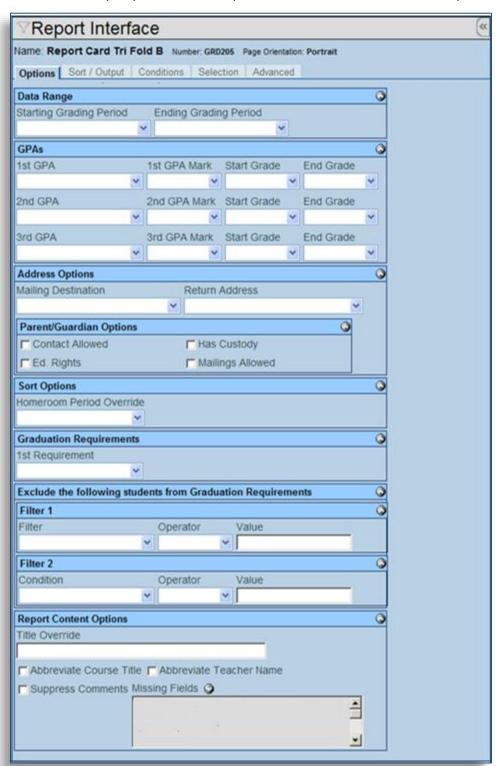
Third Quarter - 2010-2011



#### **GRD205 – Report Card Trifold B**

PAD Location: Synergy SIS>Grading>Reports>Individual

The GRD205 report prints a tri-fold report card to fit in a #10 window envelope.



#### **Report Options:**

Date Range: Filters report output by a selected grading period or grading period range.

GPAs: Prints selected GPA information on the report card with other optional filtering.

Address Options: Defines mailing options.

Sort Options: Sorts report output on selected homeroom period.

Graduation

Requirements: Prints a selected graduation requirement on the report.

Exclude the following students from Graduation Requirements: Excludes students based on filter choices.

Report Content Options: Cosmetic and content parameters for the report card.



### Hope High School 123 Main St Phoenix, AZ 85694 Phone:949-555-1212

To the Parent/Guardians of:

Abbott, Billy C. 1954 S Val Vista Dr Mesa, AZ 85234 Perm Id: 905483 Grade: 12 Homeroom: 230

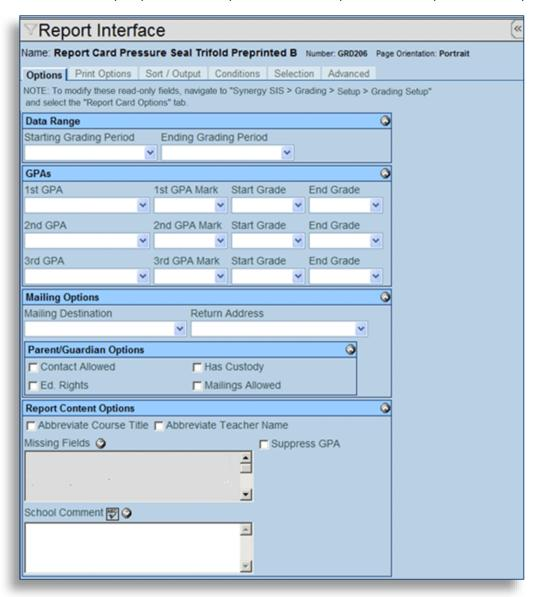
Per	Course/ Teacher	3rd Qtr				AB	s
0	AM GOVT 123	A-				3	
	Jackson, Kathy						
1	PRIN ENG III	В				3	
	Harder, Rachel						
2	INTERMEDIATE ACTING	С				2	
	Gardner, David						
3	WEIGHT TRN BOYS	B-				2	
	Joseph, Thomas						
5	RT 5TH PER	Α				2	
	Rel Time, Rel Time						
6	RT 6TH PER	Α				1	
	Rel Time, Rel Time						
10	PRIN&PRAC ECON	A-				2	
	Brandt P., Paula						
G	PA CUR GPA	3.195					



#### **GRD206 – Report Card Pressure Seal Trifold Preprinted B**

PAD Location: Synergy SIS>Grading>Reports>Individual

The GRD206 report prints a Trifold pressure sealed report card which produces on a preprinted form.



#### **Report Options:**

Date Range: Filters report output by a selected grading period or grading period range.

GPAs: Prints selected GPA information on the report card with other optional filtering.

Mailing Options and Parent/Guardian Options: Defines mailing options.

Report Content Options: Cosmetic and content parameters for the report card.



Нор	oe High School				Thir	d Quarter		
	Abbott, Billy C.	,	905483			12	01/03/2011	03/09/2011
0	Am Govt 123	Jackson, Kathy	A-	0.00	0	3	Excellent Student	
1	Prin Eng III	Harder, Rachel	В	0.00	S	3		
2	Intermediate Acting	Gardner, David	С	0.00	N	2	Showing Improvement	
3	Weight Trn Boys	Joseph, Thomas	B-	0.00	S	2	Good Participation In Cla Needs To Follow Correct	
5	Rt 5th Per	Rel Time, Rel Time	Α	0.00	0	2	Shows Extra Effort	
6	Rt 6th Per	Rel Time, Rel Time	Α	0.00	0	1		
10	Prin&prac Econ	Brandt P., Paula	A-	0.00	0	2		

CUR GPA: 3.195

Hope High School 123 Main St Phoenix, AZ 85694

> Kathleen/Phillip Aaron 1954 S Val Vista Dr Mesa, AZ 85234

 $H_{in} I_{in} I_{in}$ 

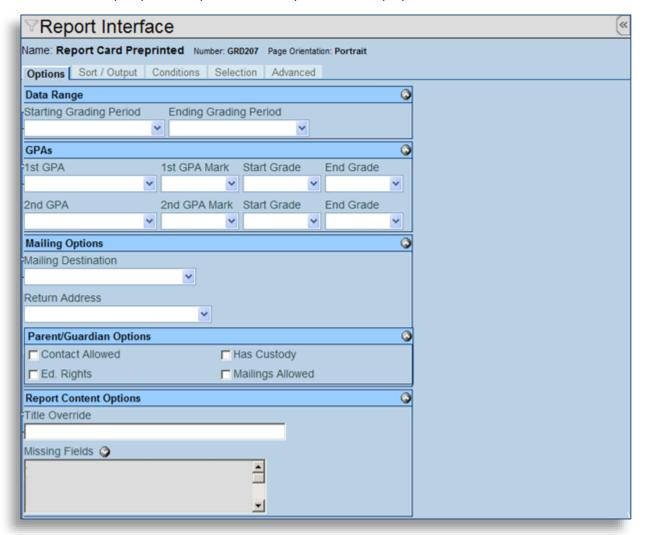
Third Quarter - 2010-2011



#### **GRD207 – Report Card Preprinted**

PAD Location: Synergy SIS>Grading>Reports>Individual

The GRD207 report prints a report card which produces on a preprinted form.



#### **Report Options:**

Date Range: Filters report output by a selected grading period or grading period range.

GPAs: Prints selected GPA information on the report card with other optional filtering.

Mailing Options and Parent/Guardian Options: Defines mailing options.

Report Content Options: Prints a title which replaces the default title for the report card.



#### ACADEMIC MARKS

- A = Outstanding
- B = Above Average
- C = Average
- D = Below Average
- F = Failure
- WF = Withdraw/Fail l = Incomplete

School Board election will be held on June 14, 2011 at any school cafeteria or commons area.

Kathleen/Phillip Aaron 1954 S Val Vista Dr Mesa, AZ 85234

Idalladalladdaddalall

Joseph, T.

Rel Time, R.

Rel Time, R.

Brandt P., P.

B-

Α

Α

- Please Contact Teacher Excellent Student
- A B C D E F G H Good Attitude/behavr In Class Good Participation In Class
- Shows Extra Effort Complete/accurate Assignments
- Showing Improvement Experiences Difficulty
- Test Scores Neg. Affect Grade Doesn't Bring Matris To Class Missing Makeup Or Class Work Inappropriate Classroom Behavr

- Absences/tardies Affect Work Needs To Follow Correct Techn.

0

0

2 0

2

DN

Ε

Abbott, Billy C. Perm ID: 90548:	3	PTA meeting will be held on June 3, 2011 at 7:00 PM in the Library.	Норе	High So	chool
		3rd Qtr	ABS		
Am Govt	Jackson, K.	A-	3	0	В
Prin Eng Iii	Harder, R.	В	3	0	
Int Acting	Gardner D	c	2	Λ	GC

Prin&prac Econ CUR GPA: 3.195

Weight Trn Boys

Rt 5th Per

Rt 6th Per



#### **GRD 208 - Report Card With Attendance Detail**

PAD Location: Synergy SIS>Grading>Reports>Individual

The GRD208 report prints a report card with selected attendance details.



#### **Report Options:**

Data Range: Filters report output to selected Starting Grading Period/Ending Grading Period. Filters report output to a selected class period or period range.

Mailing Options: Defines mail to and return address information.

Report Content Options: Cosmetic and content parameters for the report card.

Attendance Options: Select the Report Card Attendance Definition to use for the report.



Hope High School **Edupoint School District** Gordon Aderson, Principal 123 Main St Phoenix, AZ 85694 2012-2013 Phoenix, AZ 85694 949-555-1212 Student Name: Perm ID: Homeroom Teacher: Grade: Date Printed: Edwards, Christine L. 904158 Wallace, Judy 10 12/06/2012

To the Parent or Guardian of: Edwards, Christine L.

1121 E Jarvis Av Mesa, AZ 85604

	Grade Detail											
Course Title	Teacher	1st Qtr	Credit	ABS								
Rel Time A Hr	Rel Time, Rel Time	D	0.00									
Lit Explor	Wallace, Judy	B-	0.00									
Algebra II	Bayer M., Michelle	C+	0.00									
Biology	Webster, Bill	D	0.00									
Weight Trn Boys	Rustad, Shawn	C+	0.00									
Thea Arts I	Gardner, David	A-	0.00									
AA Girls Sp	Oden, Jacy	C-	0.00									

Grading Scale

A = Outstanding B = Above Average C = Average D = Below Average F = Failure

WF = Wfthdraw/Fail I = Incomplete

Hope High School Gordon Aderson, Principal				Edupoint Scho	ol Distri	ct
123 Main St Phoenix, AZ 85694	949-555-1212		2012-2013	Phoenix, AZ 85694		
Student Name: Edwards, Christine L.		Perm ID: 904158	Homeroom Teacher: Wallace, Judy		Grade: 10	Date Printed: 12/06/2012

					At	endar	nce De	tail				
	Rel Time A Hr	Lit Explor	Algebra II	Biology	Weight Trn Boys	Thea Arts I	AA Girls Sp					
09/13/2012 - Thursday		Unv	Unv									
10/16/2012 - Tuesday							Exc					
11/01/2012 - Thursday		Exc	Exc									

Attendance Key				
Act = Activity	Adm = Couns/admi	Alc = Alt Lm Ct	Bsp = Bussspend	Cou = Counseling
E = Exc Tardy	Exc = Excused	Fnl = Funeral	HI = Health	ill = Illness
lss = lss	Lic = Lice	Oth = Other	Sus = Suspension	Tdy = Tardy
Unv = Unverified	Unx = Unexcused	Vac = Vacation	Wv = Waived	



#### **GRD 209 - Report Card Selector**

PAD Location: Synergy SIS>Grading>Reports>Individual

The GRD209 report prints a district customized report card. The district can define various report card formats. Attendance data can be shown, and progress periods can be printed in different sort orders on the report card. See ETN-SIS-20120608\_A24582.



#### **Report Options:**

Date Range: Filters report output by a selected grading period or grading period range.

Indicate Type: Filter output to include selected grading period type.

Suppress Back Page Image: Filter output to suppress selected back page image.

Bell Period: Filter to group by selected bell period.

Custom Sort Section Date:

School Comment: Include a comment to be printed on report. Use to spell check. Use for more space.

Student Info: Filter report output by Perm ID, Last, First Name and or Grade range.



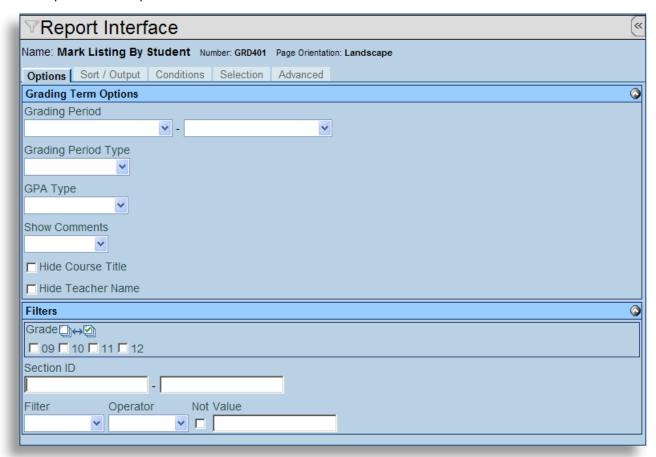
															Edupoint School District 123 Main St Phoentx, AZ 85694	
														To the Parent(s)/Guardian(s) of: Abbott Billy C. 1950 S Val Vista Dr Mesa, AZ 86234		
Edupoint School District 123 Main St	st.		9054	483	AI F	ST bbott, I	UDEN Billy C				F	GRA	ADE 2	<b>\</b>		
Phoenix, AZ 85694	TEACHED				ADE	MIC	MAF	RKS			09/0 WORK	03/2012	10/05/2012	COMMENTS		
O Am Govt	Jackson, K.	1st Qtr	2nd Qtr	S1 Final	3rd Qtr				ABS	END	HABITS	COMMENT SPACING V Excellent		HORIZONTALLY WITH THE ER A COURSE WITH MUL	E COURSE TO WHICH TIPLE COMMENTS.	THEY APPLY.
Beg Jewelry     Intermediate Acting     Weight Tm Boys     Eng (brit) Lit     Spanish II     Biology	Sullivan, J.  Gardner, D.  Joseph, T.  Snyder, J.  Olstad, T.  Tofft, R.	C B B D C+ A-										Shows Ex Good Atti Shows Ex Excellent	tude in Class xtra Effort tude in Class xtra Effort Student Control Student Control Teacher			
Pag	e 1 of 1		T										See reverse	e side for interpr	etation of mark	is.



#### **GRD401 – Mark Listing By Student**

PAD Location: Synergy SIS>Grading>Reports>List

The GRD401 report prints a list of selected student's mark information for the specified grading period(s). The user must select a grading period, grading period type and GPA type to print. The user can also select show comments, hide course title and hide teacher name. The report includes the student name, perm ID, grade, gender, credit attempted, credit completed, GPA, period, course title, section ID, teacher name (if not hidden), mark, credits and comments (if selected to print) information. High school staff and counselors use this report to aid the placement of students into classes.



#### **Report Options:**

Grading Period: Filter output to include selected grading period(s).

Grading Period Type: Filter output to include selected grading period type.

GPA Type: Filter report output to print specified GPA type.

Show Comments: Filter report output to print comment codes or full description.

Hide Course Title: Filter report output to hide course titles.

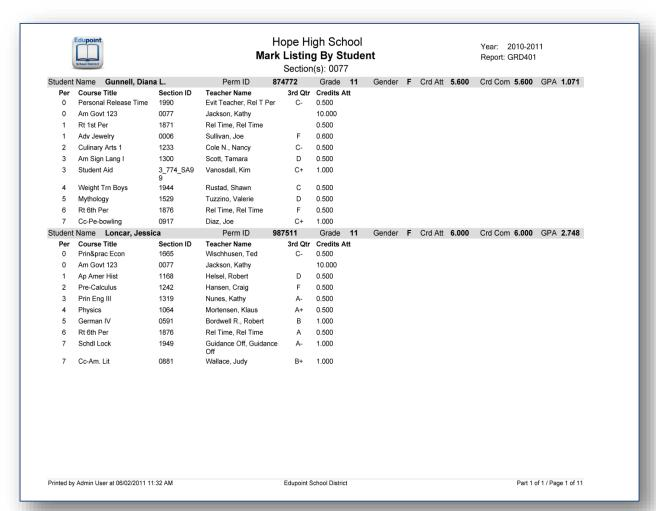
Hide Teacher Name: Filter report output to hide teacher name.

Grade: Filter report output to print selected grade(s).

Section ID: Filter report output to print selected section(s).

Filter/Operator/Not/Value: Filter report output to print only selected property according to the chosen operator and value.



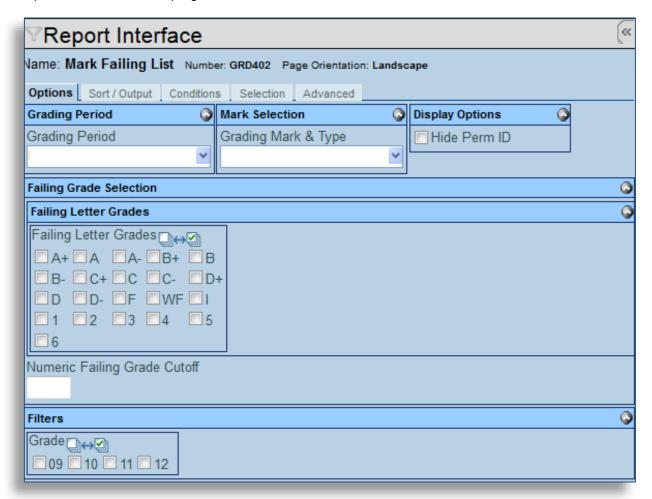




#### **GRD402 – Mark Failing List**

PAD Location: Synergy SIS>Grading>Reports>List

The GRD402 report prints a list of student's with failing grades for the specified grading period. The user must select a grading mark and type and failing letter grade or numeric cutoff to print. The user can also select to hide the student's perm ID. The report includes the student name, perm ID, grade, period, course ID and course title, staff name, failing grade and comment codes. High school staff and counselors use this report to monitor student progress in classes.



#### **Report Options:**

Grading Period: Filter report to run selected grading period.

Grading Mark & Type: Filter output to include selected grading period and type.

Hide Perm ID: Filter output to exclude student perm ID.

Failing Letter Grades: Filter report output to print students with specified letter grade(s).

Numeric Failing Grade Cutoff: Filter report output to print student's with specified numeric grade.

Grade: Filter report output to include specified grade.





## Hope High School Mark Failing List

Year: 2010-2011 Report: GRD402

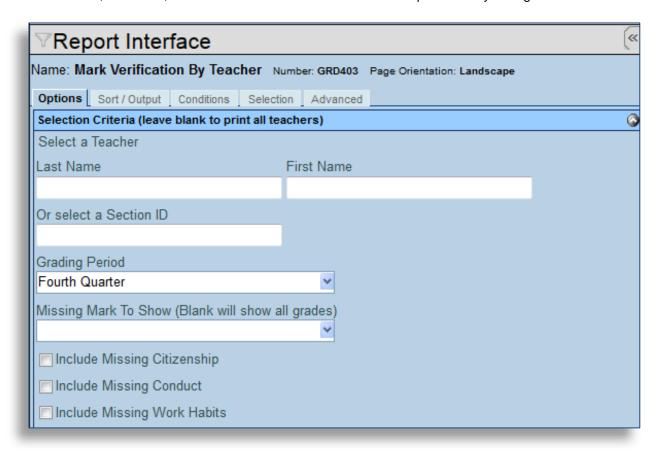
Student Name	Grade	Period	Course ID	Course Title	Staff Name	Grade	1	2	nt Co	4	5	6 7	8	9
Acunia, Kenneth O.	10	2	MA312	Alt Geom 2nd Sm	O'Neill, Patrick	F								
Adair, Diane N.	10	2	PE41	,										
Aguilar, Carolyn C.	10	4	SC492	3										
Ahlstrom, Linda K.	10	2	PP83B	English	Salcido, Valorie	F								
•		3	SC422	Life Science	Tofft, Robert	F								
Akin, Andrea E.	10	0	NC902	Rel Time A Hr	Rel Time, Rel Time	F								
Alcazar, Eugene A.	10	0	NC902	Rel Time A Hr	Rel Time, Rel Time	F								
Alder, Brenda I.	10	0	NC902	Rel Time A Hr	Rel Time, Rel Time	F								
		4	EN58W	AA Am His	Wallace, Judy	F								
Alston, Douglas G.	10	2	IT312	Comp Aided D&d	Kish, Lou	F								
		6	NC402	Personal Release Tir	Evit Teacher, Rel T Per	F								
Andazola, Kathleen E.	10	0	NC902	Rel Time A Hr	Rel Time, Rel Time	F								
Armenta, Brian A.	10	3	EN51	Lit Explor	Creaser, Lisa	F								
Arnett, Janice	10	2	PE41	Cheerleading	Oden, Jacy	F								
Asay, Carlos H.	10	3	IT92			F								
Ault, Helen S.	10	1	WL222	Spanish II	Scafaria, Dominic	F								
Bagby, Kathy R.	10	5	EN33	Prin Eng I	Stauffer, Paige	F								
Baker, Norma R.	10	7	SCHDL	Schdl Lock	Guidance Off, Guidance O	F								
Barnes, Harry M.	10	1	SC492	Biology	Edelstein, Anne	F								
Barnes, Wanda	10	6	AR63	Beg Drawing	Gunn, Gwen	F								
Barrow, Stephen D.	10	1	MA312	Alt Geom 2nd Sm	Hansen, Craig	F								
		3	CB18	Desktop Publish	Richardson, Jerry	F								
Batchelder, Jesse D.	10	6	SC492	Biology	Tofft, Robert	F								
Beck, Jessica A.	10	4	SC492 Biology Worsnop, William		F									
Beit, Amy	10	6	EN51 Lit Explor Wallace, Judy		F									
Bennett, Lois	10	0	NC902	Rel Time A Hr	Rel Time, Rel Time	F								
		1	NC402	Personal Release Tir	Evit Teacher, Rel T Per	F								
Bethea, Daniel D.	10	5	PP71B	Mathematics	Myers, Tom	F								
Bettencourt, Brian J.	10	1	WL222	Spanish II	Behm A., Angela	F								
Bigler, Paul T.	10	4	MU80	Concert Band	Burgener S., Scott	F								
Biro, Judy E.	10	0	NC902	Rel Time A Hr Rel Time, Rel Time		F								
Black, Wanda M.	10	3	WL23W2	Spanish III Donaldson, Keldon		F								
Blair, Peter W.	10	0	MA302	Geometry Lewis, Jeff F										
Blount, Gregory R.	10	3	SC492	Biology	Fetters, Jenny	F								
Boatright, Stephen D.	10	4	NC402	Personal Release Tir	Evit Teacher, Rel T Per	F								
Bohn, Charles J.	10													
Printed by Admin User at 06/02/2011	11:41 AM			Edupoint School I	District								Pa	ge 1 of 3



#### **GRD403 – Mark Verification By Teacher**

PAD Location: Synergy SIS>Grading>Reports>List

The GRD403 report prints a list of student's grades for each teacher's class. The user can select a teacher's class by teacher's last name, first name or section ID. The report is printed by teacher then period and includes the period, section ID, course ID and title, student name, sis number, mark, conduct, citizenship, work habits, absences, credit and comment. Teachers use this report to verify their grades.



#### **Report Options:**

Last Name: Filter report output to include just the teachers with the specified last name.

First Name: Filter report output to include just the teachers with the specified first name.

Or select a Section ID: Filter report output to print specified section.

Grading Period: Filter report to run selected grading period.

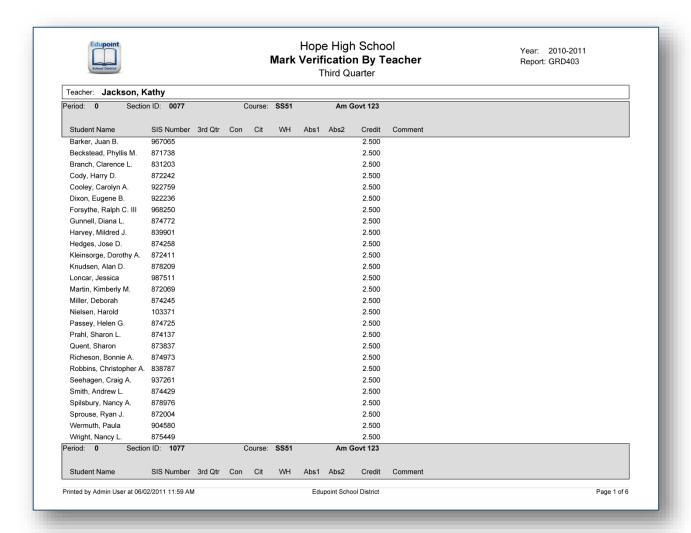
Missing Mark To Show (Blank will show all grades): Filter report output to print a specified marking period or any missing marks.

Include Missing Citizenship: Check to include in report output.

Include Missing Conduct: Check to include in report output.

Include Missing Work Habits: Check to include in report output.



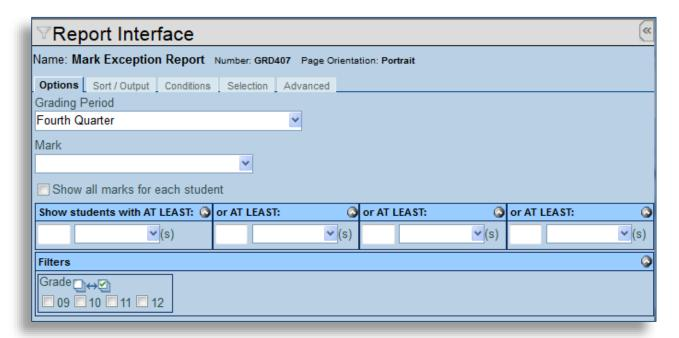




#### **GRD407 – Mark Exception Report**

PAD Location: Synergy SIS>Grading>Reports>List

The GRD407 report prints a list of student's with the specified grade. The user must select a mark to print for and a number and specific grade. The user can choose up to four different marks for this report. The user may also choose to print just one grade. The report is printed by student and includes the student name, perm ID, grade, period, course title, teacher name, mark, conduct, and work habits. School staff and counselors use this report to monitor students' progress.



#### **Report Options:**

Grading Period: Filter report to run selected grading period.

Mark: Filter report output to include just the selected marking period.

Show student with AT LEAST: Filter report output to include students with a specified amount of a particular mark.

Grade: Filter report output to print specified grade(s).



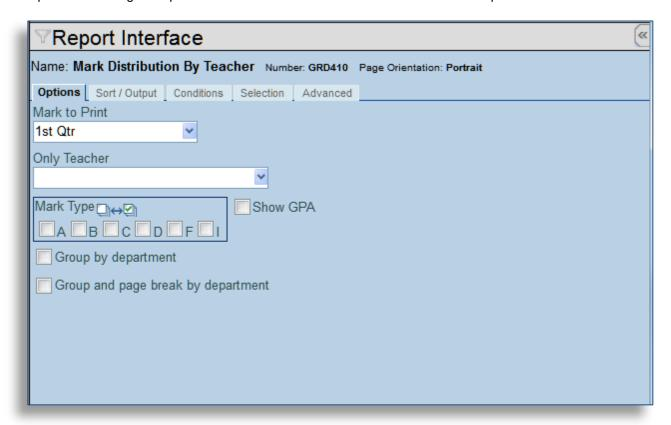
School District	Hope High School  Mark Exception Report  3rd Otr					Year: 2010-2011 Report: GRD407			
Student Name	Perm ID	Grade	Per	Course Title	Teacher Name	Mark	Con	WH	
Acunia, Kenneth O.	110412	10	2	Alt Geom 2nd Sm	O'Neill, P.	F			
Adair, Diane N.	903912	10	2	Cheerleading	Oden, J.	F			
Aguilar, Carolyn C.	902692	10	4	Biology	Dunham, C.	F			
Ahlstrom, Linda K.	120451	10	2	English	Salcido, V.	F			
			3	Life Science	Tofft, R.	F			
Akin, Andrea E.	902875	10	0	Rel Time A Hr	Rel Time, R.	F			
Alcazar, Eugene A.	141517	10	0	Rel Time A Hr	Rel Time, R.	F			
Alder, Brenda I.	967569	10	0	Rel Time A Hr	Rel Time, R.	F			
			4	AA Am His	Wallace, J.	F			
Alston, Douglas G.	901639	10	2	Comp Aided D&d	Kish, L.	F			
			6	Personal Release Time	Evit Teacher, R.	F			
Andazola, Kathleen E.	900923	10	0	Rel Time A Hr	Rel Time, R.	F			
Armenta, Brian A.	903942	10	3	Lit Explor	Creaser, L.	F			
Arnett, Janice	903731	10	2	Cheerleading	Oden, J.	F			
Asay, Carlos H.	904210	10	3	Auto Repair II	Brook C., C.	F			
Ault, Helen S.	938476	10	1	Spanish II	Scafaria, D.	F			
Bagby, Kathy R.	901299	10	5	Prin Eng I	Stauffer, P.	F			
Baker, Norma R.	901599	10	7	Schdl Lock	Guidance Off, G.	F			
Barnes, Harry M.	979887	10	1	Biology	Edelstein, A.	F			
Barnes, Wanda	148738	10	6	Beg Drawing	Gunn, G.	F			
Barrow, Stephen D.	902270	10	1	Alt Geom 2nd Sm Desktop Publish	Hansen, C. Richardson, J.	F F			
Batchelder, Jesse D.	158741	10	6	Biology	Tofft, R.	F			
Beck, Jessica A.	904857	10	4	Biology	Worsnop, W.	F			
Beit, Amy	936939	10	6	Lit Explor	Wallace, J.	F			
Bennett, Lois	902782	10	0	Rel Time A Hr Personal Release Time	Rel Time, R. Evit Teacher, R.	F F			
Bethea, Daniel D.	866344	10	5	Mathematics	Myers, T.	F			
Bettencourt, Brian J.	975756	10	1	Spanish II	Behm A., A.	F			
Bigler, Paul T.	921032	10	4	Concert Band	Burgener S., S.	F			
Biro, Judy E.	902351	10	0	Rel Time A Hr	Rel Time, R.	F			
Black, Wanda M.	904780	10							



#### **GRD410 - Mark Distribution by Teacher**

PAD Location: Synergy SIS>Grading>Reports>List

The GRD410 report prints a list of teachers and their mark distribution information. The user must select a mark to print. The user can also choose a specific teacher to print. The report is printed by teacher and includes the teacher name, course title and ID, period and total and percentage for each mark, plus the option of showing a simple GPA for the data. School administrators use this report.



#### **Report Options:**

Mark to Print: Filter report output to include just the selected marking period.

Only Teacher: Filter report output to include specified teacher.

Mark Type: Filter report output to specific marks.

Show GPA: The report has the ability to show a simple GPA calculation for the filtered data.

Group by department: Filter report output to group by department.

Group and page break by department: Filter report output to group and page break by department.



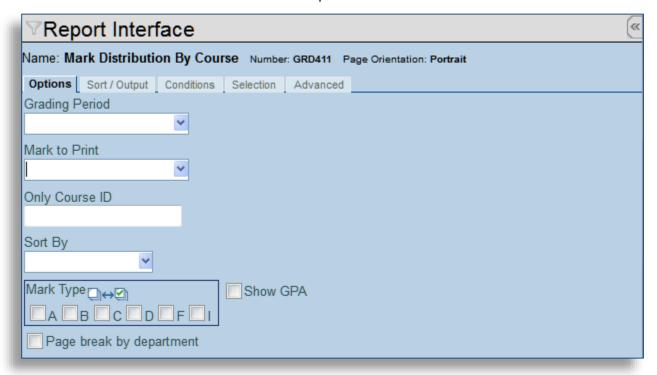
#### Hope High School Year: 2010-2011 Mark Distribution By Teacher Report: GRD410 3rd Qtr D Other Pct Total Total Pct Total Pct Total Pct Total Pct Total Pct Total Pct Course Title and ID Jackson, Kathy Am Govt 123 (SS51) 0 6 22.22 4 14.81 13 48.15 3 11.11 3.70 0 0.00 0 0.00 Psychology II (SS77) 3 20.00 3 20.00 6 40.00 3 20.00 0 0.00 0 0.00 0.00 Am Govt 123 (SS51) 6.90 6 20.69 13 44.83 7 24.14 3.45 0.00 0 0.00 2 0 Am Govt 123 (SS51) 6 24.00 8 32.00 8 32.00 3 12.00 0 0.00 0 0.00 0 0.00 Am Govt 123 (SS51) 8.33 7 29.17 8 33.33 6 25.00 4.17 0.00 0.00 15.83 23.33 40.00 18.34 2.50 0.00 0.00 48 **Grand Totals** 19 15.83 28 23.33 40.00 22 18.34 3 2.50 0 0.00 0.00 Printed by Admin User at 06/02/2011 12:04 PM Edupoint School District Page 1 of 1



#### **GRD411 – Mark Distribution by Course**

PAD Location: Synergy SIS>Grading>Reports>List

The GRD411 report prints a list of courses and their mark distribution information. The user must select a mark to print. The user can also choose a specific course to print. The report is printed by course and includes the course title and ID, teacher name, period and total and percentage for each mark, plus a simple GPA calculation. School administrators use this report.



#### **Report Options:**

Grading Period: Filter report to run selected grading period.

Mark to Print: Filter report output to include just the selected marking period.

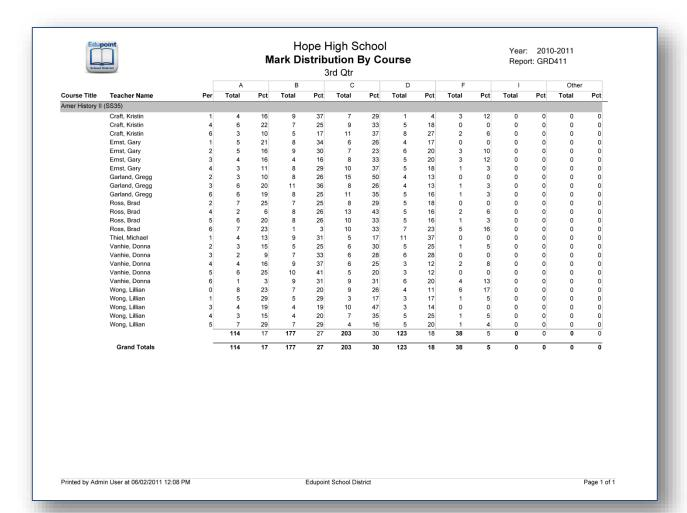
Only Course ID: Filter report output to include specified course.

Mark Type: Filter report output to include specified marks.

Show GPA: The report has the ability to show a simple GPA calculation for the filtered data.

Page break by department: Filter report output to page break by department.



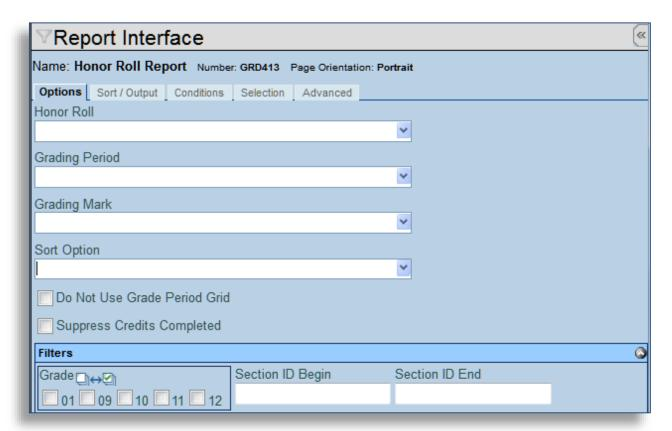




#### **GRD413 – Honor Roll Report**

PAD Location: Synergy SIS>Grading>Reports>List

The GRD413 report prints many different honor rolls each of which may be defined by the user.



#### **Report Options:**

Honor Roll: Filters the report output to recognize only one specified honor roll definition.

Grading Period: Filters the report output to print data for the selected grading period.

Sort Option: Sorts the report output by the selection sort option.

Do Not Use Grade Period Grid: Filter report output to not use grade period grid.

Suppress Credits Completed: Filter report output to suppress credits completed.

Grade: Filter report output to include just the selected grade or grade range.

Section ID Begin/Section ID End: Filter report output to include a section ID range.





Printed by Admin User at 06/02/2011 12:09 PM

# Hope High School Honor Roll Report Title: Principal's Honor Roll \* Grading Mark: 3rd Qtr

Year: 2010-2011 Report: GRD413

Student Name	Perm ID	Gender	CUM GPA	Credits Attempted	Credits Completed
Grade: 09					
Lee, Jenny	18	Female	3.660	1.000	1.000
Grade: 10					
Davis, Carl C.	917418	Male	3.946	10.500	10.500
Fang, Julia	163196	Female	3.946	7.000	7.00
Gulbrandsen, Justin J.	903457	Male	3.895	8.500	8.50
Smith, Sean D.	903520	Male	3.850	10.500	10.50
Hathcock, Nancy L.	901821	Female	3.842	6.000	6.00
White, Ruby	147019	Female	3.842	6.000	6.00
Carlson, Sean A.	902915	Male	3.827	6.000	6.00
Karapetian, Sean E.	996096	Male	3.827	6.000	6.00
Pett, Stephanie A.	906300	Female	3.827	6.000	6.00
Ray, Gloria M.	903733	Female	3.827	6.000	6.00
Driskill, Brenda D.	900934	Female	3.814	7.000	7.00
Filreis, Rebecca A.	902919	Female	3.814	7.000	7.00
Rhodes, Mary A.	904133	Female	3.814	7.000	7.00
Schumacher, Richard P.	910120	Male	3.814	7.000	7.00
Alder, Brenda I.	967569	Female	3.803	7.000	7.00
Barney, Bonnie E.	950885	Female	3.803	7.000	7.00
Brady, Carol J.	903388	Female	3.803	7.000	7.00
Durkin, Walter M.	902167	Male	3.803	7.000	7.00
Durney, Kathy G.	903865	Female	3.803	7.000	7.00
Guo, Gerald X.	159375	Male	3.803	7.000	7.00
(Knatz, Carolyn M.)	903422	Female	3.803	7.000	7.00
Knoles, Heather C.	110404	Female	3.803	7.000	7.00
(Norr, Margaret L.)	903014	Female	3.803	7.000	7.00
Rush, William J.	903076	Male	3.803	7.000	7.00
(Staples, Brian D.)	902822	Male	3.803	7.000	7.00
Tuccillo, Philip V.	966478	Male	3.803	7.000	7.00
Turner, Martin J.	903893	Male	3.803	7.000	7.00
Vavrinec, Jacqueline A.	988312	Female	3.803	7.000	7.00
Willman, Debra J.	904852	Female	3.803	7.000	7.00
Deaton, Brandon I.	902945	Male	3.793	7.500	7.50
Derosso, Andrea L.	133754	Female	3.793	7.500	7.50
Holso, Stephanie M.	904973	Female	3.793	8.000	8.00
Layne, Laura E.	902483	Female	3.793	8.000	8.00
Nielsen, Clarence R.	904180	Male	3.793	7.500	7.50
Panessa, Amanda M.	904843	Female	3.793	8.000	8.00
Vaughan, Cynthia M.	903189	Female	3.793	8.000	8.00
Cabrera, Daniel C.	115459	Male	3.785	8.000	8.00
Compton, Joshua B.	916538	Male	3.785	8.000	8.00
Compton, Joshua B. Cottam, Elizabeth L.	902368	Female	3.785	8.000	8.00
Cottam, Patricia J.	902369	Female	3.785	8.000	8.00
	995180	Female		8.000	
Hink, Barbara E.			3.785		8.00
Hollis, Arthur R.	901825	Male	3.785	8.000	8.00

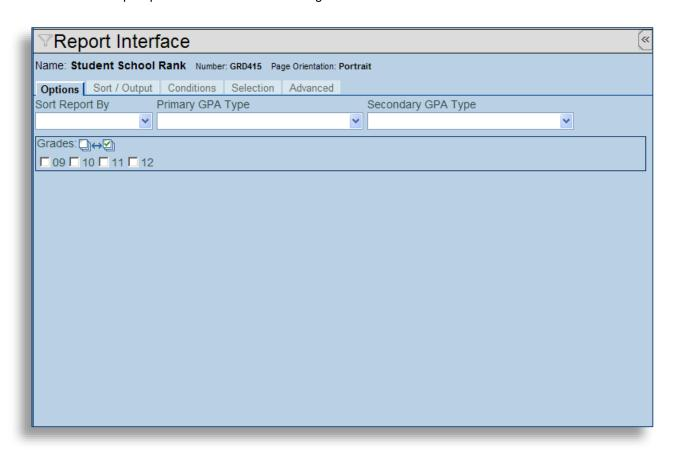
Edupoint School District

Page 1 of 28



#### **GRD415 – Student School Rank**

PAD Location: Synergy SIS>Grading>Reports>List The GRD415 report prints a student class ranking list.



#### **Report Options:**

Sort Report By: Sorts the report by either class rank or student name.

Primary GPA Type: Filters and produces the report by a selected GPA Type.

Secondary GPA Type: Allows an additional selected GPA and ranking to be shown on the report.

Grades: Filter report output to include just a selected grade or combination of grades.





# Hope High School Student School Rank

Grant GPA

Grade: 11 Class Size: 866 Year: 2010-2011 Report: GRD415

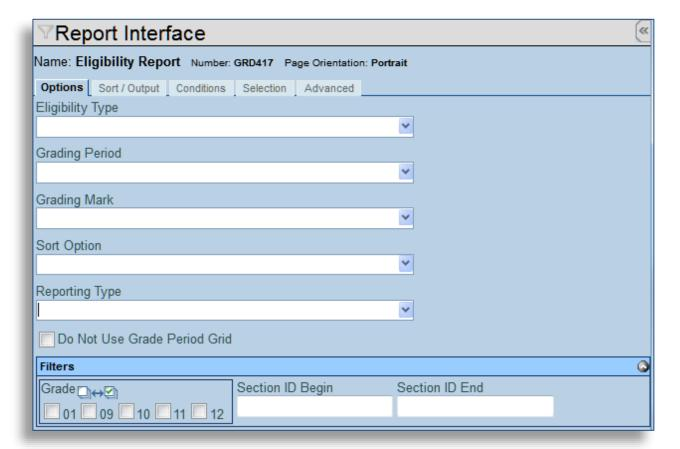
				Grant G	PA .		
Student Name	Student ID	Gender	Credit Att	Credit Comp	Rank	GPA	
Gan, Pamela	171987	Female	5.00	5.00	1	3.66	
Shah, Margaret D.	164985	Female	6.50	6.50	1	3.66	
Cota, Patrick J.	944674	Male	5.00	5.00	3	3.59	
Cluff, Julie E.	889813	Female	3.50	3.50	4	3.56	
Rusch, Steve D.	889835	Male	4.50	4.50	5	3.55	
Gorman, Nicole V.	107524	Female	4.50	4.50	6	3.49	
Linde, Norma C.	135728	Female	4.00	4.00	6	3.49	
Peterson, Helen C.	898206	Female	7.00	7.00	6	3.49	
Jonas, Victor A.	887537	Male	7.50	7.50	9	3.43	
Thomas, Irene M.	887520	Female	5.00	5.00	10	3.42	
Pomeroy, Jerry A.	103472	Male	4.50	4.50	11	3.40	
Hamblin, Christina L.	888178	Female	4.50	4.50	12	3.36	
Adams, Martin C.	887623	Male	7.00	7.00	13	3.35	
Meshay, Paul D.	155492	Male	8.00	7.50	14	3.34	
Eddington, Donald D.	903989	Male	5.00	5.00	15	3.32	
Fedt, Roger N.	885410	Male	6.00	6.00	15	3.32	
Hardy, Eric K.	887710	Male	4.50	4.50	15	3.32	
McBride, Janet	888766	Female	5.00	5.00	15	3.32	
Norgren, Teresa	888468	Female	8.50	8.50	15	3.32	
Sanders, Joan L.	887405	Female	6.00	6.00	15	3.32	
Scoresby, Kathy S.	887066	Female	6.00	6.00	15	3.32	
Burke, Terry J.	127503	Male	7.00	7.00	22	3.30	
McMullan, Gerald J.	887124	Male	5.50	5.50	23	3.29	
(Young, Louise)	894091	Female	4.50	4.50	24	3.28	
Gibbons, Donna	981589	Female	6.50	6.50	25	3.27	
Rowley, Frances L.	887365	Female	6.50	6.50	25	3.27	
Heal, Jack W.	887773	Male	5.00	5.00	27	3.26	
Lindsay, Christina G.	906176	Female	5.50	5.50	27	3.26	
Tippetts, Joe D.	887756	Male	5.00	5.00	27	3.26	
Mundy, Jennifer A.	889666	Female	5.50	5.50	30	3.25	
Hill, Denise K.	144895	Female	8.50	8.50	31	3.24	
Leatham, William R.	881738	Male	4.00	4.00	31	3.24	
Martinez, Cheryl M.	889148	Female	4.50	4.50	31	3.24	
Sievert, Mildred R.	888189	Female	6.50	6.50	31	3.24	
Steiner, Frank D.	886821	Male	6.00	6.00	31	3.24	
Ahlstrom, Jack M.	888112	Male	7.00	7.00	36	3.23	
Hall, Jessica R.	147944	Female	6.00	5.50	37	3.21	
Sessions, Ann E.	888292	Female	6.00	6.00	37	3.21	
Szakacs, Wanda F.	887924	Female	6.00	6.00	37	3.21	
Worsley, Mildred M.	165087	Female	4.50	4.50	37	3.21	
Baer, Roy V.	915129	Male	4.00	4.00	41	3.20	



## **GRD417 – Eligibility Report**

PAD Location: Synergy SIS>Grading>Reports>List

The GRD417 report prints a student eligibility list based on selected rules and parameters.



## **Report Options:**

Eligibility Type: Generates the report based on a user defined set of rules for eligibility.

Grading Period: Filters the report output by a selected grading period.

Sort Option: Sorts the report output by student name, GPA, or other user selected option.

Reporting Type: Allows report modification to print by user defined eligibility rules or by user defined

ineligibility rules.

Do Not Use Grade Period Grid: Filter report output to not use grade period grid.

Grade: Filter report output to include just a selected grade or combination of grades.

Section ID Begin/Section ID End: Filter report output to include a section ID range.





**Student Name** 

Adams, Howard T.

Adams, Scott M.

Aelvoet, Jesse J.

Aguilar, Roger F.

Aguirre, Jason K.

Aitchison, Alice E.

Alder, Lawrence S.

Alder, Sarah C.

Aldrich, Steve K.

Alger, Nicole C.

Allen, Cynthia

Allen, Karen

Allen, Karen T.

Allen, Shawn C.

Alwine, Roy M.

Allison, Pamela D.

Amiri, Margaret M.

Amundsen, Jose W.

Anaya, Anthony C.

Anderson, Ann M.

Anderson, Paula N.

Andrews, Jean L.

Apple, Diana

Alexander, Fred D.

Alexander, George M.

Addington, Paula M.

Grade: 12
Acosta, Eugene A.

## Hope High School Eligibility Report

Gender

Male

Male

Male

Male

Male

Male

Female

Male

Male

Male

Male

Female

Female

Female

Female

Female

Male

Male

Female

Male

Male

Female

Female

Female

Female

Female

Female

Perm ID

873921

873985

939208

871686

944233

991071

952357

871731

910024

968416

873815

975140

975141

874433

874997

873986

871328

877993

992672

877916

871884

885416

118268

873834

879286

875456

873838

Title: Athletic Eligibility \* Grading Mark: 3rd Qtr \* Type: Ineligibility

Year: 2010-2011 Report: GRD417 Ineligible Reason Insufficient CUR GPA: 1.442 Ineligible Mark: D - 1 Ineligible Mark: F - 1 Ineligible Mark: D - 4 Ineligible Mark: F - 1 Ineligible Mark: D - 2 Ineligible Mark: D - 1 Ineligible Mark: F - 1 Insufficient CUR GPA: 1.416 Ineligible Mark: D - 4 Ineligible Mark: F - 1 Ineligible Mark: D - 3 Ineligible Mark: D - 3 Ineligible Mark: F - 1 Insufficient CUR GPA: 1.471 Ineligible Mark: D - 3 Ineligible Mark: F - 1 Ineligible Mark: D - 1 Ineligible Mark: F - 1 Insufficient CUR GPA: 1.901 Ineligible Mark: F - 1 Ineligible Mark: D - 1 Ineligible Mark: F - 1 Ineligible Mark: D - 2 Ineligible Mark: F - 1 Insufficient CUR GPA: 1.329 Ineligible Mark: D - 2 Ineligible Mark: F - 1 Ineligible Mark: D - 1 Ineligible Mark: D - 1 Insufficient CUR GPA: 1.718 Ineligible Mark: D - 2

> Insufficient CUR GPA: 1.999 Ineligible Mark: D - 1

> Insufficient CUR GPA: 1.806 Ineligible Mark: D - 3

Insufficient CUR GPA: 1.91 Ineligible Mark: D - 2

Ineligible Mark: D - 2

Printed by Admin User at 06/02/2011 12:40 PM

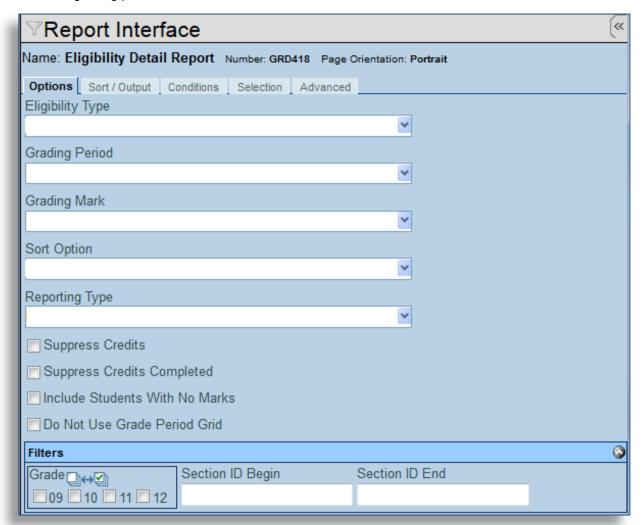
Edupoint School District



## **GRD418 – Eligibility Detail Report**

PAD Location: Synergy SIS>Grading>Reports>List

The GRD418 report prints a student eligibility list including all of a student's classes and marks from a selected grading period.



#### **Report Options:**

Eligibility Type: Generates the report based on a user defined set of rules for eligibility.

Grading Period: Filters the report output by a selected grading period.

Sort Option: Sorts the report output by student name, GPA, or other user selected option.

Reporting Type: Allows report modification to print by user defined eligibility rules or by user defined

ineligibility rules.

Suppress Credits: Filter report output to suppress credits.

Suppress Credits Completed: Filter report output to suppress credits completed.

Include Students With No Marks: Filter report output to include students with no marks.

Do Not Use Grade Period Grid: Filter report output to not use grade period grid.

Grade: Filter report output to include just a selected grade or combination of grades.

Section ID Begin/Section ID End: Filter report output to include a section ID range.



Year: 2010-2011



# Hope High School Eligibility Detail Report

1		Eliail	oility Do	tail Report		rear: 2010-20	11
Sch	hool District	•	•	•	,	Report: GRD418	
Student N	ame: Acevedo, Andrew	Perm ID:		rading Mark: 3rd Qtr * Type:  Gender: M Credits Att:	0.000	Grade: 11 Credits Com:	0.000
Period	Section ID	Course Title	000030	Teacher Name	0.000	Comments	
3	AG31-3	Animal Science		Builder, Bob		Comment	•
-	ame: Acosta, John A.	Perm ID:	150265	Gender: M Credits Att:	3.000	Credits Com:	3.000
Period	Section ID	Course Title	130203	Teacher Name		Qtr Comments	
0	1870	Rel Time A Hr		Rel Time, Rel Time	D	a Qui Comment	•
1	1142	Alt Geom 2nd Sm		Hansen, Craig	B+		
2	1922	Adv Wt Boys		Wheeler, Jerry	C+		
3	1363	Inter Esl(Lang)		Meik, Jenny	C-		
5	1567	World History/Geogra	nhv	Craft, Kristin	В		
6	1914	AA Girls Sp	priy	Thiel, Michael	C+		
-	ame: Adair, Alan W.	Perm ID:	871626	Gender: M Credits Att:	3.000	Credits Com:	3.000
Period	Section ID	Course Title	071020	Teacher Name	0.000	Comments	
1	1871	Rt 1st Per		Rel Time, Rel Time		Comment	•
1	1961	Adv Wt Boys		Joseph, Thomas	В		
2	1222	Fund Eng II		Summers, Kim	B-		
3	1373	Am Hist - Dream		Thiel, Michael	C-		
4	1406	Int Jewelry		Sullivan, Joe	D		
5	1015	Env Science 2nd		Blasdell W., Wendy	B+		
6	1996	Personal Release Tim	ne	Evit Teacher, Rel T Per	D.		
-	ame: Adair, Timothy S.	Perm ID:		Gender: M Credits Att:	3.000	Credits Com:	3.000
Period	Section ID	Course Title	000021	Teacher Name	0.000	Comments	
1	1871	Rt 1st Per		Rel Time, Rel Time			
1	1991	Personal Release Tim	ne	Evit Teacher, Rel T Per	D		
2	1200	Am Sign Lang I		Scott, Tamara	D		
3	1339	Comp Aided D&d		Kish, Lou	D		
4	1440	Algebra II		Aderson, Gordon	В		
5	1795	Chemistry		McBride, Russ	B-		
6	1670	Amer History II		Garland, Gregg	A-		
	ame: Adams, Larry A.	Perm ID:	889314	Gender: M Credits Att:	3.500	Credits Com:	3.500
Period	Section ID	Course Title		Teacher Name		Qtr Comments	
0	1868	Rel Time A Hr		Rel Time, Rel Time	D		
1	1038	Welding II		Fromm, David	C-		
1	1871	Rt 1st Per		Rel Time, Rel Time			
2	1932	Weight Trn Boys		Swartz, Mark	B-		
3	1325	American Lit		Webster, Mitch	C-		
4	1440	Algebra II		Aderson, Gordon	B-		
5	1574	Amer History II		Vanhie, Donna	A+		
6	1796	Chemistry		McBride, Russ	D		
Student N	ame: Adams, Martin C.	Perm ID:	887623	Gender: M Credits Att:	4.000	Credits Com:	4.000
Period	Section ID	Course Title		Teacher Name	3rc	d Qtr Comments	
0	1990	Personal Release Tim	ne	Evit Teacher, Rel T Per	A-		
1	1871	Rt 1st Per		Rel Time, Rel Time			
1	1166	Amer History II		Ernst, Gary	B+		
2	1062	Physics		Mortensen, Klaus	B-		
3	1350	Pre-Calculus		O'Neill, Patrick	C-		
4	1493	Spanish I		Behm A., Angela	D		
5	0560	Chorus-Chorale		Schreiber, Mason	В		
6	1917	AA Girls Sp		Robinson, Robert	D		

Printed by Admin User at 06/02/2011 12:42 PM

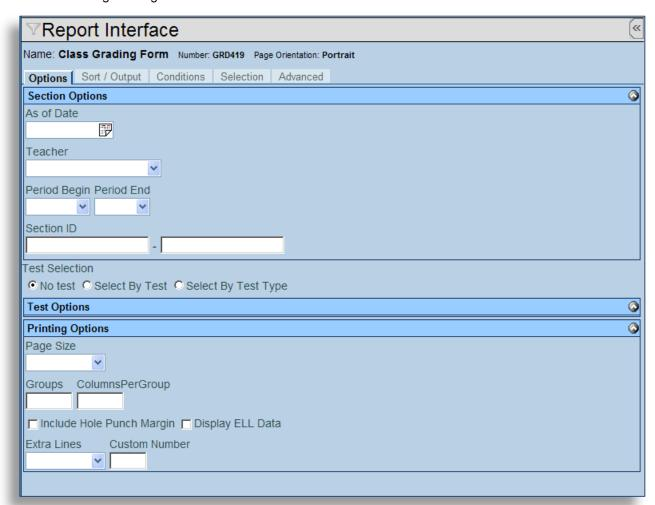
Edupoint School District



## **GRD419 – Class Grading Form**

PAD Location: Synergy SIS>Grading>Reports>List

The GRD419 report prints a blank class list mark recording form. The form includes line number, student name, grade, gender and ten columns for recording assignments and grades. This form is used by teachers to record assignment grades.



## **Report Options:**

As of Date: Date of report.

Teacher: Prints report output for a selected teacher.

Period Begin/Period End: Filters the report output for a selected period or period range.

Section ID: Filters the report output for a selected section or section range.

Test Options: Prints selected tests and results on the form.

Page Size: User selected paper page size. The default is 8 ½ X 11.

Groups/Columns Per Group: User defined groups and columns for the report output.

Include Hole Punch Margin: Adjusts the printed portion of the report to allow for punched holes.

Include Blank Lines: Provides for the printing of extra lines on the report if space allows.



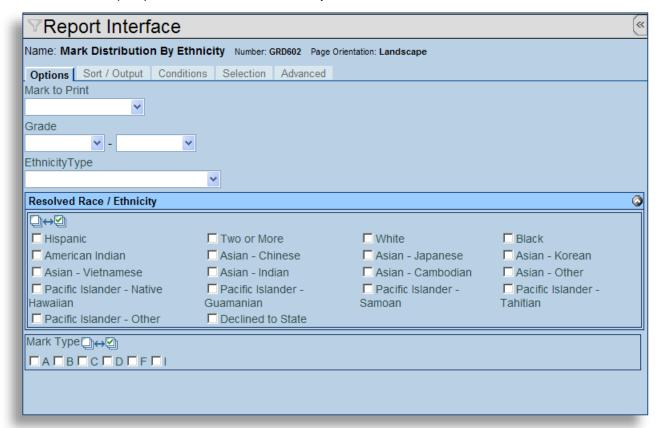
Hope H ection 1369	Subject Am Govt 123	Room 216	2010 Teacher	Term S2 son, Kath	Per 3						HOPE HIGH SCHOOL CLA		CLAS	38
1369	Am Govt 123	216	Jacks	on, Kath	ny						ADL			
NO.	STUDENT	NAME		Gr	Gen					STUDENT NAME	LEP	GRADE	CON-	ř
1	Arnow, Wayne M.			12	M					Arnow, Wayne M.				1
2	Barbour, Judy C.			12	F					Barbour, Judy C.				
3	Blasdell, Todd C.			12	M					Blasdell, Todd C.				
4	Bott, Raymond M.			12	М					Bott, Raymond M.	1			
5	Brock, Cynthia M.			12	F					Brock, Cynthia M.				
6	Clark, Carolyn L.			12	F					Clark, Carolyn L.	Г			
7	Clark, Evelyn A.			12	F					Clark, Evelyn A.	İ	į į		
8	Drum, Jonathan R.			12	М					Drum, Jonathan R.	П			
9	Gaddie, Willie T.			12	M					Gaddie, Willie T.				
10	Glidewell, Benjamin M.			12	М					Glidewell, Benjamin M.				
11	Hoffman, Angela M.			12	F					Hoffman, Angela M.				
12	Jones, Martin R.			12	М					Jones, Martin R.				
13	Keeme, Edward			12	M					Keeme, Edward				
14	Kille, Johnny M.			12	М					Kille, Johnny M.				
15	Larios, Kathleen L.			12	F					Larios, Kathleen L.				
16	Lockhart, Jane M.			12	F					Lockhart, Jane M.				
17	Miller, Stephanie J.			12	F					Miller, Stephanie J.				
18	Palmer, Evelyn N.			12	F					Palmer, Evelyn N.				
19	Permadhy, Marilyn O.			12	F					Permadhy, Marilyn O.				
20	Roose, Robert M.			12	М					Roose, Robert M.				
21	Roose, Scott L.			12	M					Roose, Scott L.				
22	Stradling, Johnny L.			12	M					Stradling, Johnny L.				
23	Waltemeyer, Paula J.			12	F					Waltemeyer, Paula J.				



## **GRD602 - Mark Distribution By Ethnicity**

PAD Location: Synergy SIS>Grading>Reports>Summary

The GRD602 report prints a mark distribution list by ethnic code.



## **Report Options:**

Mark to Print: Report may show only a selected mark analysis or all marks if left blank.

Grade: Filter report output to include just the selected grade or grade range.

Ethnic Codes to Print: Report output will include only selected student ethnicity or all if left blank.

Mark Type: Filter report output to include selected marks.





## Hope High School Mark Distribution By Ethnicity

Report Period: Third Quarter Mark: 3rd Qtr

Year: 2010-2011 Report: GRD602

Grade 12

	Δ		В	}	С	;		)	F	:	ı		
Ethnic Codes	Total	%      Total	%	Total									
Hispanic	84	18.30	119	25.93	134	29.19	95	20.70	27	5.88			459
White	933	19.10	1297	26.55	1451	29.70	922	18.87	282	5.77			4885
Black	8	14.55	17	30.91	21	38.18	8	14.55	1	1.82			55
American Indian	26	21.31	32	26.23	40	32.79	17	13.93	7	5.74			122
Asian - Chinese	26	15.66	45	27.11	50	30.12	33	19.88	12	7.23			166
Total	1077	18.94	1510	26.55	1696	29.82	1075	18.90	329	5.79			5687

Printed by Admin User at 06/02/2011 1:07 PM

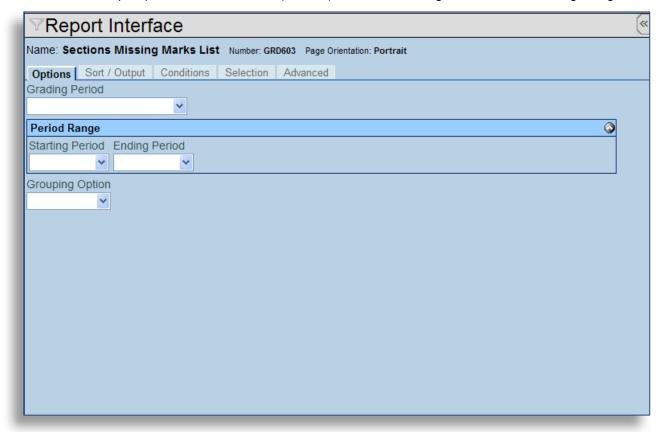
Edupoint School District



## **GRD603 – Sections Missing Marks List**

PAD Location: Synergy SIS>Grading>Reports>List

The GRD603 report prints a list of sections (classes) which are missing marks in the student grading record.



## **Report Options:**

Grading Period: Filters report output to a selected grading period.

Starting Period/Ending Period: Filters report output to a selected class period or period range.

Grouping Option: Report output may be grouped by teacher or class period.





## Hope High School Sections Missing Marks List

Year: 2010-2011 Report: GRD603

Period 0			
Teacher Name	Section ID	Course Title	Room #
Attend Office, Attend Off	1800	Stu Asst Attend	OFC
Baniszewski, Nancy	1011	American Lit	229
Burgener S., Scott	1057	Jazz Band	410
Edelstein, Anne	1840	Biology	121
Evit Teacher, Rel T Per	1990	Personal Release Time	SEM
Frommer, Kathy	0987	Student Store	STOR
Haws, Kayle	1044	Trig/collg Math	P-01
Jackson, Kathy	0077	Am Govt 123	216
Joseph, Thomas	1960	Adv Wt Boys	ANNX
Kretschmer, James	1047	Algebra II	135
Lewis, Jeff	1048	Geometry	P-14
Mellyn, William	1050	CI Prep Chem	118
Mhs Rotc, Mhs Rotc	0023	Colorgrd/drill	MHS
Powell, Rosemary	1807	Stu Asst Nurse	NURS
Rel Time, Rel Time	1868	Rel Time A Hr	No Ro
Rel Time, Rel Time	1869	Rel Time A Hr	No Ro
Rel Time, Rel Time	1870	Rel Time A Hr	No Ro
Rmhs Armyrotc, Rmhs Jrotc	1867	Jrotc Spec Team	RMHS
Robinson, Robert	1024	Lit Explor	P-21
Sullivan, Joe	1006	Beg Jewelry	403
Summers, Kim	1022	Prin Eng I	209
Wheeler, Jerry	1920	Adv Wt Boys	ANNX
Wischhusen, Ted	1665	Prin&prac Econ	215
Wong, Lillian	1076	Amer History II	218

Printed by Admin User at 06/02/2011 1:03 PM

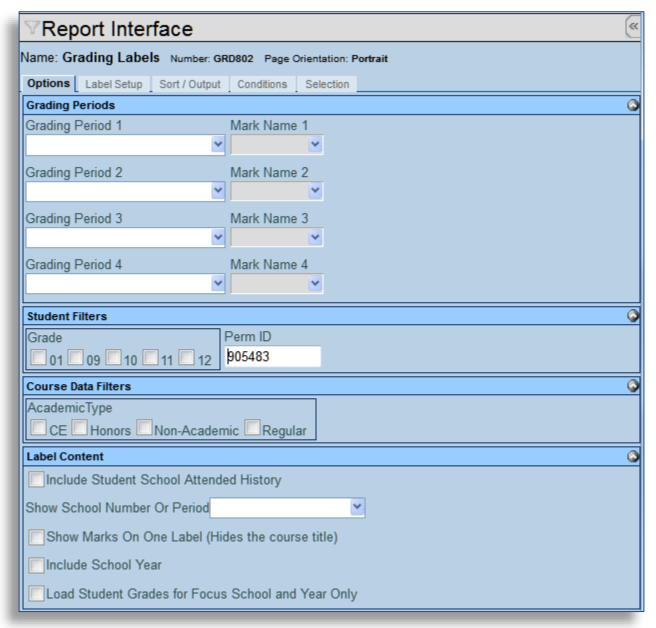
Edupoint School District



## **GRD802 – Grading Labels**

PAD Location: Synergy SIS>Grading>Reports>Labels

The GRD802 report prints grading labels for selected grading periods and students.



#### **Report Options:**

Grading Periods: Grading periods to be included on the report labels.

Grade: Filter report output to include just the selected grade or grade range.

Perm ID: Filter report output to include just the specified student attached to the permanent ID.

Academic Type: Filters the report output to include only one or a range of academic type courses.

Label Content: Filters the report output to include Student School Attended History, School Number or Period, Marks and School Year



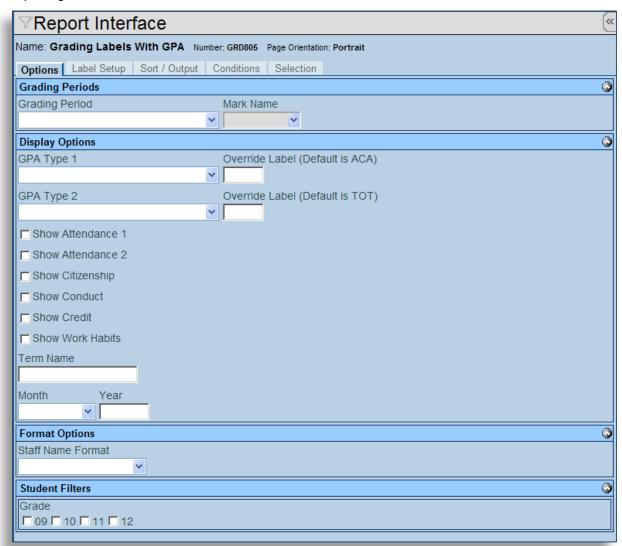
Orade 10 - Acevedo, Ashley (901830) 2012-2013 * • Audit Course Teacher PRG Sch #	Grade 10 - Acunix, Kenneth C. (110412) 2012-2013 - Audit Class Course Teacher PRG Sch #	Grade 10 - Adelt, Diane N. (903912) 2012-2013 * • Audit Class Course Teacher PRG Sch #
NC901 Rel Time, Rel Time A-	IT61 Chalseon P., Paul C	NC901 Rel Time, Rel Time A+
MA31 Hensen Craio C+ WL41 Truli Javne D	WL21 Olded Tifferry A- PE761 Joseph Thomas C+	PE781 Wheeler, Jerry F PE41 Oden, Jacy B-
EN33 Wrather, Landon 5	MA31 O'Nell, Patrick 5	EN51 Wallace, Judy C+
MU91 Temme, Water C PES31 Oden, Jacy B+	SC49 Nedergaard, Jenny C- ENS1 Jackson, Michael C+	NC401 Evit Teacher, Rel T Per D MA40 Sedani-Apt, Rits C-
SC49 Nedergeard, Jenny C+		SC49 Tofft, Robert B
Davi: Enrolled: Present: Absent:	Dava: Enrolled: Present: Absent:	Davic Enrolled: Present: Absent:
Grade 10 - Adems, Stephen J. (901622) 2012-2013 * = Audit Course Teacher PRG Sch #	Grede 10 - Ademaid, Alen M. (872035) 2012-2013 * = Audit Class Course Teacher PRG Sch #	Grade 10 - Aguado, Bobby J. (943822) 2012-2013 " = Audt Class Course Teacher PRG Sch #
EN33 Summers, Kim D	SC49 Edelstein Anne B+	NC901 Rel Time. Rel Time B
NC401 Evit Teacher, Rei T Per D IT31 Kish, Lou D	IT61 Chalseon P., Paul D. MA31 Shackelford, Judy C-	FSS1 Krooman Donna A MA31 Shackeford Judy C-
MA41W Nebelung, Michele B	5534 Cneft, Kristin C+ PE761 Security, Mark F	WLZZ Sorferia, Dominio C-
PE751 Swartz, Mark B SC49 Toff, Robert D	EN33 Rex, Keren B	ENS1 Burger T., Thomas C- SC49 Fetters, Jenny C-
PES01 Oden Jacy C- Devs: Enrolled: Present: Absent:		PES01 Robinson, Robert B
	David Errolled: Present: Absent:  Grade 10 - Ariston: Linda K. (12X451) 2012-2013	
Course Teacher PRG Sch #	Grede 10 - Ahlatrom, Linda K. (120451) 2012-2013 * = Audit Class Course Teacher PRG Sch #	Grade 10 - Atchison, Karen L. (902988) 2012-2013 * • Audit Classe Course Teacher PRG Sch #
EN33 Summers, Kim F	PPB4 Roberson, Kette C-	NC901 Rel Time. Rel Time C-
PE751 Swartz. Mark A- NC401 Evit Teacher, Rel T Per B+	PES31 Bellux G., Genice A- PPESA Miller, Patricia A-	MA30 Keves Jernifer D ENSS Gomez, Fortino B-
WL22 Scaferle, Dominic D	SC42 Toff, Robert D PP82 Brown P., Petricle D	PE471 Bellus G., Genice B
SC49 Dunham, Cheryl B- AR63 Gunn, Gwen C-	PPB2 Brown P., Patricia D NC401 Evit Teacher, Rei T Per A+	PA90 Gerdner, David A- T6321 Kremer, Don F
MA30 Bever M. Michelle C+	Described Described	6C33 Vierthaler, Rachel C-
Devi: Enrolled: Present: Absent:	Davis: Errolled: Present: Absent:	Davic Errolled: Present: Absent:
Grade 10 - Akin, Andres E. (902875) 2012-2013 * • Audit Course Teacher PRO Sch #	Grade 10 - Alercon, Frank (886851) 2012-2013 * • Audit Class Course Teacher PRG Sch #	Grade 10 - Alcazar, Eugene (141686) 2012-2013 * = Audit Class Course Teacher PRG Sch #
NCDD1 Rel Time, Rel Time B+ ENSS Gomez, Fortino C-	NCS01 Rel Time B- PPESS Salcido, Velode B+	ROSO Stewer. Kvie A MASO Levis, Jeff C-
NCS01 Dunham, Cheryl F	MA31 Shackelford, Judy F	IT91 Brook C., Clayton D
AR41 Blahak P., Pete F	PE781 Wheeler, Jerry C+ SC42 Toff Robert C+	SS30 Thiel, Michael F
SC49 Nedergeard, Jenny C MA40 Vod. Randv B+	SC42 Toff, Robert C+ PP84 Roberson, Katle B-	PE761 Wheeler, Jerry C- SC49 Tofft, Robert A-
	PES01 Robinson, Robert C	
Dave: Enrolled: Present: Absent:  Grade 10 - Alcozot: Eucene A. (141517) 2012-2013	Davis Erroled: Present: Absent:	Davic Enrolled: Present: Absent:
Grade 10 - Alcazer, Eugene A. (141517) 2012-2013 - Audit Course Teacher PRG Sch #	Grade 10 - Alder, Brends I. (967569) 2012-2013	Grade 10 - Alexander, Joseph J. (901626) 2012-2013 " = Audit Classe Course Teacher PRG Sch #
NCS01 Rel Time C MASO Beyer M., Michelle A	NCS01 Rel Time Rel Time A- SAS2 Parter, Donne D	NC901 Rel Time B TSS21 Knemer, Don B
PE761 Joseph, Thomas C	WL23W Donaldson, Keldon A+	IT71 Fromm, David C
IT91 Brook C., Clayton D EN33 Summers, Kim B-	MUB4 Burgener S., Scott B+ ENSSW Wellson, Judy D	SC33 Stinde, Tom C MA30 Kretschmer, James C+
SC49 Dunham Chand A-	SS31W Garland, Gradd A-	EN33 Gomez. Fortino C+
TS321 Kramer Don A+ Days: Enrolled: Present: Absent:	NC401 Evit Teacher, Rei T Per B Days: Enrolled: Present: Absent:	WL22 Donaldson Keldon C- Days: Enrolled: Present: Absent:
Course Teacher PRG Sch #	Course Teacher PRG Sch #	Course Teacher PRG Sch #
NCD01 Rel Time, Rel Time A FSS1 Krogman, Donna C+	NC901 Rel Time, Rel Time A ENS1 Wellsoe, Judy A+	MA30 Lewis, Jeff F WLZSW Donaldson, Keldon A-
SC49 Worsnop, William D	SC49 Edelstein, Anne A+	PES31 Bellus G., Genice C-
ENS1 Wellace, Judy C- MA31 Cifford R. Rob A-	MA31 Shackelford, Judy F WL22 Roth, Cathle D	MU96 Temme, Welter B- NC401 Evit Teacher, Rel T Per A-
AR41 Bishsk P., Pete C	IT91 Brook C., Clayton C-	SC49 Worsnop, William B+
WL41 Hull Arry C+ Days: Enrolled: Present: Absent:	PES01 Robinson, Robert D  Days: Enrolled: Present: Absent:	ENS3 Rec. Karen A+ Days: Enrolled: Present: Absent:
Grade 10 - Allen, Diane B. (901507) 2012-2013 * = Audit	Grade 10 - Allen, Donald J. (683223) 2012-2013 * = Audit Class	Grade 10 - Allen, Jeremy S. (879216) 2012-2013 * = Audit Class
Course Teacher PRG Sch #	Course Teacher PRG Sch #	Course Teacher PRG Sch #
EN51 Welleck, Judy G SC49 Worknop, Willem D	NCSO1 Rel Time, Rel Time C ENS1 Rex, Karen F	NCS01 Rel Time, Rel Time B- NC401 Evit Teacher, Rel T Per D
NC401 Evit Teacher, Rel T Per C MA30 Becker A., Allison B	MA40 Kretschmer, Jemes F SC49 Dunn, Dianne B	ENS1 Rec, Karen F MU74 Sapakie, Jesse D
MASO Becker A., Allison B MU721 Secalde, Jesse D	SC49 Dunn, Dianne B WL21 Behm A. Angela C	MU74 Sapakie, Jesse D PE781 Swartz. Mark D
WL21 Behm A. Ancels C-	SS34 Ross Boad C- NC401 Evit Teacher, Rel T Per D	FS43 Cole N. Nanov B+ MA31 Becker A. Allson D
Days: Enrolled: Present: Absent:	Days: Enrolled: Present: Absent:	Days: Enrolled: Present: Absent:
Onede 10 - Allen. Judith D. (903040) 2012-2013 * = Audit	Grade 10 - Allen, Sandra E. (901631) 2012-2013 * • Audit Class	Grade 10 - Allen. Temmy (901931) 2012-2013 * = Audit Class
Course Teacher PRG Sch # TS321 Bredy J. James C4	Course Teacher PRG Sch # NGS01 Rel Time Rel Time D	Course Teacher PRG Sch # NCS01 Rel Time, Rel Time G+
NC401 Evit Teacher, Rel T Per A	WL32 Bordwell R., Robert C+	PE781 Joseph, Thomas F
FSS1 Krogman, Donna B+ MA31 Sedani-Apt. Rts C	SC49 Dun, Danne C- AR32 Schubert Thome C-	MA30 Clifford R., Rob A+ SC71 Nedergeard Jenny A-
SC49 Worsnoo, William C-	MA31 O'Neill Patrick C+	EN33 Travior, Kelly F
F580 Krogman, Donna 5+ ENSS Gomez, Fortino 5+	EN33 Gomez, Fortino C	MU721 Sepalde, Jesse D NC401 Evit Teacher, Rei T Par D
Days: Enrolled: Present: Absent:		Days: Enrolled: Present: Absent:
Grade 10 - Alaton, Doubles G. (901639) 2012-2013 * • Audit	Days: Enrolled: Present: Absent:	
Course Teacher PRG Sch #	Grade 10 - Amos. Billy B. (965573) 2012-2013 * • Audit Class	Grade 10 - Amos-Brown, Patrick N. (154480) 2012-2013
TS321 Bredy J., James A		Grade 10 - Amos-Brown, Patrick N. (154480) 2012-2013 * • Audit Class Coonse Teacher PRO Sch 8 NC001 Rat Time, Rat Time
SC72W Mellyn, William C-	Grade 10 - Amos. Bitv 8, 1988/73 2012-2013   * = Audit Class   Course   Teacher   PVG  Sch #   SC49   Edebtein, Arre   B-   NC401   Est   Escher, Ref T Per   C +	Course   Teacher   PYRG Sch #     NC801   Rel Time, Rel Time   C     PYRG   Brown P., Patricts   C
SC72W Mellyn, William C- IT31 Klah, Lou B	Greds 10 - Amos. Silv 8: (959-73) 2012-2013   * = Audit Class   Course   Teacher   FIFG  Sich #   SC49   Edelskin, Arms   B -   NC401   Ext   Teacher, Ret T Per   C -   T731   Sigh, Lou   D   D   D   D   D   D   D   D   D	Course   Teacher   PRG Sch #     NCS01   Rel Time   Rel Time   C     PPS2   Brown P., Patricia   C     PPS3A   Miler, Patricia   D
SC72W Mellyn, Willern C- IT31 Nah, Lou B EN33 Whether Landon A W.22 Rich, Cathle C	Greds 10 - Amos. Sits 8: (956-73) 2012-2013   * = Audit Class	Coomie   Teacher   PRG  Sch #
SC72W Melyn, William C- IT31 Kish, Lou B EN33 Whether, Landon A	Grade 10 - Amos. Bife 8, 1955/73 2012-2013   * = Audit Class   Course   Teacher   PRO Both #   5C49   Edelatin, Arrs   B   NC401   Evit Teacher, Rel T Per   C +   T31   Noth, Lou   D   WLSSW   Bordwell R.   Robert   C	Course   Teacher   PRCI Sch #
SCT20V   Mellyn, William   C-	Grade 10 - Amos: Bife 8, 1955/73 2012-2013   *= Audt Class	Course   Teacher   PRGI Sch #
SCT2W   Melyn, William   C-	Grade 10 - Amost Billy 8, 1955673 2012-2013   * = Audit Class	Course   Teacher   PRGI Sch #
BC72W Mebyn, William C- IT31 Khah, Lou B BNS3 Winther, Landon A WL22 Rich Cathle C MA41W Nebslung, Michale B+ NK401 Ent Eacher, Gel T Per G+ Days: Enrolled: Present: Absent:	Greds 10 - Amos. Bills B. (1956-73) 2012-2013   * = Audit Class	Course   Teacher   PROL Sch. #
BCT2W   Melyn, William   C-	Greds 10 - Amos. Silv B. (900-073) 2012-2013   * = Audit Class	Course   Teacher   PROL Sch #
BCT2W   Melyn, William   C-	Grade 10 - Amos. Bifv S. 1950-73 2012-2013   * = Audit Class	Course   Teacher   PRGI Sch #
BCT2W	Care   Common   Care   Care	Course   Teacher   PRCI Sch #
SCT2W	Care   Common   Care   Care	Course   Teacher   PRCI Sch #
BCTZW   Melyn, William   C-     C		Course   Teacher   PROL Sch #



## **GRD805 - Grading Labels With GPA**

PAD Location: Synergy SIS>Grading>Reports>Labels

The GRD805 report prints grading labels which may include a student's GPA, attendance, and other grade reporting items.



#### **Report Options:**

Grading Period/Mark Name: Filters the report by a selected grading period or mark name.

Display Options: (Report may include the following user selected options.)

GPA Type 1,2: Report output may include two GPA calculation types.

Display Options Check Boxes: Report output may include this information if it is being maintained in the grading records.

Term Name: A term name override may be created here by the user to be printed on the report.

Month: The selected month to be printed on the report.

Year: The selected year to be printed on the report.

Staff Name Format: Teacher last name, first initial or Teacher last name, first name.

Grade: Filter report output by a selected grade or grade range.



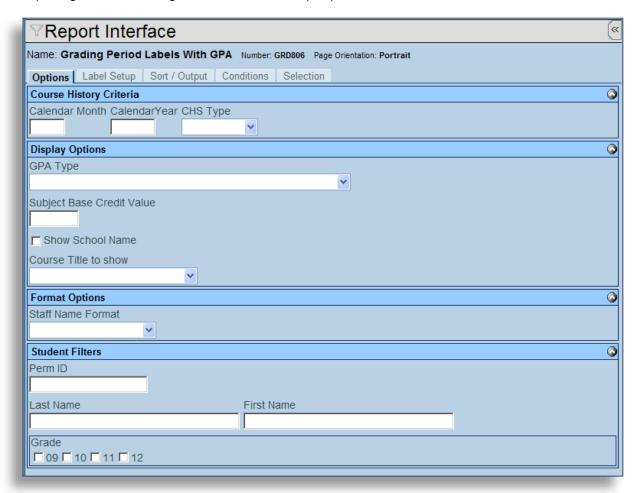
Acevedo, Ashley	0-1-10	Hope High School	Adams, Stephen J.	0	Hope High School
Stu ID:901830	Grade:10		Stu ID:901622	Grade:10	
Title	Teacher	Mk	Title	Teacher	Mk
Alt Geometry	Hansen, C.	0	Rdg	Brady J., J.	C-
Biology	Nedergaard, J.	F	Weight Tm Boys	Swartz, M.	8-
Fit/aerobics	Oden, J.	B-			
French I	Trull, J.	F			
Full Cone Orch	Temme, W.	D			
Prin Eng I	Wrather, L.	B-			
= Audit Class			" = Audit Class		
- Frank Class					
Acevedo, Ashley		Hope High School	Adamski, Alan M.		Hope High School
Stu ID:901830	Grade:10		Stu ID:872035	Grade:10	
Title	Teacher	Mk	Title	Teacher	Mk
Rdg	Brady J., J.	B-	Alt Geometry	Shackelford, J.	A+
Rel Time A Hr	Rel Time, R.	A+	Amer History I	Craft, K.	c
			Biology	Edelstein, A.	c
			Prin Eng I	Rex. K.	C-
			Weight Tm Boys	Swartz, M.	D
				Chaisson P., P.	D
" = Audit Class			Woodwork Tech 1  = Audit Class	STIME SOLD FOR FOR	
Acunia, Kenneth O.		Hope High School	Aguado, Bobby J.		Hope High School
Stu ID:110412	Grade:10		Stu ID:943822	Grade:10	
Title	Teacher	Mk	Title	Teacher	Mk
Alt Geometry	O'Neill, P.	C+	Aa Girls Sports	Robinson, R.	B-
Biology	Nedergaard, J.	C-	Alt Geometry	Shackelford, J.	8+
Lit Explor	Jackson, M.	C+	Biology	Fetters, J.	D
Rdg	Brady J., J.	c	Child Dev I	Krogman, D.	D
Spanish I	Olstad, T.	A-	Lit Explor	Bunger T., T.	A-
	Joseph, T.	8		Rel Time, R.	C+
Weight Tm Boys	Joseph, T.		Rel Time A Hr	Rei iime, R.	0*
" = Audit Class			* = Audit Class		
Acunia, Kenneth O.		Hope High School	Aguado, Bobby J.		Hope High School
Stu ID:110412	Grade:10	riope riigii dellidei	Agusso, Boody J. Stu ID:943822	Grade:10	nope rigil dution
				Teacher	
					Mk
Title	Teacher	Mk	Title		
Woodwork Tech 1	Chaisson P., P.	B+	Spanish li	Soafaria, D.	D
					D
Woodwork Tech 1			Spanish li		D
Woodwork Tech 1			Spanish li		D Hope High School
Woodwork Tech 1  * = Audit Class		B+	Spanish II  * = Audit Class		
Woodwork Tech 1  * = Audit Class  Adair, Diane N.	Chaisson P., P.	B+	Spanish II  * = Audit Class  Aguilar, Carolyn C.	Scafaria, D.	
Woodwork Tech 1  * = Audit Class  Adair, Diane N. Stu ID:903912	Chaisson P., P.  Grade:10	B+ Hope High School	Spanish II  * = Audit Class  Aguilar, Carolyn C. Stu ID:902692 Title	Scafaria, D.  Grade:10	Hope High School
Woodwork Tech 1  * = Audit Class  Adair, Diane N.  Stu ID:903912  Title  Adv Wt Boys	Chaisson P., P.  Grade:10  Teacher  Wheeler, J.	B+  Hope High School  Mik D	Spanish II  * = Audit Class  Aguilar, Carolyn C. Stu ID-902692 Title  Beg Drawing	Scafaria, D.  Grade:10  Teacher Gunn, G.	Hope High School Mk A+
Woodwork Tech 1  * = Audit Class  Adair, Diane N. Stu ID-903912 Title Adv Wt Boys Algebra II	Grade:10 Teacher Wheeler, J. Sedani-Apt. R.	B+  Hope High School  Mik D C	Spanish II  * = Audit Class  Aguilar, Carolyn C. Stu ID:902692  Title  Beg Drawing  Biology	Grade:10 Teacher Gunn, G. Dunham, C.	Hope High School
Woodwork Tech 1  * = Audit Class  Adair, Diane N. Stu ID:903912  Title Adv Wt Boys Algebra II Biology	Grade:10 Teacher Wheeler, J. Sedani-Apt, R. Toffi, R.	Hope High School  Mik  D  C A+	Spanish II  * = Audit Class  Aguilar, Carolyn C. Stu ID:902692 Title  Beg Drawing Biology Geometry	Grade:10 Teacher Gunn, G. Dunham, C. Bayer M., M.	Hope High School Mk A+ B+ F
Woodwork Tech 1  * = Audit Class  Adair, Diane N. Stair Diago 903912  Title  Adv Wt Boys Algebra II Biology Cheerleading	Grade:10 Teacher Wheeler, J. Sedani-Apt, R. Tofft, R. Oden, J.	Hope High School  Mik D C A+	* = Audit Class  Aguilar, Carolyn C. Stu ID:902692 Title Beg Drawing Biology Geometry Pers Rel Time	Grade:10 Teacher Gunn, G. Bayer M., M. Evit Teacher, R.	Hope High School  Mk A+ B+ F C+
Woodwork Tech 1  * = Audit Class  Adair, Diane N. Stu ID-903912  Title Adv Wt Boys Algebra II Biology Cheerleading Lit Explor	Grade:10 Teacher Wheeler, J. Sedani-Apt, R. Tofft, R. Oden, J. Wallace, J.	Hope High School  Mik D C A+ D C+	Spanish II  * = Audit Class  Aguilar, Carolyn C. Stu ID:902692 Title Beg Drawing Biology Geometry Pers Rel Time Prin Eng I	Grade:10 Teacher Gunn, G. Dunham, C. Bayer M., M. Evit Teacher, R. Summers, K.	Hope High School  Mk A+ B+ F C+ B+
Woodwork Tech 1  * = Audit Class  Adair, Diane N. Stu ID:903912  Title Adv Wt Boys Algebra II Biology	Grade:10 Teacher Wheeler, J. Sedani-Apt, R. Tofft, R. Oden, J.	Hope High School  Mik D C A+	* = Audit Class  Aguilar, Carolyn C. Stu ID:902692 Title Beg Drawing Biology Geometry Pers Rel Time	Grade:10 Teacher Gunn, G. Bayer M., M. Evit Teacher, R.	Hope High School  Mk A+ B+ F C+
Woodwork Tech 1  * = Audit Class  Adair, Diane N. Stu ID-903912  Title Adv Wt Boys Algebra II Biology Cheerleading Lit Explor	Grade:10 Teacher Wheeler, J. Sedani-Apt, R. Tofft, R. Oden, J. Wallace, J.	Hope High School  Mik D C A+ D C+	Spanish II  * = Audit Class  Aguilar, Carolyn C. Stu ID:902692 Title Beg Drawing Biology Geometry Pers Rel Time Prin Eng I	Grade:10 Teacher Gunn, G. Dunham, C. Bayer M., M. Evit Teacher, R. Summers, K.	Hope High School  Mk A+ B+ F C+ B+ C+
Woodwork Tech 1  * = Audit Class  Adair, Diane N. Stu ID-903912  Title Adv Wt Boys Algebra II Biology Cheerleading Lit Explor	Grade:10 Teacher Wheeler, J. Sedani-Apt, R. Tofft, R. Oden, J. Wallace, J.	Hope High School  Mik D C A+ D C+	Spanish II  * = Audit Class  Aguilar, Carolyn C. Stu ID:902692 Title Beg Drawing Biology Geometry Pers Rel Time Prin Eng I	Grade:10 Teacher Gunn, G. Dunham, C. Bayer M., M. Evit Teacher, R. Summers, K.	Hope High School  Mk A+ B+ F C+ B+
Woodwork Tech 1  " = Audit Class  Adair, Diane N. Stu ID:903912 Title Adv Wt Boys Algebra II Biology Cheerleading Lit Explor Pers Rel Time " = Audit Class	Grade:10 Teacher Wheeler, J. Sedani-Apt, R. Tofft, R. Oden, J. Wallace, J.	Hope High School  Mik D C A+ D C+ A+	* = Audit Class  Aguilar, Carolyn C. Stu ID-902692 Title Beg Drawing Biology Geometry Pers Rel Time Prin Eng I Spanish II In Audit Class	Grade:10 Teacher Gunn, G. Dunham, C. Bayer M., M. Evit Teacher, R. Summers, K.	Hope High School  Mk A+ B+ F C+ B+ C+
Woodwork Tech 1  * = Audit Class  Adair, Diane N. Stu ID-903912  Title Adv Wt Boys Algebra II Biology Cheerleading Lit Explor Pers Rel Time * Audit Class  Adair, Diane N. Stu ID-903912	Grade:10 Teacher Wheeler, J. Sedani-Apt, R. Tofft, R. Oden, J. Wallace, J. Evit Teacher, R.	Hope High School  Mik D C A+ D C+ A+	" = Audit Class  Aguilar, Carolyn C. Stu ID:902692 Title Beg Drawing Biology Geometry Pers Rel Time Prin Eng I Spanish II In Audit Class  Aguilar, Carolyn C.	Grade:10 Teacher Gunn, G. Dunham, C. Bayer M., M. Evit Teacher, R. Summers, K. Scafaria, D.	Hope High School  Mk A+ B+ F C+ B+ C+
Woodwork Tech 1  " = Audit Class  Adair, Diane N. Stu ID:903912 Title Adv Wt Boys Algebra II Biology Cheerleading Lit Explor Pers Rel Time " = Audit Class  Adair, Diane N. Stu ID:903912 Title	Grade:10 Teacher Wheeler, J. Sedani-Apt, R. Tofft, R. Oden, J. Wallace, J. Evit Teacher, R.	Hope High School  Mik D C A+ D C+ A+ Hope High School	Spanish II  * = Audit Class  Aguilar, Carolyn C. Stu ID:902692 Title Beg Drawing Biology Geometry Pers Rel Time Prin Eng I Spanish II * = Audit Class  Aguilar, Carolyn C. Stu ID:902692 Title	Grade:10 Teacher Gunn, G. Dunham, G. Bayer M., M. Evit Teacher, R. Summers, K. Scafaria, D.  Grade:10 Teacher	Hope High School  Mk A+ B+ F C+ B+ C+ Hope High School
Woodwork Tech 1  * = Audit Class  Adair, Diane N. Stu ID:903912  Title Adv Wt Boys Algebra II Biology Cheerleading Lit Explor Pers Rel Time * = Audit Class  Adair, Diane N. Stu ID:903912  Title	Grade:10 Teacher Wheeler, J. Sedani-Apt. R. Tofft, R. Oden, J. Wallace, J. Evit Teacher, R.	Hope High School  Mik D C A+ D C+ A+ Hope High School	" = Audit Class  Aguilar, Carolyn C. Stu ID:902692 Title Beg Drawing Biology Geometry Pers Rel Time Prin Eng I Spanish II In Audit Class  Aguilar, Carolyn C. Stu ID:902692	Grade:10 Teacher Gunn, G. Dunham, C. Bayer M., M. Evit Teacher, R. Summers, K. Scafaria, D.	Hope High School  Mk A+ B+ F C+ Hope High School
Woodwork Tech 1  * = Audit Class  Adair, Diane N. Stu ID:903912  Title Adv Wt Boys Algebra II Biology Cheerleading Lit Explor Pers Rel Time * Audit Class  Adair, Diane N. Stu ID:903912  Title Rel Time A Hr	Grade:10 Teacher Wheeler, J. Sedani-Apt, R. Tofft, R. Oden, J. Wallace, J. Evit Teacher, R.	Hope High School  Mik D C A+ D C+ A+  Hope High School  Mik A-	Spanish II  * = Audit Class  Aguilar, Carolyn C. Stu ID-902692 Title Beg Drawing Biology Geometry Pers Rel Time Prin Eng I Spanish II * In Audit Class  Aguilar, Carolyn C. Stu ID-902692 Title Weight Tm Boys	Grade:10 Teacher Gunn, G. Dunham, G. Bayer M., M. Evit Teacher, R. Summers, K. Scafaria, D.  Grade:10 Teacher	Hope High School  Mk A+ B+ F C+ B+ C+ Hope High School  Mk A+
Woodwork Tech 1  " = Audit Class  Adair, Diane N. Stu ID-903912 Tiele Adv Wt Boys Algebra II Biology Cheerleading Lit Explor Pars Rel Time " = Audit Class  Adair, Diane N. Stu ID-903912 Trele Rel Time A Hr  Adams, Stephen J.	Grade:10 Teacher Wheeler, J. Sedani-Apt, R. Tofft, R. Oden, J. Wallace, J. Evit Teacher, R.	Hope High School  Mik D C A+ D C+ A+ Hope High School	Spanish II  * = Audit Class  Aguilar, Carolyn C. Stu ID-902692 Title Beg Drawing Biology Geometry Pers Rel Time Prin Eng I Spanish II * in Audit Class  Aguilar, Carolyn C. Stu ID-902692 Title Weight Tm Boys  Ahlstrom, Linda K.	Grade:10 Teacher Gunn, G. Dunham, C. Bayer M., M. Evit Teacher, R. Summers, K. Scafaria, D.  Grade:10 Teacher Swartz, M.	Hope High School  Mk A+ B+ F C+ B+ C+ Hope High School
Woodwork Tech 1  * = Audit Class  Adair, Diane N. Stu ID-903912 Title Adv Wt Boys Algebra II Biology Cheerleading Lit Explor Pers Rel Time * = Audit Class  Adair, Diane N. Stu ID-903912 Title Rel Time A Hr  Adams, Stephen J. Stu ID:901622	Grade:10 Teacher Wheeler, J. Sedani-Apt, R. Toffi, R. Oden, J. Wallace, J. Evit Teacher, R.  Grade:10 Teacher Rel Time, R.	Hope High School  Mik D C A+ D C+ A+ Hope High School  Mik A-	* = Audit Class  Aguilar, Carolyn C. Stu ID:902692 Title Beg Drawing Biology Geometry Pers Rel Time Prin Eng I Spanish II Is Audit Class  Aguilar, Carolyn C. Stu ID:902692 Title Weight Tim Boys  Ahlstrom, Linda K. Stu ID:120451	Grade:10 Teacher Gunn, G. Dunham, C. Bayer M., M. Evit Teacher, R. Summers, K. Scafaria, D.  Grade:10 Teacher Swartz, M.	Hope High School  Mik A+ B+ F C+ Hope High School  Mik A+ Hope High School
Woodwork Tech 1  * = Audit Class  Adair, Diane N. Stu ID:903912  Title Adv Wt Boys Algebra II Biology Cheerleading Lit Explor Pers Rel Time * = Audit Class  Adair, Diane N. Stu ID:903912  Title Rel Time A Hr  Adams, Stephen J. Stu ID:901622  Title	Grade:10 Teacher Wheeler, J. Sedani-Apt, R. Tofft, R. Oden, J. Wallace, J. Evit Teacher, R.  Grade:10 Teacher Rel Time, R.	Hope High School  Mik D C A+ D C+ A+ Hope High School  Mik A- Hope High School	Spanish II  * = Audit Class  Aguilar, Carolyn C. Stu ID:902692 Title Beg Drawing Biology Geometry Pers Rel Time Prin Eng I Spanish II * = Audit Class  Aguilar, Carolyn C. Stu ID:902692 Title Weight Tm Boys  Ahlstrom, Linda K. Stu ID:120451 Title	Grade:10 Teacher Gunn, G. Dunham, G. Bayer M., M. Evit Teacher, R. Summers, K. Scafaria, D.  Grade:10 Teacher Swartz, M.  Grade:10 Teacher	Hope High School  Mk A+ B+ F C+ Hope High School  Mk A+ Hope High School
Woodwork Tech 1  " = Audit Class  Adair, Diane N. Stu ID:903912 Title Adv Wt Boys Algebra II Biology Cheerleading Lit Explor Pers Rel Time " = Audit Class  Adair, Diane N. Stu ID:903912 Title Rel Time A Hr  Adams, Stephen J. Stu ID:901622 Title Aa Girls Sports	Grade:10 Teacher Wheeler, J. Sedani-Apt, R. Tofft, R. Oden, J. Wallace, J. Evit Teacher, R.  Grade:10 Teacher Rel Time, R.	Hope High School  Mik D C A+ D C+ A+ Hope High School  Mik A- Hope High School	Spanish II  * = Audit Class  Aguilar, Carolyn C. Stu ID-902692 Title Beg Drawing Biology Geometry Pers Rel Time Prin Eng I Spanish II * n Audit Class  Aguilar, Carolyn C. Stu ID-902692 Title Weight Tm Boys  Ahlstrom, Linda K. Stu ID-120451 Title Einglish	Grade:10 Teacher Gunn, G. Dunham, G. Bayer M., M. Evit Teacher, R. Summers, K. Scafaria, D.  Grade:10 Teacher Swartz, M.  Grade:10 Teacher Miller, P.	Hope High School  Mk A+ B+ F C+ B+ C+ Hope High School  Mk A+ Hope High School
Woodwork Tech 1  * = Audit Class  Adair, Diane N. Stu ID:903912  Title Adv Wt Boys Algebra II Biology Cheerleading Lit Explor Pers Rel Time * = Audit Class  Adair, Diane N. Stu ID:903912  Title Rel Time A Hr  Adams, Stephen J. Stu ID:901622  Title	Grade:10 Teacher Wheeler, J. Sedani-Apt, R. Tofft, R. Oden, J. Wallace, J. Evit Teacher, R.  Grade:10 Teacher Rel Time, R.  Grade:10 Teacher Oden, J. Nebelung, M.	Hope High School  Mik D C A+ D C+ A+ Hope High School  Mik A- Hope High School	Spanish II  " = Audit Class  Aguilar, Carolyn C. Stu ID:902692 Title Beg Drawing Biology Geometry Pers Rel Time Prin Eng I Spanish II " in Audit Class  Aguilar, Carolyn C. Stu ID:902692 Title Weight Tm Boys  Ahlstrom, Linda K. Stu ID:120451 Title English Fitzerobics	Grade:10 Teacher Gunn, G. Dunham, C. Bayer M., M. Evit Teacher, R. Summers, K. Scafaria, D.  Grade:10 Teacher Swartz, M.  Grade:10 Teacher Miller, P. Bellus G., G.	Hope High School  Mk A+ B+ F C+ B+ C+ Hope High School  Mk A+ Hope High School
Woodwork Tech 1  " = Audit Class  Adair, Diane N. Stu ID-903912 Title Adv Wt Boys Algebra II Biology Cheerleading Lit Explor Pers Rel Time " = Audit Class  Adair, Diane N. Stu ID-903912 Title Adams, Stephen J. Stu ID-901822 Title Adams, Stephen J. Stu ID-901822 Title Adams, Stephen J. Stu ID-901822 Title Adams, Stephen J. Adams, Stephen J. Adams, Stephen J. Stu ID-901822 Title Adams, Stephen J. Adams, Stephen J. Stu ID-901822 Title Adams, Stephen J. Stu ID-901822 Title Adams, Stephen J.	Grade:10 Teacher Wheeler, J. Sedani-Apt, R. Tofft, R. Oden, J. Wallace, J. Evit Teacher, R.  Grade:10 Teacher Rel Time, R.	Hope High School  Mik D C A+ D C+ A+ Hope High School  Mik A- Hope High School	Spanish II  * = Audit Class  Aguilar, Carolyn C. Stu ID-902692 Title Beg Drawing Biology Geometry Pers Rel Time Prin Eng I Spanish II * n Audit Class  Aguilar, Carolyn C. Stu ID-902692 Title Weight Tm Boys  Ahlstrom, Linda K. Stu ID-120451 Title Einglish	Grade:10 Teacher Gunn, G. Dunham, G. Bayer M., M. Evit Teacher, R. Summers, K. Scafaria, D.  Grade:10 Teacher Swartz, M.  Grade:10 Teacher Miller, P.	Hope High School  Mk A+ B+ F C+ B+ C+ Hope High School  Mk A+ Hope High School
Woodwork Tech 1  " = Audit Class  Adair, Diane N. Stu ID:903912 Title Adv Wt Boys Algebra II Biology Cheerleading Lit Explor Pers Rel Time " = Audit Class  Adair, Diane N. Stu ID:903912 Title Rel Time A Hr  Adams, Stephen J. Stu ID:901622 Title Aa Girls Sports	Grade:10 Teacher Wheeler, J. Sedani-Apt, R. Tofft, R. Oden, J. Wallace, J. Evit Teacher, R.  Grade:10 Teacher Rel Time, R.  Grade:10 Teacher Oden, J. Nebelung, M.	Hope High School  Mik D C A+ D C+ A+ Hope High School  Mik A- Hope High School	Spanish II  " = Audit Class  Aguilar, Carolyn C. Stu ID:902692 Title Beg Drawing Biology Geometry Pers Rel Time Prin Eng I Spanish II " in Audit Class  Aguilar, Carolyn C. Stu ID:902692 Title Weight Tm Boys  Ahlstrom, Linda K. Stu ID:120451 Title English Fitzerobics	Grade:10 Teacher Gunn, G. Dunham, G. Bayer M., M. Evit Teacher, R. Summers, K. Scafaria, D.  Grade:10 Teacher Swartz, M.  Grade:10 Teacher Miller, P. Bellus G., G. Toff, R. Brown P. P.	Hope High School  Mk A+ B+ F C+ B+ C+ Hope High School  Mk A+ Hope High School
Woodwork Tech 1  * = Audit Class  Adair, Diane N. Stu ID-903912 Title Adv Wt Boys Algebra II Biology Cheerleading Lit Explor Pers Rel Time * = Audit Class  Adair, Diane N. Stu ID-903912 Title Rel Time A Hr  Adams, Stephen J. Stu ID-901622 Title Aa Girls Sports Aacoel Alg II Biology  Biology	Grade:10 Teacher Wheeler, J. Sedani-Apt, R. Tofft, R. Oden, J. Wallace, J. Evit Teacher, R.  Grade:10 Teacher Rel Time, R.  Grade:10 Teacher Oden, J. Nebelung, M. Tofft, R.	Hope High School  Mik D C A+ D C+ A+  Hope High School  Mik A-  Hope High School  Mik D D B+	Spanish II  * = Audit Class  Aguilar, Carolyn C. Stu ID:902692 Title  Beg Drawing Biology Geometry Pers Rel Time Prin Eng I Spanish II * is Audit Class  Aguilar, Carolyn C. Stu ID:902692 Title Weight Tim Boys  Ahlistrom, Linda K. Stu ID:120451 Title Einglish Fittserobics Life Science	Grade:10 Teacher Gunn, G. Dunham, C. Bayer M., M. Evit Teacher, R. Summers, K. Scafaria, D.  Grade:10 Teacher Swartz, M.  Grade:10 Teacher Miller, P. Bellus G., G. Tofft, R.	Hope High School  Mk A+ B+ F C+ B+ C+ Hope High School  Mk A+ Hope High School
Woodwork Tech 1  " = Audit Class  Adair, Diane N. Stu (Di-903912 Title Adv Wt Boys Algebra II Biology Cheerleading Lit Explor Pers Rel Time * Audit Class  Adair, Diane N. Stu (Di-903912 Title Rel Time A Hr  Adams, Stephen J. Stu (Di-901622 Title Aa Girls Sports Accel Alg II Biology Cad & Drafting	Grade:10 Teacher Wheeler, J. Sedani-Apt, R. Tofft, R. Oden, J. Wallace, J. Evit Teacher, R.  Grade:10 Teacher Rel Time, R.  Grade:10 Teacher Oden, J. Nebelung, M. Tofft, R. Kish, L.	Hope High School  Mik D C A+ D C+ A+  Hope High School  Mik A-  Hope High School	Spanish II  * = Audit Class  Aguilar, Carolyn C. Stu ID-902692 Title Beg Drawing Biology Geometry Pers Rel Time Prin Eng I Spanish II * n Audit Class  Aguilar, Carolyn C. Stu ID-902692 Title Weight Tm Boys  Ahlistrom, Linda K. Stu ID-120451 Title English Fitzserobics Life Science Math	Grade:10 Teacher Gunn, G. Dunham, G. Bayer M., M. Evit Teacher, R. Summers, K. Scafaria, D.  Grade:10 Teacher Swartz, M.  Grade:10 Teacher Miller, P. Bellus G., G. Toff, R. Brown P. P.	Hope High School  Mik A+ B+ F C+ B+ C+ Hope High School  Mik A+ Hope High School



## **GRD806 – Grading Period Labels With GPA**

PAD Location: Synergy SIS>Grading>Reports>Labels

The GRD806 report prints grading labels which may include a student's GPA, credit, and other grade reporting items. It is designed to be used with a pre-printed label.



#### **Report Options:**

Course History Criteria: Filters the report by a selected calendar month, calendar year, and CHS (school) Type.

GPA Type: Report output may include a GPA calculation type.

Subject Base Credit Value: Report output may include a default credit value for the courses displayed.

Show School Name: Checked box is yes, unchecked box is no.

Course Title to show: Name from Course History or from District Course. May be short or long.

Staff Name Format: Teacher last name, first initial or Teacher last name, first name.

Student Filters: Optional filters to reference only one student. Blank fields will produce all students.

Grade: Option to filter report output by specific grade levels. Blank fields will produce all grades.



Grade 10 -	Acevedo, Ashley (901830)	2011-20	12				
Course	Teacher	2nd	S1 F	Per#			
NC901	Rel Time, Rel Time	D	D	0			
MA31	Hansen, Craid	B+	B+	1			
WL41	Trull. Javne	D	D	2			
EN33	Wrather, Landon	F	F	3			
MU91	Temme. Walter	B+	B+	4			
PE531	Oden, Jacy	С	С	5			
9040	Nedergood Jeppy	D.	D.	8			

Course	Teacher	2nd	S1 F	Per#
IT61	Chaisson P., Paul	D	D	1
WL21	Olstad. Tiffanv	D	D	2
PE761	Joseph. Thomas	D	D	3
MA31	O'Neill. Patrick	C	C	4
SC49	Nedergaard, Jenny	B+	B+	5
EN51	Jackson, Michael	Α	Α	6

Grade 10 - Adair, Diane N. (903912) 2011-2012								
Course	Teacher	2nd	S1 F	Per#				
NC901	Rel Time, Rel Time	В	В	0				
PE781	Wheeler, Jerry	C-	C-	1				
PE41	Oden. Jacv	Α-	Α-	2				
EN51	Wallace, Judy	С	С	3				
NC401	Evit Teacher, Rel T Per	D	D	4				
MA40	Sedani-Apt, Rita	C+	C+	5				
SC40	Tofft Robort	C	C	B				

Grade 10 -	Adams, Stephen J. (901622)			
Course	Teacher	2nd (	S1 F	Per#
EN33	Summers, Kim	C+	C+	0
NC401	Evit Teacher, Rel T Per	A+	A+	1
IT31	Kish, Lou	F	F	2
MA41W	Nebelung, Michele	С	С	3
PE761	Swartz, Mark	A+	A+	4
SC49	Tofft, Robert	D	D	5
PE501	Oden, Jacy	Ċ-	ბ	6

Grade 10 -	Aguado, Bobby J. (943822			
Course	Teacher	2nd ·	S1 F	Per#
NC901	Rel Time, Rel Time	B-	B-	0
FS51	Krogman, Donna	A-	Α-	1
MA31	Shackelford, Judy	С	С	2
WL22	Scafaria, Dominic	D	D	3
EN51	Bunger T., Thomas	С	С	4
SC49	Fetters, Jenny	В	В	5
PE501	Robinson, Robert	Α	Α	6


Grade 10 -	Aguilar, Carolyn C. (902692	2) 2011-	2012	
Course	Teacher	2nd	S1 F	Per#
EN33	Summers, Kim	С	С	0
PE761	Swartz, Mark	C-	C-	1
NC401	Evit Teacher, Rel T Per	C+	C+	2
WL22	Scafaria, Dominic	С	С	3
SC49	Dunham, Cheryl	B-	B-	4
AR63	Gunn, Gwen	B-	B-	5
MA30	Rayer M Michelle	D	D	В

Grade 10 - Ahl	strom. Linda K. (120451) 2	2011-2	2012	
Course	Teacher	2nd (	S1 F	Per#
PP84	Roberson, Katie	С	С	1
PE531	Bellus G., Genice	D	D	2
PP83A	Miller, Patricia	Α	Α	3
SC42	Tofft, Robert	С	С	4
PP82	Brown P., Patricia	D	D	5
NC401	Evit Teacher, Rel T Per	С	С	6

	Aitchison, Karen L. (90299			
Course	Teacher	2nd	S1 F	Per#
NC901	Rel Time. Rel Time	B+	B+	0
MA30	Keyes, Jennifer	D	D	1
EN33	Gomez, Fortino	D	D	2
PE471	Bellus G., Genice	D	D	3
PA90	Gardner, David	D	D	4
TS321	Kramer, Don	B+	B+	5
SC33	Vierthaler, Rachel	D	D	6

Grade 10 -	Akin. Andrea E. (902875) 2			
Course	Teacher	2nd	S1 F	Per#
NC901	Rel Time. Rel Time	С	С	0
EN33	Gomez, Fortino	A+	A+	2
NC501	Dunham, Cheryl	C-	C-	3
AR41	Blahak P., Pete	D	D	4
SC49	Nedergaard, Jenny	С	С	5
NC961	Rel Time, Rel Time	A	Α	6







## **Health Module**

This section provides Health module sample reports. The sample reports shown on the following pages include:

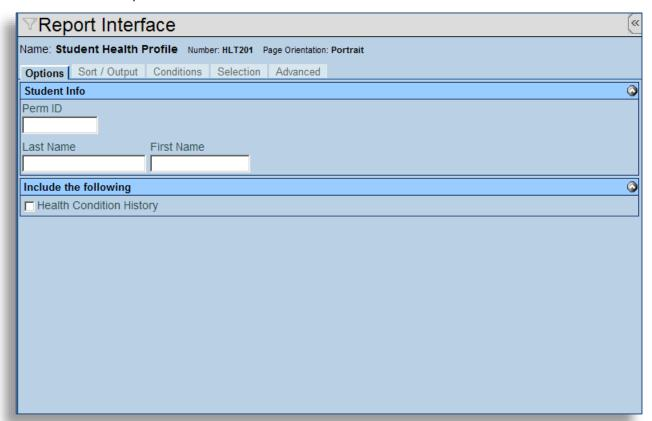
REPORT ID	DESCRIPTION
HLT201	Student Health Profile
HLT202	Student Immunization Profile
HLT203	Student Accident/Incident Report
HLT206	Student Medication Summary
HLT209	Student Health Incident List
HLT210	Student Accident/Incident Report
HLT211	Health Screening Profile
HLT212	Arizona Immunization Record Report
HLT213	Healthcare Detail Plan
HLT401	Student Health Conditions List
HLT403	Student Immunization Compliance List
HLT404	Class Health Conditions List
HLT405	Student Immunization Assessment
HLT406	Health Incident List
HLT407	Medication Task List
HLT408	Tuberculosis Section List Report
HLT409	Vision Section List Report
HLT410	Audio Section List Report
HLT411	Scoliosis Section List Report
HLT412	General Health Section List Report
HLT413	Dental Section List Report
HLT601	Health Condition Totals
HLT602	Class Incident Summary Report
HLT603	Clinical Code Totals
HLT604	Kindergarten Immunization Report
HLT605	School Grade Immunization Data Report
HLT606	Health Incident Summary
HLT607	Health Incident Comparison Report
HLT609	6th Grade Immunization Report
HLT610	10th Grade Immunization Report
HLT611	Student Medication Refill
HLT612	Medication Disbursement Summary by Grade
HLT613	Medication Disbursement Summary by Ethnic Code
HLT614	Hearing Screening Program Report
HLT615	Vision Screening
HLT618	Oral Health Assessment and Waiver Report
HLT801	Daily Health Log



#### **HLT201- Student Health Profile**

PAD Location: Synergy SIS>Health>Reports>Individual

The HLT201 report is available for nurses and school staff to print student's vital health information. The user has the option to view all health condition history. Immunization information and compliance status can also be viewed on this report.



#### **Report Options:**

Perm ID: Filter report output to include just the specified student attached to the permanent ID.

Last Name: Filter report output to include just the students with the specified last name.

First Name: Filter report output to include just the students with the specified first name.

Health Condition History: Output will include students complete health condition history.





## Hope High School Student Health Profile

Year: 2010-2011 Report: HLT201

Student Name Abbott, Billy C.		Perm ID <b>905483</b>	Gender	Grade 12	Track <b>Tra</b>	Address		<u>₩</u>
Last Name Goes By	Nick N	ame		th Date 0 <b>5/12/</b> 1	993	1954 S Val Mesa, AZ 8		bott,
Phone 480-555-1214		anguage <b>nish</b>	olved Ra	ce/Ethnicit	•	er Date 8/31/2010	Leave Date	B

IN CASE OF EMERGENCY: Names of persons who can assume temporary responsibility Relationship Other Phone Home Phone Work Phone Lauretta Jones Aunt 480-555-1545 Relationship Name Home Phone Work Phone Other Phone **Darryl King** Friend 480-555-1962 Physician Phone Mesa Peds 949-555-0831

Health Conditions

Condition Code Start Date
Medical Alert 08/15/2007

Comment ADHD

Condition Code Start Date
Medical Alert

Comment
OCCASIONAL ASTHMA, SCOLIOSIS, ADHD

 Condition Code
 Start Date

 Medical Alert
 08/20/2007

Comment ASTHMA

#### **Health Incidents**

Health Code	Accident Date	Accident Time	
Nursing Assessment/Treatment/Illness			
Subjective/Objective			
Student complained of stomach pains.			
Assessment/Plan			
7 1000001110110111111111111111111111111			
Provided place for student to lay down; after 20	minutes, student felt bette	r and returned to class.	

#### Immunization Information

Immunization Name	Student Compliance Status
Polio	Compliant (0 valid dosage(s))
DTP/DTaP/DT	Compliant (0 valid dosage(s))
Td	Compliant (0 valid dosage(s))
MMR	Compliant (0 valid dosage(s))
HIB	Compliant (0 valid dosage(s))

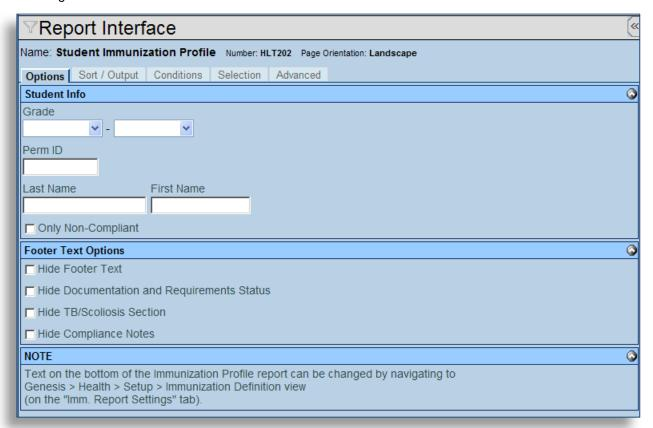
Printed by Admin User at 04/22/2011 9:51 AM Edupoint School District



#### **HLT202 – Student Immunization Profile**

PAD Location: Synergy SIS>Health>Reports>Individual

The HLT202 report prints a cumulative listing of student immunization data. This report is used by nurses to review student immunization information and compliance. This report is also used by enrollment staff to verify the necessary immunizations have been obtained or an exemption statement has been submitted, prior to enrolling the student.



#### **Report Options:**

Grade: Filter report output to include just the selected grade or grade range.

Perm ID: Filter report output to include just the specified student attached to the permanent ID.

Last Name: Filter report output to include just the students with the specified last name.

First Name: Filter report output to include just the students with the specified first name.

Only Non-Compliant: Output will include students who are non-compliant for 1 or more immunizations.

Hide Footer Text: Excludes all footer information from the report.

Hide Documentation and Requirements Status: Excludes all documentation and status requirements from the report.

Hide TB/Scoliosis Section: Excludes all TB/Scoliosis information from the report.

Hide Compliance Notes: Excludes compliance notes from being printed on the report.



Part 1 of 1 / Page 1 of 2



Printed by Admin User at 04/22/2011 9:52 AM

## Hope High School Student Immunization Profile

Year: 2010-2011 Report: HLT202

1. Identification Information									
Student Name Abbott, Billy C.		Perm ID 905483			irade 12	Gender <b>Male</b>	Birth Date <b>05/12/1993</b>		
2. Immunizations	1st Date	2nd Date	3rd Date	4th Date	5th Date	6th Date	Compliance		
Polio	02/02/2004	01/28/2006	03/03/2007	04/04/200	05/06/2009	9			
DTP/DTaP/DT	02/02/2004	01/28/2006	03/03/2007	04/04/200	05/06/2009	9			
Td	09/10/2010								
MMR	05/06/2009								
HIB	02/02/2004	01/28/2006	04/04/2008	05/06/200	9				
HBV 2 DOSE	11/27/2008	02/28/2009							
HBV									
Varicella (History of Disease)	02/26/2011								
Varicella 13 + (History of Disease)									
HEP A	07/28/1997	07/29/1997							
3. Documentation		4. St	atus of req	uirement	s				
I certify that I reviewed this student's immuniand it has been transcribed accurately.  Date:	zation record	0 1		up-to-date;			emption for: D. Medical Reasons - Perm <sub>Date:</sub>		
Admitting Official:		- 11	are due later		of immunity		□ E. Medical Reasons - Temporary u  Date:		
Documentation presented:  Official State Record Foreign country (name) Out-of-State record (Name)			S. Laboratory	———	or infiniting		F. Personal Beliefs Date:		
<u>Tuberculosis</u>									
First Tuberculosis Skin Test	Soc	ond Tubercu	lacia Ekin Ta	.nt		Tuberoulesi	s Chest X-Ray		

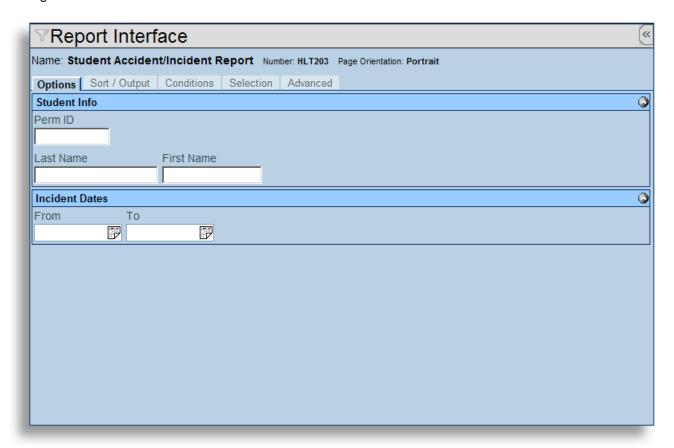
Edupoint School District



## **HLT203 – Student Accident/Incident Report**

PAD Location: Synergy SIS>Health>Reports>Individual

The HLT203 report prints a cumulative list of a student's accident/incident records. The report includes accident information including location and if the parents were contacted. Medical information is also displayed with a detailed injury description. The parent(s) may be given this report when a student has an accident/incident on school grounds. Additionally, the principal and nurse can sign this form on the provided signature lines.



#### **Report Options:**

Perm ID: Filter report output to include just the specified student attached to the permanent ID.

Last Name: Filter report output to include just the students with the specified last name.

First Name: Filter report output to include just the students with the specified first name.

Incident Dates: Includes incidents that fall within the date range indicated.





# Hope High School Student Accident/Incident Report

08/30/2010 - 06/03/2011

Year: 2010-2011 Report: HLT203

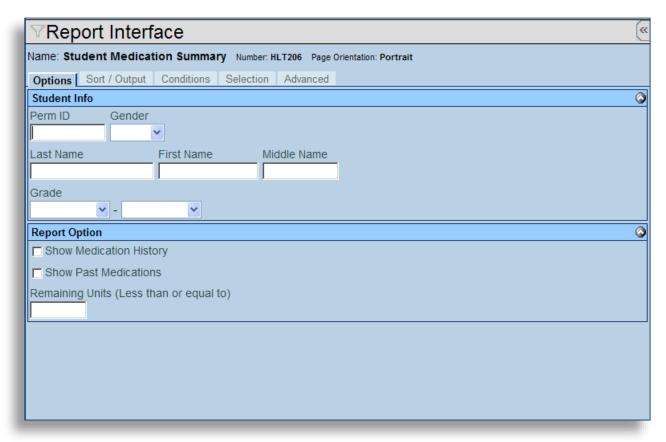
Abbott, Billy C.		Perm ID Ger 905483 <b>N</b>			Frade <b>12</b>	Phone <b>480-55</b>	5-1214	Homeroom 230	
Address	City			State	Zip C	code			
1954 S Val Vista Dr	Mesa		AZ		234				
Accident Information									
Accident Location:					Accide	ent Date:	Time Ac	cident Occure	
Reported by:				arent Co	ontact	At: Paren	Parent Contacted A		
Vesta, Cindy 12/15/2008									
Describe Accident, Give Specific Lo Student complained of stomach pains		lition of Prer	mises:						
Medical Information									
Detailed Injury Description:									
Provided place for student to lay down	n; after 20 minute:	s, student fel	t better an	nd return	ed to cl	ass.			
Care Given/By Whom:						Med		Recommended lo	
Reason Injured Person was on the P	Premises( lunch,	P.E., etc.):							
Persons Familiar with Circumstance	es(Name & Title):								
Staff Member Responsible for Stude	ent Supervision a	at Time of In	cident:	Stude	ent Co	vered by Sc	hool Accid	dent Insurance	
Staff Member Responsible for Stude	ent Supervision a	at Time of In	cident:	Stude	ent Co	-	<b>hool Accid</b> No	dent Insurance	
Staff Member Responsible for Stude Where Taken After Incident(Specify			cident:		ent Co	-		dent Insurance Time Taken:	
·			cident:			-			
Where Taken After Incident(Specify Follow-Up:			cident:			-			
Where Taken After Incident(Specify Follow-Up: Preventative Measure Taken:			cident:			-			
Where Taken After Incident(Specify Follow-Up: Preventative Measure Taken: Signatures		etc.):			Whom	-	No	dent Insurance Time Taken:	



## **HLT206 – Student Medication Summary**

PAD Location: Synergy SIS>Health>Reports>Individual

The HLT206 report prints student's prior and/or current medication information.



#### **Report Options:**

Perm ID: Filter report output for a specific student Perm ID.

Gender: Filter report output by gender.

Last Name: Filter report output to include the students with the specified last name. First Name: Filter report output to include the students with the specified first name.

Middle Name: Filter report output to include the students with the specified middle name.

Grade: Filter report output by a grade or grade range.

Report Option: Show Medication History. Report Option: Show Past Medications.

Report Option: Remaining Units (Less than or equal to).





# Hope High School **Student Medication Summary**

**Current Medications** 

Year: 2010-2011 Report: HLT206

Student Information
---------------------

Abbott, Billy C. Last Name Goes By Nick Na				ende M			Address		
				-	irth Date <b>05/12/1</b>	993	1954 S Val Mesa, AZ 8		
480-555-1214	Home Langua Spanish	•	Resolve Wh	-			er Date 8/31/2010	Leave Date	

**Student Medication** 

Medication	Medication Type	Start Date	End Date	Time 1	Time 2	Time 3	Remaining Units	Route Of Admin
Insulin Test		10/11/2010		8:30 AM	1:00 PM			

Printed by Admin User at 04/22/2011 9:53 AM

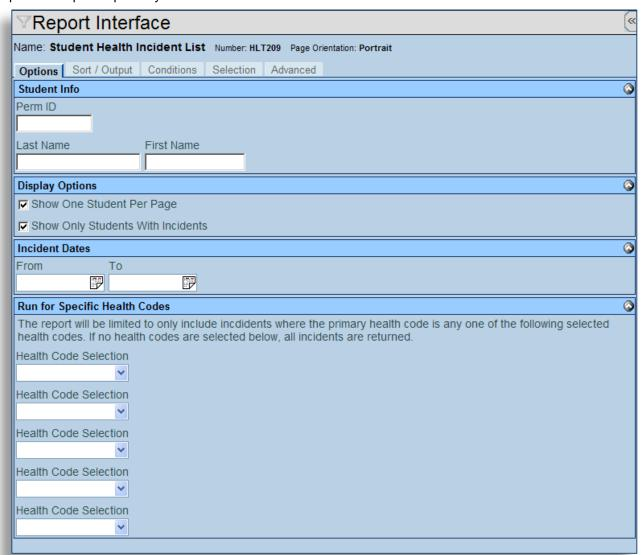
Edupoint School District



#### **HLT209 – Student Health Incident List**

PAD Location: Synergy SIS>Health>Reports>Individual

The HLT209 report prints a list of all students' incident records. The health code and any notes the staff person may have entered regarding the incident display, along with the date and time. There is an option to print the report separately for each student rather than in a list format.



#### **Report Options:**

Perm ID: Filter report output to include just the specified student attached to the permanent ID.

Last Name: Filter report output to include just the students with the specified last name.

First Name: Filter report output to include just the students with the specified first name.

Display Options: Show one student per page and/or show only students with incidents.

Incident Dates: Includes incidents that fall within the date range indicated.

Run for specific Health Codes: Option to filter report output by specific health codes.





## Hope High School Student Health Incident List

Year: 2010-2011 Report: HLT209

Provided place for student to lay down; after 20 minutes, student felt better and returned to class.

Student Name Abbott, Billy C.		Perm ID <b>905483</b>			Grade	Track <b>Tra</b>	Address		
Last Name G		Nick Name				1993	1954 S Val Mesa, AZ 8		
Phone <b>480-555-1214</b>		Home Language <b>Spanish</b>					er Date 8/31/2010	Leave Date	
Date									
10/01/2010	Time In: 8:15 AM	Incident Date:	Health	Code:	Nursing A	ssessment	/Treatment/Illnes	ss	
	Time Out: 8:45 AM	Incident Time:	Care	Giver:					
	Staff Name: Vesta	, Cindy							
	Subjective	e/Objective:		Assessment/Plan:					

Student complained of stomach pains.

Printed by Admin User at 04/22/2011 9:56 AM

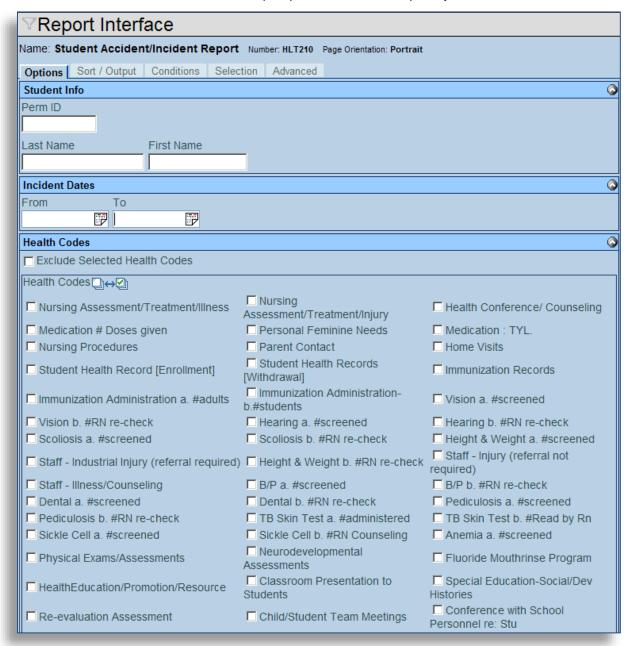
Edupoint School District



## **HLT210 – Student Accident/Incident Report**

PAD Location: Synergy SIS>Health>Reports>Individual

The HLT210 Student Accident/Incident Report prints an accident report by a selected student or students.



#### **Report Options:**

Perm ID: Filter report output for a specific student Perm ID.

Last Name: Filter report output to include just the students with the specified last name.

First Name: Filter report output to include just the students with the specified first name.

Incident Dates: Filter report output to a specific date or date range. Health Codes: Filter report output to exclude specific health codes.





# Hope High School Student Accident/Incident Report

08/30/2010 - 06/03/2011

Year: 2010-2011 Report: HLT210

Student Name Abbott, Billy C.			m ID <b>05483</b>	Gender <b>M</b>		Date <b>5/12/199</b> 3	3	Age <b>17</b>		
School Name Hope High \$	Grade 12	Homeroom 230		Phone <b>480-55</b>	5-1214					
Address 1954 S Val V	ista Dr	City <b>Mes</b> a		tate Z	Zip Code <b>85234</b>					
Accident Infor	mation									
Date Occurred: Time Occurred:			Name of Perso Vesta, Cindy	on Completing	g Report	::	eported: 2008			
Location:		Injury				Activity:				
Witnesses:										
Accident/Incident	Description:									
Student complair	ned of stomach pai	ns.								
Assessment/Treat	tment Plan:									
Provided place for	or student to lay do	wn; after 20 r	minutes, student	felt better and	returned	to class.				
Action Taken: Care		Care Given	By Whom:		Medi			ical Care Recommended No		
Parent/Other Notified:		Noti	fied By Whom:	No	Notified How:			otified Time:		
Where Taken After Accident/Incident:		nt:			Taken	By Whom:		Time Taken:		
Other Persons No			] Regional R.N.	Notified		☐ Pare	nt/Guardian	Notified		
Follow Up Info	rmation									
Date	Time	Staff Name	e F	ollow Up						

Printed by Admin User at 04/22/2011 9:54 AM

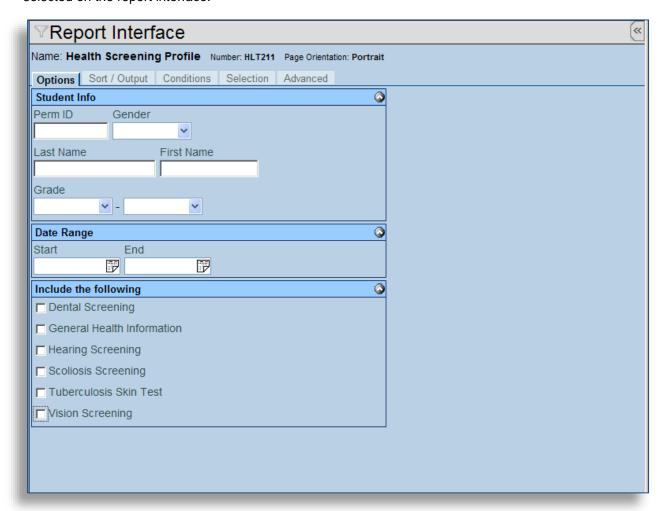
Edupoint School District



## **HLT211 – Health Screening Profile**

PAD Location: Synergy SIS>Health>Reports>Individual

The HLT211 report will show all the data that exists in the Health Screening screen, based on the parameters selected on the report interface.



## **Report Options:**

Perm ID: Filter report output for a specific student Perm ID.

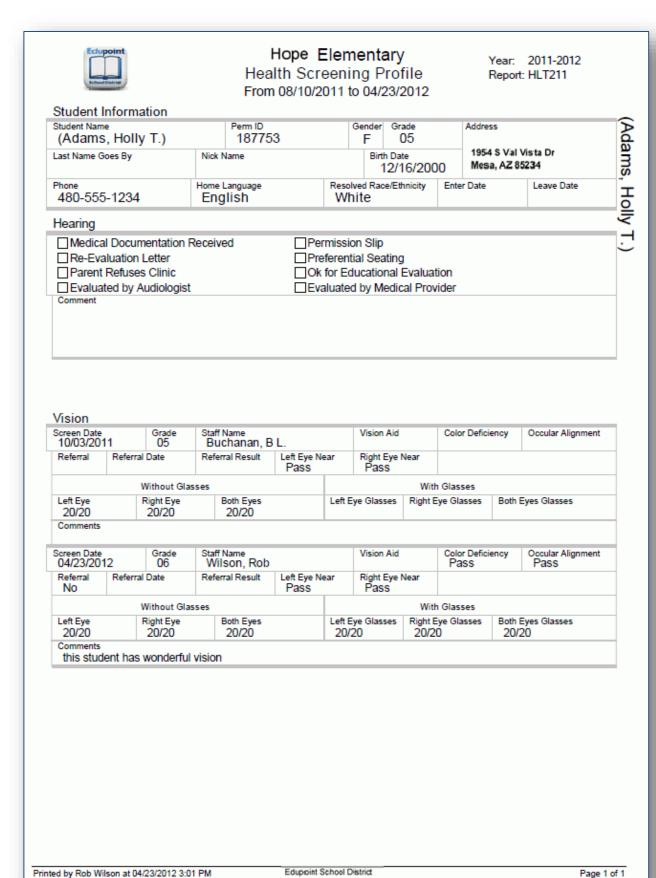
Gender: Filter report output by gender.

Last Name: Filter report output to include the students with the specified last name. First Name: Filter report output to include the students with the specified first name.

Grade: Filter report output by a grade or grade range.

Date Range: Filter report output to include just the selected date or date range.



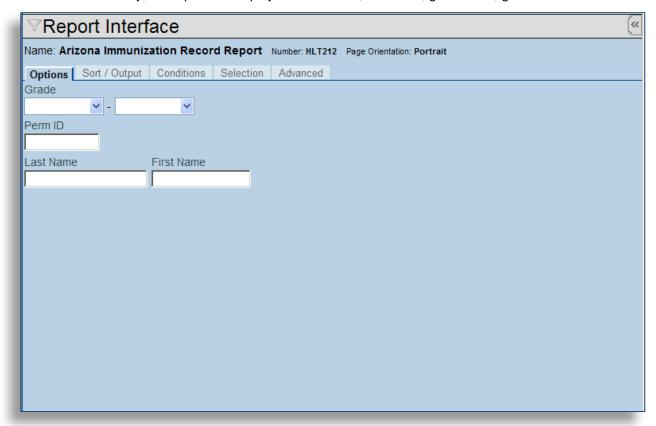




## **HLT212 – Arizona Immunization Record Report**

PAD Location: Synergy SIS>Health>Reports>Individual

The HLT212 report prints students' immunization history. This report was written to mirror the State record, with the exception of the State Seal as it is not a State generated document. In addition to the student's immunization history, the report will display student name, birth date, grade level, gender.



#### **Report Options:**

Grade: Filters report output to include the selected grade range.

Perm ID: Filters report output to include on the selected Perm ID

Last Name: Filter report output to include only selected Last Name.

First Name: Filter report output to include only selected First Name.



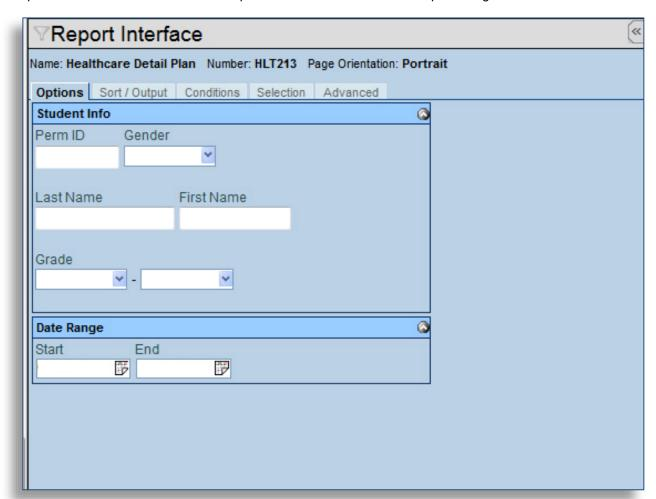
This form must be completed from an immur side for instructions.	nization record	provided by	the parent or	guardian. Se	e reverse		FOR SCHOOL USE	ONLY:					
I. IDENTIFICATION INFORMATION	Enrollment Date: 08/10/2010												
CHILD'S NAME NOMBRE DE NIÑO Abbott, Billy C.		BIRTH D	ATE DE NACIEMIE	FNTO	Schedule for Completion (Check dose(s) needed)								
ENTRY GRADE (circle) Pre-K K 1 2 GRADO (marque con circulo) 7 8					Female Ni <b>ñ</b> a		VACCINE DTap/DTP/DT/Td	1ST	2ND	3RD	4TH	5TH	6TI
II. IMMUNIZATIONS	1st MO/DAY/YR	2nd MO(DAVNR	3rd MO/DAY/VR	4th MO/DAY/YR	5th MO(DAY)(YR	6th MO/DAY/YR	Tdap OVP/IPV						
(DTaP/DTP) Diphtheria, Tetanus & Pertussis Difteria, Tetano y Tos Ferina	02/02/2004			04/04/2008		MODATTI	MMR						
(DT) Diphtheria & Tetanus Difteria y Tetano				•	•		Hib						
(Td) Tetanus & Diphtheria Tetano y Difteria	09/10/2010						Нер А						
(Tdap) Tetanus, Diphtheria, acellular Pertussis Tetano, Difteria y Tos Ferina							Нер В	<u> </u>					
(IPV/GPV) Polio Vaccine Vacuna Antipoliomielitica	02/02/2004	01/28/2006	03/03/2007	04/04/2008	05/06/2009		Mening						
(MMR) Measles, Mumps & Rubella Sarampiòn, y Paperas, y Rubeola (Month, Day & year required)	05/06/2009						VAR						
IHIb) Haemophilus Influenzae b Required for Pre'K program, children age 2 months to age 5 years. Influenzae Haemophilus tipo B Los Nilhos 2 meses de edad a 5 años de edad necestan tener la vacuna para poder alender la programa de prejardin de inflantes.	02/02/2004	01/28/2006	04/04/2008	05/06/2009			Admitting Official	been trans / 30 Mary Sm	cribed ac	curately			
(Hep B) Hepatitis B La Vacuna Hepatitis B	11/27/2008	02/28/2009					_	Lifetime R					
(Hep A) Hepatitis A La Vacuna Hepatitis A	07/28/1997	07/29/1997					_ ~ ~	country (n State recor	, –				
Varicilla (Chickenpox) Varicilla Check box if history of disease.  Marringococcal Maningococcas	02/26/2011							ments	omplete date; mo				
HPV (Human Papilloma Virus) Virus Papilloma Humano							C. Labo			mmunity	to:		
Other (Including Influenza Vaccine)									/	_			
TB Skin Test: (optional) List most recent test Prueba de tuberculosis del piel: (opcion) Liste la más reciente prueba	07/31/2008	07/30/2010					☐ F. Perso		/	orary untii —	I		



#### **HLT213 – Healthcare Detail Plan**

PAD Location: Synergy SIS>Health>Reports>Individual

The HLT213 report prints the information a nurse enters into the Individual Healthcare Plan. It includes the start and end date, medical and nursing diagnosis, interventions, assessments, medications/side effects, and expected student outcome. There is a place at the bottom for staff and parent signatures.



#### **Report Options:**

Perm ID: Print report by specific Perm ID number

Gender: Print report by gender

Name: Print by Student's name

Grade: Print for specific grade range

Date Range: Range in which the Individual Healthcare Plan begins and ends

Note: The Date Range must encompass the Plan Start and Plan End Dates for the report to print.



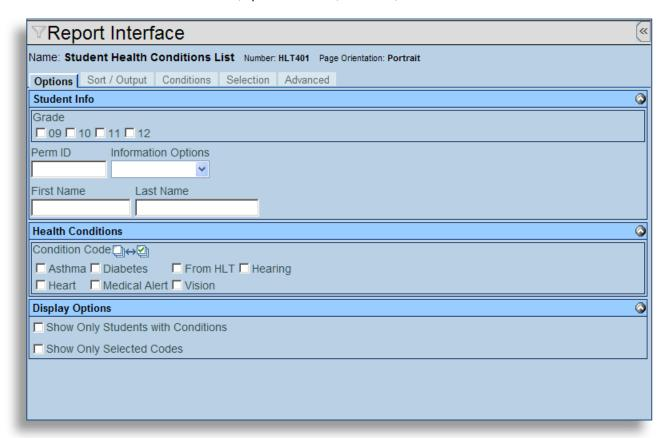
Edupoint haben Entred			gh School e Detail Plan	Year: 2012-2013 Report: HLT213
Student Information Student Name Abel Jones Holbrook, Albert	Perm ID Jos 132683	Gender Grade M 12	Birth Date 04/30/1996	
Healthcare Plan				
Plan Name Manage chemo side effects	Plan Start Date 02/18/2013	Plan End Date 06/07/2013	Medical Diagnosis Safety	
Nursing Diagnosis Health maintnance, altered				
Intervention				
	ntervention Description monitor student's vital sig		compromised by chemo treatments	
	ntervention Description manage possible nauses	as a result of ongoing ch	emo treatments	
Plan Details				
Nursing Assesment The student is at risk for nausea, infection, and fatigue due to the the student's immune system will compromised by chemo treatment	fact bi-weekly ba be any change	nt's vital signs on a sis. Alert parents/doctor t in student's vital signs.	Medications/Side Effects Anti-nausea medication - causes o drowsiness.	Expected Student Outcome We will attempt to make the studen comfortable as possible during thei chemo treatments. Attempt to keep student in school and their routine on normal as possible during their treatment.
Signature Nurse/Staff	'		Date	_
Signature Parent/Guardian			Date	



#### **HLT401 – Student Health Conditions List**

PAD Location: Synergy SIS>Health>Reports>List

The HLT401 report prints students' prior and/or current health conditions. The conditions can be filtered by code and/or comment. School staff and nurses may use this report to determine if a student will need special considerations within the classroom, sports activities, cafeteria, etc.



#### **Report Options:**

Grade: Filter report output to include just the selected grade or grade range.

Perm ID: Filter report output to include just the specified student attached to the permanent ID.

Information Options: Filter report output to include condition code, comment or both.

Last Name: Filter report output to include just the students with the specified last name.

First Name: Filter report output to include just the students with the specified first name.

Health Conditions: Select by individual condition code or select all.

Display Options: Show only students with conditions. Select show only selected codes will display only the conditions that have a checkbox selected. Otherwise, all conditions for an individual student will display.





### Hope High School Student Health Conditions List

Year: 2010-2011 Report: HLT401

Student Name	Perm ID	Gen	Grd	Room	<b>Condition Code</b>	Comment
Abbott, Billy C.	905483	М	12	230	Medical Alert	ADHD
					Medical Alert	OCCASIONAL ASTHMA, SCOLIOSIS, ADHD
					Medical Alert	ASTHMA

Printed by Admin User at 04/22/2011 9:56 AM

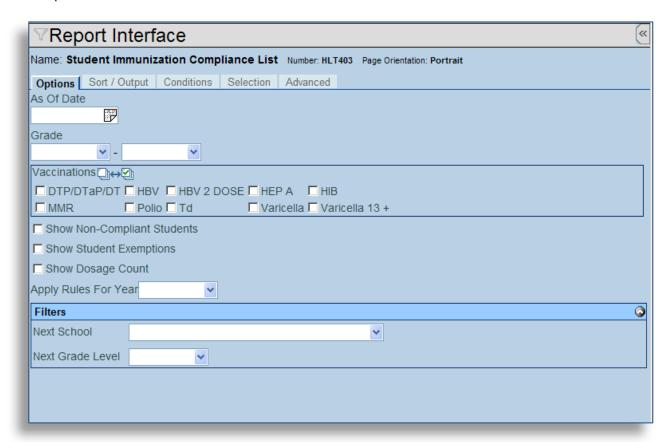
Edupoint School District



#### **HLT403 – Student Immunization Compliance List**

PAD Location: Synergy SIS>Health>Reports>List

The HLT403 report prints in a list form the name of the student along with the number of compliant, exempt and non-compliant vaccinations as of a certain date. A nurse may use this report to compile student's non-compliant vaccination status.



#### **Report Options:**

As Of Date: Date of report.

Grade: Filter report output to include just the selected grade or grade range.

Vaccinations: Displays 1 or more vaccination definitions on the report.

Show Non-Compliant Students: Displays students with 1 or more vaccinations that are considered not

compliant.

Show Student Exemptions: Displays vaccinations that have been tagged as exempt.

Show Dosage Count: Displays number of dosages given for each vaccination.

Apply Rules for Year: Select a year from the dropdown to validate vaccination rules against.

Filter Next School: Filters report output for student's next school.

Filter Next Grade Level: Filters report output for students in the next grade level.





# Hope High School Student Immunization Compliance List As of 04/22/2011, Show Non-Compliant, Show Exemptions

					-Tapl	DT			2009	E	110	<sub>10</sub> 13
Student Name	Grade	Perm ID	Polic	DTP	IDTaPI	WW	R HIB	HBV	2 DOS HB1	Vari	cella cella	cella 13 HEP
Abbott, Billy C.	12	905483	(5)	(5)	(1)	(1)	(4)	(2)	(0)	E (1)	E (0)	(2)
(Abernethy, Anne E.)	10	902870	(4)	(4)	(1)	(2)	(1)	(0)	(4)	E (0)	E (0)	(0)
Acevedo, Andrew	11	886630	(4)	(5)	(1)	(2)	N (0)	(0)	(3)	(0)	(0)	(0)
Ackley, Brian R.	12	913948	(5)	(5)	(1)	(2)	(1)	N (0)	N (0)	(0)	(0)	(0)
Acosta, Eugene A.	12	873921	E (3)	E (4)	E (2)	E (1)	E (1)	N (0)	N (0)	(0)	(0)	(0)
Acosta, John A.	11	150265	(4)	(5)	(1)	(3)	N (0)	(0)	(3)	(0)	(0)	(0)
Acunia, Kenneth O.	10	110412	N (5)	(5)	(1)	N (2)	(2)	(0)	(3)	(0)	(0)	(2)
Adair, Timothy S.	11	888621	N (5)	(5)	(1)	N (2)	(1)	(0)	(3)	(0)	(0)	(0)
Adams, Howard T.	12	873985	N (3)	(4)	(1)	N (1)	(1)	N (0)	N (0)	(0)	(0)	(1)
Adams, Larry A.	11	889314	(5)	(5)	(1)	(2)	N (0)	(0)	(3)	(0)	(0)	(0)
Adams, Martin C.	11	887623	E (3)	E (3)	E (0)	E (1)	E (1)	E (0)	E (1)	(0)	(0)	(0)
Adams, Scott M.	12	939208	N (0)	E (0)	E (0)	N (0)	N (0)	N (0)	N (0)	(0)	(0)	(0)
(Adams, Sean B.)	12	877340	(5)	(5)	(1)	(2)	(1)	N (0)	N (1)	(0)	(0)	(1)
Adamski, Alan M.	10	872035	N (5)	N (5)	N (1)	N (2)	N (0)	(0)	(3)	(0)	(0)	(0)
Addington, Paula M.	12	871686	(4)	(5)	(1)	(2)	(1)	N (0)	N (0)	(0)	(0)	(0)
Aelvoet, Jesse J.	12	944233	(4)	(5)	(0)	N (1)	N (0)	N (0)	N (0)	(0)	(0)	(0)
Aguado, Bobby J.	10	943822	(5)	(5)	(1)	(3)	N (0)	(0)	(3)	(0)	(0)	(0)
Aguado, Karen C.	12	135319	(4)	(5)	(1)	(2)	N (0)	N (0)	N (0)	(0)	(0)	(0)
Aguilar, Carolyn C.	10	902692	N (4)	N (5)	N (1)	N (2)	N (0)	(0)	(3)	(0)	(0)	(0)
(Aguilar, Kathleen G.)	10	132888	(3)	(0)	(3)	(2)	N (0)	(0)	(3)	(0)	(0)	(0)
Aguilar, Roger F.	12	991071	(3)	(0)	(3)	(2)	N (0)	(0)	(3)	(0)	(0)	(0)
Aguilar, Stephen A.	11	108367	(5)	(4)	(1)	(2)	N (0)	(0)	(3)	(1)	(0)	(1)
Aguirre, Jason K.	12	952357	N (4)	(5)	(1)	(3)	N (0)	(0)	(3)	(0)	(0)	(0)
Ahlstrom, Linda K.	10	120451	(4)	(4)	(1)	(2)	N (0)	(0)	(3)	(0)	(0)	(0)
Aitchison, Alice E.	12	871731	N (5)	(5)	(1)	N (2)	(1)	(0)	(3)	(0)	(0)	(0)
Akagawa, Adam H.	11	165923	N (5)	N (5)	N (1)	N (2)	N (0)	(0)	(3)	(0)	(0)	(2)
Akin, Andrea E.	10	902875	N (4)	(4)	(1)	(3)	(1)	(0)	(3)	(0)	(0)	(0)
(Akpan, Tina N.)	10	165110	N (3)	(4)	(1)	(2)	(1)	(0)	(3)	(1)	(0)	(0)
Alcazar, Eugene	10	141666	N (5)	N (5)	N (1)	(2)	N (0)	(0)	(3)	(0)	(0)	(0)
Alcazar, Eugene A.	10	141517	(5)	(5)	(1)	(2)	N (0)	(0)	(3)	(0)	(0)	(2)
(Alcorn, Donald A.)	11	929994	N (4)	N (5)	N (1)	N (2)	(1)	(0)	(3)	(0)	(0)	(0)
Alder, Lawrence S.	12	910024	N (5)	(5)	(1)	N (1)	N (0)	N (0)	N (0)	(0)	(0)	(0)
Alder, Sarah C.	12	968416	(4)	(5)	(1)	(2)	N (0)	(0)	(3)	(0)	(0)	(0)
Alexander, George M.	12	975141	N (5)	N (5)	N (1)	N (2)	(1)	(0)	(3)	(0)	(0)	(0)
(Alexander, Victor I.)	11	169473	N (5)	N (5)	N (1)	N (2)	(1)	(0)	(3)	(0)	(0)	(0)
Alger, Nicole C.	12	874433	N (4)	(5)	(1)	N (1)	(1)	N (0)	N (0)	(0)	(0)	(0)
Alger, Phyllis A.	10	149884	N (4)	(5)	(1)	N (2)	(1)	(0)	(3)	(0)	(0)	(0)
(Allen, Cheryl L.)	12	980882	(5)	(5)	(1)	(2)	(1)	N (0)	N (0)	(0)	(0)	(0)
Allen, Cynthia	12	874997	(5)	(5)	(1)	(2)	(1)	N (0)	N (2)	(0)	(0)	(0)
Allen, Diane B.	10	901507	(4)	(4)	(1)	(2)	(1)	N (0)	N (2)	(0)	(0)	(0)
Allen, Donald J.	10	883223	E (4)	E (5)	E (0)	E (2)	E (1)	N (0)	N (0)	(0)	(0)	(0)
(Allen, Douglas S.)	10	905926	N (0)	N (0)	N (0)	N (0)	N (0)	N (0)	N (0)	(0)	(0)	(0)
Allen, Jeremy S.	10	879216	N (5)	(5)	(1)	(3)	N (1)	(0)	(3)	(0)	(0)	(0)
Allen, Karen	11	891989	N (4)	(5)	(1)	N (2)	N (0)	(0)	(3)	(0)	(0)	(0)
, then, rearen		031303	14 (4)	(0)	(.)	(-)	(0)	(-)	(-,	( - /		(-,

Printed by Admin User at 04/22/2011 10:01 AM

Edupoint School District

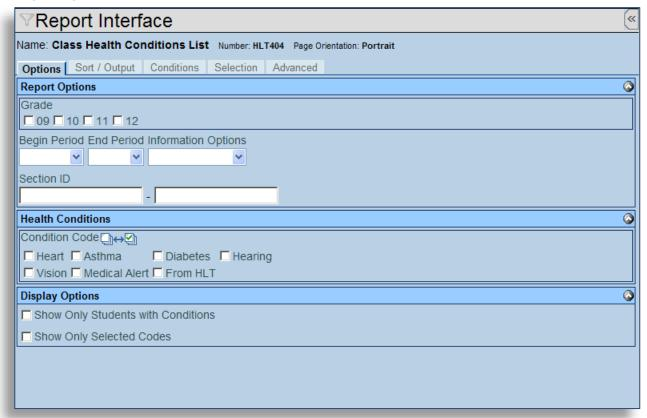


#### **HLT404 - Class Health Conditions List**

PAD Location: Synergy SIS>Health>Reports>List

The HLT404 report prints students' prior and/or current health conditions sorted by section, course and teacher. The conditions can be filtered by code and/or comment. School staff and nurses may use this report to determine if a student will need special considerations within the classroom, sports activities, cafeteria, etc.

#### **Report Options:**



Grade: Filter report output to include just the selected grade or grade range.

Period Begin/End: Determines period absences included in the report.

Information Options: Filters by condition code, comment or both.

Section ID: Filters report output to include just the selected section ID.

Health Conditions: Select by individual condition code or select all.

Display Option: Show only students with conditions.

Display Option: Show only selected codes. All conditions for an individual student will display, unless

individual conditions have been selected.



Grade Period



Course ID Course Title

### Hope High School Class Health Conditions List

Teacher

Year: 2010-2011 Report: HLT404

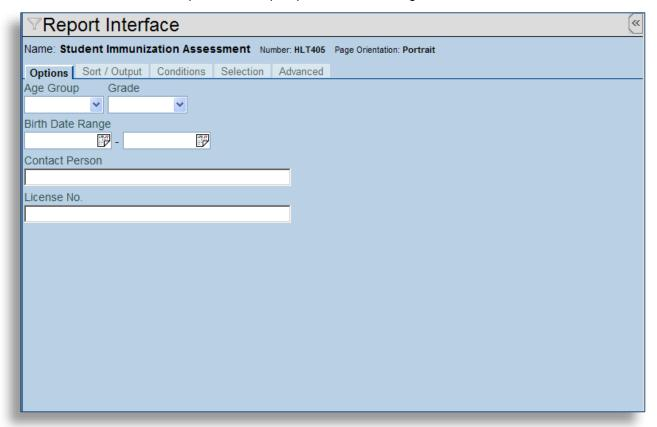
0002	SC422	Life Scie	nce	Toffi	t, Robert	120	10	Peri 1
Student Name		Perm ID	Gender	Condition Code	Comment			
Araujo, Daniel J.		120700	Male					
Bailey, Terry W.		901518	Male	Medical Alert Medical Alert Medical Alert Medical Alert	ASTHMA CONCERTA DAILY Asthma ASTHMA			
Barnette, Richar	d N.	904593	Male	Medical Alert Medical Alert	BIPOLAR ON MEDS	i		
Chavez, Wanda		909375	Female					
Childs, Lawrence	e C.	902878	Male	Medical Alert Medical Alert Medical Alert	ADD ADHD. Vision			
Gale, Heather S		103202	Female	Medical Alert	ALLERGY; TAVIST I	)		
Green, Kimberly		877362	Female					
Johnson, Albert	Т.	887842	Male					
Kirby, Anthony C	).	952382	Male					
Larios, Jeffrey F		832781	Male	Medical Alert	ADHD			
Leto, Charles A.		928213	Male	Medical Alert Medical Alert Medical Alert	Asthma ASTHMA; ALLERGII ASTHMA	ΞS		
Martinez, Heathe	er M.	904932	Female	Medical Alert	OBSESSIVE COMP	JLSIVE DI	SORDER	₹.
Meadows, Benja	min J.	102705	Male	Medical Alert	ADHD			
Miles, Michelle N	Л.	901553	Female					
Nava-Rodriguez	, Douglas A.	954140	Male	Medical Alert Medical Alert	ASTHMA ASTHMA			
Oliver, Angela L		142112	Female					
Packer, Janice S	S.	889221	Female	Medical Alert Medical Alert	ASTHMA ASTHMA			
Patino, Amy M.		894666	Female	Medical Alert Medical Alert	ASTHMA PETIT MAL SEIZUR	ES		
Rhoton, Lawrend	ce A.	869042	Male	Medical Alert Medical Alert Medical Alert Medical Alert Medical Alert	HYDROCEPHALIC- CRUTCHES/INTERI BIFIDA SELF CATHETERIZ ALLERGY LATEX, P SPINA BIFIDA,WHE	MITTENT ( ATION CN	CATH/SPI	INA
Rivas, Clarence	E.	157820	Male					
Rivera-Quintana	, Aaron M.	158976	Male					
	e R.	110076	Male					



#### **HLT405 – Student Immunization Assessment**

PAD Location: Synergy SIS>Health>Reports>List

The HLT405 report is used by schools to identify if a child has had varicella (chicken pox). The report also includes immunization exemptions. The report prints the last dosage dates for vaccinations.



#### **Report Options:**

Age Group: Filter report output to include just the selected age group.

Grade: Filter report output to include just the selected grade or grade range.

Birth Date Range: Includes birth dates that fall within the date range indicated.

Contact Person: Filter report output to include just the contact person with the specified name.

License No.: Filter report output to include just the student's report that include the corresponding license no.



Year: 2010-2011 Report: HLT405

Е	duj	ooir	١t
		$\overline{}$	ı
ш			П
18			ч
S	chool	Distric	1
e #			
e #	_		_

### Adams Elementary Student Immunization Assessment

As of: 04/22/2011

.icense#		Contact		Address		Age Group 2-5 year olds (Children born on/after 01/01/200
☐ Child Care	☐ Head Start	Phone Fax	949-555-2425		Fountain Valley, AZ 85101	to 01/01/2011)

		DT	aP/I	OTP/DT		Р	olio	М	MR			Н	IB		P	CV7	Нера	titis A	-	Hep	atitis B	Vario	ella		emp
CHILD or I.D.	Birth Date	1 2	3 4+	Date of last Dose	1 2	3+	Date of last Dose	Date of 1st Dose	Date of 2nd Dose	1	2 3	4	Date of last Dose	1 2	3	Date of last Dose	Date of 1st Dose	Date of 2nd Dose	1	2 3	Date of last Dose	Date of last Dose	Had Chicken Pox	Religious	Medical
Acosta, John	02/12/2006		х	02/19/2008		х	02/19/2008	02/19/2008		П		х	02/19/2008		П		04/01/2010		П	x	08/13/2007			Г	П
Adams, Aaron E.	05/03/2006																			T					
Adams, Paul	08/06/2006		Т		Т	П				П		П		Т	П				П	Т				Г	П
Alcala, Nicole A.	02/03/2006		Х	02/04/2008		Х	06/28/2008	02/04/2008			Х		08/17/2007				03/14/2009	09/29/2009		X	08/17/2007			Г	П
Almanza, Jonathan	05/23/2006		х	11/02/2007	Т	х	05/24/2008	06/02/2007		П	Т	х	11/12/2007	Т	П		05/24/2008	01/02/2009	П	Х	12/02/2006			Г	П
Alvarado, Janet	07/01/2006		Х	07/10/2007		х	08/08/2009	07/03/2006	08/08/2009	П		Х	07/03/2006		П		04/25/2009	11/21/2009		×	07/03/2006				П
Appleton, Jerry	07/26/2006		Т		Т	П				П	Т	П		Т	П				П	Т				Г	П
Arcos, Nancy	01/23/2006		х	02/28/2009		х	02/28/2009	01/28/2006	02/28/2009			Х	01/28/2006				03/03/2007	09/29/2007		X	01/28/2006				П
Armas Del Campo, Daniel D.	11/17/2006		х	02/15/2008	Т	х	08/17/2007	11/16/2007		П	Т	х	02/15/2008	Т	П		11/14/2008	11/20/2009	П	×	05/15/2007			Г	П
Armas Rueda, Walter	05/14/2006		Х	08/16/2008		Х	02/17/2008	05/12/2008				X	06/11/2008				06/02/2009	06/20/2010		X	11/11/2007				
Armenta, Sandra	10/08/2006		Т		Т	Т				П	Т	Т		Т	П				П	Т				Г	П
Berrieault, Kathleen	05/03/2006																								
Betancourt, Michael L.	05/10/2006		х	07/20/2008	Т	х	07/20/2008	07/20/2008		П		Т		Т	П		04/26/2010		П	×	07/20/2008			Г	П
Betancourt, Roger J.	05/10/2006		Х	07/20/2008		Х	07/20/2008	07/20/2008				X	07/20/2008				04/26/2010			X	07/20/2008				
Bustamante, Angela M.	07/21/2006		Х	07/27/2009	Т	х	07/27/2009	07/20/2006	07/27/2009	П	Т	Х	10/20/2006	Т	П		08/25/2007	04/20/2008	П	Х	03/24/2006			T	П
Castaneda Mares, Daniel I.	12/12/2006		Х	12/26/2009		Х	02/15/2008	03/02/2007	12/26/2009			X	12/26/2009				04/03/2009	12/26/2009		Х	12/26/2009				
Cortes, Marilyn	06/01/2006		Т		Т	П				П		П		Т	П				П	Т				Г	П
Cota, Virginia L.	05/31/2006		Х	07/24/2010		Х	07/24/2010	06/04/2007	07/24/2010			Х	09/15/2007				06/02/2008	07/24/2010		X	12/01/2006				
Damacio, Jose	04/15/2006		х	04/14/2009		х	04/14/2009	04/17/2006	04/14/2009	П		х	04/17/2006	Т	П		08/18/2008	04/14/2009	П	×	10/20/2005			Г	П
Diaz Tapia, George	06/23/2006		Х	08/20/2010		Х	08/20/2010	06/25/2007	08/20/2010			Х	07/18/2008				07/18/2008	08/21/2009		X	12/23/2006			Π	П
Donald, Edward B.	01/21/2006		х	03/26/2010	Т	х	03/26/2010	01/29/2007	03/26/2010	П	х		01/29/2007	Т	П		01/22/2008	01/25/2009	П	Х	01/29/2007			Г	П
Dunnuck, Henry J.	12/03/2006		Х	07/31/2010		х	07/31/2010	03/02/2007	07/31/2010			Х	03/02/2007				01/22/2008	08/24/2008		X	09/16/2006				П
Encarnacion Baut, Frank	06/26/2006		х	06/23/2009	Т	х	06/08/2009	06/23/2008		П	Т	х	10/11/2008	Т	П		10/23/2009	06/24/2010	П	×	12/30/2007			Г	П
Enriquez, Thomas	08/26/2006																								П
Escarcega, Gregory	05/07/2006	П	Т		Т	Т				П	Т	Т		Т	П				П	Т				Г	П
Espinoza, Cynthia C.	04/27/2006		Х	05/15/2010		Х	05/15/2010	05/11/2007	05/15/2010			X	05/11/2007				10/03/2008	07/20/2009		X	01/24/2007				
Flores, David S.	07/31/2006		Х	04/16/2007		х	01/01/2007	01/01/2007		П	Т	х	04/16/2007	Т	П		04/15/2008	05/02/2009	П	Х	01/01/2007			Г	П
Gallo Perez, Katherine R.	10/13/2006		Х	08/05/2008		X	06/21/2008	06/21/2008				X	06/21/2008				12/12/2009	08/16/2010		X	05/05/2007				
Garcia Ramirez, Nancy	10/13/2006		Х	10/16/2009	Т	х	10/16/2009	11/25/2006	10/16/2009	П	T	х	11/25/2006	T	П		10/03/2008	05/19/2009	П	Х	11/24/2006			Г	
Garduno, Jose	10/05/2006																								

Printed by Admin User at 04/22/2011 10:18 AM

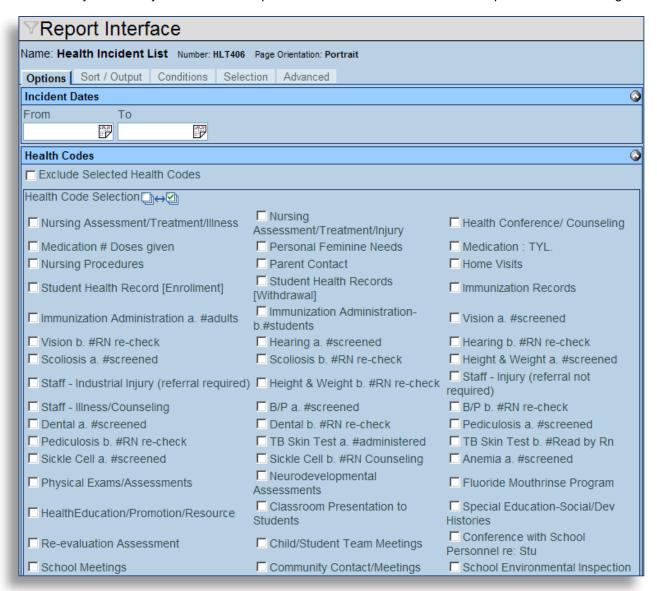
Edupoint School District



#### **HLT406 – Health Incident List**

PAD Location: Synergy SIS>Health>Reports>List

The HLT406 report prints health incidents specific to a selected date range. The report displays the incident sorted by date, school and student name. The report shows the location and activity related to the incident. The list may be used by school or district personnel to view all health incidents reported for a date range.



#### **Report Options:**

Incident Dates: Includes health incidents that fall within the date range indicated. Health Codes: Option to filter report output by specifically defined health codes.



# Hope High School Health Incident List 08/30/2010 - 06/03/2011

Year: 2010-2011 Report: HLT406

Date	Time	School	Student Name	Perm ID	Health Code	Location	Activity	
10/01/2010		Hope High School	Abbott, Billy C.	905483	Nursing Assessment/Treatment/II Iness			
09/20/2010		Hope High School	Fort, Rachel J.	873725	Nursing Assessment/Treatment/II Iness			
10/22/2010		Hope High School	Lathe, Carl J.	987319	Dental			

Printed by Admin User at 04/22/2011 10:19 AM

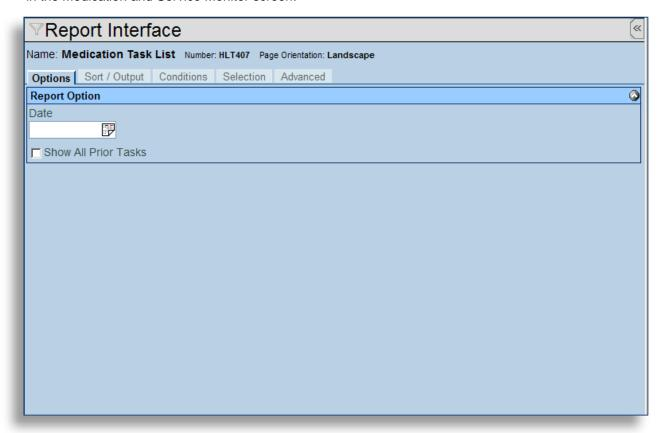
Edupoint School District



#### **HLT407 – Medication Task List**

PAD Location: Synergy SIS>Health>Reports>List

The HLT407 Medication Task List report prints a list of students with medication/and or service tasks to be completed for the selected day. The information that displays on this report is similar to the information found in the Medication and Service Monitor screen.



#### **Report Options:**

Date: Filter report output to display the selected date.

Show All Prior Tasks: Filter report output to display all prior tasks in addition to tasks yet to be completed.





#### Hope High School Medication Task List

Year: 2010-2011 Report: HLT407

Student Name	SIS Number	Date	Time	Grade	Medications and Services	Units	Dosage	Note	
Abbott Billy C	005483	04/22/2011	1:00 DM	12	Inculin Test	1.00			

Printed by Admin User at 04/22/2011 10:23 AM

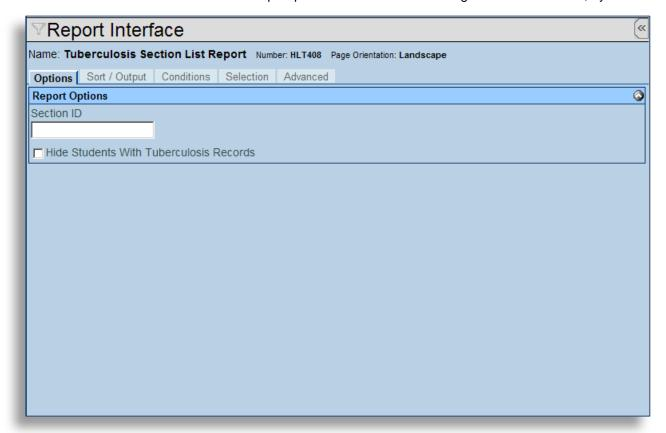
Edupoint School District



#### **HLT408 – Tuberculosis Section List Report**

PAD Location: Synergy SIS>Health>Reports>List

The HLT408 Tuberculosis Section List report prints Tuberculosis screening results for students, by section.



#### **Report Options:**

Section ID: Filter report output to display the selected section.

Hide Students With Tuberculosis Records: Filter report output to only display students with no Tuberculosis records.





#### Hope High School Tuberculosis Section List Report

Year: 2010-2011 Report: HLT408

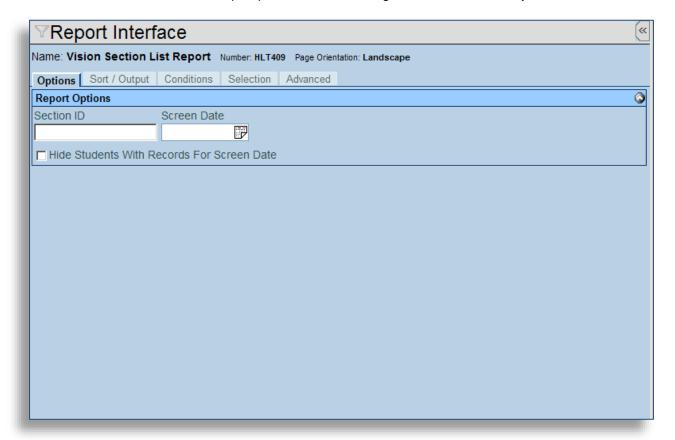
Section ID 1119	Period 1	EN60			Course Title Eng (brit)	Lit	Nunes, Ka				Room Name 230
Student Name		Perm ID	Gen	Grd	Type 1	Date Given 1	Date Read 1	mm Ind. 1	lmp. 1	Waiver	Waiver Dat
Abbott, Billy C.		905483	М	12	PPD-Mantoux	07/31/2008	08/03/2008	0	Negative		
Allison, Kenneth B.		992737	M	11							
Beckstead, Phyllis M.		871738	F	12							
Blasdell, Todd C.		873622	M	12							
Brooks, Amy M.		881172	F	12							
Cannon, Sean Q.		968281	M	12							
Carter, Timothy A.		995413	M	12							
Coleman, Jose L.		874305	M	12							
Crandall, William D.		887833	M	11							
Denton, Carlos L.		873368	M	12							
Derosso, William P.		133302	M	12							
Devinder, Stephen		126945	M	12							
Du, Edward		874006	M	12							
Howell, Ruth M.		879162	F	12							
Kaipelea, Susan		880519	F	12							
Landreaux, Terry X.		890837	М	12							
Lesueur, Gloria D.		874776	F	12							
Mechem, Rebecca M.		875009	F	12							
Miku, Martha A.		874467	F	12							
Miller, Kathy		893178	F	12							
Mitchell, Larry T.		913350	М	12							
Phelps, Gloria		874558	F	12							
Ramsey, Louis A.		935271	М	12							
Roberts, Jason S. JR		874561	M	12							
Schumacher, Bruce W.		881093	М	12							
Seymore, Martha L.		879226	F	12							
Swofford, Angela M.		874329	F	12							
Vielma, Lisa		117116	F	12							
Wandrey, Jerry B.		900381	М	12							
Waters, Victor R.		153227	М	12							
Wolfe, Richard L.		845465	М	12							



#### **HLT409 – Vision Section List Report**

PAD Location: Synergy SIS>Health>Reports>List

The HLT409 Vision Section List report prints vision screening results for students, by section.



#### **Report Options:**

Section ID: Filter report output to display the selected section.

Screen Date: Filter report output to display student results for selected screen date.

Hide Students With Records for Screen Date: Filter report output to only display students with no records for screen date.





### Hope High School Vision Section List Report

Year: 2010-2011 Report: HLT409

Section ID 1119	Period 1	Course ID EN60		(	Course Title Eng (brit)	Lit		acher Name Iunes, Kath	ıy	230	n Name	O5/02/2011
					١	Without Glas	ses		With Glass	es		
Student Name		Perm ID	Gen	Grd	Left Eye	Right Eye	Both Eye	s Left Eye	Right Eye	Both Eyes	Exam Grade	
Abbott, Billy C.		905483	М	12	20/50+	20/50+	20/50+	20/20	20/20	20/20	12	
Allison, Kenneth B.		992737	M	11							11	
Beckstead, Phyllis M	1.	871738	F	12							12	
Blasdell, Todd C.		873622	M	12							12	
Brooks, Amy M.		881172	F	12							12	
Cannon, Sean Q.		968281	M	12							12	
Carter, Timothy A.		995413	M	12							12	
Coleman, Jose L.		874305	M	12							12	
Crandall, William D.		887833	M	11							11	
Denton, Carlos L.		873368	M	12							12	
Derosso, William P.		133302	M	12							12	
Devinder, Stephen		126945	M	12							12	
Du, Edward		874006	M	12							12	
Howell, Ruth M.		879162	F	12							12	
Kaipelea, Susan		880519	F	12							12	
Landreaux, Terry X.		890837	M	12							12	
Lesueur, Gloria D.		874776	F	12							12	
Mechem, Rebecca I	VI.	875009	F	12							12	
Miku, Martha A.		874467	F	12							12	
Miller, Kathy		893178	F	12							12	
Mitchell, Larry T.		913350	M	12							12	
Phelps, Gloria		874558	F	12							12	
Ramsey, Louis A.		935271	М	12							12	
Roberts, Jason S. J	R	874561	М	12							12	
Schumacher, Bruce	W.	881093	М	12							12	
Seymore, Martha L.		879226	F	12							12	
Swofford, Angela M		874329	F	12							12	
Vielma, Lisa		117116	F	12							12	
Wandrey, Jerry B.		900381	М	12							12	
Waters, Victor R.		153227	М	12							12	

Printed by Admin User at 05/02/2011 1:23 PM

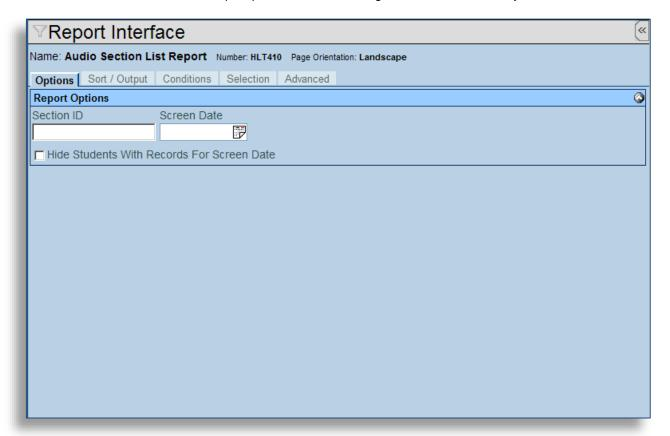
Edupoint School District



#### **HLT410 – Audio Section List Report**

PAD Location: Synergy SIS>Health>Reports>List

The HLT410 Audio Section List report prints audio screening results for students, by section.



#### **Report Options:**

Section ID: Filter report output to display the selected section.

Screen Date: Filter report output to display student results for selected screen date.

Hide Students With Records for Screen Date: Filter report output to only display students with no records for screen date.





#### Hope High School Audio Section List Report

Year: 2010-2011 Report: HLT410

Section ID 1119	Period 1		irse ID <b>N60</b>			Course Title Eng (brit)	Lit	cher Name Ines, Kathy		Room Name 230		een Date 5/02/2011
Student Name	Perm	n ID	Gen	Grd	Reason		Left Result	Right Result	Referr	al	Clinic Date	Ref Date
Abbott, Billy C.	9054	83	м	12	Risk Audio		C2	Risk Audio	No chan	ge since previous test	01/04/2011	12/30/2010
Allison, Kenneth B.	9927	37	М	11								
Beckstead, Phyllis M.	8717	38	F	12								
Blasdell, Todd C.	8736	22	М	12								
Brooks, Amy M.	8811	72	F	12								
Cannon, Sean Q.	9682	81	М	12								
Carter, Timothy A.	9954	13	М	12								
Coleman, Jose L.	8743	05	М	12								
Crandall, William D.	8878	33	М	11								
Denton, Carlos L.	8733	68	М	12								
Derosso, William P.	1333	02	М	12								
Devinder, Stephen	1269	45	М	12								
Du, Edward	8740	06	M	12								
Howell, Ruth M.	8791	62	F	12								
Kaipelea, Susan	8805	19	F	12								
Landreaux, Terry X.	8908	37	М	12								
Lesueur, Gloria D.	8747	76	F	12								
Mechem, Rebecca M.	8750	09	F	12								
Miku, Martha A.	8744	67	F	12								
Miller, Kathy	8931	78	F	12								
Mitchell, Larry T.	9133	50	М	12								
Phelps, Gloria	8745	58	F	12								
Ramsey, Louis A.	9352	71	М	12								
Roberts, Jason S. JR	8745	61	М	12								
Schumacher, Bruce W.	8810	193	М	12								
Seymore, Martha L.	8792	26	F	12								
Swofford, Angela M.	8743	29	F	12								
Vielma, Lisa	1171	16	F	12								
Wandrey, Jerry B.	9003	81	М	12								
Waters, Victor R.	1532	27	М	12								
Wolfe, Richard L.	8454	65	M	12								

Printed by Admin User at 05/02/2011 1:29 PM

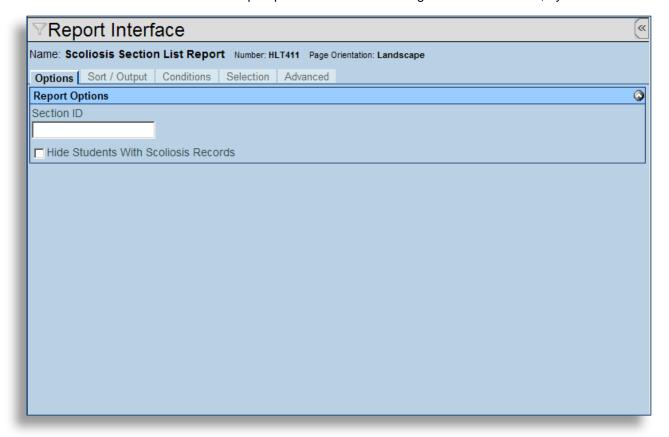
Edupoint School District



#### **HLT411 – Scoliosis Section List Report**

PAD Location: Synergy SIS>Health>Reports>List

The HLT411 Scoliosis Section List report prints Scoliosis screening results for students, by section.



#### **Report Options:**

Section ID: Filter report output to display the selected section.

Hide Students With Scoliosis Records: Filter report output to only display students with no Scoliosis records.





#### Hope High School Scoliosis Section List Report

Year: 2010-2011 Report: HLT411

Section ID 1119	Period 1	Coursel I EN60	D		Course Title Eng (brit) L	_it	Teacher Nunes	Name s, Kathy			Room Name 230	
		T		T	1_		1	I	I	T		
Student Name		Perm ID	Gen	Grd	Exam Date	Result	Date Ref.	Exam Grd	Film Date 1	Imp. 1	Film Date 2	Imp. 2
Abbott, Billy C.		905483	M	12	05/02/2011	Fail	04/04/2011	12	05/06/2011	Normal		
Allison, Kenneth B.		992737	М	11								
Beckstead, Phyllis M.		871738	F	12								
Blasdell, Todd C.		873622	M	12								
Brooks, Amy M.		881172	F	12								
Cannon, Sean Q.		968281	M	12								
Carter, Timothy A.		995413	M	12								
Coleman, Jose L.		874305	M	12								
Crandall, William D.		887833	M	11								
Denton, Carlos L.		873368	M	12								
Derosso, William P.		133302	M	12								
Devinder, Stephen		126945	M	12								
Du, Edward		874006	M	12								
Howell, Ruth M.		879162	F	12								
Kaipelea, Susan		880519	F	12								
Landreaux, Terry X.		890837	M	12								
Lesueur, Gloria D.		874776	F	12								
Mechem, Rebecca M.		875009	F	12								
Miku, Martha A.		874467	F	12								
Miller, Kathy		893178	F	12								
Mitchell, Larry T.		913350	M	12								
Phelps, Gloria		874558	F	12								
Ramsey, Louis A.		935271	M	12								
Roberts, Jason S. JR		874561	М	12								
Schumacher, Bruce W.		881093	М	12								
Seymore, Martha L.		879226	F	12								
Swofford, Angela M.		874329	F	12								
Vielma, Lisa		117116	F	12								
Wandrey, Jerry B.		900381	М	12								
Waters, Victor R.		153227	М	12								
Wolfe, Richard L.		845465	M	12								1

Printed by Admin User at 05/02/2011 1:31 PM

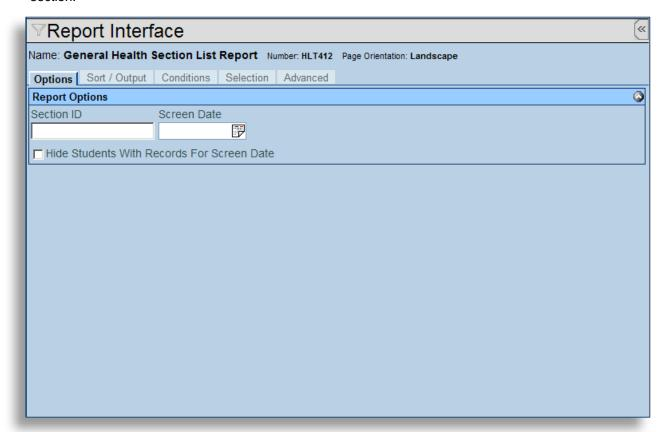
Edupoint School District



#### **HLT412 – General Health Section List Report**

PAD Location: Synergy SIS>Health>Reports>List

The HLT412 General Health Section List report prints general health screening results for students, by section.



#### **Report Options:**

Section ID: Filter report output to display the selected section.

Screen Date: Filter report output to display student results for selected screen date.

Hide Students With Records for Screen Date: Filter report output to only display students with no records for screen date.





#### Hope High School General Health Section List Report

Year: 2010-2011 Report: HLT412

Section ID 1119	Period 1	Coursel D EN60			Course Title Eng (bri			Teacher <b>Nune</b>	Name s, Kathy		Room Name 230		Screen Date 05/02/2011
					Height		Weight						
Student Name		Perm ID	Gen	Grd	Inches	Percentile	lbs	Percentile	вмі	Heart Rate	Blood Pressure	Ref. Date	Exam Grade
Abbott, Billy C.		905483	М	12	65	65	140	55	23.29	70	118		12
Allison, Kenneth B.		992737	М	11									11
Beckstead, Phyllis M.		871738	F	12									12
Blasdell, Todd C.		873622	М	12									12
Brooks, Amy M.		881172	F	12									12
Cannon, Sean Q.		968281	М	12									12
Carter, Timothy A.		995413	М	12									12
Coleman, Jose L.		874305	М	12									12
Crandall, William D.		887833	М	11									11
Denton, Carlos L.		873368	М	12									12
Derosso, William P.		133302	М	12									12
Devinder, Stephen		126945	М	12									12
Du, Edward		874006	М	12									12
Howell, Ruth M.		879162	F	12									12
Kaipelea, Susan		880519	F	12									12
Landreaux, Terry X.		890837	М	12									12
Lesueur, Gloria D.		874776	F	12									12
Mechem, Rebecca M.		875009	F	12									12
Miku, Martha A.		874467	F	12									12
Miller, Kathy		893178	F	12									12
Mitchell, Larry T.		913350	М	12									12
Phelps, Gloria		874558	F	12									12
Ramsey, Louis A.		935271	М	12									12
Roberts, Jason S. JR		874561	М	12									12
Schumacher, Bruce W.		881093	М	12									12
Seymore, Martha L.		879226	F	12									12
Swofford, Angela M.		874329	F	12									12
Vielma, Lisa		117116	F	12									12
Wandrey, Jerry B.		900381	М	12									12

Printed by Admin User at 05/02/2011 1:38 PM

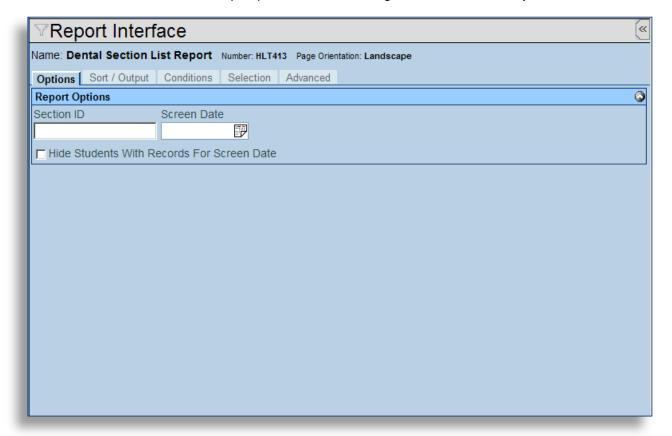
Edupoint School District



#### **HLT413 – Dental Section List Report**

PAD Location: Synergy SIS>Health>Reports>Lis

The HLT413 Dental Section List report prints dental screening results for students, by section.



#### **Report Options:**

Section ID: Filter report output to display the selected section.

Screen Date: Filter report output to display student results for selected screen date.

Hide Students With Records for Screen Date: Filter report output to only display students with no records for screen date.





#### Hope High School Dental Section List Report

Year: 2010-2011 Report: HLT413

Section ID 1119	Period 1		rse ID N60				urse Title <b>ng (brit)</b>	Lit	Nunes		Room Name 230		en Date /02/2011
Student Name	Pen	m ID	Gen	Grd	P/F	Vis. Fill.	Vis. Cav.	Treatment	Wa	iver		Fol. Up Date	Exam Grd
Abbott, Billy C.	9054	83	М	12	Pass	<b>V</b>		No obvious problem					12
Allison, Kenneth B.	9927	37	M	11									11
Beckstead, Phyllis M.	8717	38	F	12									12
Blasdell, Todd C.	8736	22	M	12									12
Brooks, Amy M.	8811	72	F	12									12
Cannon, Sean Q.	9682	81	M	12									12
Carter, Timothy A.	9954	13	M	12									12
Coleman, Jose L.	8743	05	M	12									12
Crandall, William D.	8878	33	M	11									11
Denton, Carlos L.	8733	68	M	12									12
Derosso, William P.	1333	02	M	12									12
Devinder, Stephen	1269	45	M	12									12
Du, Edward	8740	106	M	12									12
Howell, Ruth M.	8791	62	F	12									12
Kaipelea, Susan	8805	19	F	12									12
Landreaux, Terry X.	8908	37	M	12									12
Lesueur, Gloria D.	8747	76	F	12									12
Mechem, Rebecca M.	8750	109	F	12									12
Miku, Martha A.	8744	67	F	12									12
Miller, Kathy	8931	78	F	12									12
Mitchell, Larry T.	9133	50	M	12									12
Phelps, Gloria	8745	58	F	12									12
Ramsey, Louis A.	9352	71	M	12									12
Roberts, Jason S. JR	8745	61	M	12									12
Schumacher, Bruce W.	8810	193	M	12									12
Seymore, Martha L.	8792	26	F	12									12
Swofford, Angela M.	8743	29	F	12									12
Vielma, Lisa	1171	16	F	12									12
Wandrey, Jerry B.	9003	81	М	12									12
Waters, Victor R.	1532	27	М	12									12
Wolfe, Richard L.	8454	65	М	12									12

Printed by Admin User at 05/02/2011 1:40 PM

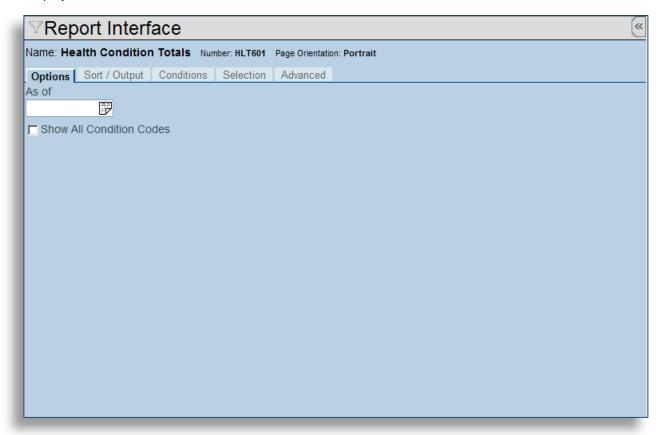
Edupoint School District



#### **HLT601 – Health Condition Totals**

PAD Location: Synergy SIS>Health>Reports>Summary

The HLT601 report prints the total number of health conditions as of the date selected. The report output displays health condition totals for both male, female and a cumulative total.



#### **Report Options:**

As of Date: Date of report.

Show All Condition Codes: Output will include all condition codes whether they have been chosen for a student or not.



Year: 2010-2011 Report: HLT601



#### Adams Elementary Health Condition Totals

As of 05/16/2011

Health Condition	Female	Male	Total	
01 - Heart	0	1	1	
02 - Asthma	2	2	4	
03 - Diabetes	2	0	2	
04 - Hearing	1	0	1	
05 - Vision	1	0	1	
06 - Medical Alert	128	153	281	
07 - From HLT	19	31	50	

Printed by Admin User at 05/16/2011 1:10 PM

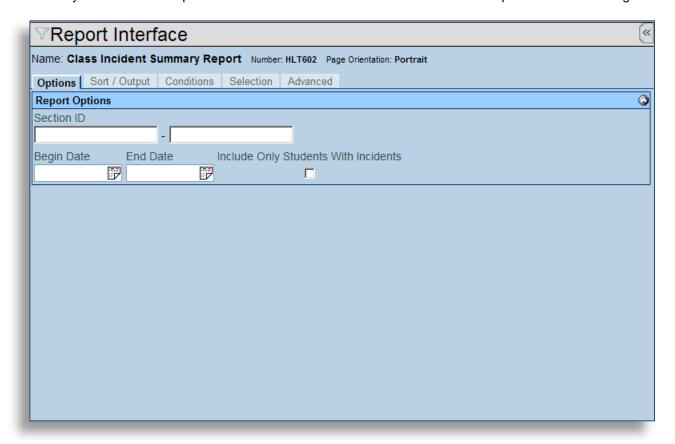
Edupoint School District



#### **HLT602 - Class Incident Summary Report**

PAD Location: Synergy SIS>Health>Reports>Summary

The HLT602 report shows total visits to the nurse regarding health incidents, specific to a selected date range. The report is sorted by section and displays in alphabetical order by student name. The list may be used by school or district personnel to view total number of visits to the nurse reported for a date range.



#### **Report Options:**

Section ID: Filters report output to include just the selected section ID.

Begin/End Date: Includes health incidents that fall within the date range indicated.

Include Only Students With Incidents: Output will include only students with health incidents.





### Hope High School Class Incident Summary Report

08/30/2010 - 06/03/2011

Year: 2010-2011 Report: HLT602

	Course ID: AR54	Course Title:  Beg Jewe	Iry		cher Name: ullivan, Joe	Room: 403	Period 2
Student Name		Perm ID	Gender	Grade	Total Visits		
Abbott, Billy C.		905483	Male	12	1		
Birtcher, Harry B.		950362	Male	12	0		
Bitter, Debra S.		118894	Female	12	0		
Brady, Kenneth P.		874026	Male	12	0		
Clark, Martha K.		101651	Female	11	0		
Cluff, Jack D.		873816	Male	12	0		
Coleman, Albert H.		889743	Male	11	0		
Dana, David C.		873488	Male	12	0		
Dannels, Johnny W	<i>I</i> .	875038	Male	12	0		
Dyches, Judy M.		888184	Female	11	0		
Freeman, Anthony	A.	888577	Male	11	0		
Hall, Peter A.		887330	Male	11	0		
Heck, Douglas D.		983022	Male	12	0		
Hellman, Chris J.		887358	Male	11	0		
Hollings, Martha N.		937219	Female	12	0		
Klein, William J.		873376	Male	12	0		
Martinez, Paul L. Ji	R	834380	Male	12	0		
Melzer, Thomas P.		940454	Male	12	0		
Padilla, Amanda A.		888657	Female	11	0		
Postle-Wilbanks, Je	effrey J.	951480	Male	11	0		
Pugh, Michelle N.		888618	Female	11	0		
Reagan, Jerry N.		910729	Male	11	0		
Roose, Robert M.		873803	Male	12	0		
Schwalb, Robert T.		867189	Male	11	0		
Smith, Terry C.		931029	Male	11	0		
Taylor, Angela R.		909283	Female	11	0		
Taylor, Martha D.		920149	Female	11	0		
Young, Jeffrey D.		951387	Male	12	0		
				lass Total:	1		

Printed by Admin User at 04/22/2011 11:50 AM

Edupoint School District

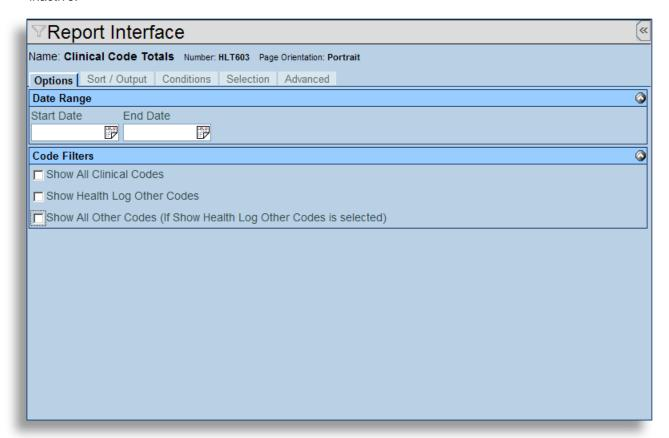
Page 949 of 1575



#### **HLT603 – Clinical Code Totals**

PAD Location: Synergy SIS>Health>Reports>Summary

The HLT603 report prints a total number for each clinical code/description reported within Synergy SIS for the selected date range. The report will show all health office visits regardless if the student is still active or inactive.



#### **Report Options:**

Date Range Start/End: Includes clinical code totals that fall within the date range indicated.

Show All Clinical Codes: Displays all clinical codes whether or not they were selected.

Show Health Log Other Codes: Displays codes used in the Health Log Other screen.

Show All Other Codes (if Show Health Log Other Codes is selected): Displays all codes whether or not they were selected in The Health Log Other screen.





### Adams Elementary Clinical Code Totals

From 08/30/2010 to 06/03/2011

Year: 2010-2011 Report: HLT603

Code	Description	Total	Code	Description	Total
001	Nursing Assessment/Treatment/Illness	0	1000.11	Industrial Injury (referral required) (Needing	0
001.00	Nursing Assessment/Treatment/Illness	17	1000.22	Industrial Injury (referral required) (Referred	0
005	Nursing Assessment/Treatment/Injury	0	1005	Staff - Injury (referral not required)	0
005.00	Nursing Assessment/Treatment/Injury	10	1005.11	Injury (referral not required) (Needing Nurs	0
010	Health Conference/ Counseling	0	1005.22	Injury (referral not required) (Referred)	1
010.00	Health Conference/ Counseling	0	1015	Staff - Illness/Counseling	0
010.50	IN H.O. FOR DISCI.	0	1015.11	Illness/Counseling (Needing Nursing Interv	0
015	Medication # Doses given	0	1015.22	Illness/Counseling (Referred)	0
015.00	Medication # Doses given	0	105	B/P a. #screened	0
017	Personal Feminine Needs	0	105.00	B/P a. #screened	0
017.00	Personal Feminine Needs	0	110	B/P b. #RN re-check	0
018	Medication: TYL.	0	110.00	B/P b. #RN re-check	0
018.00	Medication: TYL.	1	115	Dental a. #screened	0
020	Nursing Procedures	0	115.00	Dental a, #screened	0
020.00	Nursing Procedures	1	120	Dental b. #RN re-check	0
030	Parent Contact	0	120.00	Dental b. #RN re-check	0
030.00	Parent Contact	3	125	Pediculosis a. #screened	0
035	Home Visits	0	125.00	Pediculosis a. #screened	0
035.00	Home Visits	0	130	Pediculosis b. #RN re-check	0
040	Student Health Record [Enrollment]	0	130.00	Pediculosis b. #RN re-check	0
040.00	Student Health Record [Enrollment]	1	135	TB Skin Test a. #administered	0
045	Student Health Records[Withdrawal]	0	135.00	TB Skin Test a. #administered	0
045.00	Student Health Records[Withdrawal]	0	140	TB Skin Test b. #Read by Rn	0
050	Immunization Records	0	140.00	TB Skin Test b. #Read by Rn	0
050.00	Immunization Records	0	145	Sickle Cell a. #screened	0
055	Immunization Administration a. #adults	0	145.00	Sickle Cell a. #screened	0
055.00	Immunization Administration a. #adults	0	150	Sickle Cell b. #RN Counseling	0
060	Immunization Administration-b.#students	0	150.00	Sickle Cell b. #RN Counseling	0
060.00	Immunization Administration-b.#students	0	155	Anemia a. #screened	0
065	Vision a. #screened	0	155.00	Anemia a. #screened	0
065.00	Vision a. #screened	0	160	Physical Exams/Assessments	0
070	Vision b. #RN re-check	0	160.00	Physical Exams/Assessments	0
070.00	Vision b. #RN re-check	0	165	Neurodevelopmental Assessments	0
075	Hearing a. #screened	0	165.00	Neurodevelopmental Assessments	0
075.00	Hearing a. #screened	0	170	Fluoride Mouthrinse Program	0
080	Hearing b. #RN re-check	0	170.00	Fluoride Mouthrinse Program	0
080.00	Hearing b. #RN re-check	0	175	HealthEducation/Promotion/Resource	0
085	Scoliosis a. #screened	0	175.00	HealthEducation/Promotion/Resource	0
085.00	Scoliosis a. #screened	0	180	Classroom Presentation to Students	0
090	Scoliosis b. #RN re-check	0	180.00	Classroom Presentation to Students	0
090.00	Scoliosis b. #RN re-check	0	185	Special Education-Social/Dev Histories	0
095.00	Height & Weight a. #screened	0	185.00	Special Education-Social/Dev Histories	0
095.00	Height & Weight a. #screened	0	190	Re-evaluation Assessment	0
		0	190.00	Re-evaluation Assessment	0
1 100	Staff - Industrial Injury (referral required)	0			0
	Height & Weight b. #RN re-check		195	Child/Student Team Meetings	
100.00	Height & Weight b. #RN re-check	0	195.00	Child/Student Team Meetings	0

Printed by Admin User at 05/16/2011 1:22 PM

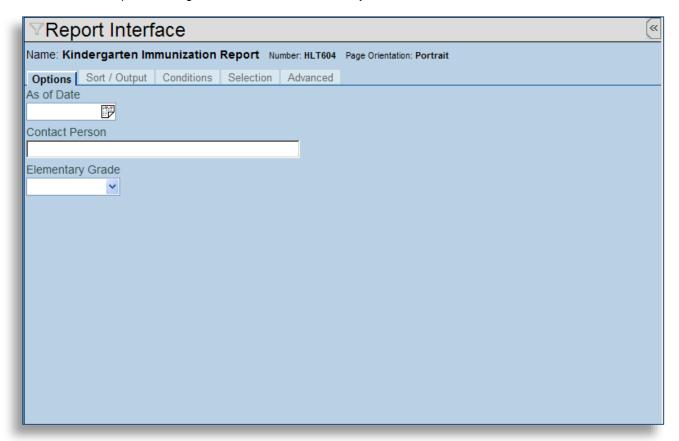
Edupoint School District



#### **HLT604 – Kindergarten Immunization Report**

PAD Location: Synergy SIS>Health>Reports>Summary

The HLT604 Kindergarten Immunization Report displays immunization dosage information and valid exemptions on file and compares that total against the number of students enrolled. The two totals should match once all of the dosage and exemption calculations have been accounted for. The report gives a detailed summary of the action required if a student requires additional dosages. The Kindergarten Immunization Report is designed to be used at elementary schools.



#### **Report Options:**

As of Date: Date of report.

Contact Person: The contact person whose name should appear on the report.

Elementary Grade: Filter report output to include just the selected grade.





Printed by Admin User at 04/22/2011 12:02 PM

## Adams Elementary Year: 2010-2011 Kindergarten Immunization Report Report: HLT604

As of: 04/22/2011

School Name Adams Elementary			chool Typ <b>Public</b>	oe .		dress 25 Robinson Av		
Contact Person	District Name  Edupoint Scho			District No. 123456000	Cit	City, State Zip Fountain Valley, AZ 85101		
Principal Name	Fax		Included Grades					
Kindergarten Or	nly	#		A	ctio	n Required		
1. How many students are enrolled?	>	72						
How many students have an imm a valid exemption on file?	unization record or	66	Require	e proof of immuniz	atior	n or an exemption for school entry.		
3. DTaP/DTP/DT								
How many students have receive with one dose at 4 years of age of doses?  How many students have not received.	or older, OR a total of 6	61	Meets	the requirements.				
with one dose at 4 years of age of doses?		11	Does n	ot meet the requir	eme	nts.		
TOTAL (must equal number en	rolled. see #1)	72						
4. Polio								
How many students have receive doses OR a total of 3 doses with 4 years of age or older?	the 3rd dose given at	63	Meets	the requirements.				
How many students have not rec described above?	eived the doses	9	Does n	ot meet requireme	ents.	Polio #4 is required.		
TOTAL (must equal number en	rolled. see #1)	72						
5. MMR								
How many students have receive at 12 months of age or older?	ed 2 doses, both given	63	Meets	the requirements.				
How many students have not rec given at 12 months of age or older		9	Does n	ot meet requireme	ents.	2 doses are required.		
TOTAL (must equal number en	rolled. see #1)	72						
6. Hepatitis B								
How many students meet the req more doses?	uirement have 3 or	65	Meets	the requirements.				
How many students do not meet 3 or more doses?	·	7	Does n	ot meet requireme	ents.	3 doses are required.		
TOTAL (must equal number en	rolled. see #1)	72						
7. Varicella (chicken pox)								
How many students have receive vaccine? (Include those who have disease in addition to the immunity)	e had chicken pox	0	Meets	the requirements.				
How many students have receive vaccine, OR have history of chick have both the vaccine and history	ken pox disease, OR	0	Meets	the requirements.				
How many students have no hist no Varicella vaccine doses?	ory of chicken pox and	72	Does n	ot meet requireme	ents.	Varicella vaccination is required.		
TOTAL (must equal number en	rolled. see #1)	72						
8. Exemptions		# of Per	maner	nt Exemptions	;	# of Temporary Exemption		
How many have a personal belie (Indicate if exemption is limited to	•			0		0		
How many have a medical exem (Indicate if exemption is limited to	•			0		0		
How many have laboratory evide	nce of immunity?			0		0		

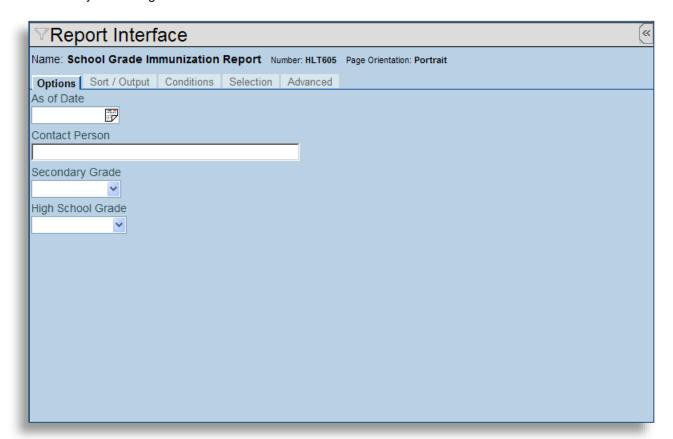
Edupoint School District



#### **HLT605 – School Grade Immunization Data Report**

PAD Location: Synergy SIS>Health>Reports>Summary

The HLT605 report displays immunization dosage information and valid exemptions on file and compares that total against number of students enrolled. The two totals should match once all of the dosage and exemption calculations have been accounted for. The report gives a detailed summary of the action required if a student requires additional dosages. The school grade immunization data report is designed to be used at secondary and/or high schools.



#### **Report Options:**

As of Date: Date of report.

Contact Person: Filter report output to include just the contact person with the specified name.

Secondary Grade: Filter report output to include just the selected grade or grade range. High School Grade: Filter report output to include just the selected grade or grade range.



Year: 2010-2011 Report: HLT605



## Hope High School School Grade Immunization Report

As of: 04/22/2011

School Name Hope High Sc	hool				nool Type Public	Э	Address 123 Main St
Contact Person		District Name Edupoir	ent School	District		District No. <b>123456000</b>	City, State Zip Phoenix, AZ 85694
Phone <b>949-555-1212</b>	Fax 949-555-1213	School Gra <b>09, 10,</b>					County 19
			Grad	es			Action Required
			09	10			Action Required
1. How many stud	2	1044					
How many students have an immunization record or a valid exemption on file?			0	1023	Requir	e proof of immu	unization or an exemption for school entry.
3. DTaP/DTP/DT/T	d						
How many stud	lents have 3 or more	doses?	0	1001	Require birthda		if student's last dose was before the 4th
How many students have less than 3 doses?			2	43	Require students to obtain first 2 doses spaced 1 month apart, at the 3rd dose 6 months after the 2nd dose.		
TOTAL(must e	qual number enroll	ed. see #1)	2	1044			
4. How many stude booster?	lents have a Tdap o	r Td	0	947	Requir	e if 10+ years h	nave passed since last dose of DTaP/DT/Td
5. Polio							
How many stud	lents have 4 doses?		0	937			
How many stud	lents have 3 doses?		0	75	Requir	e 1 more dose	if last dose was prior to 4th birthday.
How many stud	lents have fewer thar	3 doses?	2	32	Requir	e 1 more dose	after 1 month since the last dose.
TOTAL(must e	qual number enroll	ed. see #1)	2	1044			
6. MMR							
How many stud	lents have 2 doses?		0	1003	Requir	e 1 more dose	if MMR #1 was given before the 1st birthday.
How many stud	lents have 1 dose?		0	11	Require MMR #2 when 1 month has passed since MMR		
How many stud	lents have 0 doses?		2	30	Requir	e students with	no MMR to obtain MMR #1.

TOTAL(must equal number enrolled. see #1)	2	1044	
How many students have 0 doses?	2	30	Require students with no MMR to obtain MMI
,	_		

7	. Hepatitis B			
	How many students have completed the Hep B series?	0	958	
	How many students have 2 doses?	0	25	Require Hep B #3 when 5 months have passed since Hep B #2.
	How many students have less than 2 doses?	2	61	Require Hep B #1 for school entry. Require Hep B #2 when 1 month has passed since Hep B #1.
	TOTAL (must equal number enrolled, see #1)	2	1044	

TOTAL(must equal number enrolled. see #1)	2	1044	
8. Varicella			
How many students have 1 dose?	0	23	Varicella vaccine at 13+ years requires 2 doses, 1 month apart
How many students have a history of Chicken Pox?	0	0	Varicella vaccine not required if child has had chicken pox.
How many students have no history of chicken pox and no varicella vaccine doses?	2	1021	Require varicella vaccination immediately.
0 E			

	pox and no varicella vaccine doses?	2	1021	Require varicella vaccination immediately.
9	). Exemptions			
	How many have a personal belief exemption?	0	44	Require a signed exemption form.
	How many have a medical exemption?	0	20	Require doctor's signature and statement of the medical condition.
	How many have laboratory evidence of immunity?	0	0	Require a copy of the lab results and doctor's signed statement.

Printed by Admin User at 04/22/2011 1:42 PM

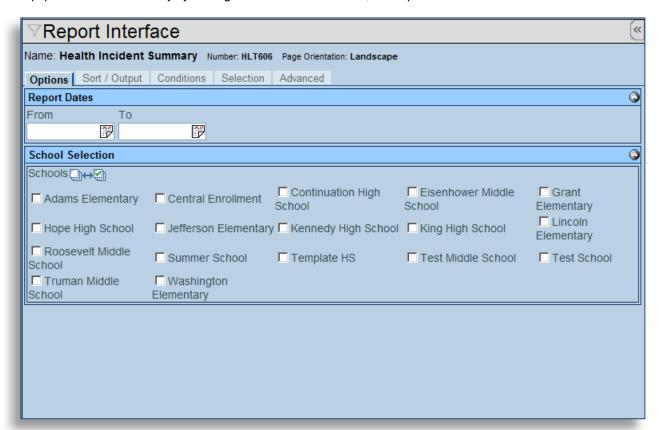
Edupoint School District



#### **HLT606 - Health Incident Summary**

PAD Location: Synergy SIS>Health>Reports>Summary

The HLT606 report shows cumulative totals of accidents reported within a single school and/or multiple schools. The report shows totals broken down by gender, time, age, location, injury sustained, activity and equipment that caused injury. Along with a cumulative total, the report also includes an ADA total.



#### **Report Options:**

Report Dates From/To: Includes health incidents that fall within the date range indicated.

School Selection: Filter report by school.

This report has a Mandatory Sort Properties of Summary Type in Ascending order, Summary code Description in Ascending order, School Name in Ascending order, and New Page in Ascending order.



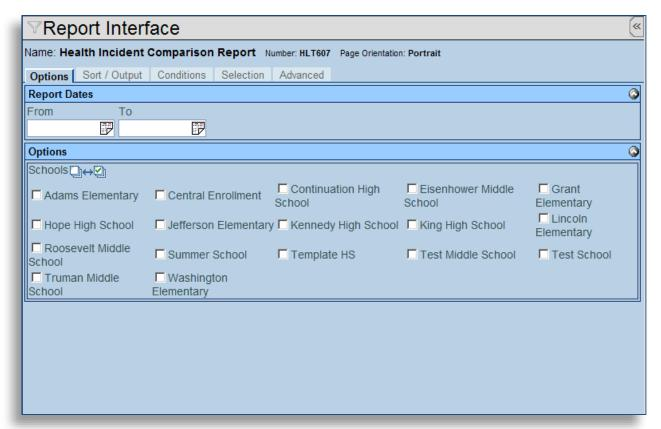
Edupoint  School Dibition			Hope High School Health Incident Summary 08/30/2010 - 06/03/2011	Year: 2010-2011 Report: HLT606
Summary Totals				
Description	Total	HOP		
Total Accident Reports	3	3		
Accidents by Gender				
Description	Total	HOP		
Female	1	1		
Male	2	2		
Accidents by Time				
Description	Total	HOP		
0:00 - 0:59	0	0		
1:00 - 1:59	0	0		
2:00 - 2:59	0	0		
3:00 - 3:59	0	0		
4:00 - 4:59	0	0		
5:00 - 5:59	0	0		
6:00 - 6:59	0	0		
7:00 - 7:59	0	0		
8:00 - 8:59	0	0		
9:00 - 9:59	0	0		
10:00 - 10:59	0	0		
11:00 - 11:59	0	0		
12:00 - 12:59	0	0		
13:00 - 13:59	0	0		
14:00 - 14:59	0	0		
15:00 - 15:59	0	0		
16:00 - 16:59	0	0		
17:00 - 17:59	0	0		
18:00 - 18:59	0	0		
19:00 - 19:59	0	0		
20:00 - 20:59	0	0		



### **HLT607 – Health Incident Comparison Report**

PAD Location: Synergy SIS>Health>Reports>Summary

The HLT607 report shows cumulative totals of incidents reported within a single school and/or multiple schools and compares the totals using a bar graph. The school with the highest health incidents reported has the number total highlighted. A school district may use this report to see which school within their district has the highest number of health incidents reported in a specific date range.

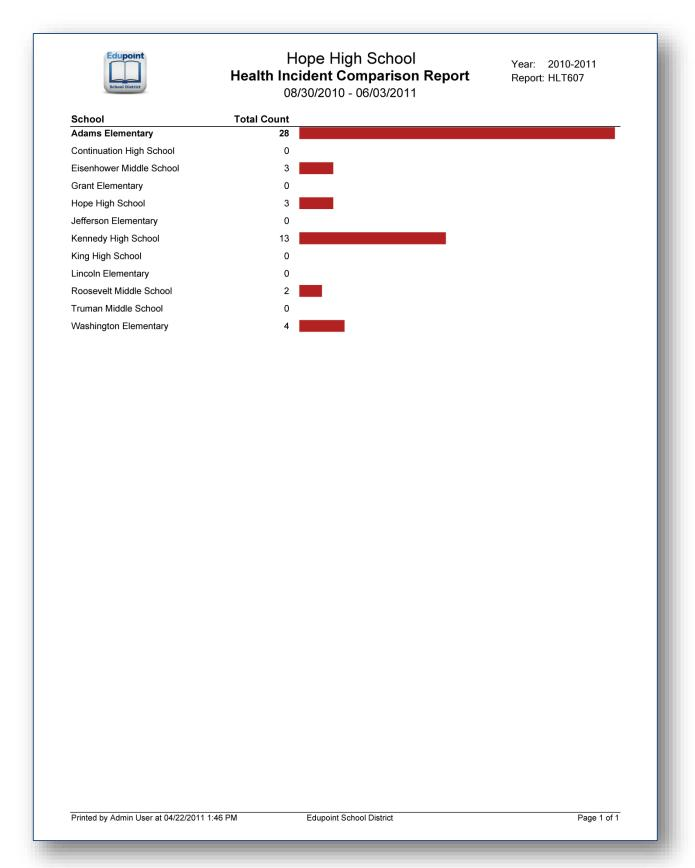


### **Report Options:**

Report Dates From/To: Includes health incidents that fall within the date range indicated.

Schools: Filter report by school.





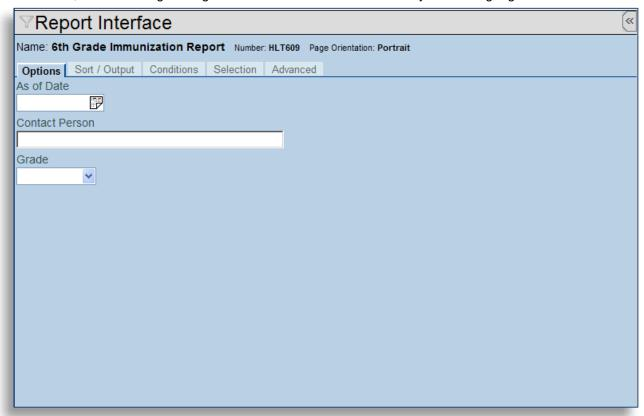


### **HLT609 – 6th Grade Immunization Report**

PAD Location: Synergy SIS>Health>Reports>Summary

The HLT609 6<sup>th</sup> Grade Immunization Report displays immunization dosage information and valid exemptions on file and compares that total against number of students enrolled. The two totals should match once all of the dosage and exemption calculations have been accounted for. The report gives a detailed summary of the action required if a student requires additional dosages. The 6<sup>th</sup> Grade Immunization Report is designed to be used at elementary schools.

In addition, a detailed log file is generated that lists students who may be missing a given Immunization.



### **Report Options:**

As of Date: Date of report.

Contact Person: The contact person whose name should appear on the report.

Elementary Grade: Filter report output to include just the selected grade.





Printed by Admin User at 04/22/2011 1:47 PM

### Roosevelt Middle School 6th Grade Immunization Report As of: 04/22/2011

Year: 2010-2011 Report: HLT609

School Name Roosevelt Middle School			chool Typ <b>Public</b>	е	Address 1 Grape	St
Contact Person	District Name Edupoint Scho			District No. <b>123456000</b>	City, State Z	
Principal Name	Phone	Fax		Included Grades 06		• • • • • • • • • • • • • • • • • • • •
Sixth Grade Only		#		Ad	ction Requ	iired
How many students are enrolled?		0				
2. How many students have an immuni valid exemption on file?	zation record or a	0	Require	proof of immuniz	ation or an ex	emption for school entry.
3. DTaP/DTP/DT/Td						
How many students have at least 4 all given after 1 year of age?		0	only 3 o	doses with all give	n after 1 year	-
How many students have not receive or 3 doses given after 1 year of age?	?	0	Does n is requi		nts. An additi	onal tetanus/diphtheria dose
TOTAL (must equal number enrol	led. see #1)	0				
4. Tdap						
How many students have received 1	dose of Tdap?	0	Meets t	he requirements.		
How many students have not receive		0				
TOTAL (must equal number enrolle		0				
Tdap supplemental #1: How many stude		0				
#2: How many received a DTaP/DTP/Td i	n the last 5 years?	0				
5. Meningococcal (MV or MCV)						
How many students have 1 dose of	MV or MCV?	0	Meets t	he requirements.		
How many students do not have 1 d	ose of MV or MCV?	0	MV/MC	V is required for s	tudents 11 ye	ars or older.
TOTAL (must equal number enrol	led. see #1)	0				
6. Polio						
How many students have either 4 do doses with dose #3 given at age 4 o	r older?	0	Meets t	he requirements.		
How many students have not recieve at least 3 doses with dose #3 given at		0	Does n	ot meet the require	ements.	
TOTAL (must equal number enrol	ed. see #1)	0				
7. MMR						
How many students have 2 doses?		0	Meets	equirements if bot	h doses were	given after 12 months of a
How many students have less than 2	2 doses?	0	Require	es MMR #2 when	4 weeks have	passed since MMR #1.
TOTAL (must equal number enrol	led. see #1)	0				
8. Hepatitis B						
How many students have completed series with at least 3 doses?	the Hepatitis B	0	Meets t	he requirements.		
How many students have document they completed the special 2-dose a B series, given to individuals 11-15 y	dolescent Hepatitis	0	Meets t	he requirements.		
How many have not completed the I	lepatitis B series?	0				
TOTAL (must equal number enrol	led. see #1)	0				
9. Varicella (chicken pox)						
How many have received 2 doses of	Varicella vaccine?	0				
How many have received one dose OR have history of chicken pox dise		0	Meets t	he requirements.		
How many have no Varicella history	and no doses?	0	Does n	ot meet requireme	nts. Varicella	vaccination is required.
TOTAL (must equal number enrol	led. see #1)	0				
10. Exemptions		# of Pe	rmanen	t Exemptions	# of Te	emporary Exemption
How many have a personal beliefs	exemption?	,, 5116		0	,, 0, 10	
How many have a medical exempti				0		0
How many have laboratory evidence				0		0

Edupoint School District

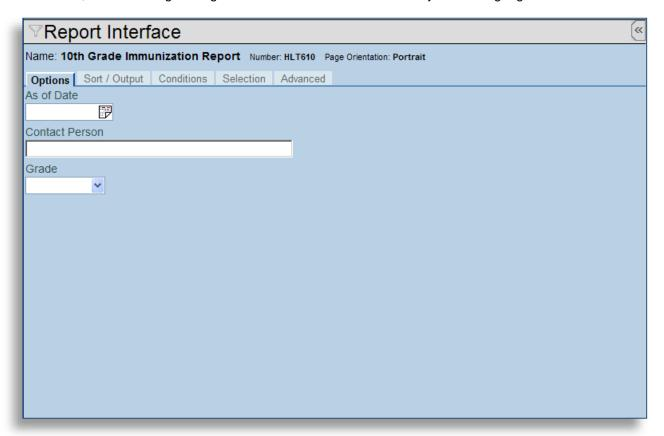


### **HLT610 – 10th Grade Immunization Report**

PAD Location: Synergy SIS>Health>Reports>Summary

The HLT610 10<sup>th</sup> Grade Immunization Report displays immunization dosage information and valid exemptions on file and compares that total against number of students enrolled. The two totals should match once all of the dosage and exemption calculations have been accounted for. The report gives a detailed summary of the action required if a student requires additional dosages. The 10<sup>th</sup> Grade Immunization Data report is designed to be used at secondary schools.

In addition, a detailed log file is generated that lists students who may be missing a given Immunization.



### **Report Options:**

As of Date: Date of report.

Contact Person: The contact person whose name should appear on the report.

Elementary Grade: Filter report output to include just the selected grade or grade range.



Year: 2010-2011 Report: HLT610



Printed by Admin User at 05/17/2011 1:09 PM

## Hope High School 10th Grade Immunization Report

As of: 05/17/2011

School Name Hope High School			hool Typ Public	pe	Add	ress 3 Main St
Contact Person  Jason Dingle	District Name <b>Edupoint Scho</b>			District No. 123456000	City	, State Zip noenix, AZ 85694
Principal Name Tom McGrew	Phone 949-555-1212	Fax <b>949-555</b> -	1213	Included Grades		County 19
Tenth Gra	de Only	#		Ad	ctior	n Required
1. How many students are er	rolled?	1046				
How many students have a valid exemption on file?	an immunization record or	1025	Requir	e proof of immuniz	ation	or an exemption for school entry.
3. Tdap						
How many students have	· · · · · · · · · · · · · · · · · · ·	0	Meets	the requirements. (	Inclu	ding DTaP boosters within 10 years
	not received 1 dose of Tdap?	1046				
TOTAL (must equal num	ber enrolled. see #1)	1046				
Tdap supplemental question: a DTaP, DTP, or Td dose withi		0	(Exclud	ding students with a	at leas	st 1 dose of Tdap)
4. Meningococcal (MV o	r MCV)					
How many students have	•	0	Recom	mended but not re	quire	d for 10th grade students this year.
·	have 1 dose of MV or MCV?	1046				
TOTAL (must equal num		1046				
5. MMR						
How many students have	2 doses?	1005	Meets	requirements if hot	h dos	ses were given after 1 year of age.
How many students have		41				s have passed since MMR #1.
TOTAL (must equal num		1046	7.104			o navo passou sinos inimicin i
6. Hepatitis B						
How many students have series with at least 3 dose		960	Meets	the requirements.		
	documentation stating that il 2-dose adolescent Hepatitis als 11-15 years of age?	0	Meets	the requirements.		
How many students have series?	not completed the Hepatitis B	86				
TOTAL (must equal num	ber enrolled. see #1)	1046				
7. Varicella (chicken pox	:)					
How many students have vaccine? (Include those vidisease in addition to the includents of the includen		3	Meets	the requirements.		
	received one dose of Varicella of chicken pox disease, OR I history of disease?	20	Meets	the requirements.		
How many students have no Varicella vaccine doses	no history of chicken pox and s?	1023	Does r	not meet requireme	nts. \	Varicella vaccination is required.
TOTAL (must equal num	ber enrolled. see #1)	1046				
8. Exemptions		# of Pei	manei	nt Exemptions	. ;	# of Temporary Exemption
How many have a personal (Indicate if exemption is lim				44		0
How many have a medica (Indicate if exemption is lim	I exemption?			20		0
How many have laborator				0		0

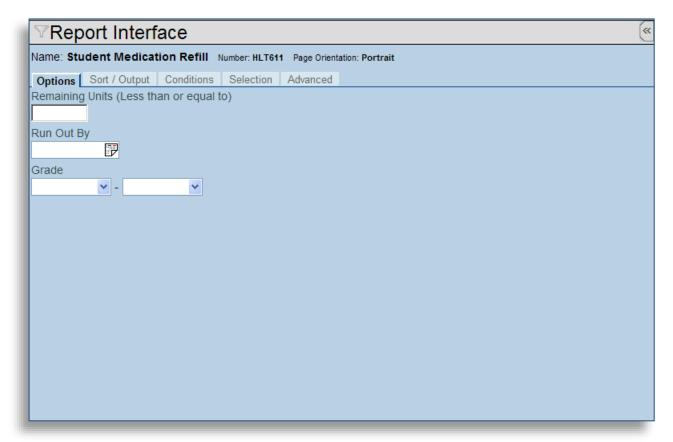
Edupoint School District



### **HLT611 – Student Medication Refill**

PAD Location: Synergy SIS>Health>Reports>Summary

The HLT611 report prints data pertaining to the Date for last dosage for a student's medication.



### **Report Options:**

Remaining Units (Less than or equal to): Filter report output for remaining units specified.

Run Out By: Filter report for the date specified.

Grade: Filter report output by a grade or grade range.





## Hope High School Student Medication Refill

Remaining Dosages: All

Year: 2010-2011 Report: HLT611

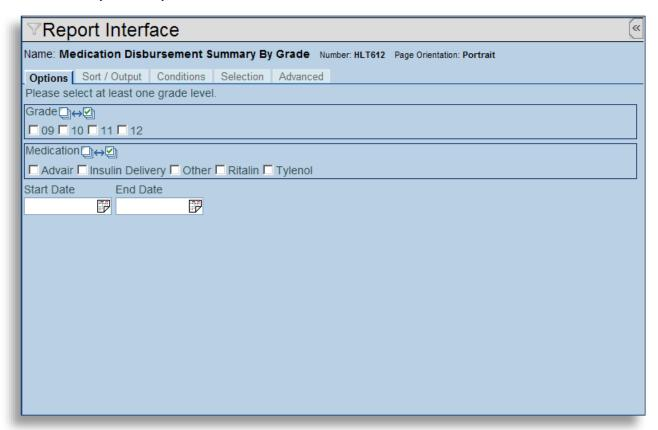
Student Name	Perm ID	Grade	Date for Last Dosage
Abbott, Billy C.	905483	12	07/08/2011



### **HLT612 – Medication Disbursement Summary By Grade**

PAD Location: Synergy SIS>Health>Reports>Summary

The HLT612 report prints data pertaining to the disbursement of medications to students. The data is automatically filtered by Grade.




### **Report Options:**

Grade: Filters report output by a grade(s) selected.

Medication: Filters report output by medication(s) selected.

Start/End Date: Includes medication disbursement information that falls within the date range indicated.



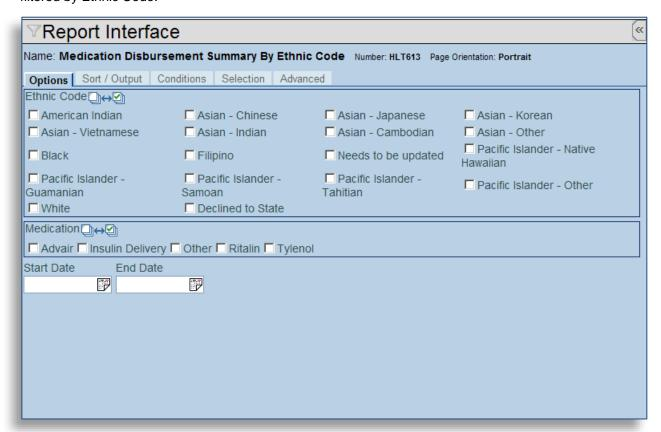




### **HLT613 – Medication Disbursement Summary By Ethnic Code**

PAD Location: Synergy SIS>Health>Reports>Summary

The HLT613 prints data pertaining to the disbursement of medications to students. The data is automatically filtered by Ethnic Code.



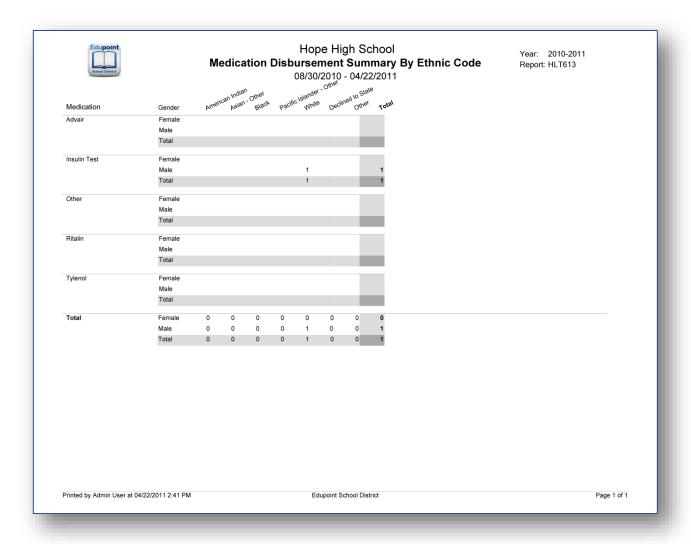
### **Report Options:**

Ethnic Code: Filters report output by ethnic code(s) selected.

Medication: Filters report output by medication(s) selected.

Start/End Date: Includes medication disbursement information that falls within the date range indicated.



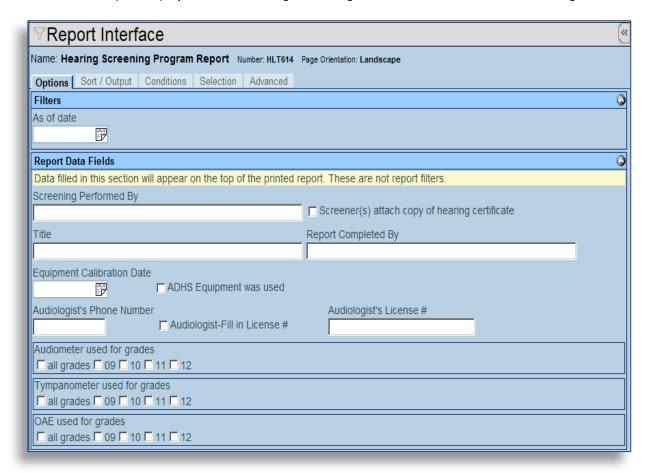




### **HLT614 – Hearing Screening Program Report**

PAD Location: Synergy SIS>Health>Reports>Summary

The HLT614 report displays data for Hearing Screening. It can be filtered based on screening status.



### **Report Options:**

As of date: Date of report.

Screening Performed By: Enter name of screener.

Screener(s) attach copy of hearing certificate: Marks coordinating box on report output.

Report Completed By: Enter value for report completion.

Title: Enter screener title to display on report.

Equipment Calibration Date: Date Equipment was calibrated.

ADHS Equipment was used: Marks coordinating box on report output.

Audiologist's Phone Number: Enter number to display on report.

Audiologist-Fill in License #: Marks coordinating box on report output.

Audiologist's License #: Marks coordinating box on report output.

Audiometer used for grades: Marks the coordinating check box on the report output.

Tympanometer used for grades: Marks the coordinating check box on the report output.

OAE used for grades: Marks the coordinating check box on the report output.

Tympanometer used for grades: Marks the coordinating check box on the report output.

OAE used for grades: Marks the coordinating check box on the report output.



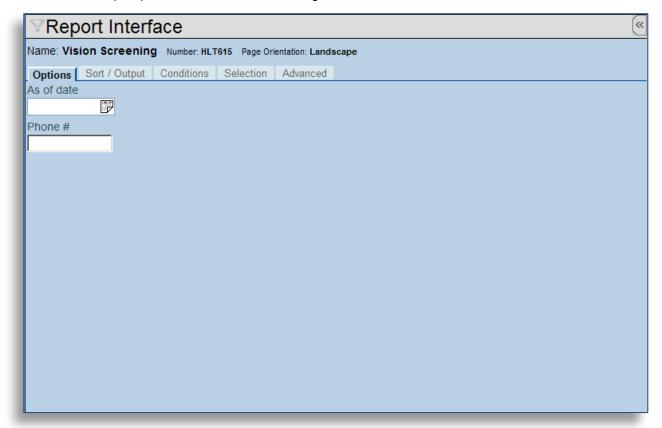
Name of Sc Hope High S							Dist Ed	rict: upoint School (	District	Phone	·#:
School Add 123 Main St	ress:				C	ity: Phoenix			Zip Code: 85694	Fax #:	
Screening F	Performed	l By:			3			Hearing Screen			I Year: 2010-2011
Report Con	npleted by	<b>/</b> :			'	TITLE:				DATE 04/22	: 2/2011
Equipment C	alibration I	Date:	<u>o</u>	R Check he	re if ADHS E	quipment wa	used 🗍		Public Pr	ivateCharte	
Type of Eq	•	(check all that	apply; write in		•						
Audiometer	used for gr	ades:		∏Tympa	nometer used	d for grades: _			OAE used for	r grades:	
SCHOOL GRADES	Number of students enrolled	Number of students not screened (RS-13-102C)	Number of students who received first screening	Number of sludents that did not pass first screening	Number of students that received second screening	Number of students that did not pass second screening	Number of students evaluated by medical provider	Number of students evaluated by audiologist	Number identified deaf or hard of hearing this year	Number identified deaf or hard of hearing in previous year(s)	COMMENTS
Preschool .											
Kindergarten											
First											
Second											
Sixth											
Ninth .	2	. 2									
Special Ed.	1	-	1								
Other	2736	2736									
Report Complet	ion Guideline	es:									
■ Submit o	one report for ial Education	copies of train rm for each sch a students must	ool (includes s be screened a	tudents enrolle	d throughout t ncludes stude						



### **HLT615 – Vision Screening**

PAD Location: Synergy SIS>Health>Reports>Summary

The HLT615 report prints a blank vision screening document.



### **Report Options:**

As of date: Date of report.

Phone #: Filter report output to include only phone number inputted.



### **Vision Screening**

School Ho	oe High School		Phone #			School Ye	ar 2010-11		
	Distance	Acuity	Near	Acuity	Ocular	Alignment	Color De	ficiency	Outcomes
Grades	Students Screened	Students referred for evaluation	Students that received care from eye care professional						
Pre K									
K	•								
1				•					
2									
3									
4	•								
5									
6									
7									
8	•								
9									
10									
11									
12									
Spec. Ed.									
Others									
Totals									

skb/vision screening.xls 3/2007

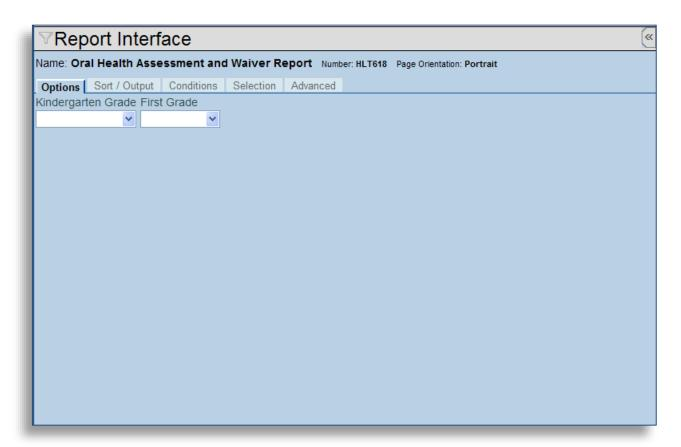


### **HLT618 – Oral Health Assessment and Waiver Report**

PAD Location: Synergy SIS>Health>Reports>Summary

The HLT618 Report prints a dental assessment and waiver summary of all kindergarten and first grade students, who are new to the public school setting. The information is gathered from the Health screen Dental tab.

The user must select the grade value that designates the Kindergarten grade and First Grade value for the report. Both fields are required to be populated for this report.



### **Report Options:**

Kindergarten Grade: Select Kindergarten grade to be used for report output.

First Grade: Select First Grade to be used for report output.





## Adams Elementary Oral Health Assessment and Waiver Report

Year: 2010-2011 Report: HLT618

School Name	New First Grade Students*	Kindergarten		Assessments Completed (2)		Lack Of Access (4)	Parental Consent (5)	Untreated Decay (6)	Form Not Returned (7)	No Dental Record
Adams Elementary	0	96	96	0	0	0	0	0	96	96
Column Totals	0	96	96	0	0	0	0	0	96	96

- (1) The total number of pupils in the district, by school, who are subject to the oral health assessment requirement.
- (2) The total number of pupils who presented proof of assessment.
- (3) The total number of pupils who could not complete an assessment due to financial burden.
- (4) The total number of pupils who could not complete an assessment due to lack of access to a licensed dentist or other licensed or registered dental health professional.
- (5) The total number of pupils who could not complete an assessment because their parents or legal guardians did not consent to their child receiving the assessment.
- (6) The total number of pupils who are assessed and found to have untreated decay.
- (7) The total number of pupils who did not return either the assessment form or the waiver request to the school.
- \* New First Grade Students First grade students who did not attend public school kindergarten

Printed by Admin User at 06/08/2011 10:22 AM

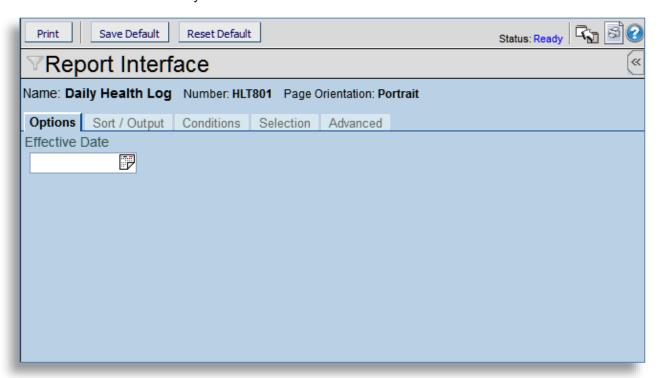
Edupoint School District



### **HLT801 – Daily Health Log**

PAD Location: Synergy SIS>Health>Reports>List

The HLT801 is a detailed report that prints visits to the school nurse by individuals other than students on a specific date. School personnel, visitors or bus drivers may be included on this report which displays any type of medical need for which they saw the nurse.



### **Report Options:**

Effective Date: Date of report.





# Hope High School

	and Busher	Daily	Health 5/02/2011	Log	1	Year: 20 Report: HI	10-2011 _T801
Time In/ Time Out	Name	Perm ID	Home	room	Grade	Health Code	
8:15 AM	Abbott, Billy C.	905483	230		12	Nursing Assessment/	Treatment/Illness
8:45 AM	Taken By:	S	taff:	Vesta	, Cindy		Clinical Code
	Time Taken:	v	Vhere Taken:				001.00
	Subjective Objective:						301.00
	Student complained of stomach pains.						
	Assessment Plan:						
	Provided place for student to lay down	; after 20 mi	nutes, studer	t felt be	tter and r	returned to class.	
2:15 PM 2:30 PM	Adams, Stephen J. Taken By:	901622 s	itaff:	Harke	10 r, Garth	Asthma	Clinical Code
	Time Taken:	v	Vhere Taken:				Clinical Code
	Subjective Objective:						
	Student was wheezing.						
	Assessment Plan:						

Nurse Signature Health Assistant Signature

Printed by Admin User at 05/02/2011 2:29 PM

Edupoint School District







## **Locker Module**

This section provides Locker module sample reports. The sample reports shown on the following pages include:

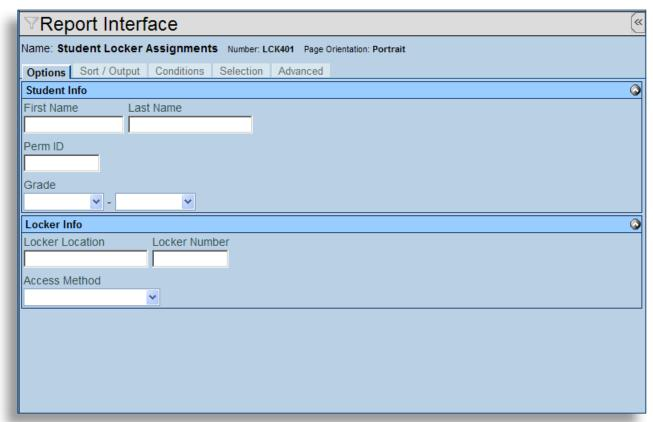
REPORT ID	DESCRIPTION
LCK401	Student Locker Assignments
LCK402	Students With No Lockers
LCK403	Unassigned Lockers
LCK404	Locker Student Assignments
LCK405	Locker Master List



### LCK401 - Student Locker Assignments

PAD Location: Synergy SIS>Locker>Reports>List

The LCK401 report shows student locker information on a student-by-student basis.



### **Report Options:**

First Name: Filter report output to include just the students with the specified first name. Last Name: Filter report output to include just the students with the specified last name.

Perm ID: Filter report output to find a student by their permanent ID number.

Grade: Filter report output to include just the selected grade or grade range.

Locker Location: Filter report output to include only a specific locker location.

Locker Number: Filter report output to find a specific locker by the locker number.

Access Method: Filter report output to include only a specific locker access method.





# Hope High School Student Locker Assignments

Year: 2010-2011 Report: LCK401

Locker Assignment

Student Name: Abbott, Billy (	<b>)</b> .	Perm ID: <b>905483</b>		Grade:	Name <b>Trac</b>
Locker Number:	Location: West hall		Vertical <b>Top</b>		
Combination: 5L-20R-31L					

Printed by Admin User at 04/22/2011 12:53 PM

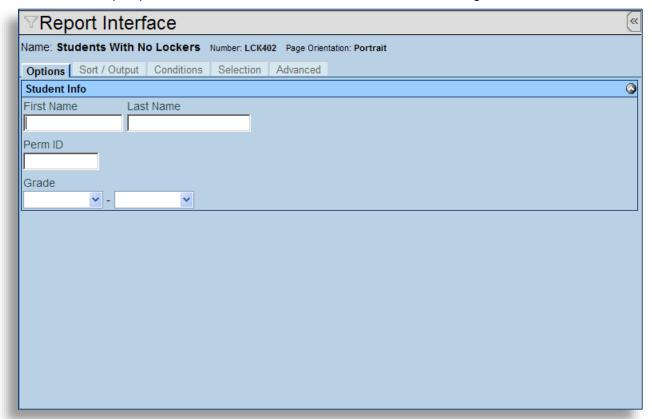
Edupoint School District



### LCK402 - Students With No Lockers

PAD Location: Synergy SIS>Locker>Reports>List

The LCK402 report produces a list of students who do not have a locker assignment.



### **Report Options:**

First Name: Filter report output to include just the students with the specified first name.

Last Name: Filter report output to include just the students with the specified last name.

Perm ID: Filter report output to find a student by their permanent ID number.

Grade: Filter report output to include just the selected grade or grade range.





## Hope High School Students With No Lockers

Year: 2010-2011 Report: LCK402

Student Name	Perm ID	Grade	Gender	
(Abernethy, Anne E.)	902870	10	Female	
Acevedo, Andrew	886630	11	Male	
(Acevedo, Ashley)	901830	10	Female	
Ackley, Brian R.	913948	12	Male	
Acosta, Eugene A.	873921	12	Male	
Acosta, John A.	150265	11	Male	
Acunia, Kenneth O.	110412	10	Male	
Adair, Alan W.	871626	11	Male	
Adair, Diane N.	903912	10	Female	
Adair, Timothy S.	888621	11	Male	
(Adams, Albert L.)	889844	11	Male	
Adams, Howard T.	873985	12	Male	
Adams, Larry A.	889314	11	Male	
Adams, Martin C.	887623	11	Male	
(Adams, Sean B.)	877340	12	Male	
Adams, Stephen J.	901622	10	Male	
Adamski, Alan M.	872035	10	Male	
Addington, Paula M.	871686	12	Female	
Aelvoet, Jesse J.	944233	12	Male	
Aguado, Bobby J.	943822	10	Male	
Aguado, Karen C.	135319	12	Female	
Aguilar, Carolyn C.	902692	10	Female	
(Aguilar, Kathleen G.)	132888	10	Female	
Aguilar, Roger F.	991071	12	Male	
Aguilar, Stephen A.	108367	11	Male	
Aguirre, Jason K.	952357	12	Male	
Aguirre, Mary R.	952375	11	Female	
Ahlstrom, Jack M.	888112	11	Male	
Ahlstrom, Linda K.	120451	10	Female	
Aitchison, Alice E.	871731	12	Female	
Aitchison, Karen L.	902998	10	Female	
Akagawa, Adam H.	165923	11	Male	
Ake, Joshua J.	889794	11	Male	
Akin, Andrea E.	902875	10	Female	
(Akpan, Tina N.)	165110	10	Female	
Alarcon, Frank	886651	10	Male	
Alcazar, Eugene	141666	10	Male	
Alcazar, Eugene A.	141517	10	Male	
(Alcorn, Donald A.)	929994	11	Male	
Alder, Brenda I.	967569	10	Female	
Alder, Lawrence S.	910024	12	Male	
Alder, Sarah C.	968416	12	Female	
Aldrich, Steve K.	873815	12	Male	
Alexander, Fred D.	975140	12	Male	
,	975140 975141	12	Male	
Alexander, George M. Alexander, Joseph J.	901626	10	Male	
(Alexander, Victor I.)	169473	11	Male	
Alger, Nicole C.	874433	12	Female	
Alger, Phyllis A.	149884	10	Female	

Printed by Admin User at 04/22/2011 12:54 PM

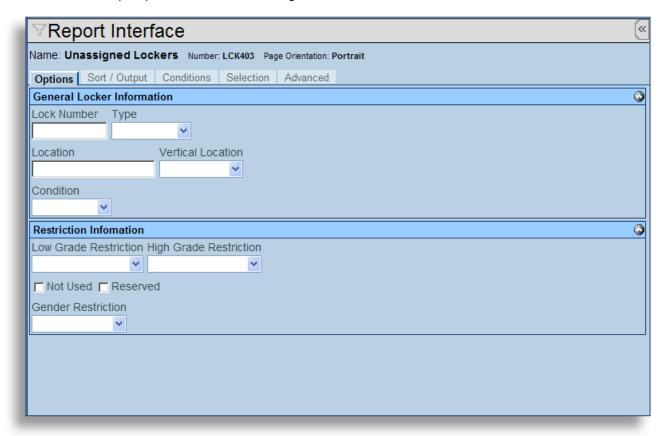
Edupoint School District



### LCK403 - Unassigned Lockers

PAD Location: Synergy SIS>Locker>Reports>List

The LCK403 report produces a list of unassigned lockers.



### **Report Options:**

Lock Number: Filter report output to show a particular locker by lock number.

Type: Filter report output to show only lockers of a particular type.

Location: Filter report output to show only lockers of a particular location.

Vertical Location: Filter report output to show only lockers of a particular vertical location.

Condition: Filter report output to show only lockers of a particular condition.

Low Grade Restriction: Filter report output to show lockers with a low grade restriction.

High Grade Restriction: Filter report output to show lockers with a high grade restriction.

Not Used: Filter report output to show lockers that are not used.

Reserved: Filter report output to show lockers that are reserved.

Gender Restriction: Filter report output to show lockers with a gender restriction.





# Hope High School Unassigned Lockers

Year: 2010-2011 Report: LCK403

Locker Number:		Locker Type:	
101		Book	
ocation:		Vertical Location:	Condition:
Students Per Locker:	Gender Restriction:	Low Grade Restriction:	High Grade Restriction
Reserved: No		Not Used:	
Locker Information			
ocker Number:		Locker Type: <b>Book</b>	
_ocation:		Vertical Location:	Condition:
Students Per Locker:	Gender Restriction:	Low Grade Restriction:	High Grade Restriction
Reserved: No Locker Information		Not Used: No	
No Locker Information		No	
Locker Information Locker Number:		No  Locker Type: Book	
Locker Information Locker Number:		No  Locker Type:	Condition:
No Locker Information Locker Number: 104 Location:	Gender Restriction:	No  Locker Type: Book	Condition: High Grade Restriction
No  Locker Information Locker Number:	Gender Restriction:	Locker Type: Book Vertical Location:	
No Locker Information Locker Number: 104 Location: Students Per Locker: Reserved: No	Gender Restriction:	Locker Type: Book Vertical Location:  Low Grade Restriction:  Not Used:	
No Locker Information Locker Number: 104 Location: Students Per Locker: Reserved: No Locker Information	Gender Restriction:	Locker Type: Book Vertical Location:  Low Grade Restriction:  Not Used: No	
Locker Information Locker Number: 104 Location: Students Per Locker: No Locker Information Locker Number: 1055	Gender Restriction:	Locker Type: Book Vertical Location:  Low Grade Restriction:  Not Used: No  Locker Type: Book	High Grade Restriction
Locker Information Locker Number: 104 Location: Students Per Locker: No Locker Information Locker Number: 1055	Gender Restriction:	Locker Type: Book Vertical Location: Low Grade Restriction: Not Used: No	
No  Locker Information Locker Number: 104 Location: Students Per Locker: Reserved: No  Locker Information Locker Number:	Gender Restriction:  Gender Restriction:	Locker Type: Book Vertical Location:  Low Grade Restriction:  Not Used: No  Locker Type: Book	High Grade Restriction

Printed by Admin User at 04/22/2011 12:55 PM

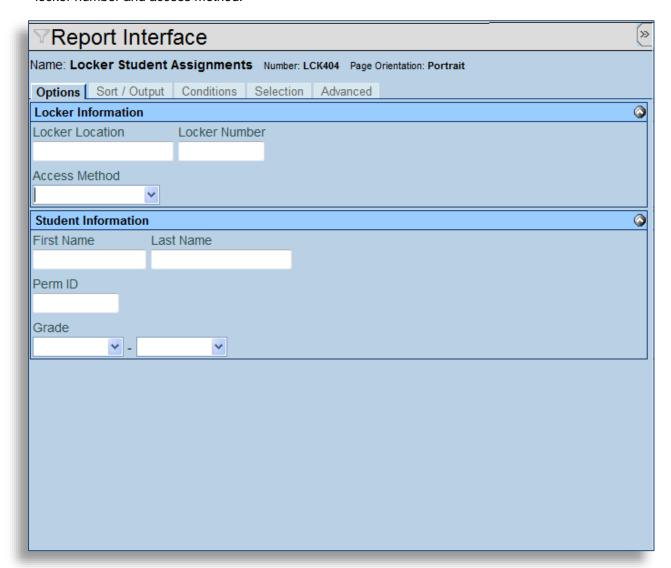
Edupoint School District



### LCK404 - Locker Student Assignments

PAD Location: Synergy SIS>Locker>Reports>List

The LCK404 report produces a list of a single or group of students locker information including location, locker number and access method.



### **Report Options:**

Locker Location: Filter report output to show the locker location (i.e., top or bottom).

Locker Number: Filter report output to show the locker number associated with the student.

Access Method: Filter report output to show a combination or lock number.

Student Information: Filter report output to show students by various demographic details or by a grade or grade range.





### Hope High School Locker Student Assignments

Year: 2011-2012 Report: LCK404

Locker Location: West hall

Locker Number	Student Name	Perm ID	Grade	Vertical Location	Combination 1
101	Ackley, Brian R.	913948	12	Bottom	10L-96R-03L
100	Cabrera, Daniel C.	115459	10	Тор	5L-20R-31L
100	Abbott, Billy C.	905483	12	Тор	5L-20R-31L

Printed by Admin User at 06/06/2012 8:51 AM

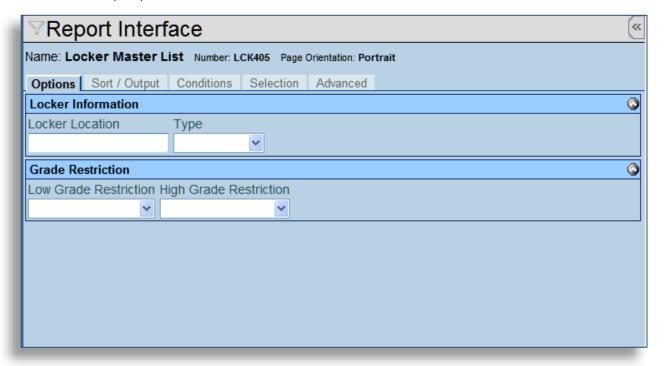
Edupoint School District



### LCK405 - Locker Master List

PAD Location: Synergy SIS>Locker>Reports>List

The LCK405 report produces a master list of student lockers.



### **Report Options:**

Locker Location: Filter report output to show only lockers of a particular location.

Type: Filter report output to show only lockers of a particular type.

Grade Restriction: : Filter report output to show lockers by a grade or grade range.





### Hope High School Locker Master List

Year: 2011-2012 Report LCK405

Locker Number	Locker Type	Location	Vertical Location	Combination 1	Combination 2	Combination 3	Combination 4	Combination 5
100	Book	West hall	Тор	5L-20R-31L	91L15R-37L			
100	Book	West hall	Тор	5L-20R-31L	91L15R-37L			
101	Book	West hall	Bottom	10L-96R-03L				
102	Book	West Hall	Middle	19L-35R-7L				
104	Book	Ag Building	Тор	10L-5R-04L				
106	PE	Boys Locker Room	Middle	40L-10R-33L				
107	PE	Boys Locker Room	Тор	9L-15R-36L				
107	PE	Boys Locker Room	Тор	9L-15R-36L				
108	PE	Girls Locker Room	Middle	4L-5R-4L				
109	PE	Boys Locker Room	Bottom	12L-21R-75L				

Printed by Admin User at 06/04/2012 1:18 PM

Edupoint School District



### Mass Scheduling Module

This section provides Mass Scheduling module sample reports. The sample reports shown on the following pages include:

REPORT ID	DESCRIPTION
MSB432	MSB Validation Report
OSM201	Student Schedule Analysis
OSM401	Schedule Section List by Teacher
OSM402	Schedule Section List by Room
OSM403	Schedule Section List by Course
OSM404	Class Analysis by Period and Course
OSM405	Schedule Section List
OSM406	Schedule Open Periods
OSM407	Course Request Conflict Listing
OSM408	Class Analysis By Course and Section
OSM409	Student Course Request Verification Listing
OSM411	Class List
OSM414	Master Schedule by Department
OSM415	Master Schedule by Room
OSM416	Sections Needed by Requests
OSM417	Department Section List
OSM418	Room Section List
OSM470	Pre Schedule Edit List
OSM601	Course Request Totals
OSM602	Student Request Exception
OSM603	Open Periods by Grade and Period
OSM801	Course Request Conflict Matrix
STU205	Student Course Request Profile

## MASTER SCHEDULE BUILDER REPORTS WITHIN MASS SCHEDULING

ACCESSING MASTER SCHEDULE BUILDER REPORTS		
1.	Alternate Usage By Course Report	
2.	Alternate Usage By Grade Report	
3.	Alternate Usage By Student Report	
4.	Category Course Allocation Report	
5.	Category Room Allocation Report	
6.	Category Summary Report	
7.	Category Teacher Allocation Report	
8.	Class List Report	
9.	Conflict Students By Course Report	
10.	Conflict Students By Grade Report	
11.	Conflict Students By Name Report	
12.	Course Req Conflict Mtx Report	
13.	Course Room Allocation Report	
14.	Course Tally Report	



15.	Course-Teacher Allocation Report
16.	Error Report
17.	Free Rooms Report
18.	Free Students Report
19.	Free Teachers Report
20.	Master Schedule Analysis Report
21.	Master Schedule Build Seq Report
22.	Master Schedule Report
23.	Master Schedule Sections Report
24.	Master Schedule Summary Report
25.	Message Log Report
26.	Period-Load Stats Report
27.	Room Schedule Report
28.	Room Utilization Report
29.	Rules Report
30.	Sections Scheduled Time Analysis Report
31.	Sections Scheduled-Seq Report
32.	Student Properties Report
33.	Student Requests Summary Report
34.	Student Schedule Report
35.	Teacher Allocation Summary Report
36.	Teacher Schedule Report
37.	Teacher Utilization Report
38.	Teacher-Course Allocation Report
39.	Time Structure Stats Report

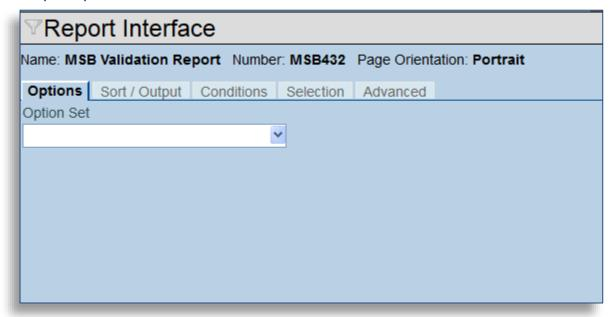


### MSB432 – MSB Validation Report

PAD Location: Synergy SIS>Mass Scheduling>Reports>MSB>List

MSB432 – MSB Validation Report runs a validation on various parts of the option set, including Subject Categories, Section Attributes, and Course Links.

### **Report Options:**



Option Set: Select option set for validation.

NOTE: This report can be run for option sets that have and have not been scheduled.





# Hope High School MSB Validation Report

Option Set: Run #1

Year: 2013-2014 Report: MSB432

Description

Course Link AS32->AS33

Error Builder rule 'Schedule Sections In Different Terms' is selected but course terms must overlap. Error Loader rule 'Schedule Students In Different Terms' is selected but course terms must overlap.

Warning Builder rule 'Schedule Sections With Same Teachers' is selected but the resolved teacher lists do not match exactly. Warning Loader rule 'Schedule Students With Same Teachers' is selected but the resolved teacher lists do not match exactly.

Course Link AS32->ST20

Error Builder rule 'Schedule Sections In Same Terms' is selected but the course term sets do not overlap. Please check time constraints. Warning

Builder rule 'Schedule Sections With Same Teachers' is selected but the resolved teacher lists do not match exactly.

Section ST20-01

Synergy generated sections in excess of calculated required sections (0) to ST20.

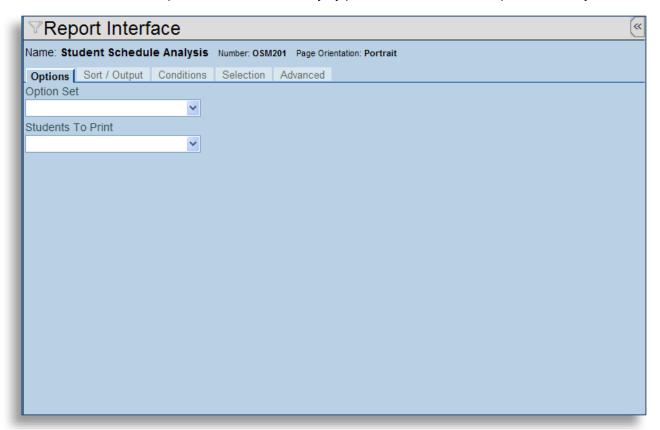
Printed by Admin User Edupoint School District Page 1 of 1



# **OSM201 - Student Schedule Analysis**

PAD Location: Synergy SIS>Mass Scheduling>Reports>Individual

The OSM201 report prints an analysis of each student's schedule from selected option sets. The report format shows scheduled periods, course availability by period for the student's requests, and any conflicts.



# **Report Options:**

Option Set: Filter report output to include just the specified option set.

Students to Print: Filter report output to include All Students, Conflict Free Only or Schedule Conflicts Only.





# Hope High School Student Schedule Analysis

Option Set: Run #1

Year: 2011-2012 Report: OSM201

-	SCHOOL SISTINCT			Option S	Set: F	Run #1		
Student:	Acosta, Billy	E.	Perm ID:	994134	Gr	ade: 10		Gender: Male
Course	e ID	Course Title		— Periods — 0123456789	Prd	Sect ID	chedule Term	d Mtg Days
1st Ser	mester							
SS34		Amer History I		0 AAAAAA	0	0073	S1	ABC
WL41		French I		1 A	1	0696	S1	ABC
EN52		Mythology		A <b>2</b> AAA	2	0229	S1	ABC
SC33		Earth Science		AA3AAA	3	0030	S1	ABC
MA30		Geometry		AAAA <b>4</b> A	4	0446	S1	ABC
EN33		Prin Eng I		AAAAA <b>5</b>	5	0523	S1	ABC
Student:	Acuna, Teres	a N.	Perm ID:	108086	Gr	ade: 09		Gender: Female
				— Periods —			chedule	
Cours	e ID	Course Title		0123456789	Prd	Sect ID	Term	Mtg Days
Not Sc	heduled							
1st Ser	mester							
PP00		Functional Math		1	1	0186	S1	ABC
EN40		Shakespeare		2	2	0218	S1	ABC
SC49		Biology		AAA3AAA	3	0070	S1	ABC
MA40		Algebra II		AAAA4AA	4	0441	S1	ABC
SS21		World Hist/g		A 5	5	0567	S1	ABC
Student:	Aguilar, Mich	elle	Perm ID:	921167	Gr	ade: 10		Gender: Female
Course	۰۱۵	Course Title		— Periods — 0123456789	Drd	Sect ID	chedule Term	
		Course Title		0123450769	Fiu	Sect ID	renn	Mtg Days
1st Ser EN33	mester	Drin Eng I		A1AAAA	1	0122	S1	ABC
		Prin Eng I						
WL41		French I		A2	2	0299	S1	ABC
SS34		Amer History I		AAA3AAA	3	0374	S1	ABC
MA30		Geometry		AAAA4A	4	0447	S1	ABC
EN52		Mythology		AAAA <b>5</b>	5	0519	S1	ABC
SC33		Earth Science		AAAAA6	6	0746	S1	ABC
Student:	Albarran, Jas	on S.	Perm ID:	110735	Gr	ade: 10		Gender: Male
Course	o ID	Course Title		— Periods —	Drd	Soct ID	chedule	Mtg Dave
Cours	e iD	Course Title		0123456789	Pra	Sect ID	ıerm	Mtg Days
4-4-0								
1st Ser	mester	Farmah I		4.0		0000		A.D.O.
WL41	mester	French I		1 A	1	0696	S1	ABC
WL41 EN33	mester	Prin Eng I		AA2AAA	2	0217	S1	ABC
WL41	mester							
WL41 EN33	mester	Prin Eng I		AA2AAA	2	0217	S1	ABC
WL41 EN33 MA30	mester	Prin Eng I Geometry		AA <b>2</b> AAA AAA <b>3</b> AA	2	0217 0346	S1 S1	ABC ABC

Printed by Admin User at 04/21/2011 12:53 PM

Edupoint School District

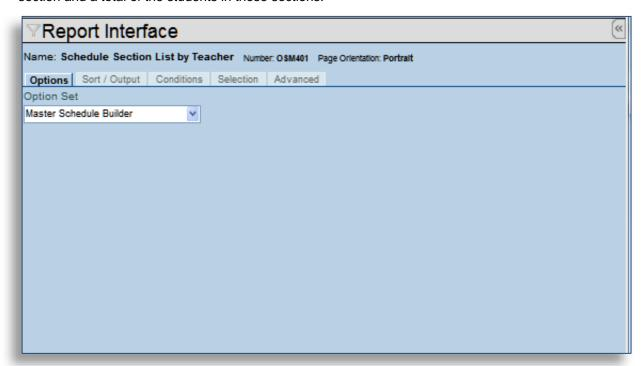
Page 1 of 25



# **OSM401 – Schedule Section List by Teacher**

PAD Location: Synergy SIS>Mass Scheduling>Reports>List

The OSM401 report prints a list of the scheduling sections for each teacher showing class loads for each section and a total of the students in those sections.



# **Report Options:**

Option Set: Filter report output to include just the specified option set.





# Hope High School Schedule Section List by Teacher Option Set: Run #1

Year: 2011-2012 Report: OSM401

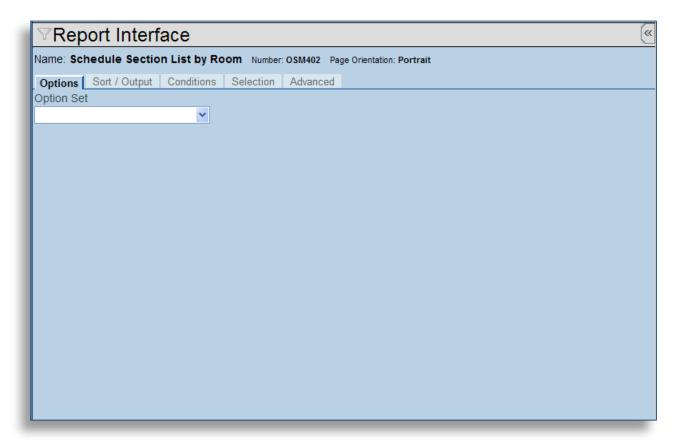
Staff Name	Term	Per	Sect ID	Track Mtg Days	Course ID And Title	Credit Room	Max	Total	Le
Becker A., Allison	S1	1	0001	ABC	SC71 - Chemistry	1.000 104	100	125	-2
						Total:	100	125	-2
Tofft, Robert	YR	1	0002	ABC	SC422 - Life Science	0.500 120	30	0	3
						Total:	30	0	3
Becker A., Allison	S1	2	0003	ABC	SC71 - Chemistry	1.000 104	100	125	-2
		1	0004	ABC	SC71 - Chemistry	1.000 104	100	125	-3
						Total:	200	250	-
Brown P., Patricia	YR	7	0008	ABC	SS51C - Co-Government	1.000 236	50	0	
						Total:	50	0	- :
Diaz, Joe	YR	7	0010	ABC	FS32C - Co-Persnl Dev.	1.000 CNSL	50	0	4
						Total:	50	0	-
Baniszewski, Nancy	S1	0	0011	ABC	EN57 - American Lit	0.500 229	30	0	
,						Total:	30	0	-
Blasdell W., Wendy	S1	2	0012	ABC	SC70 - Cons Chemistry	0.500 116	30	0	,
Diabacii IV., IVCiiay	٠.	3	0013	ABC	SC50 - Env Science	0.500 124	30	0	
		4	0014	ABC	SC50 - Env Science	0.500 124	32	0	
		5	0015	ABC	SC50 - Env Science	0.500 124	32	0	
		6	0016	ABC	SC70 - Cons Chemistry	0.500 124	30	0	;
						Total:	154	0	1
Chaisson P., Paul	YR	7-8	0018	ABC	TI81 - Ice Welding	1.000 311	15	0	
						Total:	15	0	-
Brown P., Patricia	YR	7	0019	ABC	SS21CC - Cc-World Stdy I	1.000 236	50	0	4
						Total:	50	0	;
Diaz, Joe	YR	7	0020	ABC	PE92C - Cc-Bowling 2	1.000 CNSL	50	0	4
						Total:	50	0	
Brown P., Patricia	S1	5	0021	ABC	SS22 - World History/Geog	1.000 236	50	62	-
						Total:	50	62	_
Summers, Kim	S1	0	0022	ABC	EN33 - Prin Eng I	0.500 209	28	5	
					·	Total:	28	5	-
Robinson, Robert	S1	0	0024	ABC	EN51 - Lit Explor	0.500 P-21	30	36	
						Total:	30	36	
						roidi.	-	-	



# OSM402 - Schedule Section List by Room

PAD Location: Synergy SIS>Mass Scheduling>Reports>List

The OSM402 report prints a list of the scheduling sections for each room showing class loads for each section and a total of the students in those sections.



# **Report Options:**

Option Set: Filter report output to include just the specified option set.





# Hope High School Schedule Section List by Room

Option Set: Run #1

Year: 2011-2012 Report: OSM402

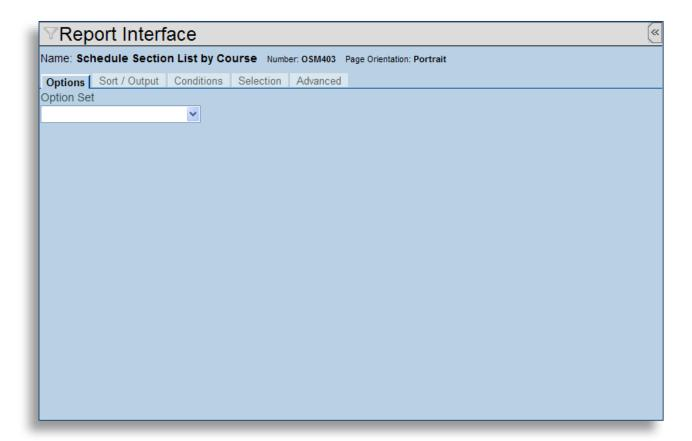
200001	104		Crs ID	Size: 30	Sect ID	Track	Mtg Days	Staff Name	Credit		М	Max 7	
Room: S1	104	1	SC71	Size: 30 Chemistry	0001		ABC	Becker A., Allison	1.000	62	63	100	12
01	•	'	0071	Offermout	0001		ABO	Decker A., Allison	1.000	02	00		12
Room:	120		Class	Size: 30									
YR	1	1	SC422	Life Science	0002		ABC	Tofft, Robert	0.500	0	0	30	
Room:	104		Class	Size: <b>30</b>									
S1	2	1	SC71	Chemistry	0003		ABC	Becker A., Allison	1.000	55	70	100	1:
	1	1	SC71	Chemistry	0004		ABC	Becker A., Allison	1.000	57	68	100	25
Room:	236		Class	Size:									
YR	7	1	SS51C	Cc-Government	8000		ABC	Brown P., Patricia	1.000	0	0	50	
Room:	CNS	L	Class	Size:									
YR	7	1	FS32C	Cc-PersnI Dev.	0010		ABC	Diaz, Joe	1.000	0	0	50	_
Room:	229		Class	Size:									
S1	0	1	EN57	American Lit	0011		ABC	Baniszewski, Nancy	0.500	0	0	30	_
Room:	116		Class	Size: 30									
S1	2	1	SC70	Cons Chemistry	0012		ABC	Blasdell W., Wendy	0.500	0	0	30	
Room:	124		Class	Size:									
S1	3	1	SC50	Env Science	0013		ABC	Blasdell W., Wendy	0.500	0	0	30	
	4	1	SC50	Env Science	0014		ABC	Blasdell W., Wendy	0.500	0	0	32	
	5	1	SC50	Env Science	0015		ABC	Blasdell W., Wendy	0.500	0	0	32	
	6	1	SC70	Cons Chemistry	0016		ABC	Blasdell W., Wendy	0.500	0	0	30	
Room:	311		Class	Size:									
YR	7	2	TI81	Ice Welding	0018		ABC	Chaisson P., Paul	1.000	0	0	15	
Room:	236		Class	Size:									
YR	7	1	SS21CC	Cc-World Stdy I	0019		ABC	Brown P., Patricia	1.000	0	0	50	
Room:	CNS	L	Class	Size:									
YR		1		Cc-Bowling 2	0020		ABC	Diaz, Joe	1.000	0	0	50	



# OSM403 - Schedule Section List by Course

PAD Location: Synergy SIS>Mass Scheduling>Reports>List

The OSM403 report prints a list of the scheduling sections for each course showing class loads for each section and a total of the students in those sections.



### **Report Options:**

Option Set: Filter report output to include just the specified option set.

This report has a Mandatory Sort Property of Course ID in Ascending order.



Year: 2011-2012 Report: OSM403



Printed by Admin User at 04/21/2011 12:58 PM

# Hope High School Schedule Section List by Course Option Set: Run #1

	Sch	ool District			Op	tion Set: Run #1				
Term	Ве	g End	Section ID	Meeti	ng Days	Teacher Name	Room	Credit	Max	Total
Course	ID:	AD86W		Course Title:	Academic	Decath				
YR	6	6	0736	АВС	)	Canaday C., Curt	307A	1.000	40	(
								Course Total:	40	(
Course	ID:	AG29		Course Title:	Expl Agric					
YR	1	1	0088	АВС	)	Sargent, Linda	MHS	1.000	10	
								Course Total:	10	(
Course	ID:	AG31		Course Title:	Animal Sci	ience				
YR	1	1	0101	АВС	)	Wojcik, James	AG1	1.000	30	
								Course Total:	30	
Course		AG51		Course Title:	Landscape					
YR	2	2	0201	АВС	)	Wojcik, James	AG1	1.000	28	
								Course Total:	28	
Course	ID:	AR32		Course Title:	Beg Photo					
S1	1	1	0104	АВС		Schubert, Thorne	404	0.500	28	1
	3	3	0304	АВС		Schubert, Thorne	404	0.500	28	1
	4	4	0404	АВС		Schubert, Thorne	404	0.500	28	
	5	5	0504	АВС	)	Schubert, Thorne	404	0.500	28	
	6	6	0604	АВС	)	Schubert, Thorne	404	0.500	28	
S2	5	5	1504	АВС	)	Schubert, Thorne	404	0.500	28	
	6	6	1604	АВС	)	Schubert, Thorne	404	0.500	28	
								Course Total:	196	
Course	ID:	AR33		Course Title:	Int Photo					
S2	1	1	1104	АВС	)	Schubert, Thorne	404	0.500	32	1
	3	3	1304	АВС	)	Schubert, Thorne	404	0.500	28	
								Course Total:	60	
Course	ID:	AR34		Course Title:	Adv Photo					
S2	4	4	1404	АВС	)	Schubert, Thorne	404	0.500	28	1
								Course Total:	28	
Course		AR40		Course Title:	Stained Gl					
S1	1	1	0105	АВС		Smith, Christine	402	0.500	26	
	1	1	2001	АВС		Bayer M., Michelle	115	0.500	30	
	3	3	0305	АВС	;	Smith, Christine	402	0.500	26	
	5	5	0505	АВС	)	Smith, Christine	402	0.500	26	
	6	6	0605	АВС	)	Smith, Christine	402	0.500	26	
S2	1	1	1105	АВС	)	Smith, Christine	402	0.500	26	
	1	1	1605	АВС	)	Smith, Christine	402	0.500	26	
	3	3	1305	АВС	)	Smith, Christine	402	0.500	26	
								Course Total:	212	
Course	ID:	AR41		Course Title:	Beg Ceram	nics				
S1	2	2	0203	АВС		Blahak P., Pete	405	0.500	28	
	4	4	0403	АВС		Blahak P., Pete	405	0.500	28	
	5	5	0503	АВС	)	Blahak P., Pete	405	0.500	28	
	6	6	0603	АВС	;	Blahak P., Pete	405	0.500	28	
S2	2	2	1203	АВС	;	Blahak P., Pete	405	0.500	28	
	5	5	1503	АВС	>	Blahak P., Pete	405	0.500	28	
	6	6	1603	АВС	)	Blahak P., Pete	405	0.500	28	(

Edupoint School District

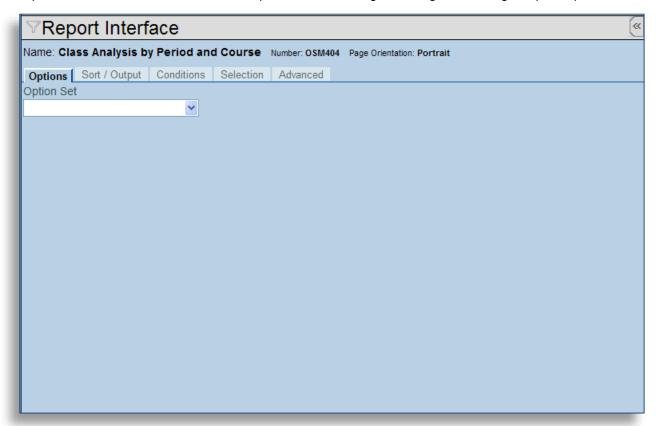
Page 1 of 49



# OSM404 - Class Analysis by Period and Course

PAD Location: Synergy SIS>Mass Scheduling>Reports>List

The OSM404 report prints a section by section analysis of scheduling results for a particular option set. The report shows actual count results of an option set scheduling run along with average requests per section.



# **Report Options:**

Option Set: Filter report output to include just the specified option set.





### Hope High School Class Analysis by Period and Course Option Set: Run #1

Year: 2011-2012 Report: OSM404

													Average I						
			Sec ID Track	Crs ID	Course Title	Mtg Days	Staff Name	Room		Reqst S			Total	F	М	09	10	11	12
1	0	YR	1889	BE91	Dce Sales & Mkt		Patenge, Sara	131	2	0	0	56	0	0	0				
	0	YR	1888	BE92	Dce Admin Suprt		Patenge, Sara	131	2	0	0	56	0	0	0				
	0	YR	0970	EN092C	9th Eng-Corr	ABC	Nunes, Kathy	230	1	0	0	5	0	0	0				
)	0	S1	0022	EN33	Prin Eng I	ABC	Summers, Kim	209	31	89	88	304	2	1	1		34	53	2
)	0	S2	1022	EN33	Prin Eng I	ABC	Summers, Kim	209	31	89	88	304	2	1	1		34	53	2
)	0	S1	0623	EN33	Prin Eng I	ABC	Rex, Karen	P-22	31	89	88	304	2	1	1		34	53	- 2
)	0	S1	0618	EN51	Lit Explor	ABC	Jackson, Michael	P-09	14	1011	518	-98	72	34	37			100	2
)	0	S1	0024	EN51	Lit Explor	ABC	Robinson, Robert	P-21	14	1011	518	-98	72	34	37			100	- 2
)	0	S1	0011	EN57	American Lit	ABC	Baniszewski, Nancy	229	21	0	0	632	0	0	0				
)	0	S1	0628	EN57	American Lit	ABC	Traylor, Kelly	224	21	0	0	632	0	0	0				
)	0	YR	1835	FS94	Hero Fac Serv	ABC	Patenge, Sara	131	2	0	0	28	0	0	0				
)	0	YR	1887	FS99	Hero Hospit Ser	ABC	Patenge, Sara	131	2	0	0	56	0	0	0				
)	0	S1	0975	HE92X	Pc/sports Inj	ABC	Blackburn M., Matt	ANNX	1	0	0	15	0	0	0				
)	0	S1	0641	MA30	Geometry	ABC	Bayer M., Michelle	102	17	34	34	510	2	1	0		34		
)	0	S1	0048	MA30	Geometry	ABC	Lewis, Jeff	P-14	17	34	34	510	2	1	0		34		
1	0	S1	1048	MA302	Geometry	ABC	Lewis, Jeff	P-14	17	0	0	260	0	0	0				
)	0	S1	0047	MA40	Algebra II	ABC	Kretschmer, James	135	20	76	75	561	3	2	1	22		52	
)	0	S2	1047	MA402	Algebra II	ABC	Kretschmer, James	135	20	0	0	640	0	0	0				
)	0	S1	0654	MA42	Trigonometry	ABC	Topoozian, Nancy	126	14	1011	518	-98	72	34	37			100	- :
)	0	S1	0144	MA42	Trigonometry	ABC	Haws, Kayle	P-01	14	1011	518	-98	72	34	37			100	
)	0	S1	0044	MA42	Trigonometry	ABC	Haws, Kayle	P-01	14	1011	518	-98	72	34	37			100	:
)	0	S1	0649	MA42	Trigonometry	ABC	Nebelung, Michele	108	14	1011	518	-98	72	34	37			100	
)	0	S2	1867	MS35	Jrotc Spec Team	ABC	Rmhs Armyrotc, Rmhs Jrotc	RMHS	2	0	0	4	0	0	0				
)	0	S1	0867	MS35	Jrotc Spec Team	ABC	Rmhs Armyrotc, Rmhs Jrotc	RMHS	2	0	0	4	0	0	0				
)	0	S1	0057	MU81	Marching Band	ABC	Burgener S., Scott	410	1	0	0	135	0	0	0				
)	0	S2	1057	MU86	Jazz Band	ABC	Burgener S., Scott	410	1	0	0	30	0	0	0				
)	0	S2	1990	NC402	Personal Release Time	ABC	Evit Teacher, Rel T Per	SEM	7	0	0	1150	0	0	0				
)	0	S1	0868	NC901	Rel Time A Hr	ABC	Rel Time, Rel Time	No Room	3	0	0		0	0	0				
	0	S1	0870	NC901	Rel Time A Hr	ABC	Rel Time, Rel Time	No Room	3	0	0		0	0	0				
)	0	S2	1869	NC902	Rel Time A Hr	ABC	Rel Time, Rel Time	No Room	3	0	0		0	0	0				
	0	S2	1868	NC902	Rel Time A Hr	ABC	Rel Time, Rel Time	No Room	3	0	0		0	0	0				
	0	S2	1870	NC902	Rel Time A Hr	ABC	Rel Time, Rel Time	No Room	3	0	0	2997	0	0	0				

Printed by Admin User at 04/21/2011 12:59 PM

Edupoint School District

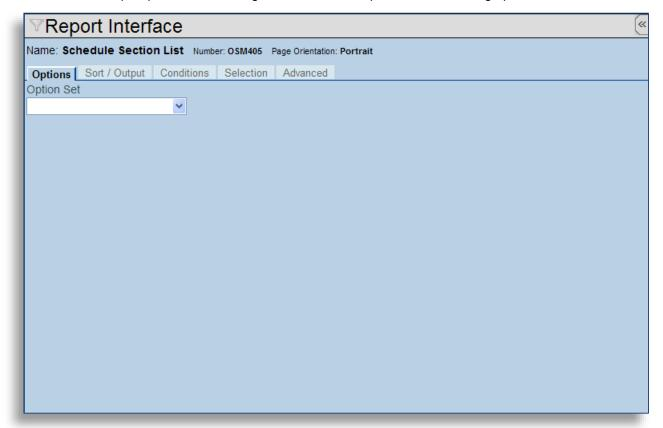
Page 1 of 42



#### **OSM405 – Schedule Section List**

PAD Location: Synergy SIS>Mass Scheduling>Reports>List

The OSM405 report prints a scheduling section list from a particular scheduling option set.



# **Report Options:**

Option Set: Filter report output to include just the specified option set.

This report has a Mandatory Sort Property of Section ID in ascending order.





# Hope High School Schedule Section List

Option Set: Run #1

Year: 2011-2012 Report: OSM405

Section ID	Beg	End	Term	Meeting Days	Course ID	Course Title	Teacher Name	Room	Credit	Max	Open	Tota
0001	1	1	S1	ABC	SC71	Chemistry	Becker A., Allison	104	1.000	100	-25	12
0002	1	1	YR	ABC	SC422	Life Science	Tofft, Robert	120	0.500	30	30	
0003	2	2	S1	ABC	SC71	Chemistry	Becker A., Allison	104	1.000	100	-25	12
0004	1	1	S1	ABC	SC71	Chemistry	Becker A., Allison	104	1.000	100	-25	12
8000	7	7	YR	ABC	SS51C	Cc-Government	Brown P., Patricia	236	1.000	50	50	
0010	7	7	YR	ABC	FS32C	Cc-Persnl Dev.	Diaz, Joe	CNSL	1.000	50	50	
0011	0	0	S1	ABC	EN57	American Lit	Baniszewski, Nancy	229	0.500	30	30	
0012	2	2	S1	ABC	SC70	Cons Chemistry	Blasdell W., Wendy	116	0.500	30	30	
0013	3	3	S1	ABC	SC50	Env Science	Blasdell W., Wendy	124	0.500	30	30	
0014	4	4	S1	ABC	SC50	Env Science	Blasdell W., Wendy	124	0.500	32	32	
015	5	5	S1	ABC	SC50	Env Science	Blasdell W., Wendy	124	0.500	32	32	
016	6	6	S1	ABC	SC70	Cons Chemistry	Blasdell W., Wendy	124	0.500	30	30	
018	7	8	YR	ABC	TI81	Ice Welding	Chaisson P., Paul	311	1.000	15	15	
019	7	7	YR	ABC	SS21CC	Cc-World Stdy I	Brown P., Patricia	236	1.000	50	50	
020	7	7	YR	ABC	PE92C	Cc-Bowling 2	Diaz, Joe	CNSL	1.000	50	50	
021	5	5	S1	ABC	SS22	World History/Geography	Brown P., Patricia	236	1.000	50	-12	
022	0	0	S1	ABC	EN33	Prin Eng I	Summers, Kim	209	0.500	28	22	
0024	0	0	S1	ABC	EN51	Lit Explor	Robinson, Robert	P-21	0.500	30	-7	;
025	7	7	YR	ABC	SS51C	Cc-Government	Garland, Gregg	P-06	1.000	50	50	
026	7	7	YR	ABC	SS57C	Economics	Garland, Gregg	P-06	1.000	50	50	
027	5	5	S1	ABC	NC501	Study Hall	Stincic, Tom	CAFE	0.500	100	100	
028	4	4	S1	ABC	NC501	Study Hall	Stincic, Tom	CAFE	0.500	100	100	
030	3	3	S1	ABC	SC33	Earth Science	Stincic, Tom	P-18	0.500	28	24	
033	2	2	S1	ABC	SC33	Earth Science	Stincic, Tom	P-18	0.500	28	24	
039	1	1	YR	ABC	IT32	Cad - Arch I	Kish, Lou	312	1.000	12	12	
043	0	0	YR	ABC	SS35C	Cc-Amer Hist II	Wong, Lillian	218	1.000	25	25	
044	0	0	S1	ABC	MA42	Trigonometry	Haws, Kayle	P-01	0.500	30	-7	
047	0	0	S1	ABC	MA40	Algebra II	Kretschmer, James	135	0.500	32	28	
048	0	0	S1	ABC	MA30	Geometry	Lewis, Jeff	P-14	0.500	32	29	
050	0	0	S1	ABC	SC72W	Cp Chemistry	Mellyn, William	118	0.500	28	28	
051	1	1	S1	ABC	SC72W	Cp Chemistry	Mellyn, William	118	0.500	28	28	
052	1	1	S1	ABC	SC33	Earth Science	Stincic, Tom	P-18	0.500	28	24	
053	3	3	S1	ABC	SC77W	Dual En Chemist	Mellyn, William	AG1	0.500	28	28	

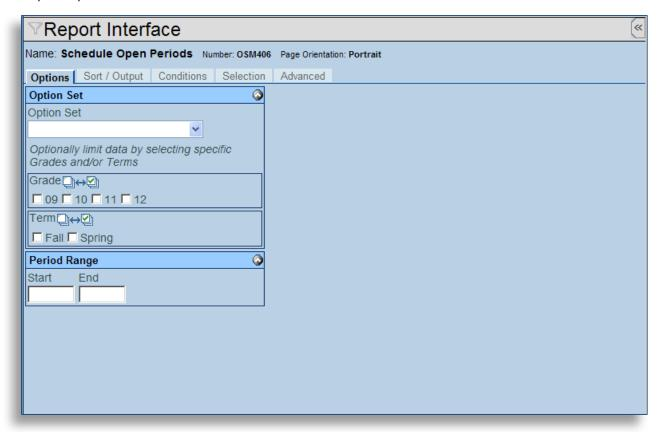


### **OSM406 – Schedule Open Periods**

PAD Location: Synergy SIS>Mass Scheduling>Reports>List

The OSM406 report shows students who have problems in their scheduling class schedules. The report shows the student name, permanent ID number, gender, grade, and then a grid showing each period of the day. A (+) plus sign indicates that the student has a class under the appropriate period. A number in the period column indicates an open period for the student. A (-) minus sign indicates that the student does not need a class in that period in order to still be considered scheduled for that period. A (\*) asterisk indicates that the student has more than one class for the period. (Note that this may or may not be a normal situation.)

### **Report Options:**



Option Set: Filter report output to include just the specified option set.

As of Date: Date of report.

Grade: Filter report output to include just the selected grade or grade range.

Term: Filter report output by selecting a term(s).

Period Range Start/End: The report output may be limited to show only a certain period range.





Printed by Admin User at 04/21/2011 2:08 PM

# Hope High School Schedule Open Periods

Option Set: Run #1 for Periods 0-9

Year: 2011-2012 Report: OSM406

				1st Semester 2nd Semester	
Student	Perm ID	Gen	Grd	0 1 2 3 4 5 6 7 8 9 0 1 2 3 4 5 6 7 8 9	
Abbott, Andrew E.	124013	M	09	0++3+++7890+23456789	
Acevedo, Andrew	886630	М	12	0 1 2 3 4 5 6 7 8 9 0 1 2 3 4 5 6 7 8 9	
Acevedo, Ashley	901830	F	11	++2+4567890123456789	
Acosta, Billy E.	994134	M	10	+++++67890123456789	
Acosta, John A.	150265	M	12	0 1 2 3 4 5 6 7 8 9 0 1 2 3 4 5 6 7 8 9	
Acuna, Teresa N.	108086	F	09	0+++++67890123456789	
Acunia, Kenneth O.	110412	M	11	0+++4+67890123456789	
Adair, Alan W.	871626	M	12	0 1 2 3 4 5 6 7 8 9 0 1 2 3 4 5 6 7 8 9	
Adair, Diane N.	903912	F	11	0 1 2 3 4 + 6 7 8 9 0 1 2 3 4 5 6 7 8 9	
Adair, Timothy S.	888621	М	12	01234567890123456789	
Adams, Larry A.	889314	М	12	01234567890123456789	
Adams, Martin C.	887623	М	12	01234567890123456789	
Adams, Stephen J.	901622	M	11	01234567890123456789	
Adams, Thomas L.	934098	M	09	0++3++678901+3456789	
Adamski, Alan M.	872035	M	11	++++4+67890123456789	
Aguado, Bobby J.	943822	M	11		
Aguilar, Carolyn C.	902692	F	11	0+234567890123456789	
Aguilar, Michelle	921167	F	10	012+4567890123456789	
-	108367	М	12	0+++++7890123456789	
Aguilar, Stephen A.		F	12	01234567890123456789	
Aguirre, Mary R.	952375 888112			01234567890123456789	
Ahlstrom, Jack M.		M	12	0+2++567890123456789	
Ahlstrom, Linda K.	120451	F	11	0 1 2 3 4 5 6 7 8 9 0 1 2 3 4 5 6 7 8 9	
Aitchison, Karen L.	902998	F	11	+++3++67890123456789	
Akagawa, Adam H.	165923	М	12	0 1 2 3 4 5 6 7 8 9 0 1 2 3 4 5 6 7 8 9	
Ake, Joshua J.	889794	M	12	0++++67890123456789	
Akin, Andrea E.	902875	F	11	0++3++67890123456789	
Alarcon, Frank	886651	М	11	+++34+67890123456789	
Albarran, Jason S.	110735	М	10	0+++++7890123456789	
Alcazar, Eugene	141666	М	11	+++++67890123456789	
Alcazar, Eugene A.	141517	M	11	+++34+67890123456789	
Alder, Brenda I.	967569	F	11	0+++4+67890123456789	
Alexander, Joseph J.	901626	M	11	0+++++67890123456789	
Alexander-Carr, Lisa V.	111082	F	10	++++++7890123456789	
Alger, Phyllis A.	149884	F	11	0+234567890123456789	
Alldredge, Lisa	916275	F	10	0+++++7890123456789	
Allen, Aaron L. JR	992938	M	11	0+234567890123456789	
Allen, Amy N.	928104	F	10	0+++++7890123456789	
Allen, Andrea	904134	F	11	0++++567890123456789	
Allen, Diane B.	901507	F	11	0++++5678901++456789	
Allen, Donald J.	883223	M	11	0++++567890123456789	
Allen, Elizabeth	886019	F	12	01234567890123456789	
Allen, Eugene C.	887238	M	12	01234567890123456789	
Allen, Jeremy S.	879216	M	11	0++3++67890123456789	
Allen, Judith D.	903040	F	11	++++4+67890123456789	
Allen, Karen	891989	F	12	01234567890123456789	
Allen, Ruby D.	888116	F	12		
Allen, Sandra E.	901631	F	11	01234567890123456789	
Allen, Tammy	901931	F	11	+12+++67890123456789	
Allinder, Benjamin R.	887820			01+34567890123456789	
		M	12	01234567890123456789	
Allison, Kenneth B.	992737	M	12	01234567890123456789	
Allred, David A.	888126	M	12	0 1 2 3 4 5 6 7 8 9 0 1 2 3 4 5 6 7 8 9	
Alnas, Kelly M.	966707	F	12	0 1 2 3 4 5 6 7 8 9 0 1 2 3 4 5 6 7 8 9	
Alonso, Raymond G.	920153	М	12	0 1 2 + + + 6 7 8 9 0 1 2 3 4 5 6 7 8 9	
Alston, Douglas G.	901639	M	11	01+34567890123456789	
Alvis, Jeremy T.	981303	М	12	0 1 2 3 4 5 6 7 8 9 0 1 2 3 4 5 6 7 8 9	
Amann, Walter A.	889325	М	12	0 1 2 3 4 5 6 7 8 9 0 1 2 3 4 5 6 7 8 9	
				Legend	
+ Scheduled			ultiple S		0-9 Not Scheduled

Edupoint School District

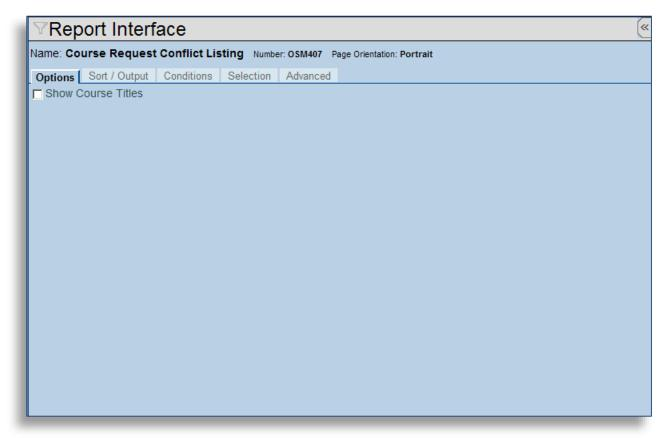
Page 1 of 35



# **OSM407 - Course Request Conflict Listing**

PAD Location: Synergy SIS>Mass Scheduling>Reports>List

The OSM407 report prints all conflicts for each course that has student requests.



# **Report Options:**

Show Course Titles: Selecting this checkbox will order the report to show course names along with course identifiers.





# Hope High School Course Request Conflict Listing

Year: 2011-2012 Report: OSM407

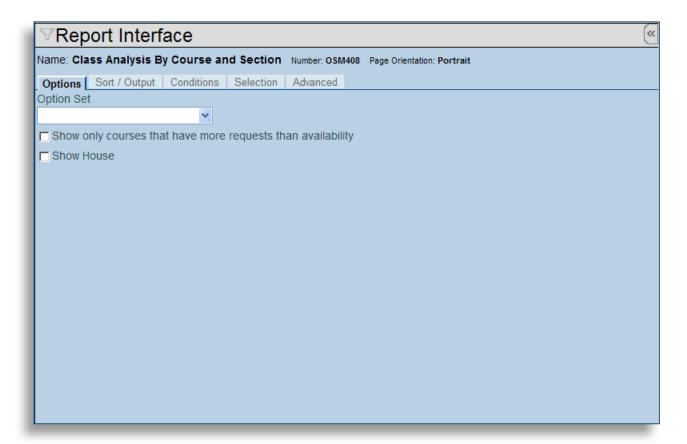
Course ID: AG31         Course Title: Animal Science           CrsID         Title         Total         CrsID         Title         Title         Total         CrsID         Title         Title         Total         CrsID         Title         Title         Total         CrsID         Title         Total	Total:  Tota can Govt th I  Total:
PP70 Sr. English 1 SC71 Chemistry 1 SC81 Physics 1 SS57 Prin&prac Econ 1 WL21 Spanis  Course ID: AR33 Course Title: Int Photo  CrsID Title Total CrsID Title Total CrsID Title Total CrsID Title	sh I
Course ID: AR33 Course Title: Int Photo  CrsID Title Total CrsID Title Total CrsID Title Total CrsID Title Total CrsID Title	
CrsID Title Total CrsID Title Total CrsID Title Total CrsID Title Total CrsID Title	Total:
AR43 Int Ceramics 1 AR63 Beg Drawing 1 EN33 Prin Eng I 1 EN34 Prin Eng II 1 EN51 Lit Ex	Tota
	lor
MA40 Algebra II 1 MA42 Trigonometry 1 PP70 Sr. English 1 SC42 Life Science 1 SC71 Chem	stry
SS22 World History/Geo 1 SS51 Am Govt 123 1 WL31 German I 1	
Course ID: AR43 Course Title: Int Ceramics	Total:
CrsID Title Total CrsID Title Total CrsID Title Total CrsID Title Total CrsID Title	Tota
AR33 Int Photo 1 AR63 Beg Drawing 1 EN33 Prin Eng I 1 EN34 Prin Eng II 1 EN51 Lit Ex	lor
MA40 Algebra II 1 MA42 Trigonometry 1 PP70 Sr. English 1 SC42 Life Science 1 SC71 Chem	stry
SS22 World History/Geo 1 SS51 Am Govt 123 1 WL31 German I 1	
Course ID: AR54 Course Title: Beg Jewelry	Total:
CrsID Title Total CrsID Title Total CrsID Title Total CrsID Title Total CrsID Title	Tota
EN091C 9th Eng-Corr 1 EN34 Prin Eng II 1 EN40 Shakespeare 1 EN51 Lit Explor 1 MA40 Algebi	a II
MA42 Trigonometry 1 PP00 Functional Math 1 SC49 Biology 1 SC71 Chemistry 1 SS21 World	Hist/g
SS22 World History/Geo 1 WL31 German I 1	
Course ID: AR58 Course Title: Adv Jewelry	Total: 1
	Tota
CrsID Title Total CrsID Title Total CrsID Title Total CrsID Title Total CrsID Title	la a
	lor
AG31 Animal Science 1 CB31 Vis Bas Prog I 4 EN33 Prin Eng I 6 EN34 Prin Eng II 6 EN51 Lit Exp	
AG31 Animal Science 1 CB31 Vis Bas Prog I 4 EN33 Prin Eng I 6 EN34 Prin Eng II 6 EN51 Lit Ex EN84 Journalism I 3 MA40 Algebra II 6 MA42 Trigonometry 6 MA45W Pre-Calculus 6 PP022 Literat	ure
AG31 Animal Science 1 CB31 Vis Bas Prog I 4 EN33 Prin Eng I 6 EN34 Prin Eng II 6 EN51 Lit Exp EN84 Journalism I 3 MA40 Algebra II 6 MA42 Trigonometry 6 MA45W Pre-Calculus 6 PP022 Literat PP02A Prin Of Eng 1 PP07 American Govt 6 PP70 Sr. English 12 SC42 Life Science 6 SC71 Chem	ure stry
AG31 Animal Science 1 CB31 Vis Bas Prog I 4 EN33 Prin Eng I 6 EN34 Prin Eng II 6 EN51 Lit Exp EN84 Journalism I 3 MA40 Algebra II 6 MA42 Trigonometry 6 MA45W Pre-Calculus 6 PP022 Literat EN902A Prin Of Eng 1 PP07 American Govt 6 PP70 Sr. English 12 SC42 Life Science 6 SC71 Chem ENS68 Physics 6 SS22 World History/Geo 6 SS51 Am Govt 123 6 SS57 Prin&prac Econ 1 WL21 Spanish	ure stry
AG31 Animal Science 1 CB31 Vis Bas Prog I 4 EN33 Prin Eng I 6 EN34 Prin Eng II 6 EN51 Lit Exp EN84 Journalism I 3 MA40 Algebra II 6 MA42 Trigonometry 6 MA45W Pre-Calculus 6 PP022 Literat EN902A Prin Of Eng 1 PP07 American Govt 6 PP70 Sr. English 12 SC42 Life Science 6 SC71 Chem ENS68 Physics 6 SS22 World History/Geo 6 SS51 Am Govt 123 6 SS57 Prin&prac Econ 1 WL21 Spanish	ure stry
Ag31	ure stry sh I Total:
AG31 Animal Science 1 CB31 Vis Bas Prog I 4 EN33 Prin Eng I 6 EN34 Prin Eng II 6 EN51 Lit Exp EN84 Journalism I 3 MA40 Algebra II 6 MA42 Trigonometry 6 MA45W Pre-Calculus 6 PP022 Literat PP02A Prin Of Eng 1 PP07 American Govt 6 PP70 Sr. English 12 SC42 Life Science 6 SC71 Chem SC81 Physics 6 SS22 World History/Geo 6 SS51 Am Govt 123 6 SS57 Prin&prac Econ 1 WL21 Spanis WL31 German I 6  Course ID: AR63 Course Title: Beg Drawing  CrsID Title Total CrsID Title T	ure stry sh I Total:
AG31 Animal Science 1 CB31 Vis Bas Prog I 4 EN33 Prin Eng I 6 EN34 Prin Eng II 6 EN51 Lit Exp EN84 Journalism I 3 MA40 Algebra II 6 MA42 Trigonometry 6 MA45W Pre-Calculus 6 PP022 Literat PP02A Prin Of Eng 1 PP07 American Govt 6 PP70 Sr. English 12 SC42 Life Science 6 SC71 Chem SC81 Physics 6 SS22 World History/Geo 6 SS51 Am Govt 123 6 SS57 Prin&prac Econ 1 WL21 Spanis WL31 German I 6  Course ID: AR63 Course Title: Beg Drawing  CrsID Title Total CrsID Title T	ure stry sh I Total: Tot



# OSM408 – Class Analysis By Course and Section

PAD Location: Synergy SIS>Mass Scheduling>Reports>List

The OSM408 report prints a statistical analysis of each section of a course.



# **Report Options:**

Option Set: Filter report output to include just the specified option set

Show only courses that have more requests than availability: Selecting this checkbox will order the report to show only courses that have more requests than availability in the scheduling sections of the selected option set.

Show House: Selecting this checkbox will display House information the report output.

This report has a Mandatory Sort Property of Course ID in ascending order.





# Hope High School Class Analysis by Course and Section

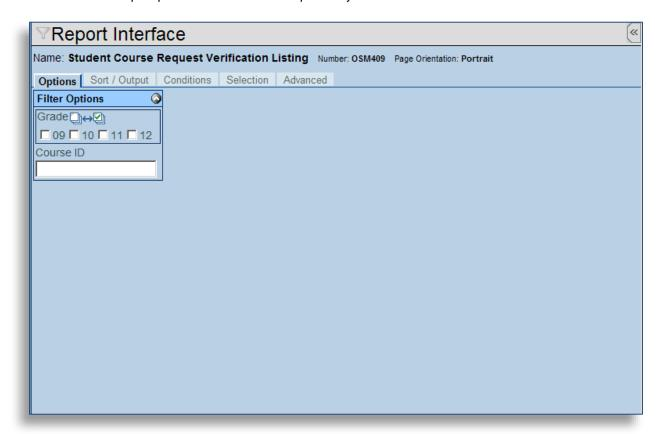
Year: 2011-2012 Report: OSM408

Course ID	Course Title	Section ID Track	Ве	g En	l Tern	Mtg Days	Teacher Name	Room	Gen	Restrictions — Low High Team	Max	Boys G	irls	Open	Tot De	viatio
AD86W	Academic Decath	0736	6	6	YR	ВС	Canaday C., Curt	307A			40	0	0	40	0	0.0
		0736	6	6	YR	ABCMTWRF	Canaday C., Curt	307A			40	0	0	0	0	0.0
								Available:	80	Scheduled:	0	Avg.:			0.00	7
								Requests:	0	Rejected:	0	M.A.D.:			0.00	
AG29	Expl Agric	0088	1	1	YR	BC	Sargent, Linda	MHS			10	0	0	10	0	0.0
		0088	1	1	YR	ABCMTWRF	Sargent, Linda	MHS			10	0	0	0	0	0.0
								Available:	20	Scheduled:	0	Avg.:			0.00	7
								Requests:	0	Rejected:	0	M.A.D.:			0.00	
AG31	Animal Sci	0101	1	1	YR	ABC	Wojcik, James	AG1			30	1	0	29	1	0.0
								Available:	30	Scheduled:	1	Avg.:			1.00	1
								Requests:	1	Rejected:	0	M.A.D.:			0.00	
AG51	Landscape D&m I	0201	2	2	YR	ВС	Wojcik, James	AG1			28	0	0	28	0	0.0
		0201	2	2	YR	ABCMTWRF	Wojcik, James	AG1			28	0	0	0	0	0.0
								Available:	56	Scheduled:	0	Avg.:			0.00	٦
								Requests:	0	Rejected:	0	M.A.D.:			0.00	
AR32	Beg Photo	0104	1	1	S1	ВС	Schubert, Thorne	404			28	0	0	28	0	0.0
		0104	1	1	S1	ABCMTWRF	Schubert, Thorne	404			28	0	0	0	0	0.0
		0304	3	3	S1	ABC	Schubert, Thorne	404			28	0	0	28	0	0.0
		0404	4	4	S1	ABC	Schubert, Thorne	404			28	0	1	27	1	1.0
		0504	5	5	S1	ABC	Schubert, Thorne	404			28	0	0	28	0	0.0
		0604	6	6	S1	ABC	Schubert, Thorne	404			28	1	0	27	1	1.0
		1504	5	5	S2	ABC	Schubert, Thorne	404			28	0	0	28	0	0.0
		1604	6	6	S2	ABC	Schubert, Thorne	404			28	0	0	28	0	0.0
								Available:	224	Scheduled:	2	Avg.:			0.00	7
								Requests:	0	Rejected:	2	M.A.D.:			0.25	
AR33	Int Photo	1104	1	1	S2	ABC	Schubert, Thorne	404			32	0	0	32	0	0.0
		1304	3	3	S2	ABC	Schubert, Thorne	404			28	0	0	28	0	0.0
								Available:	60	Scheduled:	0	Avg.:			0.00	7
								Requests:	1	Rejected:	1	M.A.D.:			0.00	
AR34	Adv Photo	1404	4	4	S2	ВС	Schubert, Thorne	404			28	0	0	28	0	0.0
		1404	4	4	S2	ABCMTWRF	Schubert, Thorne	404			28	0	0	0	0	0.0
								Available:	56	Scheduled:	0	Avg.:			0.00	7
								Requests:	0	Rejected:	0	M.A.D.:			0.00	



# OSM409 – Student Course Request Verification Listing

PAD Location: Synergy SIS>Mass Scheduling>Reports>List The OSM409 report prints a list of course requests by student.



# **Report Options:**

Grade: Filter report output to include just the selected grade or grade range.

Course ID: Filter report output to include only students who have requested a particular course.





# Hope High School Student Course Request Verification Listing

Year: 2011-2012 Report: OSM409

Course ID	Course Title	Course ID	Course Title	Course ID	Course Title	Course ID	Course Title		Course ID	Course Title
Student:	Acevedo, Andrew		Perm ID: 886630	Grd: 12	Gen: Male			Team:	Eng1/2	
MA45W	Pre-Calculus	PP022	Literature	PP07	American Govt	PP70	Sr. English		SC81	Physics
WL21	Spanish I									
Student:	Acosta, John A.		Perm ID: 150265	Grd: <b>12</b>	Gen: Male			Team:	Eng1/2	
MA45W	Pre-Calculus	PP022	Literature	PP07	American Govt	PP70	Sr. English		SC81	Physics
WL21	Spanish I									
Student:	Adair, Alan W.		Perm ID: 871626	Grd: <b>12</b>	Gen: <b>Male</b>			Team:	Eng1/2	
MA45W	Pre-Calculus	PP022	Literature	PP07	American Govt	PP70	Sr. English		SC81	Physics
WL21	Spanish I									
Student:	Adair, Timothy S.		Perm ID: 888621	Grd: <b>12</b>	Gen: Male			Team:	Eng1/2	
MA45W	Pre-Calculus	PP022	Literature	PP07	American Govt	PP70	Sr. English		SC81	Physics
WL21	Spanish I									
Student:	Adams, Larry A.		Perm ID: 889314	Grd: <b>12</b>	Gen: Male			Team:	Eng1/2	
MA45W	Pre-Calculus	PP022	Literature	PP07	American Govt	PP70	Sr. English		SC81	Physics
WL21	Spanish I									
Student:	Adams, Martin C.		Perm ID: 887623	Grd: <b>12</b>	Gen: Male			Team:	Eng1/2	
MA45W	Pre-Calculus	PP022	Literature	PP07	American Govt	PP70	Sr. English		SC81	Physics
WL21	Spanish I									
Student:	Aguilar, Stephen A.		Perm ID: 108367	Grd: <b>12</b>	Gen: Male			Team:	Eng1/2	
MA45W	Pre-Calculus	PP022	Literature	PP07	American Govt	PP70	Sr. English		SC81	Physics
WL21	Spanish I									
Student:	Aguirre, Mary R.		Perm ID: 952375	Grd: <b>12</b>	Gen: Female			Team:	Eng1/2	
MA45W	Pre-Calculus	PP022	Literature	PP07	American Govt	PP70	Sr. English		SC81	Physics
WL21	Spanish I									
Student:	Ahlstrom, Jack M.		Perm ID: 888112	Grd: <b>12</b>	Gen: Male			Team:	Eng1/2	
MA45W	Pre-Calculus	PP022	Literature	PP07	American Govt	PP70	Sr. English		SC81	Physics
WL21	Spanish I									
Student:	Akagawa, Adam H.		Perm ID: 165923	Grd: <b>12</b>	Gen: Male			Team:	Eng1/2	
MA45W	Pre-Calculus	PP022	Literature	PP07	American Govt	PP70	Sr. English		SC81	Physics
WL21	Spanish I									
Student:	Ake, Joshua J.		Perm ID: 889794	Grd: <b>12</b>	Gen: Male			Team:	Eng1/2	
MA45W	Pre-Calculus	PP022	Literature	PP07	American Govt	PP70	Sr. English		SC81	Physics
WL21	Spanish I									

Printed by Admin User at 04/21/2011 3:34 PM

Edupoint School District

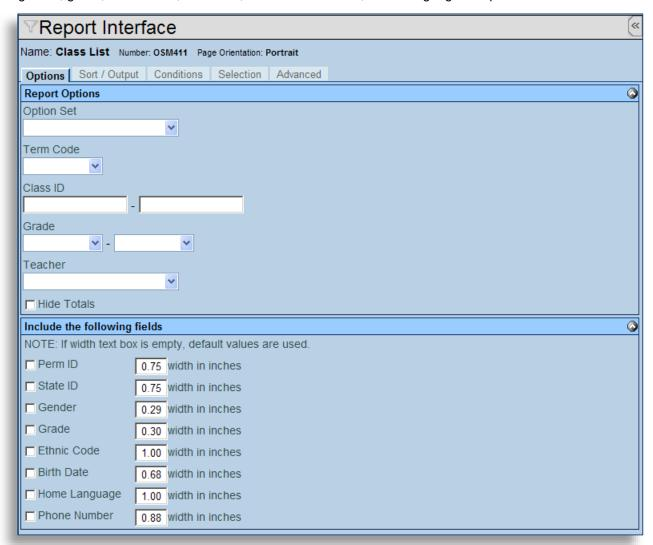
Page 1 of 79



#### OSM411 - Class List

PAD Location: Synergy SIS>Mass Scheduling>Reports>List

The OSM411 produces a class list by section ID for a particular option set. The report includes section data and student names. Optionally, the report may produce student's permanent ID number, state ID number, gender, grade, ethnic code, birth date, enter date for class, home language and phone number.



### **Report Options:**

Option Set: Select the option set to print results from. (Mandatory field)

Term Code: Filter report output for a specific term.

Class ID: Filter report output for a specific section number or range of section numbers.

Grade: Filter report output to include just the selected grade or grade range.

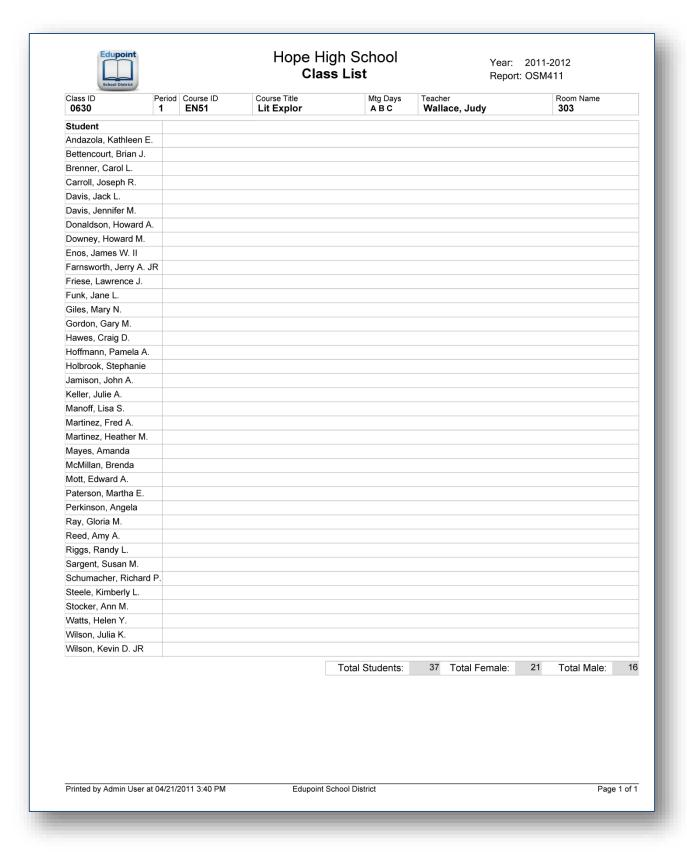
Teacher: Filter report output to include just the selected teacher.

Hide Totals: The report may be produced without student totals.

Include the following fields: Option to include Perm ID, State ID, Gender, Grade, Ethnic Code, Birth Date, Enter Date, Home Language, and Phone number.

Each of the preceding fields may be limited or expanded in width on the report.



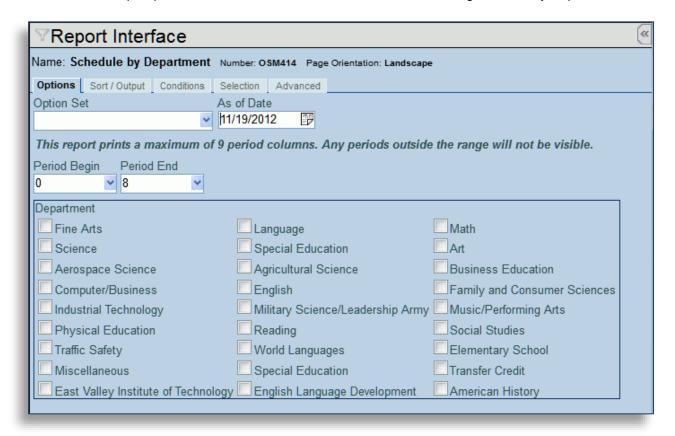




# **OSM414 - Master Schedule by Department**

PAD Location: Synergy SIS>Mass Scheduling>Reports>List

The OSM414 report prints all of the sections in the Master Schedule on a grid sorted by Department.



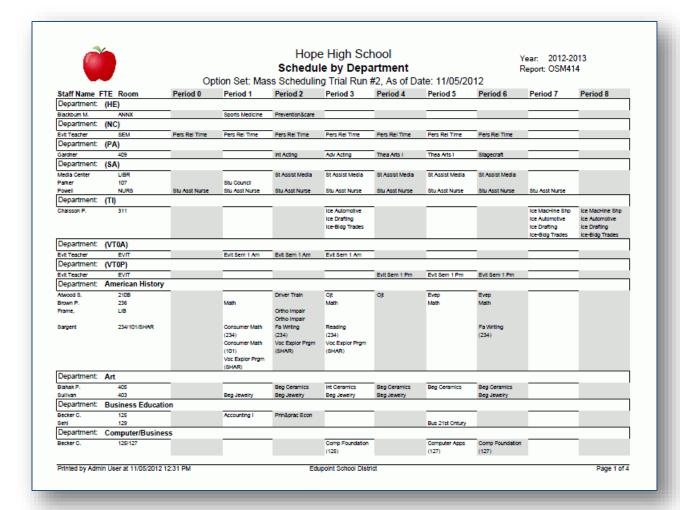
#### **Report Options:**

Option Set: Select the option set to view results from.

As of Date: Report prints sections as they were on the date entered. Period Begin/End Range: Filters output by a period or a period range.

Department: Select only those departments to be included in the report output or leave blank to include all reports.



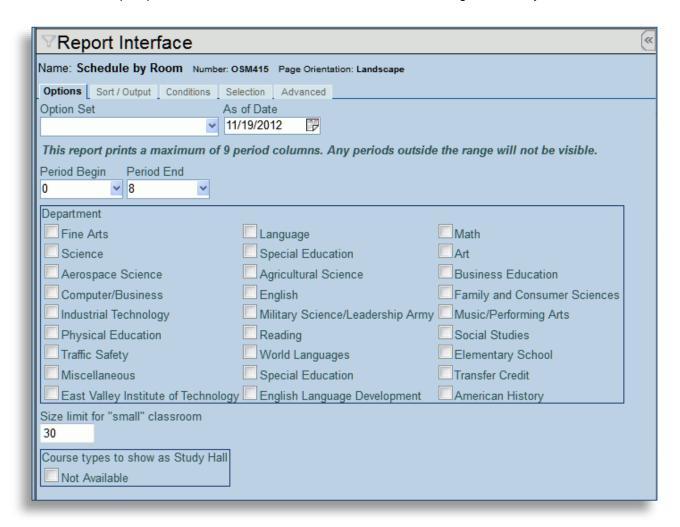




# OSM415 - Master Schedule by Room

PAD Location: Synergy SIS>Mass Scheduling>Reports>List

The OSM415 report prints all of the sections in the Master Schedule on a grid sorted by Room.



# **Report Options:**

Option Set: Select the option set to view results from.

As of Date: Report prints sections as they were on the date entered.

Period Begin/End Range: Filters output by a period or a period range.

Department: Select only those departments to be included in the report output or leave blank to include all reports.

Size limit for "small" classroom: Enter the class size limit of classrooms that should be identified as "small" on the report. Those classrooms with class size limits above the number entered will be identified as "full size" on the report.

Course types to show as Study Hall: Not Available.





Hope High School Schedule by Room Option Set: Mass Scheduling Trial Run #2, As of Date: 11/05/2012

Year: 2012-2013 Report: OSM415

Room	Teacher Desks	Period 0	Period 1	Period 2	Period 3	Period 4	Period 5	Period 6	Period 7	Period 8
101	Sergent	Open-S	Sargent	Open-S	Open-S	Open-S	Open-S	Open-S	Open-S	Open-S
102	Bayer M.	Open-F	Bayer M.	Open-F	Open-F	Open-F	Open-F	Bayer M.	Open-F	Open-F
			Bayer M.							
			Bayer M.							
			Bayer M.							
103	Harder	Open-S	Harder	Open-S	Open-S	Harder	Herder	Harder	Open-S	Open-S
			Harder							
108	Hensen	Open-S	Hansen	Hensen	Hensen	Hensen	Hensen	Open-S	Open-S	Open-S
107	Parker	Open-F	Perker	Open-F	Open-F	Open-F	Open-F	Open-F	Open-F	Open-F
108	Nebelung	Open-S	Nebelung	Nebelung	Nebelung	Open-S	Nebelung	Nebelung	Open-S	Open-S
109	Shackelford	Open-S	Shackelford	Sheckelford	Shackelford	Open-S	Sheckelford	Shackeford	Open-S	Open-S
111	Richardson	Open-F	Open-F	Richardson	Richardson	Richardson	Richardson	Open-F	Open-F	Open-F
114	Clifford R.	Open-F	Clifford R.	Clifford R.	Clifford R.	Clifford R.	Open-F	Clifford R.	Open-F	Open-F
118	Blesdell W., Jenssen	Open-S	Jenssen	Blendell W.	Janssen	Jenssen	Jenesen	Blesdell W.	Open-S	Open-S
118	Mellyn, Sandomir	Mellyn	Mellyn	Sandomir	Sandomir	Mellyn	Sendomir	Sandomir	Open-S	Open-S
119	Worsnop, Fetters	Open-S	Fetters	Fetters	Fetters	Worsnop	Worsnop	Worsnop	Open-S	Open-S
120	Tefft	Open-S	Toft	Open-S	Toft	Tofft	Tofft	Tofft	Open-S	Open-S
121	Edelstein, Fetters	Edelstein	Edelstein	Edelstein	Edelstein	Edelstein	Fetters	Fetters	Open-S	Open-S
125	Becker C.	Open-S	Becker C.	Becker C.	Becker C.	Open-S	Open-S	Open-S	Open-S	Open-S
126	Topoczian	Open-S	Topogzien	Topoozien	Topogzien	Open-S	Topoczien	Topogzian	Open-S	Open-8
127	Becker C.	Open-F	Open-F	Open-F	Open-F	Open-F	Becker C.	Becker C.	Open-F	Open-F
128	Aderson	Open-F	Ademon	Open-F	Ademon	Aderson	Ademon	Open-F	Open-F	Open-F
			Aderson							
129	Sehl	Open-S	Sehl	Open-S	Sehl	Sehl	Sehl	Open-S	Open-S	Open-8
135	Kretschmer	Open-S	Kretschmer	Open-S	Kretschmer	Kretschmer	Kretschmer	Open-S	Open-S	Open-8
			Kretschmer							
137	Krogmen	Open-S	Krogman	Krogman	Krogman	Open-S	Open-S	Open-S	Open-S	Open-S
201	Devis	Open-S	Davis	Devis	Open-S	Davis	Davis	Devis	Open-S	Open-8
207	Sewyer	Open-F	Sawyer	Sewyer	Sawyer	Sewyer	Open-F	Open-F	Open-F	Open-F
208	Scott, Behm A.	Open-F	Scott	Scott	Scott	Behm A.	Behm A.	Behm A.	Open-F	Open-F
2108	Atwood S.	Open-S	Open-S	Atwood S.	Atwood S.	Alwood S.	Atwood S.	Atwood S.	Open-8	Open-S
214	Creft	Open-S	Creft	Creft	Open-S	Creft	Craft	Creft	Open-S	Open-S
217	Epley J.	Open-S	Epley J.	Open-S	Open-S	Open-S				
219	Ernet	Open-S	Erret	Ernst	Ernst	Erret	Open-S	Open-S	Open-S	Open-S
222	Snyder	Open-F	Open-F	Snyder	Snyder	Snyder	Open-F	Open-F	Open-F	Open-F
225	Behm A., Parker	Open-S	Behm A.	Behm A.	Parker	Perker	Parker	Open-S	Open-S	Open-S
228	Webster	Open-S	Webster	Webster	Webster	Webster	Webster	Open-S	Open-S	Open-S
227	Sligh Aj, Staff	Open-S	Sligh Aj	Sligh Aj	Staff	Staff	Staff	Open-S	Open-S	Open-S
230	Nunes	Open-S	Nunes	Nunes	Nunes	Open-S	Nunes	Nunes	Open-S	Open-S
231	Gordon	Open-S	Gordon	Open-S	Gordon	Gordon	Gordon	Gordon	Open-S	Open-S
234	Sergent	Open-S	Sergent	Sergent	Sergent	Open-S	Open-S	Sergent	Open-S	Open-S

S - Open classroom (small), F - Open classroom (full size), SH - study hall Printed by Admin User at 11/05/2012 12:32 PM

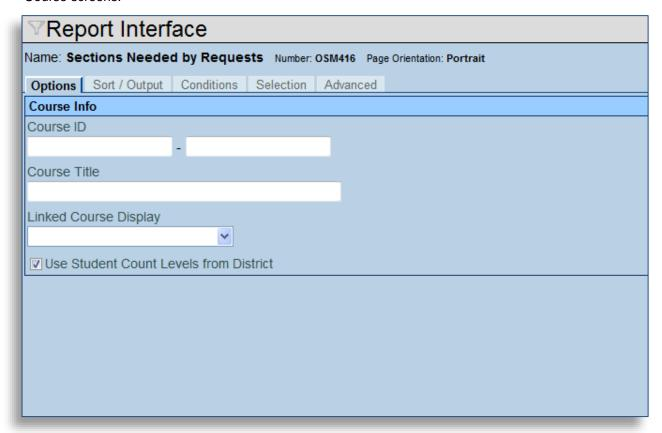
Page 1 of 3



# **OSM416 - Sections Needed by Requests**

PAD Location: Synergy>Mass Scheduling>Reports>Summary

The OSM416 report prints the number of sections needed based on the total number of course requests and the maximum and optimum number of students per section as entered on the District Course and/or School Course screens.



#### **Report Options:**

Course ID: Enter a range of course ids to print results for.

Course Title: Enter the course title the report should print results for.

Linked Course Display: Display the linked courses together.

None – Do not display the linked courses (default)

Primary Linked Only – List only the primary course from each link.

All Linked - List all of the linked courses.

Use Student Count Levels from District: Check this box for the report to only use the maximum and optimum size numbers from the district in the report results. The report first looks to the school course for the optimum and maximum size and then looks to the district course if the fields are blank on school course. This option bypasses the school course and only looks at the numbers from district course.





# Hope High School Sections Needed by Requests

Year: 2012-2013 Report: OSM416

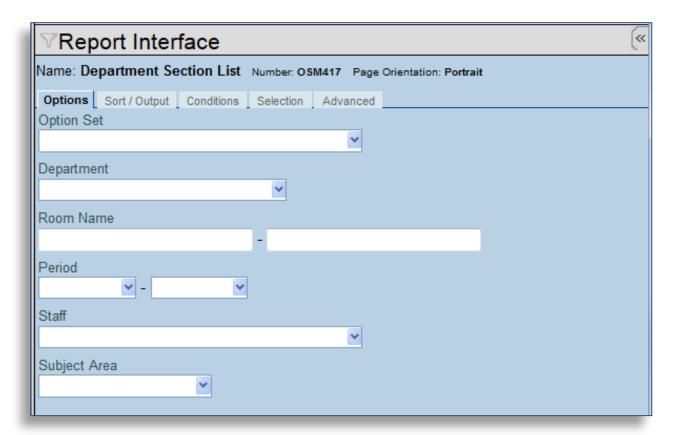
			Optimal Students	Max Students	# of Sections	# of Section
Course ID	Course Title	Requests	Per Section		(Optimal Students)	(Max Students
AC10	Air Cond Tech	7	10	15	0.70	0.4
AD86W	Academic Decath	29	12	12		2.4
AG29	Expl Agric	1	20	30	0.05	0.0
AG31	Animal Sci	30	15	25	2.00	1.2
AG51	Landscape D&m I	2	15	20	0.13	0.1
AR32	Beg Photo	137	25	32	5.48	4.2
AR33	Int Photo	47	20	25	2.35	1.8
AR34	Adv Photo	11	12	20	0.92	0.5
AR40	Stained Glass	169	15	20	11.27	8.4
AR41	Beg Ceramics	172	15	20	11.47	8.6
AR42	Int Stain Glass	59	15	20	3.93	2.9
AR43	Int Ceramics	38	10	15	3.80	2.5
AR45	Adv Ceramics	8	12	17	0.67	0.4
AR54	Beg Jewelry	188	25	32	7.52	5.8
AR56	Int Jewelry	39	20	25	1.95	1.5
AR58	Adv Jewelry	9	15	22	0.60	0.4
AR63	Beg Drawing	136	27	33	5.04	4.1
AR64	Int Drawing	49	25	33	1.96	1.4
AR66	Adv Drawing	11	22	27	0.50	0.4
AR80W	Ap Studio Art	15	15	18	1.00	0.8
AS312	Aero Sci ROTC I	1	10	15	0.10	0.0
AS33	Aero Sci ROTC III	1	10	10	0.10	0.1
AS34	Aero Sci ROTC IV	2	5	5	0.40	0.4
AS35	Colorgrd/drill	1	30	50	0.03	0.0
AS352	Colorgrd/drill	1	30	50	0.03	0.0
BE30	Bus 21st Cntury	53	20	25	2.65	2.1
BE39	Bus Cons Law	29	15	22	1.93	1.3
BE47	Accounting I	29	25	35	1.16	0.8
BE48	Accounting II	5	25	35	0.20	0.1
BE52	Marketing I	45	25	35	1.80	1.2
BE53	Marketing II	12	25	35	0.48	0.3
BE54	Student Store	11	3	5	3.67	2.2
BE74	Mkt Intern Deca	13	5	8	2.60	1.6
BE75	Coe Bus Intern	12	3	5	4.00	2.4
BE77	Prin&prac Econ	61	28	32	2.18	1.9
CB10	Comp Foundation	146	28	28	5.21	5.2
CB11	Computer Apps	66	28	28	2.36	2.3
CB12	Comp Apps II	46	28	28	1.64	1.6
CB18	Desktop Publish	33	28	28	1.18	1.1
CB20	Web Page Design	22		28	0.79	0.7
CB31	Vis Bas Prog I	48		25		1.9
CB32	Vis Bas Prog II	22		25		0.8
CB44	Comp Mnt&rpr I	21	12	17	1.75	1.2
EN11	Beginning Esl	3		30	0.14	0.1
EN112	Beginning Esl	3	22	30	0.14	0.1



# **OSM417 - Department Section List**

PAD Location: Synergy SIS>Mass Scheduling>Reports>List

The OSM417 report prints the departments with the list of sections assigned to them along with the teacher and class size information.



### **Report Options:**

Option Set: Filter report output to include just the specified option set.

Department: Filter the report to show one department.

Room Name: Filter the report to show a particular range of room names.

Period: Filter the report to show a period range.

Staff: Filter the report to show a certain staff member.

Subject Area: Filter the report to show a particular subject area.



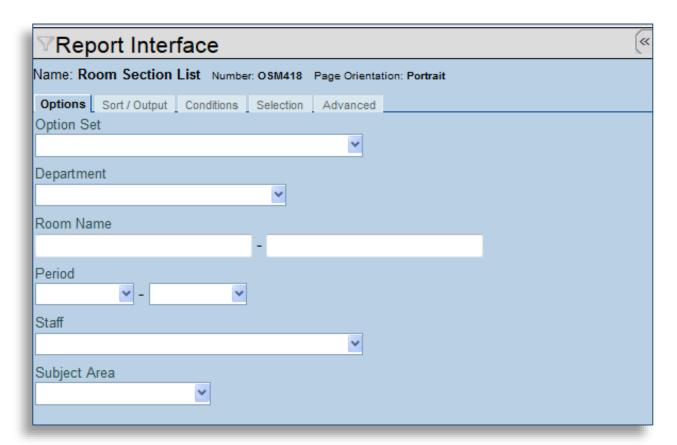
Edupoint		Hope High School Department Section List							Year: 2013-2014 Report: OSM417					
School Dates				-	J - Test Section Size			пор	ort. 001	1417				
Department	Term		Per End		Course ID And Title	Meeting Days	Roc	I	Optimal	Max	Total	Ор		
AC	S2	2	2	AC10-01	AC10 - Air Cond Tech	M	1100		Орини	8	0	Up		
							Г	Total:	0	8	0			
Agricultural Science	\$2	9	9	AG29-01	AG29 - Expl Agric	M	AG1			10	0			
	YR	6	6	AG31-01	AG31 - Animal Sci	М	AG			50	0			
	YR	8	8	AG51-01	AG51 - Landscape D&m I	М	AG1			28	0			
							Г	Total:	0	88	0			
ALSI	\$2	3	3	ALSI10-01	ALSI10 - Allied Signal	М				0	0			
							Г	Total:	0	0	0			
АМ	\$2	1	1	AM18-01	AM18 - Chassis & Brake	М				0	0			
	YR	10	10	AM11-01	AM11 - Tune Up/ac	М	124			0	0			
	S2	10	10	AM16-01	AM16 - Engine Perform	М				0	0			
	S2	1	1	AM20-01	AM20 - Auto Internship	М				0	0			
							Г	Total:	0	0	0	_		
Art	\$2	1	1	AR63-18	AR63 - Beg Drawing	М	404			30	0			
	S2	2	2	AR63-15	AR63 - Beg Drawing	М				30	0			
	S2	2	2	AR63-20	AR63 - Beg Drawing	М				30	0			
	S2	3	3	AR63-22	AR63 - Beg Drawing	М				30	0			
	S2	4	4	AR63-17	AR63 - Beg Drawing	M	403			30	0			
	S2	4	4	AR63-24	AR63 - Beg Drawing	M				30	0			
	\$2	6	6	AR63-21	AR63 - Beg Drawing	M				30	0			
	\$2	8	8	AR63-23	AR63 - Beg Drawing	M				30	0			
	\$2	9	9	AR63-16	AR63 - Beg Drawing	M				30	0			
	\$2	9	9	AR63-19	AR63 - Beg Drawing	M				30	0			
	YR	5	5	AR64-07	AR64 - Int Drawing	M	404			30	30			
	\$2	10	10	AR63-13	AR63 - Beg Drawing	M	402			30	0			
	\$2	2	2	AR42-01	AR42 - Int Stain Glass	М	404			26	0			
	S2	5	5	AR63-05	AR63 - Beg Drawing	М	403			30	0			
	S2	7	7	AR63-07	AR63 - Beg Drawing	М	403			30	0			
	\$2	8	8	AR63-08	AR63 - Beg Drawing	М	403			30	0			
	S2	9	9	AR43-03	AR43 - Int Ceramics	M	403			28	0			
	YR	1	1	AR64-23	AR64 - Int Drawing	М	403			30	30			



# **OSM418 - Room Section List**

PAD Location: Synergy SIS>Mass Scheduling>Reports>List

The OSM418 report prints the rooms with the list of sections assigned to them along with the teacher and class size information.



### **Report Options:**

Option Set: Filter report output to include just the specified option set.

Department: Filter the report to show one department.

Room Name: Filter the report to show a particular range of room names.

Period: Filter the report to show a period range.

Staff: Filter the report to show a certain staff member.

Subject Area: Filter the report to show a particular subject area.



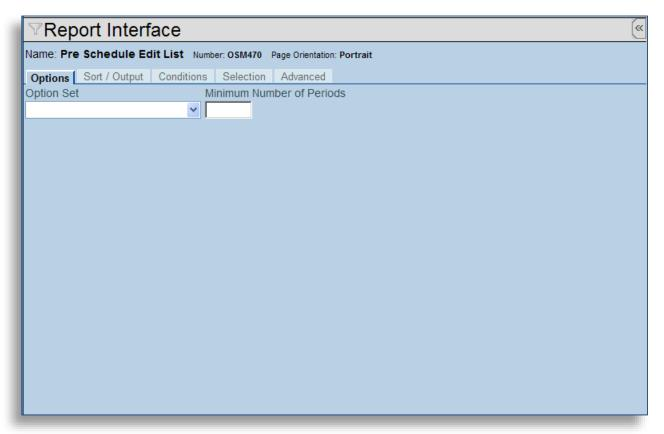
	Edupoint  School Darrier			Op	Roo otion	e High S m Section Set: Last Y	n List			013-201 SM418	4	
Room	Department	Staff Name	Term	Per St	Per End	Section ID	Course ID And Title	Meeting Days	Optin	ial Max	Total	l Open
01	Elementary School	Vogl, Randy	S1	1	1	0156	MA50W - Ap Calc/ana Geo			28	0	28
	Elementary School	Vogl, Randy	S1	4	4	0456	MA50W - Ap Calc/ana Geo			28	0	28
	Elementary School	Vogl, Randy	S2	1	1	1156	MA50W2 - Ap Calc/ana Geo			28	27	1
	Elementary School	Vogl, Randy	S2	4	4	1456	MA50W2 - Ap Calc/ana Geo			28	24	4
	Math	Vogl, Randy	S1	3	3	0356	MA40 - Algebra II			32	0	32
	Math	Vogl, Randy	S1	6	6	0656	MA40 - Algebra II			32	0	32
	Math	Vogl, Randy	S2	3	3	1356	MA402 - Algebra li			32	30	2
	Math	Vogl, Randy	S2	6	6	1656	MA402 - Algebra li			32	30	
								To	tal:	0 240	111	129
02	Math	Bayer M., Michelle	S1	1	1	0148	MA90 - Math Standards			23	0	2
	Math	Bayer M., Michelle	S1	2	2	0241	MA40 - Algebra II			32	0	3:
	Math	Bayer M., Michelle	S1	3	3	0341	MA40 - Algebra II			32	0	3:
	Math	Bayer M., Michelle	S1	4	4	0441	MA40 - Algebra II			32	0	3
	Math	Bayer M., Michelle	S1	6	6	0641	MA30 - Geometry			32	0	3:
	Math	Bayer M., Michelle	S2	1	1	1148	MA902 - Std Math I			23	19	
	Math	Bayer M., Michelle	S2	2	2	1241	MA402 - Algebra li			32	29	:
	Math	Bayer M., Michelle	S2	3	3	1341	MA402 - Algebra li			32	30	
	Math	Bayer M., Michelle	S2	4	4	1441	MA402 - Algebra li			32	32	
	Math	Bayer M., Michelle	S2	6	6	1641	MA302 - Geometry			32	31	
	SA	Guidance Off, Guidance Off	YR	5	5	5_971_SA99	SA99 - Student Aid			100	25	7
								To	tal:	0 402	166	23
03	Math	Harder, Rachel	S1	1	1	0143	MA42 - Trigonometry			30	0	3
	Math	Harder, Rachel	S1	3	3	0343	MA40 - Algebra II			32	0	3:
	Math	Harder, Rachel	S1	4	4	0443	MA42 - Trigonometry			30	0	30
	Math	Harder, Rachel	S1	5	5	0543	MA42 - Trigonometry			30	0	30
	Math	Harder, Rachel	S1	6	6	0643	MA40 - Algebra II			32	0	3
	Math	Harder, Rachel	S2	1	1	1143	MA422 - Trig/collg Math			30	30	
	Math	Harder, Rachel	S2	3	3	1343	MA402 - Algebra li			32	33	_
	Math	Harder, Rachel	S2	4	4	1443	MA422 - Trig/collg Math			30	29	
	Math	Harder, Rachel	S2	5	5	1543	MA422 - Trig/collg Math			30	23	1
	Math	Harder, Rachel	S2	6	6	1643	MA402 - Algebra li			32	27	
							-	To	tal:	0 308	142	166



#### **OSM470 – Pre Schedule Edit List**

PAD Location: Synergy SIS>Mass Scheduling>Reports>List

The OSM470 report prints a list of students who have a problem with their course requests.



# **Report Options:**

Option Set: Filter report output to include just the specified option set.

Minimum Number of Periods: Filter report output to include only students with a minimum number or course requests.



Year: 2011-2012 Report: OSM470



# Hope High School Pre Schedule Edit List

Option Set: Run #1

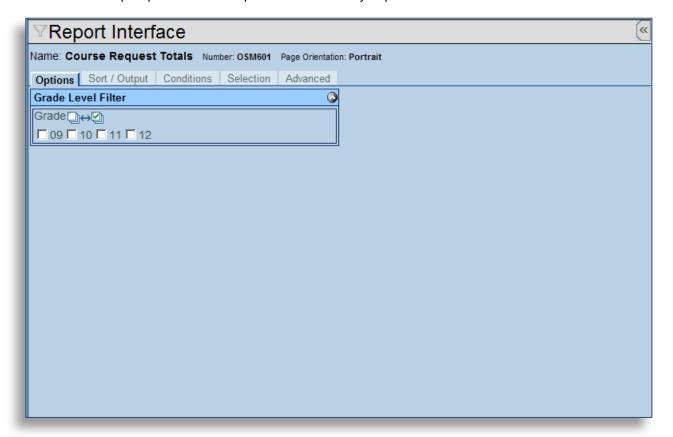
Perm ID	Student	Range	Course	number and Title	Error Detected
124013	Abbott, Andrew E.		PP00	Functional Math	No seats left in any section of this course
886630	Acevedo, Andrew		MA45W	Pre-Calculus	No seats left in any section of this course
			PP022	Literature	No seats left in any section of this course
			PP07	American Govt	No seats left in any section of this course
			WL21	Spanish I	No seats left in any section of this course
			PP70	Sr. English	No seats left in any section of this course
			SC81	Physics	No seats left in any section of this course
901830	Acevedo, Ashley		WL31	German I	No seats left in any section of this course
			EN51	Lit Explor	No seats left in any section of this course
			MA42	Trigonometry	No seats left in any section of this course
			SS22	World History/Geography	No seats left in any section of this course
			EN34	Prin Eng II	No seats left in any section of this course
150265	Acosta, John A.		PP022	Literature	No seats left in any section of this course
			PP07	American Govt	No seats left in any section of this course
			SC81	Physics	No seats left in any section of this course
			PP70	Sr. English	No seats left in any section of this course
			MA45W	Pre-Calculus	No seats left in any section of this course
			WL21	Spanish I	No seats left in any section of this course
108086	Acuna, Teresa N.			9th Eng-Corr	Course not offered
110412	Acunia, Kenneth O.		WL31	German I	No seats left in any section of this course
871626	Adair, Alan W.		SC81	Physics	No seats left in any section of this course
8/1626	Addii, Aldii VV.		PP70	Sr. English	No seats left in any section of this course
			PP07	American Govt	·
			WL21		No seats left in any section of this course  No seats left in any section of this course
				Spanish I	•
			PP022	Literature	No seats left in any section of this course
903912	Adain Diana N		MA45W	Pre-Calculus	No seats left in any section of this course
	Adair, Diane N.		EN51	Lit Explor	No seats left in any section of this course
			SC71	Chemistry	No seats left in any section of this course
			EN34	Prin Eng II	No seats left in any section of this course
			SS22	World History/Geography	No seats left in any section of this course
			WL31	German I	No seats left in any section of this course
			MA42	Trigonometry	No seats left in any section of this course
888621	Adair, Timothy S.		PP07	American Govt	No seats left in any section of this course
			WL21	Spanish I	No seats left in any section of this course
			SC81	Physics	No seats left in any section of this course
			PP022	Literature	No seats left in any section of this course
			MA45W	Pre-Calculus	No seats left in any section of this course
			PP70	Sr. English	No seats left in any section of this course
889314	Adams, Larry A.		PP022	Literature	No seats left in any section of this course
			PP70	Sr. English	No seats left in any section of this course
			PP07	American Govt	No seats left in any section of this course
887623	Adams, Martin C.		WL21	Spanish I	No seats left in any section of this course
			MA45W	Pre-Calculus	No seats left in any section of this course
			PP07	American Govt	No seats left in any section of this course
			PP70	Sr. English	No seats left in any section of this course
			SC81	Physics	No seats left in any section of this course



# **OSM601 – Class Request Totals**

PAD Location: Synergy SIS>Mass Scheduling>Reports>Summary

The OSM601 report prints course request totals sorted by department.



# **Report Options:**

Grade: Filter report output to include just the selected grade or grade range.





# Hope High School Course Request Totals

Year: 2011-2012 Report: OSM601

	Course Title		lotai	Female	Male	09	10	11	12	
-	Agricultural Science									
AG31	Animal Science		1	0	1	0	0	0	1	
		Total	1	0	1	0	0	0	1	
Department:	Art									
AR33	Int Photo		1	1	0	0	0	1	0	
AR43	Int Ceramics		1	1	0	0	0	1	0	
AR54	Beg Jewelry		2	1	1	1	0	1	0	
AR58	Adv Jewelry		12	6	6	0	0	6	6	
AR63	Beg Drawing		1	1	0	0	0	1	0	
711100	Dog Drawing	Total	17	10	7	1	0	10	6	
		Total	.,	10	,		O	10	0	
•	Computer/Business									
CB31	Vis Bas Prog I		6	4	2	0	0	6	0	
		Total	6	4	2	0	0	6	0	
Department-	Elementary School									
MA45W	Pre-Calculus		866	409	457	0	0	1	865	
PP02A	Prin Of Eng		1	0	1	0	0	0	1	
SC77W2	De Chemistry		1	0	1	0	0	1	0	
		Total	868	409	459	0	0	2	866	
			000	100	100	Ü	Ū	_	000	
Department:	-									
EN091C	9th Eng-Corr		21	12	9	21	0	0	0	
EN33	Prin Eng I		88	50	38	0	34	52	2	
EN34	Prin Eng II		1010	488	522	0	0	1008	2	
EN40	Shakespeare		22	12	10	22	0	0	0	
EN51	Lit Explor		1010	488	522	0	0	1008	2	
	Lit Explor Mythology		1010 34	488 21	522 13	0	0 34	1008	2	
EN52	•									
EN52 EN84	Mythology		34	21	13	0	34	0	0	
EN52 EN84 EN86	Mythology Journalism I		34 4	21 2	13 2	0	34 0	0	0	
EN52 EN84 EN86 EN87	Mythology Journalism I Yearbook		34 4 1	21 2 0	13 2 1	0 0 0	34 0 0	0 3 1	0 1 0	
EN51 EN52 EN84 EN86 EN87 EN88	Mythology Journalism I Yearbook Newslab App Read III		34 4 1 1	21 2 0 0	13 2 1 1 1	0 0 0 0	34 0 0 0	0 3 1 1	0 1 0 0	
EN52 EN84 EN86 EN87	Mythology Journalism I Yearbook Newslab	Total	34 4 1 1 1 915	21 2 0 0 0 0 436	13 2 1 1 1 479	0 0 0 0 0	34 0 0 0 0	0 3 1 1 1 50	0 1 0 0 0 0 865	
EN52 EN84 EN86 EN87 EN88 PP70	Mythology Journalism I Yearbook Newslab App Read III Sr. English		34 4 1 1	21 2 0 0	13 2 1 1 1	0 0 0 0	34 0 0 0	0 3 1 1	0 1 0 0	
EN52 EN84 EN86 EN87 EN88 PP70	Mythology Journalism I Yearbook Newslab App Read III Sr. English Family and Consumer		34 4 1 1 1 915 3107	21 2 0 0 0 436 1509	13 2 1 1 1 479 1598	0 0 0 0 0 0 0	34 0 0 0 0 0 0	0 3 1 1 1 50 2124	0 1 0 0 0 865 872	
EN52 EN84 EN86 EN87 EN88 PP70	Mythology Journalism I Yearbook Newslab App Read III Sr. English	Sciences	34 4 1 1 1 915 3107	21 2 0 0 0 436 1509	13 2 1 1 1 479 1598	0 0 0 0 0 0 0 43	34 0 0 0 0 0 0 68	0 3 1 1 1 50 2124	0 1 0 0 0 865 872	
EN52 EN84 EN86 EN87 EN88 PP70	Mythology Journalism I Yearbook Newslab App Read III Sr. English Family and Consumer		34 4 1 1 1 915 3107	21 2 0 0 0 436 1509	13 2 1 1 1 479 1598	0 0 0 0 0 0 0	34 0 0 0 0 0 0	0 3 1 1 1 50 2124	0 1 0 0 0 865 872	
EN52 EN84 EN86 EN87 EN88 PP70	Mythology Journalism I Yearbook Newslab App Read III Sr. English Family and Consumer Culinary Arts 1	Sciences	34 4 1 1 1 915 3107	21 2 0 0 0 436 1509	13 2 1 1 1 479 1598	0 0 0 0 0 0 0 43	34 0 0 0 0 0 0 68	0 3 1 1 1 50 2124	0 1 0 0 0 865 872	
EN52 EN84 EN86 EN87 EN88 PP70  Department:	Mythology Journalism I Yearbook Newslab App Read III Sr. English Family and Consumer Culinary Arts 1	Sciences	34 4 1 1 1 915 3107	21 2 0 0 0 436 1509	13 2 1 1 1 479 1598	0 0 0 0 0 0 0 43	34 0 0 0 0 0 0 68	0 3 1 1 1 50 2124	0 1 0 0 0 865 872	
EN52 EN84 EN86 EN87 EN88 PP70 Department: FS41 Department:	Mythology Journalism I Yearbook Newslab App Read III Sr. English  Family and Consumer Culinary Arts 1	Sciences	34 4 1 1 1 915 3107	21 2 0 0 0 436 1509	13 2 1 1 1 479 1598	0 0 0 0 0 0 43	34 0 0 0 0 0 0 68	0 3 1 1 50 2124	0 1 0 0 0 865 872	
EN52 EN84 EN86 EN87 EN88 PP70 Department: FS41 Department: MA27 MA30	Mythology Journalism I Yearbook Newslab App Read III Sr. English  Family and Consumer Culinary Arts 1  Math Algebra I	Sciences	34 4 1 1 1 915 3107	21 2 0 0 0 436 1509	13 2 1 1 1 479 1598	0 0 0 0 0 0 0 43	34 0 0 0 0 0 0 68	0 3 1 1 1 50 2124	0 1 0 0 0 865 872 0	
EN52 EN84 EN86 EN87 EN88 PP70 Department: FS41 Department: MA27 MA30 MA40	Mythology Journalism I Yearbook Newslab App Read III Sr. English  Family and Consumer Culinary Arts 1  Math Algebra I Geometry Algebra II	Sciences	34 4 1 1 1 915 3107 1 1 1	21 2 0 0 0 436 1509 1 1	13 2 1 1 1 479 1598 0 0	0 0 0 0 0 0 0 43	34 0 0 0 0 0 68 0 0	0 3 1 1 1 50 2124 1 1 0	0 1 0 0 0 865 872 0 0	
EN52 EN84 EN86 EN87 EN88 PP70  Department: FS41	Mythology Journalism I Yearbook Newslab App Read III Sr. English  Family and Consumer Culinary Arts 1  Math Algebra I Geometry	Sciences	34 4 1 1 1 915 3107 1 1 1 34 75	21 2 0 0 0 436 1509 1 1 0 21 40	13 2 1 1 1 479 1598 0 0	0 0 0 0 0 0 0 43	34 0 0 0 0 0 68 0 0	0 3 1 1 1 50 2124 1 1 0 0	0 1 0 0 0 865 872 0 0	
EN52 EN84 EN86 EN87 EN88 PP70  Department: FS41  Department: MA27 MA30 MA40 MA42	Mythology Journalism I Yearbook Newslab App Read III Sr. English  Family and Consumer Culinary Arts 1  Math Algebra I Geometry Algebra II Trigonometry	Sciences Total	34 4 1 1 915 3107 1 1 1 34 75 1010	21 2 0 0 436 1509 1 1 0 21 40 488	13 2 1 1 1 479 1598 0 0 0	0 0 0 0 0 0 43 0 0	34 0 0 0 0 0 68 0 0 0 34 0	0 3 1 1 50 2124 1 1 0 0 51 1008	0 1 0 0 0 865 872 0 0	
EN52 EN84 EN86 EN87 EN88 PP70  Department: FS41  Department: MA27 MA30 MA40 MA42 MA90	Mythology Journalism I Yearbook Newslab App Read III Sr. English  Family and Consumer Culinary Arts 1  Math Algebra I Geometry Algebra II Trigonometry Math Standards	Sciences Total Total	34 4 1 1 915 3107 1 1 1 34 75	21 2 0 0 0 436 1509 1 1 0 21 40 488	13 2 1 1 1 479 1598 0 0	0 0 0 0 0 0 43 0 0	34 0 0 0 0 0 0 68 0 0 0	0 3 1 1 1 50 2124 1 1 0 0 51	0 1 0 0 865 872 0 0	
EN52 EN84 EN86 EN87 EN88 PP70  Department: MA27 MA30 MA40 MA42 MA90	Mythology Journalism I Yearbook Newslab App Read III Sr. English  Family and Consumer Culinary Arts 1  Math Algebra I Geometry Algebra II Trigonometry	Sciences Total Total	34 4 1 1 915 3107 1 1 1 34 75 1010	21 2 0 0 436 1509 1 1 0 21 40 488	13 2 1 1 1 479 1598 0 0 0	0 0 0 0 0 0 43 0 0	34 0 0 0 0 0 68 0 0 0 34 0	0 3 1 1 50 2124 1 1 0 0 51 1008	0 1 0 0 865 872 0 0	

Printed by Admin User at 04/21/2011 3:42 PM

Edupoint School District

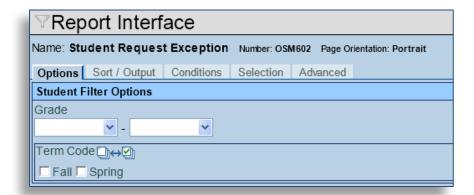
Page 1 of 2



## **OSM602 – Student Request Exception**

PAD Location: Synergy SIS>Mass Scheduling>Reports>Summary

The OSM602 report prints a list of students with less than a specified number of course requests or credits and with greater than a specified number of course requests or credits.

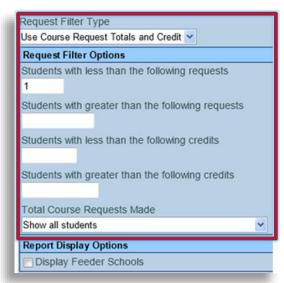


#### **Report Options:**

Grade: Enter a grade range to print results for. Blank prints for all grade levels taught at the school.

Term Code: Select the term code to print results.
Selecting "None" prints for all term codes listed.

NOTE: This report displays one of two Request Filter Options based on selected Request Filter Type.



Request Filter Type: Use Course Request Totals and Credit Request Filter Options: Filter report by entering number of

Students with less than the following requests
Students with greather than the following requests
Students with less than the following credits
Students with greater than the following credits

Filter report by selecting from the Total Course Requests Made dropdown.

Show all students

Show students with the correct number of requests only – The request filter option for requests or credits is required for this option.

Show students with too few or too many requests only Show students with too few requests only Show students with too many requests only

Request Filter Type: Use Period Range
Request Filter Options 2: Filter report by
selecting the range of periods in the Number of
Periods dropdowns



Report Display Options: Check to display the last school of attendance. If the student is new to the district the feeder school column will be blank.





# Hope High School Student Request Exception All Students

Year: 2012-2013 Report: OSM602

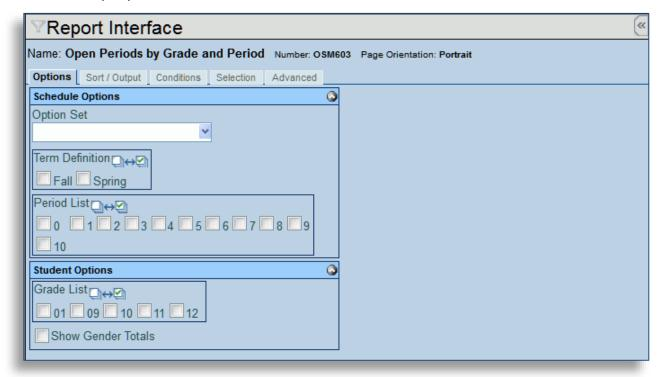
Student	Perm ID	Grade		Course Credits	Exception Reason	
Abbott, Billy C.	905483	12	15		Too Many Requests	
Abel, Albert R.	132683	12	9	7.00	Too Few Requests	
Acevedo, Ashley	901830	10	13	7.50	Too Many Requests	
Acosta, Eugene A.	873921	12	19	10.50	Too Many Requests	
Acosta, John A.	150265	11	7	4.00	Too Few Requests	
Acunia, Kenneth O.	110412	10	12	7.00	Too Many Requests	
Adair, Alan W.	871626	11	15	9.00	Too Many Requests	
Adair, Diane N.	903912	10	13	7.50	Too Many Requests	
Adair, Timothy S.	888621	11	14	9.50	Too Many Requests	
Adams, Albert L.	889844	11	15	9.50	Too Many Requests	
Adams, Bruce	142724	10	0	0.00	Too Few Requests	
Adams, Howard T.	873985	12	13	9.00	Too Many Requests	
Adams, Larry A.	889314	11	14	8.00	Too Many Requests	
Adams, Martin C.	887623	11	13	9.50	Too Many Requests	
Adams, Scott M.	939208	12	14	8.00	Too Many Requests	
Adams, Sean B.	877340	12	14	7.50	Too Many Requests	
Adams, Stephen J.	901622	10	14	8.50	Too Many Requests	
Adamski, Alan M.	872035	10	0	0.00	Too Few Requests	
Addington, Paula M.	871686	12	12	8.00	Too Many Requests	
Adkins, Ryan C.	924037	10	0	0.00	Too Few Requests	
Aelvoet, Jesse J.	944233	12	10	5.00		
Aguado, Bobby J.	943822	10	14	8.00	Too Many Requests	
Aguado, Karen C.	135319	12	14	9.50	Too Many Requests	
Aguilar, Carolyn C.	902692	10	14	8.50	Too Many Requests	
Aguilar, Roger F.	991071	12	0	0.00	Too Few Requests	
Aguilar, Stephen A.	108367	11	14	9.00	Too Many Requests	
Aguirre, Jason K.	952357	12	13	7.50	Too Many Requests	
Aguirre, Mary R.	952375	11	14	7.00	Too Many Requests	
Ahlstrom, Jack M.	888112	11	13	9.00	Too Many Requests	
Ahlstrom, Linda K.	120451	10	0	0.00	Too Few Requests	
Aitchison, Alice E.	871731	12	15	9.00	Too Many Requests	
Aitchison, Karen L.	902998	10	14	8.00	Too Many Requests	
Printed by Admin User at 01/14/2	2013 4:33 PM		Edu	point Scho	ol District	Page 1 of 8



#### OSM603 - Open Periods by Grade and Period

PAD Location: Synergy SIS>Mass Scheduling>Reports>Summary

The OSM603 report prints the total number of students for each term, rotation day (if applicable) and period that have an open period in their schedule.



#### **Report Options:**

Option Set: Select the option set to view results from.

Term Definition: Filter report output by the term definition as defined in School Setup.

Period List: Filters output by a period or selection of periods. Leave blank to include all periods on the report.

Grade List: Filters output by a grade level or selection of grade levels. Leave blank to include all grade levels on the report.

Show Gender Totals: Select the checkbox in order to see totals by gender for each grade level.





# Hope High School Open Periods by Grade and Period With Gender Totals

Year: 2012-2013 Report: OSM603

I erm	Definition	n: Fall			Ro	tation Da	iy: A														
	Student		0		1		2		3		4		5		6		7		8		9
Grd	Count	Female	Male	Female	Male	Female	Male F	Female	Male i	Female	Male F	emale	Male F	emale	Male I	Female	Male F	emale	Male I	Female	Male
09	1	1	0	1	0	1	0	1	0	1	0	1	0	1	0	1	0	1	0	1	0
10	1048	62	56	56	54	57	54	56	54	59	58	58	62	58	55	507	538	510	538	510	538
11	870	34	36	29	31	32	30	29	29	33	30	46	44	31	32	411	455	412	458	412	458
12	826	42	38	29	26	39	31	28	21	26	19	45	40	28	21	393	409	394	416	403	423

Tem	Definitio	n: Fall			R	otation Da	ay: O														
	Student		0		1		2		3		4		5		6		7		8		9
Grd		Female	Male	Female	Male	Female	Male	Female	Male	Female	Male	Female	Male	Female	Male	Female	Male	Female	Male	Female	Male
09	1	1	0	1	0	1	0	1	0	1	0	1	0	1	0	1	0	1	0	1	
10	1048	62	56	56	54	57	54	56	54	59	58	58	62	58	55	507	538	510	538	510	538
11	870	34	36	29	31	32	30	29	29	33	30	46	44	31	32	411	455	412	458	412	458
12	826	42	38	29	26	39	31	28	21	26	19	45	40	28	21	393	409	394	416	403	423

Term	Definitio	n: Fall			R	otation Da	зу: Е														
	Student		0		1		2		3		4		5		6		7		8		9
Grd		Female	Male	Female	Male	Female	Male	Female	Male	Female	Male	Female	Male	Female	Male	Female	Male	Female	Male	Female	Male
09	1	1	0	1	0	1	0	1	0	1	0	1	0	1	0	1	0	1	0	1	0
10	1048	62	56	56	54	57	54	56	54	59	58	58	62	58	55	507	538	510	538	510	538
11	870	34	36	29	31	32	30	29	29	33	30	46	44	31	32	411	455	412	458	412	458
12	826	42	38	29	26	39	31	28	21	26	19	45	40	28	21	393	409	394	416	403	423

Tem	n Definition	n: Spring	,		R	otation Da	ıy: A														
	Student		0		1		2		3		4		5		6		7		8		9
Grd		Female	Male	Female	Male	Female	Male	Female	Male	Female	Male	Female	Male	Female	Male	Female	Male	Female	Male	Female	Male
09	1	1	0	1	0	1	0	1	0	1	0	1	0	1	0	1	0	1	0	1	0
10	1048	68	63	58	56	56	57	56	55	60	61	58	61	57	57	505	535	510	538	510	538
11	870	39	42	29	30	32	30	30	29	33	30	46	44	33	33	395	448	412	458	412	458
12	826	38	35	28	22	41	31	27	20	27	19	43	39	27	20	374	394	394	416	403	423

Printed by Admin User at 11/05/2012 12:35 PM

Edupoint School District

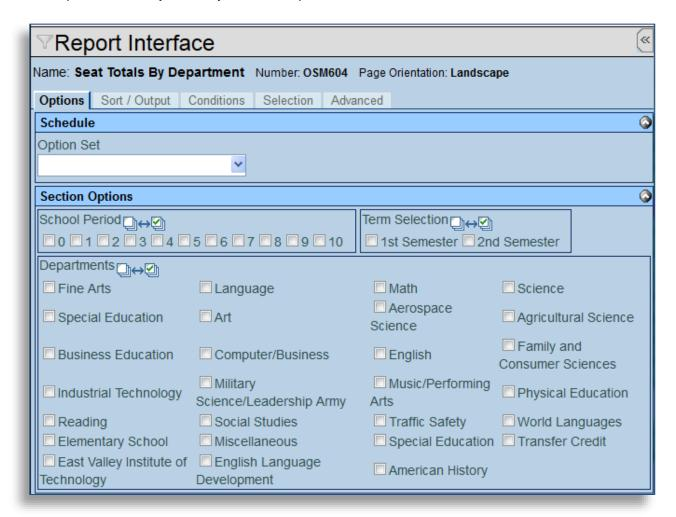
Page 1 of 2



# **OSM604 – Seat Totals By Department**

PAD Location: Synergy SIS>Mass Scheduling>Reports>Summary

The OSM604 report prints the total number of seats available and the total number of students in sections for each period in the day sorted by term and department.



#### **Report Options:**

Option Set: Select the option set to run,

School Period: Select periods to run or leave blank to print totals for all periods.

Term Selection: Select which term to run or leave blank to print for all terms. The terms listed are the same terms setup on the School Setup screen – Term Definition grid.

Departments: Select which departments to run. All of the sections for courses of the selected departments will print. Leave blank to see totals for all departments.





# Hope High School Seat Totals By Department

Year: 2013-2014 Report: OSM604

	Term: 1	st Seme	ester										
Department	# Of Sections	P0	P1	P2	P3	P4	P5	P6	P7	P8	P9	P10	Total Seats
	_	Max	Max	Max	Max	Max	Max	Max	Max	Max	Max	Max	
Aerospace Science	6	5		0	_	7	0		_	0	_	_	
Agricultural Science	3	_		28	_	0	0	_	0	0	_	0	_
American History	67	0	-	105		63	91	63	0	0			
Art	25	0		110		112	112	138	0	0			
Business Education	22	0		64	_	4	36	2		0			
co	1	0		0		0	0		25	0			
Computer/Business	11	0	30	30	95	60	60	30	0	0	0	0	305
Elementary School	95	28	378	389	527	387	455	154	1259	0	0	0	3577
English	106	103	449	456	436	442	422	370	116	0	0	0	2794
Family and Consumer Sciences	29	0	204	132	88	60	56	28	108	0	0	0	676
HE	2	0	30	30	0	0	0	0	0	0	0	0	60
Industrial Technology	27	0	117	114	122	112	86	24	43	0	0	0	618
Math	68	94	387	315	319	296	325	264	0	0	0	0	2000
Military Science/Leadership Army	2	2	2	0	0	0	0	0	0	0	0	0	4
Music/Performing Arts	19	135	90	170	195	130	157	30	0	0	0	0	907
NC	21	3117	1199	1279	1299	2249	1279	1119	0	0	0	0	11541
PA	5	0	0	30	30	30	30	30	0	0	0	0	150
Physical Education	51	80	233	220	258	144	145	1000	1	0	0	0	2081
Reading	5	0	30	50	30	30	0	0	0	0	0	0	140
SA	174	13	2140	2215	1613	2216	2218	2914	2	0	0	0	13331
Science	68	28	332	310	334	340	344	226	0	0	0	0	1914
Social Studies	55	124	246	275	214	246	184	182	225	0	0	0	1696
ST	1	0	0	0	0	28	0	0	0	0	0	0	28
TI	14	0	0	0	90	0	0	0	90	0	0	0	180
Traffic Safety	10	33	66	66	66	33	33	33	0	0	0	0	330
VTOA	1	0	40	0	0	0	0	0	0	0	0	0	40
VTOP	1	0	0	0	0	125	0	0	0	0	0	0	125
WE	1	0	_	0	_	0	0	0	100	0	_	_	
World Languages	35	0	_	234	116	127	148	142	0	0	_	0	
Total by School	925	3762	6517	6622	6111	7241	6181	6754	2102	0	_	_	

Printed by Brooks Sullivan at 08/16/2013 4:28 PM

Edupoint School District

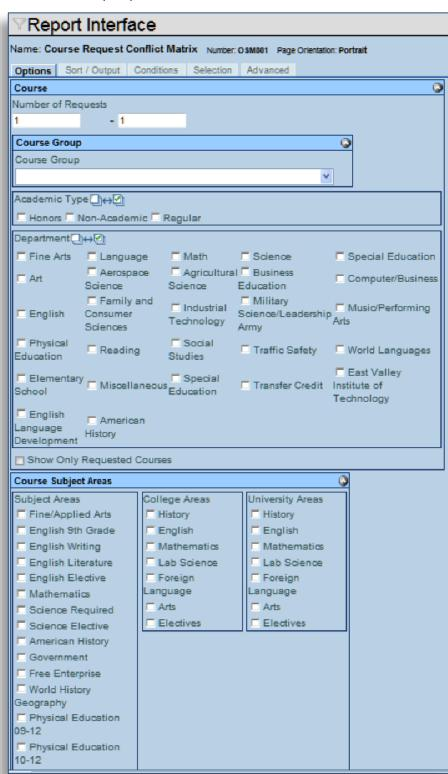
Page 1 of 4



#### **OSM801 – Student Request Exception**

PAD Location: Synergy SIS>Mass Scheduling>Reports>Summary

The OSM801 report prints a traditional conflict matrix.



#### **Report Options:**

Number of requests: Filter the report to show courses falling within a number range of requests.

Course Group: Filter the report to show only those courses within a particular course.

Academic Type: Filter the report to show courses of a particular range of academic types.

Department: Filter the report to show courses of a particular range of departments.

Show only requested courses: Selecting this checkbox will order the report to show only courses that have actually been requested by students.

Subject Areas: Filter the report to show only courses falling within a range of subject areas.

College Areas: Filter the report to show only courses falling within a range of college areas.

University Areas: Filter the report to show only courses falling within a range of university areas.



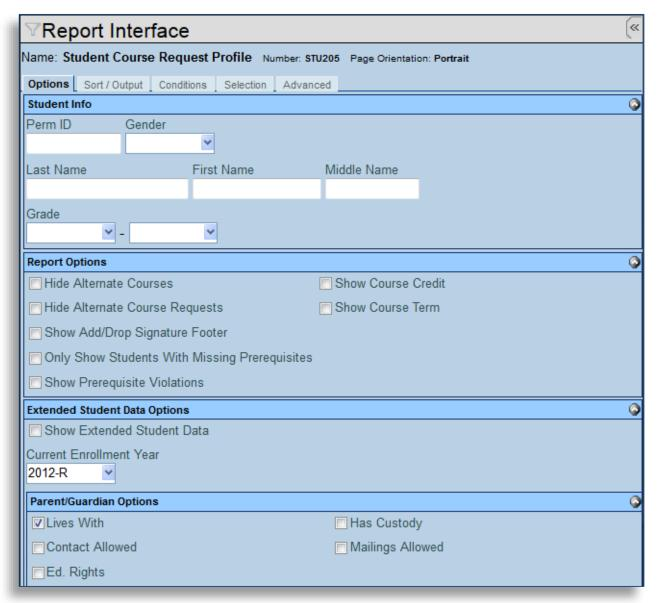
	School District							(			e F	ope <b>Requ</b> es wit	ues	t C	onf	lict	Ma		x					Re	port	os	1-20 <sup>-</sup> M801			
Crs ID	Course Title	AG31 <sup>A</sup>	R33 Al	R43	R54 Al	R58	R63 CE	EN09	91C E	N33	N40 E	EN52	N84 E	N86	N87 E	N88	S41 N	N A27	1A30 N	IA40	IA90 M	U80 P	POO PPO	PP70 2A	PP7	PP7	6 SC33	SC42	SC7 SC49	7W
AG31	Animal Science	1				1																		1						
AR33	Int Photo	_	1	1			1			1										- 1								1		
AR43	Int Ceramics		1	1			1			1										1								1		
AR54	Beg Jewelry				2				1		1									1			1						1	
AR58	Adv Jewelry	1				12		4		6			3							6				1				6		
AR63	Beg Drawing		1	1			1			1										1								1		
CB31	Vis Bas Prog I					4		6		6			3							6								6		
EN091C	9th Eng-Corr				1				21		21									21			21						21	
EN33	Prin Eng I		1	1		6	1	6		88		34	3	1	1	1	1		34	53	1	1				1	1 34	53	1	
EN40	Shakespeare				1				21		22							1		22			22		1		1		22	
EN52	Mythology									34		34							34								34	į.	1	
EN84	Journalism I					3		3		3			4							3								3		
EN86	Yearbook									1				1						1	1							1		
EN87	Newslab									1					1					1		1						1		
EN88	App Read III									1						1				1							1	1		
FS41	Culinary Arts 1									1							1									1		1		
MA27	Algebra I										1							1		1			1		1		1		1	
MA30	Geometry									34		34							34								34	i	1	
MA40	Algebra II		1	1	1	6	1	6	21	53	22		3	1	1	1		1		75	1	1	22		1		2	52	22	
MA90	Math Standards									1				1						1	1							1		
MU80	Concert Band									1					1					1		1						1		
PP00	Functional Math				1				21		22							1		22			22		1		1		22	
PP02A	Prin Of Eng	1				1																		1						
PP702	English										1							1		1			1		1		1		1	
PP75	Am History I									1							1									1		1		
PP76	Am Govt									1	1					1		1		2			1		1		2	. 1	1	
SC33	Earth Science					•		•		34		34	•						34	=0							34		1	
SC42	Life Science		1	1		6	1	6		53			3	1	1	1	1			52	1	1				1	•	53		
SC49	Biology				1				21	1	22	1						1	1	22			22		1		1 1		23	
SC77W2	De Chemistry								24	1	22					1				1			20				1	1	22	
SS21	World Hist/g				1				21	22	22	22						1	22	22			22		1		1	,	22	
SS34	Amer History I									33		33							33								33	,	1	
SS35	Amer History II		4			e	1	c		E2			2	4	4	4	4			E2	1	1				1	1	F2		
SS51	Am Govt 123		1	1		6	7	6		53			3	1	1	1	1			52	1	1				1		53		
SS57 WL18	Prin&prac Econ	1				7				1				1						1	4			1				1		
VVLIO	Am Sign Lang I									1				-						-	1							1		



#### STU205 - Student Course Request Profile

PAD Location: Synergy SIS>Mass Scheduling>Reports>Individual

The STU205 report prints a course request profile of an individual student or students.



# **Report Options:**

Student Info: Filter report output to include just the specified student information.

Report Options: Check the report options to display or not display. If Show Prerequisite Violations is checked and the Master Schedule Builder option set has the option 'Run Prerequisite Check' selected, the scheduling run will stop If there are violations. The report will display the violations.

Extended Student Data/ Parent/Guardian Options: Check Show Extended Student Data to display home and mail addresses and to display a Parent/Guardian Options selected.





# Hope High School

Year: 2013-2014

tudent Name: Applegate, Sharon D.		Perm ID: 171008		Gen: Grade F 11		Date: /01/1995		
Periods to Schedule: Schedule Team to	n:	,	Sched	ule House:	'			
Current School: Hope High School		Current Gra	ade: C	urrent Homeroom:	Phone: 480-555-1	234		
Home Address: 2517 E Jensen St Tempe, AZ 85662		Mail Addres 2517 E Tempe	Jensen					
Parent/Guardian								
Mother Applegate, Betty								
Father								
Applegate, Nicholas								
Course Requests								
Course	Alternate Course	Term	Course Credit	Pref. Teacher	Term Override	Preferred Term		
Algebra II ()	0	YR	1.000					
Algebra II () Prereq Violation: (MA272-Algebra I)	0	S2	0.500					
American Government ()	0	\$2	0.500					
Beg Drawing ()	(Beg Photo)	\$2	0.500	Atwood S., S.		S1		
Cheerleading ()	0	S2	0.500		S1	YR		
Chemistry ()	0	YR	1.000					
Chemistry ()	0	S2	0.500					
Creative Wrt ()	0	S2	0.500					
Int Drawing ()	0	YR	0.500					
Trig/collg Math ()	0	\$2	0.500					
Trig/Pre-Calc () Prereq Violation: (MA42-Trigonometry)	0	\$2	0.500					
Alternate Course Requests								
Priority Course								
1 (Expl Facs)								
2 (Child Dev I)								
3 (Colorgrd/drill)								
4 (Colorgrd/drill)								
DROP		ADD						
Parent/Guardian Signature:								

Printed by Brooks Sullivan at 08/16/2013 11:18 AM

Edupoint School District

Page 1 of 1







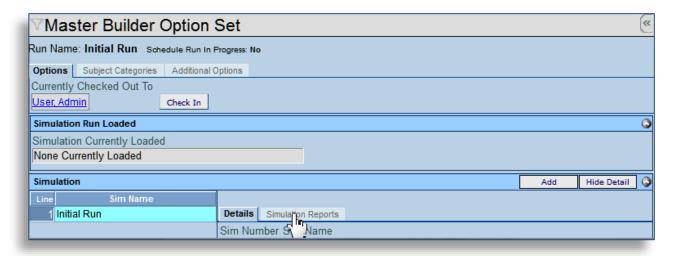
# Master Schedule Builder Reports within Mass Scheduling

#### **Accessing Master Schedule Builder Reports**

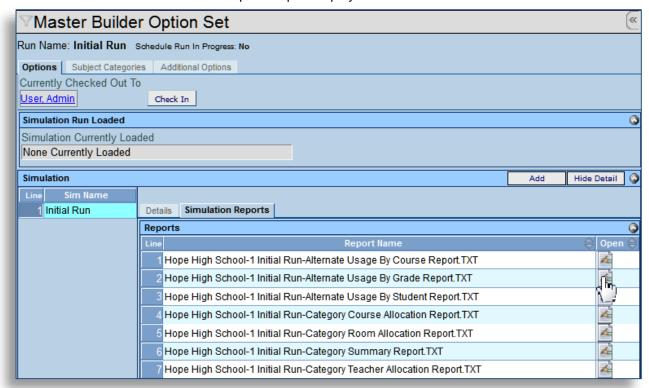
Reports for Master Schedule Builder are accessed from within the Master Schedule Builder Option Set, unlike most other Synergy SIS reports. Master Schedule Builder offers over thirty reports. Each report can be printed as a text file.

PAD Location: Synergy SIS> Mass Scheduling> Schedule Control.

- Click on appropriate Master Schedule Builder Option Set. Master Builder Option Set screen opens.
- Click Show Detail on Simulation bar.



- · Click Simulation Reports tab.
- Click and on line of desired report. Report displays.





#### 01 - Alternate Usage By Course Report - AUBCR

Synopsis: Main Section

This report shows students that are scheduled for at least one alternate. The report is sorted by primary course request and then by student name. An asterisk (\*) beside one of the alternate columns, indicates the alternate, for which the student is scheduled. Number of scheduled alternates, for the primary course, is shown at the bottom of each course. School level totals are shown at the end of the report.

**NOTE**: Please see the end of the generated report for more information.

#### **Report Details:**

Student ID: An asterisk (\*) beside the student ld indicates a conflict schedule.

Grade Level: Student's grade level.

Primary Request: Student's primary/original course request.

Request Priority: The priority level of the primary course request (Required/Elective/Optional). Note that if student does not choose a priority, the priority shown is the default from the course. An asterisk (\*) beside the Priority indicates student's choice. Bear in mind that if course level priority is changed, the student specific priority does not change. Required plus Elective requests constitute core requests. Optional requests are courses that are not mandatory, for example study hall type courses, or extracurricular activities. The system gives more weight to Required, then Electives, and finally Optional requests are last to be scheduled.

Student Alt.: Student's specific alternate to their primary request. Note that different students may request different alternate for the same primary request. An asterisk (\*) is shown beside the course, if student is scheduled for the course (student level alternate).

Course Alt.: Course level alternate. Course level alternates are considered for all students who requested the course, but did not select a specific alternate. An asterisk (\*) is shown beside the course, if student is scheduled for the course (course level alternate).



								_
Hope High School Initia:	l Run Altern	ate Us	age By C	ourse Report	AUBCR	11/5/20	12 12:54	₽M
Student				Request			ourse	
Name	Id	Level	Request	Priority		Alt.	Alt.	
Labianca, Douglas	888763*	11	AR40	Elective	IT	71*		
Number of scheduled alt	tornatos for	cours	ο Δ <b>R</b> 4Π =	: 1.				
Scheddled di		cour 3	- 11110					
Barnes <sub>1</sub> Katherine	979559*	70	AR41	Elective	EN	84≭		
Beus, Julie	<b>147248</b> ≭	70	AR41	Elective	FS	4□*		
Jones, Catherine	887732*	11	AR41	Elective	FS	5].≭		
Number of scheduled al	ternates for	cours	e AR41 =	: 3				
Rhoton, Lawrence	869042*	10	AR43	Elective	FS	4 <b>0</b> *		
Number of scheduled alt	ternates for	cours	e AR43 =	: 1.				
Helms, Gerald	945793*	11	AR56	Elective	PE	762*		
Number of scheduled alt	ternates for	cours	e AR56 =	: 1				
Aguiları Carolyn	*5P450P	10	ARL3	Elective		<b>6</b> 0≭		
Smith, Juan	903518*	70	AR63	Elective	IT	91*		
Number of scheduled al	ternates for	cours	e AR63 =	. 5				
Robles <sub>1</sub> Mark	922499*	70	BE39	Elective	EN	75*		
Number of scheduled al	ternates for	cours	e BE39 =	: <u>]</u>				
Allen, Sandra	901631*	10	CBIO	Elective	ZT	322*		
Allen <sub>1</sub> Tammy	901931*	70	CB10	Elective	PE	561≭		
Andresen Harry	971678*	70	CB10	Elective	IT	<b>ե</b> ].≭		
Dominguez, Denise	928041*	11	CB10	Elective	FS.	43 <b>*</b>		
Goodwin - Samuel	904131*	70	CB10	Elective	PE	762≭		
Hale, Lawrence	902965*	70	CB10	Elective	IT	<b>62</b> ≭		
Hendershott  Cynthia	407056*	70	CB10	Elective	PE	472*		
Heward, Shirley	101151*	70	CB10	Elective		52 <b>*</b>		
Petroff Jerry	407755*	70	CB70	Elective		<b>Ь</b> ]∗		
Robles Kevin	902964*	70	CB70	Elective		4]*		
Rogers Brian	901972*	70	CB70	Elective		43 <b>*</b>		
Stephenson, Joshua	887629*	70	CB70	Elective		54*		
Tackett - Heather	102708*	70	CB70	Elective		90*		
Torres, Diane	904231*	70	CB70	Elective		84*		
Tumey Ashley	904540*	70	CB10	Elective	PE	781*		
			Page	<u> 1</u>				



#### 02 - Alternate Usage By Grade Report- AUBGSR

Synopsis: Main Section

This report shows students that are scheduled in at least one alternate. The report is sorted by grade level and by student name. An asterisk (\*), beside the alternate columns, indicates the alternate the student is scheduled for. Total number of alternates scheduled for each grade is shown at the end of each grade. Total number of students, with at least one alternate assigned, is also shown for each grade level. Total number of students in the school, scheduled with at least one alternate, is shown at the bottom of the report.

**NOTE:** Please see the end of the generated report for more information.

#### **Report Details:**

Student ID: An asterisk (\*) beside the student Id indicates a conflict schedule.

Grade Level: Student's grade level.

Primary Request: Student's primary/original course request.

Request Priority: The priority level of the primary course request (Required/Elective/Optional). Note that if student does not choose a priority, the priority shown is the default from the course. Required plus Elective requests constitute core requests. An asterisk (\*) beside the Priority indicates student's choice. Bear in mind that if course level priority is changed, the student level priority, remains the same. Optional requests are courses that are not mandatory, for example study hall type courses, or extracurricular activities.

Student Alt.: Student's specific alternate to their primary request. Note that different students may request different alternate for the same primary request. An asterisk (\*) is shown beside the course, if student is scheduled for the course (student level alternate).

Course Alt.: Course level alternate. Course level alternates are considered for all students who requested the course, but did not select a specific alternate. An asterisk (\*) is shown beside the course, if student is scheduled for the course (course level alternate).



Student			Primary		Student	Course
Name	Id	Level	Request	Priority	Alt.	Alt.
guiları Carolyn	*569506	10	ARL3	Elective	FSLO*	
llen <sub>a</sub> Aaron	<b>\$92938</b>	10	IT91	Elective	PE761*	
llen <sub>1</sub> Sandra	901631*	70	CB10	Elective	<b></b> \$55E2T	
llen <sub>a</sub> Tammy	901931*	70	CB10	Elective	PE561*	
Indresen, Harry	971678*	10	CB10	Elective	IT61*	
rellano, Lisa	904050*	10	PE761	Elective	*12E2T	
Barnesı Katherine	979559*	10	AR41	Elective	EN84*	
Beus, Julie	147248*	10	AR41	Elective	FS40*	
Black, Wanda	904780*	10	EN74	Elective	FS4 <b>1</b> ∗	
Brown Mary	921056*	10	FS41	Elective	PE532*	
alevai, Norma	902647*	10	CBll	Elective	FS40*	
Shormley, Elizabeth	904991	10	MU29	Elective	FSLO*	
Goodwin  Samuel	904131*	10	CB10	Elective	PE762*	
Hale Lawrence	902965*	10	CB10	Elective	IT62*	
Hendershott Cynthia	407050*	70	CB10	Elective	PE472*	
Heward, Shirley	101151*	70	CBTO	Elective	BE52*	
Hoffman, Denise	*85280P	70	FS51	Elective	FS43*	
Nonteverde jr Sean	902651*	70	FS40	Elective	BE53*	
Jalmer, Doris	967305*	70	CBll	Elective	IT91*	
etroff, Jerry	407755*	70	CBJD	Elective	IT61≭	
Reilly, Bobby	994740*	70	CBTQ	Elective	IT54*	
Rhoton, Lawrence	869042*	70	AR43	Elective	FS40*	
Robles, Kevin	902964*	70	CBJD	Elective	FS47*	
Robles: Mark	922499*	70	BE39	Elective	EN75*	
		70	IT91	Elective	IT61*	
Rodricks, Bruce	902635 <b>*</b> 901972 <b>*</b>		CBJD	Elective		
Rogers, Brian		10			FS43*	
Romney, Nicole	951660*	70	FSL3	Elective	PE532*	
Roosa, Carolyn	110406*	10	OPA9 SPTI	Elective	FS52*	
Rota, Craig	901979*	10		Elective	IT54*	
Sanchez, Paula	755066*	10	PE531	Elective	PE761*	
Schicker, Phyllis	991809*	70	PA90	Elective	FSL0*	
Short, Jane	923857*	70	PE532	Elective	FS60*	
Smith, Chris	900847*	70	CB75	Elective	IT71*	
Smith, Juan	903518*	70	ARL3	Elective	#FTI	
prouse, Deborah	903186*	70	FS43	Elective	FS60*	
Steele, Kimberly	887642*	70	CBJJ	Elective	FS40*	
Stephenson, Joshua	887629*	70	CB70	Elective	IT54*	
Stocker, Kelly	904533*	10	PE531	Elective	FS40*	
Straub, Ernest	904132*	70	ITLL	Elective	IT54*	
Tackett, Heather	102708*	70	CB70	Elective	*0PA9	
Ceague, Ann	143045*	70	FS51	Elective	FSLO*	
orres, Diane	904231*	70	CBJO	Elective	EN84*	
umey a Ashley	904540*	70	CBIO	Elective	PE781*	
Jaldie Donna	966551*	70	PE762	Elective	PE532*	
Jillhelm, Andrew	902994*	70	CB10	Elective	FS4 <b>l</b> ∗	
Number of alternate re	quests sched	uled f	or grade	10 = 45	alternate = 4!	

Page 1



#### 03 - Alternate Usage By Student Report - AUBSR

The purpose of the Category Rooms Allocation Report is to identify allocations and scheduling issues related to rooms. The report lists each subject category and the rooms assigned to them.

This report can help identify areas where a shortage of rooms is causing scheduling problems. Key numbers to look at are Requested Percentage and Scheduled Percentage. If Requested Percentage is less than 100%, it generally indicates the rooms are shared with other subject categories. If Scheduled Percentage is less than 100%, it indicates that some courses in the category were scheduled without rooms.

**NOTE:** Please see the end of the generated report for more information.

#### **Report Details:**

Category: Subject Category from the Option Set.

No. Crs's: Number of courses in the category.

No. Sec's: Number of sections for all courses in the category.

Period Load: Requested number of periods for all sections of all courses in the category.

Room: Number of rooms assigned to the sections of the courses in the category.

Avail Load: Maximum number of periods for which the rooms in use by the category can be assigned.

Req. Load: Requested or required number of periods for the room to be scheduled for in that subject category.

Req. Pct: Percentage of the periods available for the rooms requested for the category. If over 100%, it indicates a shortage of rooms. A percentage of less than 100% may indicate that the rooms are shared between categories.

Sched Load: Number of periods the rooms are scheduled.

Sched Pct: Percentage of the room's average number of periods that have been schedule. The percentage may be over 100% if the room is used by multiple categories, and may indicate that courses were scheduled without rooms.

Util. Pct: Percentage of the room's availability utilized by the category.



Hope High School Initial	Run Alte	rnate	Usage By	Student Report	AUBSR	11/5/201	2 12:54	PM
Student	Student	Grade	Primary	Request	Stud	ent Cour	rse	
Name	Id		Request			t. Alt		
Aguilar Carolyn	<b>*</b> 5P450P	10	AR63	Elective	FSLO	*		
Allen Aaron	<b>*</b> 869599	70	IT91	Elective	PE76	].≭		
Allen Sandra	901631*	70	CBIO	Elective	SEZT	2*		
Allen Tammy	901931*	70	CBTO	Elective	PE56	].≭		
Andresen Harry	971678*	70	CBJO	Elective	IT61	*		
Arellano Lisa	904050*	70	PE761	Elective	EZT	].≭		
Barnes Katherine	979559*	70	AR41	Elective	EN84	*		
Beus Julie	147248*	70	AR41	Elective	FS40	*		
Black Wanda	904780*	70	EN74	Elective	FS41	*		
Blasdell Todd	873622	75	IT72	Elective	IT93	*		
Brown Mary	923056*	70	FS41	Elective	PE53	2≭		
Dominguez Denise	928041*	77	CBTO	Elective	FS43	*		
Falevai Norma	902647*	70	CBJJ	Elective	FS40			
Garcia Jane	117203	11	FS42	Elective	HE92	*		
Gauger Jeffrey	889551*	11	PE562	Elective	IT61	*		
Ghormley Elizabeth	90499ኌ≭	70	MU29	Elective	FSLO	*		
Goodwin Samuel	904131*	70	CB70	Elective	PE76	2≭		
Hale Lawrence	902965*	70	CB10	Elective	ITLZ	*		
Helms Gerald	945793*	11	AR56	Elective	PE76	2*		
Hendershott Cynthia	407056*	70	CBTO	Elective	PE47	'2≭		
Heward Shirley	101151*	70	CB70	Elective	BE 52	*		
Hoffman Denise	*85580P	70	FS51	Elective	FS43			
Ingham Stephanie	886414*	77	FS42	Elective	FS63	*		
Jones Catherine	887732*	11	AR41	Elective	FS51			
Labianca Douglas	888763*	11	AR40	Elective	IT71			
Monteverde jr Sean	902651*	70	FS40	Elective	BE53			
Palmer Doris	467305*	70	CBll	Elective	IT91			
Petroff Jerry	407755*	70	CBJO	Elective	IT61			
Reeder Denise	877895*	75	ENAD	Required	EN52			
Reilly Bobby	994740*	70	CBIG	Elective	IT54			
Rhoton Lawrence	869042*	70	AR43	Elective	FS40			
Robles Kevin	902964*	70	CBTO	Elective	FS41			
Robles Mark	922499*	70	BE39	Elective	EN75			
Rodricks Bruce	902635*	70	IT91	Elective	IT61			
Rogers Brian	901972*	70	CBTO	Elective	FS43			
Romney Nicole	951660*	70	FSF3	Elective	PE53			
Roosa Carolyn	110406*	70	PA9D	Elective	FS52			
Rota Craig	901979*	70	IT92	Elective	IT54			
Sanchez Paula	755066*	70	PE531	Elective	PE76			
Schicker Phyllis	*20862	70	PA9D	Elective	FSLO			
Short Jane	923857*	70	PE532	Elective	FSLO			
Smith Carl	923433	75	ENAD	Required	EN52			
Smith Chris	900847*	70	CB75	Elective	IT71			
Smith Juan	903518*	70	AR63	Elective	IT91			
Sprouse Deborah	903796*	70	FS43	Elective	FSLO			
Steele Kimberly	887642*	70	CB77	Elective	FS40			
Stephenson Joshua	887629*	70	CBTO	Elective	IT54	*		



#### 04 - Category Courses Allocation Report - CCAR

The purpose of the Category Courses Allocation Report is to verify that all courses are listed under the correct category, that each course time structure is correct and that the number of students requesting, and scheduled, in each course is reasonable.

This report lists all active district courses, sorted alphabetically by Course ID and grouped by Subject Category.

#### **Report Details:**

Category Name/Course Title: Subject Category from the Option Set.

Num Mtg. Pers: Resolved number of meeting periods. It is inherited from higher level or overridden at that level. Most classes meet for a single period, doubleor triple period classes are rare but not unusual.

For example; if Math category classes might meet for a single period for all Math courses. You only need to override courses that are different from this norm. An asterisk (\*) beside the number indicates that it was specified or overridden at that level. Totals represent the sum of values for each column, except the ReqPct%

**NOTE:** It is advisable to only override this field in lower levels, when it is necessary. This allows you to change the structure of your courses quickly and with minimal input. By changing the higher levels, the lower levels would inherit that, if it is not overridden.

An asterisk (\*) beside the number indicates that it was specified/overriden at that level.

Num Mtg. Days: Number of meeting days in the scheduling cycle for each section/class. i.e. in a M-F (5-day cycle) if each class meets every day of the week, then the number shown is 5. In the above example if clases meet 3 out of 5 days (i.e. Monday, Wedmesday, Friday) then the number shows as 5. Similarly in an A/B type of school (2-day cycle) the number would be 1 or

2 depending on whether classes meed in one day or both days. An asterisk (\*) beside the number indicates that it was specified or overridden at that level (similar to above). Num Mtg. Trms: Number of meeting terms in the scheduling cycle for each section.

Req. # of Sec's: Number of sections for the course (computed by stytem or provided by you). Verify that the number of sections/classes is what you expect.

Req. Per Load: Required/Requested number of periods, for all sections of the course. This number is computed as follows: number of sections X mtg terms X mtg days x mtg periods.

Sched Per Load: Scheduled number of periods for all sections of the course. 'Total' represents all sections for all courses.

Num Stu Req: Number of student course requests for the course. 'Total' represents all requests for all courses.

Sched Num Req: Number of scheduled courses requests. 'Total' represents the number of course requests scheduled for all courses.

% Sched Reg: Percentage of students' course requests that were schedule.



King High School I	nitial	Run Ca	ategoi	ry Coi	urse Al	llocati	on Rep	oort (	CAR	12/13/	/2012 (	2:08 PM
Category Name/ Course Title			_	Mtg	Req'd # of Sec's	# of	Req Per Load	Sched Per Load	Num Stu Req		Req	Num of Confl
School	Totals	]*	].*	]*	1460	1460	1460	1460	25271	20978	83%	4293
-Agricultural Scie	nco											
Ag Co Op	lice	1	1	ı	1	ı	1	1	22	21.	95.5%	ı
Ag Co-Op Ed		ī	ī.	ī	ī	ī	ī	ī	55	55	100%	ő
Ag Co-Op Ed		ī	ī	ī	ī	ī	ī	ī	22	22	100%	Ō
Ag Engin/tech 1		1	1	ī	1	ī	1	ī	9	9	100%	0
Agri Eng Tech I		1	1	l.	1	l	1	1	9	8	88-9%	1
Animal Sci		1	1	1	1	l	1	1	70	65	92.9%	5
Animal Science		1	1	1	1	l	1	1	0	0	0%	0
Animal Science		7	1	1	4	4	4	4	68	68	700%	0
Appl Biol Sys		1	1	l l	1	1	1	1	93		98 - 9%	7
Appl Biol Syst		1	1	7	6	6	6	6	92	92	700%	0
Aquaculture		7	1	7	1	1	<u>1</u>	7	37		51.6%	15
Aquaculture		7	7	7	3	3	3	3	37	37	700%	0
Ex Of Ag		7	l l	7	1	7	7	7	2	2	700%	0
Expl Agric		7	Ţ.	Ţ.	1	7	7	7	5	2	700%	0
Ind Study		1. 1.	]. ].	]. ].	1 1	].	] ]	] ]	0 n	0 N	0% 0%	0
Intro Ag Sci Intro Ag Scienc		] Ti	ار بر	J' П	7	7	J.	7	U	n n	0%	П
Landscape D&m I		]. ].	7	7	7 1	7	7	7	27	_	88.9%	3
Plant Sci		1	1	1	5	5	5	5	27	27	100%	ח
Plant/animal Sc		ī	ī.	ī	1	ī	ī	ī	55		81.8%	4
Prin Prac Econ		ī	ī	ī	ž	ž	ž	ž	11		27.3%	ä
Prin&prac Econ		ī	ī	ī	5	5	5	5	51	51	100%	Ö
Veterinary Sci-		ī	ī	ī	5	5	5	ē	10	10	100%	0
Veterinary Tech		1	1	l.	1	l	1	1	10	10	100%	0
	Totals	1	1	1	38	38	38	38	P37	593	94%	38
-ALSI												
Allied Signal	Totals	l l	]. ].	l l	1 1	] ]	l l	1. 1.	0	0 N	0% 0%	0 0
	locals	П	П	Ъ	П	П	Т	ц	U	U	U.2	Ш



#### 05 - Category Room Allocation Report - CARAR

The purpose of the Category Room Allocation Report is to identify allocations and scheduling issues related to rooms. The report lists each subject category and the rooms assigned to them.

This report can help identify areas where a shortage of rooms is causing scheduling problems. Key numbers to look at are Requested Percentage and Scheduled Percentage. If Requested Percentage is less than 100%, it generally indicates the rooms are shared with other subject categories. If Scheduled Percentage is less than 100%, it indicates that some courses in the category were scheduled without rooms.

#### **Report Details:**

Category: Subject Category from the Option Set.

No. Crs's: Number of courses in the category.

No. Sec's: Number of sections for all courses in the category.

Period Load: Requested number of periods for all sections of all courses in the category.

Room: Number of rooms assigned to the sections of the courses in the category.

Avail Load: Maximum number of periods for which the rooms in use by the category can be assigned.

Req. Load: Requested or required number of periods for the room to be scheduled for in that subject category.

Req. Pct: Percentage of the periods available for the rooms requested for the category. If over 100%, it indicates a shortage of rooms. A percentage of less than 100% may indicate that the rooms are shared between categories.

Sched Load: Number of periods the rooms are scheduled.

Sched Pct: Percentage of the room's average number of periods that have been schedule. The percentage may be over 100% if the room is used by multiple categories, and may indicate that courses were scheduled without rooms.

Util. Pct: Percentage of the room's availability utilized by the category.



vine uiek Cebesi Teirisi Su		D	111			D 127	2/2011 1	1.76		
King High School Initial Ru	n Category	KOOMS	ALIOCA	tion Rep	ort CARA	R 12/	2/2011 1	11:26 /	М	
category	No. Crs's	No. Sec's	Period Load	Room	Avail Load			Sched Load	Sched Pct	Util. Pct
school Aerospace Science	120 10	225 10	225 10	P64 Totals	180 180	10 10	5.6% 5.6%	10 10	100% 100%	5.6% 5.6%
Agricultural Science	24	46	46	313 922 923 924 Totals	180 180 180 180 720	11.5 11.5 11.5 11.5 46	6.4% 6.4% 6.4% 6.4% 6.4%		173.9% 165.2% 34.8% 26.1% 100%	11.1% 10.6% 2.2% 1.7% 6.4%
American History	76	128	128	126 210 215 217 234 236 300 406 Totals	180 180 180 180 180 180 180 180 1440	16 16 16 16 16 16 16 16 16	8. 9% 8. 9% 8. 9% 8. 9% 8. 9% 8. 9% 8. 9% 8. 9%	12 20 20 18 20 20 7 11 128	75% 125% 125% 112.5% 112.5% 125% 43.8% 68.8% 100%	6.7% 11.1% 11.1% 10% 11.1% 11.1% 3.9% 6.1% 8.9%
Art	24	187	187	304 310 312 503 504 Totals	180 180 180 180 180 900	37.4 37.4 37.4 37.4 37.4 37.4	20.8% 20.8% 20.8% 20.8% 20.8% 20.8%	20 47 40 40 40 187	53.5% 125.7% 107% 107% 107% 100%	11.1% 26.1% 22.2% 22.2% 22.2% 20.8%
Business Education	17	52	52	136 142 STU Totals	180 180 180 540	17.3 17.3 17.3 52	9.6% 9.6% 9.6% 9.6%	16 24 12 52	92.3% 138.5% 69.2% 100%	8.9% 13.3% 6.7% 9.6%
Computer/Business	16	26	26	131 135 137 Totals	180 180 180 540	8.7 8.7 8.7 26	4.8% 4.8% 4.8% 4.8%		46.2% 184.6% 69.2% 100%	2.2% 8.9% 3.3% 4.8%



#### 06 - Category Summary Report - CSR

The purpose of this report is to quickly verify that all subject categories are scheduled as expected. Check the percentage column, under courses, teacher, rooms, and students. A percentage less than 100% signifies that something is not scheduled as expected. This may be normal for students, since some conflicts are often expected, but need to be investigated for resources. Category Teachers Allocation, Category Rooms Allocation, Course Teachers Allocation, and Course Room Allocation reports can provide more detail.

#### **Report Details:**

Subject Category Name: Subject Category from the Option Set. The period (.), preceding category name, denotes levels. One period (.) is shown for every sub-category level below the root.

#### Course:

Req # of Crs: Required/requested number of courses, under this category.

Reg # of Sec Required/requested number of sections, for all courses in the category.

Sched # of Sec: Number of sections scheduled, for all courses in the category.

Sched # of Sec%: Percentage of sections scheduled for this category.

#### **Teachers:**

Num of Tchrs: Number of teachers allocated/available to teach all courses in the category.

Opt Num of Sec: Optimum/Average number of sections to be scheduled for all teachers in the category. This number may be a fractional value.

Sched # of Sec: Actual number of sections scheduled with teachers of this category.

Sched # of Sec%: Percentage of sections scheduled with teachers for the category.

#### Rooms:

Num of Rooms: Number of rooms allocated to the category. Note that rooms may have beed shared by multiple categories.

Opt Num of Sec: Optimum/Average number of sections to be scheduled with rooms in this category.

Sched # of Sec: Actual number of sections scheduled with rooms in the category.

Sched # of Sec%: Percentage of sections scheduled with rooms in the category.100% means room(s) are scheduled for every section in the category.

#### Students:

Num of Req: Number of students requests for all courses in the category.

Sched # of Reg: Number of students requests scheduled for all courses in the category.

Sched # of Req%: Percentage of students requests scheduled, for all courses in the category.

Stu Req%: Percentage of students' course requests scheduled for the category. 100% means every student course request was satisfied.



King High School Initial Run		(	ategor	y Summ	ary Rep	ort CS	R				]	2/13/2	075 5:0	9 PM	
Subject Category Name	Req #of Crs		Sched #of	Sched #of	Num of Tchrs		Sched #of	Sched #of	Num of Rooms		Sched #of			udents Sched #of Req	
School	755	1460	1460	100%	0	1450.	1433	98-8%	258	1451.	1451	100%	25271	20978	83%
-Agricultural Science	24	38	38	100%	7	38	38	100%	7	37-99	38	100%	P37	593	94%
-ALSI	1	1	1	100%	1	1	1	100%	5	1	1	100%	0	0	0%
-Art	23	43	43	100%	9	43	43	100%	18	43	43	100%	P <b>9</b> 5	689	101%
-Aerospace Science	10	17	17	100%	1	17	17	100%	3	17	17	100%	136	83	P7%
- AT	1	1	1	100%	1	1	1	100%	1	1	1	100%	0	0	0%
- AV	Ь	9	9	100%	4	9	9	100%	4	9	9	100%	555	579	98.2%
-Business Education	17	55	55	100%	9	55	55	100%	13	55-00	55	100%	180	169	93.9%
-Computer/Business	16	57	57	100%	11	57	57	100%	13	57-00	57	100%	536	703	43.6%
.cc	1	1	1	100%	1	1	1	100%	5	1	1	100%	0	0	0%
-CCPD	1	1	1	100%	1	1	1	100%	1	1	1	100%	0	0	۵٪
-CCD2	1	1	1	100%	1	1	1	100%	1	1	1	100%	0	0	O%
·CC22	5	5	5	100%	1	5	5	100%	5	5	5	100%	0	0	0%
- CCEN	1	1	1	100%	1	1	1	100%	5	1	1	100%	0	0	۵٪
-Elementary School	143	205	205	100%	68	205	205	100%	72	204-9	205	100%	2468	1980	80.2%
-English	43	130	130	100%	43	130	130	100%	44	130	130	100%	2942	2669	90.7%
-Family and Consumer Sciences	32	40	40	100%	9	40	40	100%	13	40-00	40	100%	453	410	90.5%
				Р	age	1									



#### 07 - Category Teacher Allocation Report - CATA

The purpose of the Category Teacher Allocation Report is to identify allocations and scheduling issues related to staffing.

The Category Teachers Allocation Report is helpful in identifying staffing issues, by subject category. Please pay particular attention to optimum and scheduled values. Optimums are, normally, computed by the system based on the input provided by you.

#### **Report Details:**

Category Name: Category/sub-category name, for which statistics are shown. The number of periods (.), preceding the sub-category name, denotes the level.

Allocated Teacher Name: List of candidate teachers to teach the courses under the category, is shown in this column. Please verify that each subject category is staffed by sufficient and appropriate teachers. Teachers may be inherited from higher category levels by default. Each level may add teachers to the list or an exclusive list may be provided at any level. A plus sign (+) indicates that the teacher is added at the level shown.

Num of Crs's: Number of courses under this category that may be taught by the teacher.

Req Min# Sec's: Requeste/required minimum number of sections to schedule for a teacher to teach in the category. This number is calculated by the system if one is not provided (Category-Teatcher Constraint). If a value is not provided, then the Course-Teacher Constraints are used to derive this minimum. The system attempts to honor this minimum, but it may not be able to do so.

Req Max# Sec's: Requested/required maximum number of sections to schedule for teacher to teacher in the category. This number is calculated by the system if one is not provided (Category-Teatcher Constraint). If a value is not provided, then the Course-Teacher Constraints are used to derive this maximum. Note that maximum is always observed, barring any rules that ignores it.

Opt # of Sec's: Optimum number of sections that we expect the teacher to teach for all courses in the category. This number is computed by the system, in order to fulfill staffing for all courses in the category. This optimum is an average, computed as the total number of sections divided by totl number of teachers available. This number may be fractional if total number of sections is not divisible by the total number of teachers available.

Sched # of Sec's: Scheduled number of sections scheduled for all courses in the category. An asterisk (\*) beside this number signifies that either minimum or maximum was violated.

Min Period Load: Minimum Period Load for a teacher to teach all courses in the category. It may be provided by users if needed (Category-Teacher Constraint). If one is not provided then system derives this number using Course-Teacher Constraints, if any. The system attempts to honor this minimum, but it may not be able to do so.

Max Period Load: Maximum Period Load for a teacher to teach all courses in the category. It may be provided by users if needed (Category-Teacher Constraint). If one is not provided then system derives this number using Course-Teacher Constraints, if any. Note that maximum is always observed, barring any rules that ignores it.

Opt Period Load: Optimum Period Load for the teacher to teach all courses in the category. This number is computed by the system based on staffing requirements for all courses in the category, as well as other teachers' related minimums and maximums.

Sched Period Load: Scheduled Period Load (aka SPL is the number of periods taught), in the category. This number should be close to the Optimum Period Load (OPL previous column). Scheduled Period Load (SPL) is balanced amongst teachers allocated to teach each category. This balance may be improved by increasing simulation parameter 'Teacher Schedule Balance Priority By Category'. Course-Teacher constraints may also affect this number. An asterisk (\*) beside this number indicates that eithr minimum or maximum was violated.

Util Pct %: Percentage of Scheduled Period Load, in this category, over the total available periods for the teacher. Note that the total available periods for each teacher may have been altered by you.



King High School	Initial Run	Categor	y Tead	her Al	locati	ion Rep	ort CAT	AR			75/73	/5075 5:	09 PM
Category Name	Allocated Teacher Name		Num of Crs's	Req Min# Sec's	Req Max# Sec's	0pt #of Sec's		Min Period Pe Load	Max riod Load			Sched Period Load %	Util Pct %
School		Totals:	755			1450-6	1433			1450-5	1433	0%	02
-Agricultural Sci	Cookı C Glessı G Rhoadarmerı R Tuckerı T Watkinsı W Wojcikı W Yanikı Y	Totals:	24 24 24 24 24 24 24 24			5.4 5.4 5.4 5.4 5.4 5.4	13 3 6 4 4 0 38			5.4 5.4 5.4 5.4 5.4 5.4 5.4	13 3 6 4 4 0 38	239 - 5% 55 - 3% 110 - 5% 147 - 4% 73 - 7% 73 - 7% 0% 0%	12.5% 25% 33.3% 16.7%
-ALSI	Evit Teacher <sub>1</sub> E	Totals:	1			1	1			1	] ]	100% 0%	4.2% 4.2%
-Art	Connelly, C Fleming, F Gilboe, G Graves, G Holcombe, H Lawrence, L Satterthwaite, S Schmidt, S Woerman, W	Totals:	23 23 23 23 23 23 23 23 23 23			4.8 4.8 4.8 4.8 4.8 4.8 4.8	12 8 5 6 1 2 0 7			4 - 8 4 - 8	12 6 5 6 1 2 0 7 43	251 - 2% 41 - 9% 167 - 4% 104 - 7% 125 - 6% 20 - 9% 41 - 9% 0% 146 - 5% 0%	50% 8-3% 33-3% 20-8% 25% 4-2% 8-3% 0% 29-2%
-Aerospace Scienc	Coldiron <sub>1</sub> C	Totals:	70 70			17 17				17 17	17 17	100% 0%	70 - 8% 70 - 8%
· AT	Walters₁ W	Totals:	1			1	]			1	7 7	1,00% 0%	4 - 2% 4 - 2%
				P	age	l.							



#### 08 - Class List Report - CLR

The purpose of the Class List Report is to list the students scheduled by sections during the scheduling run.

The Class List report prints a page for each section created, and lists the period, term, meeting days, teacher, and room assigned to the section. It displays the optimal and maximum enrollments, as well as the number of students scheduled, broken down by gender and grade. It lists all students scheduled in the section.

#### **Report Details:**

Course-Sec: Course ID and section number.

Per: Meeting period of the section.

Term: Term section was scheduled.

Days: Meeting days section was scheduled.
Teacher: Teacher assigned to the section.
Room: Room assigned to the section.
Opt/Max/Enroll: Optimum class size.

Max: Maximum class size.

Enroll: Number of students scheduled into the section.

Male: Number of male students.

Female: Number of female students.

Grade Levels: Total number of students from each grade level.

Students are listed with their perm ID, Name (Last Name First Name), Gender and Grade Level.



King	High	Schoo	nool Initial Run Classlist Report CLR									12/2/	2011	11:27	AM	
				Days M	Teacher 0028				Max 100			Fem. 1	09	10	11	12 2
1	Id 87197 88879				r andon nda			GL 12 12								



# 09 - Conflict Students By Course Report - CSBCR

The purpose of the Conflict Students By Course Report is to identify potential conflicts between courses and students.

The Conflict Students By Course Report lists all conflicts, grouped by course. It displays conflict totals by course and a conflict total for all courses. The report lists the type of conflict priority for each course, as well.

#### **Report Details:**

Student ID: Student's identification number.

Grade Level: Student's grade level.

Primary Request: Student's primary/original course request.

Student Alt.: Student's specific alternate to their primary request. Note that different students may request different alternate for the same primary request.

Course Alt.: Elective course level alternate. Elective course level alternates are considered for all students who requested the course, but did not select a specific alternate.

Priority: The course priority such as an elective or required course.

Status: The course status such as conflict.



Hope High School Initial Run Conflict Students By Course Report CSBCR 11/5/2012 12:54 PM

Student Name Id Grade Primary Stu-Alt Crs-Alt Priority Status

Pearson Nicole 897700 12 AD&bW Elective Conflict

Number of conflicts for course AD&LW = 1

Bueno Douglas 867358 12 PPO22 Required Conflict

Number of conflicts for course PPD22 = 1

Parry Donna 953540 12 WL18 Elective Conflict

Number of conflicts for course WLLB = 1

Total number of conflicts = 3

Page ]-



# 10 - Conflict Students By Grade Report - CSBGR

The purpose of the Conflict Students By Grade Report is to identify potential conflicts between courses and students by grade.

The Conflict Students By Grade Report lists all conflicts, grouped by grade. It displays conflict totals by grade and a conflict total for all grades. The report lists the type of conflict priority for each course, as well.

#### **Report Details:**

Student ID: Student's identification number.

Grade Level: Student's grade level.

Primary Request: Student's primary/original course request.

Student Alt.: Student's specific alternate to their primary request. Note that different students may request different alternate for the same primary request.

Course Alt.: Elective course level alternate. Elective course level alternates are considered for all students who requested the course, but did not select a specific alternate.

Priority: The course priority such as an elective or required course.

Status: The course status such as conflict.

٠



Hope High School Initial Run Conflict Students By Grade Report CSBGR 11/5/2012 12:54 PM

Student Name Id Grade Primary Stu-Alt Crs-Alt Priority Status

Bueno Douglas 867358 12 HardConflict

PPO22 Required Conflict

Parry Donna 95354D 12 HardConflict

WL18 Elective Conflict

Pearson Nicole 897700 12 HardConflict AD86W Elective Conflict

Number of conflicts for grade 12 = 3

Total number of conflicts = 3



# 11 - Conflict Students By Name Report- CSBNR

The Course Tally Report lists all courses alphabetically by course ID. The purpose of this report is to identify room allocations and scheduling issues related to a course.

Each course displays the number of sections, the period load by section, and the number of course requests. It also breaks out the course requests by gender, grade, and student properties.

#### **Report Details:**

Student ID: Student's identification number.

Grade Level: Student's grade level.

Primary Request: Student's primary/original course request.

Student Alt.: Student's specific alternate to their primary request. Note that different students may request different alternate for the same primary request.

Course Alt.: Elective course level alternate. Elective course level alternates are considered for all students who requested the course, but did not select a specific alternate.

Priority: The course priority such as an elective or required course.

Status: The course status such as conflict

.



Hope High School Initial Run Conflict Students By Name Report CSBNR 11/5/2012 12:54 PM

Student Name Id Grade Primary Stu-Alt Crs-Alt Priority Status

Bueno Douglas 867358 12 HardConflict

PPD22 Required Conflict

Parry Donna 953540 12 HardConflict
WL18 Elective Conflict

Pearson Nicole 897700 12 HardConflict

ADALW Elective Conflict

Total number of conflicts = 3



## 12 - Course Request Conflict Mtx Report - CRCMR

The purpose of the Course Req Conflict Mtx Report is to identify potential conflicts between courses requested by students.

The Course Req Conflict Mtx Report lists all courses in alphabetical order by course ID. The purpose of this report is to identify potential conflicts between courses requested by students.

Each course displays the number of sections created, number of student course requests, and number of conflicts between student course requests. It then lists all the other courses requested by students, who requested that course, Each of these courses displays the number of sections created, number of student course requests, number of conflicts between student course requests, and number of students who requested both courses.

#### **Report Details:**

Course-X: Course ID.

#Sec: Number of sections.

#Requests: Total number of requests for the course.

#Conflicts: Total number of conflicts.

#: Line number.

Course-#Sec: Course ID and number of sections.
#Requests Total number of requests for the course.

#Common: Total number of students that have requested both courses.

#Conflicts: Total number of conflicts between the primary course listed and the course in the row.





# 13 - Course Rooms Allocation Report - CRAR

The Course Rooms Allocation Report lists all courses alphabetically by course ID. The purpose of this report is to identify room allocations and scheduling issues related to a course.

This report displays the category to which the course is assigned, number of sections created, and number of periods the course is taught. It lists all rooms used by the sections of the course.

### **Report Details:**

Course/Categ.: Course ID

Course # Sec's: Number of sections created for the category.

Course Period Load: Number of periods needed for all sections in the category. This is the number of

meeting days, times the number of sections, times the periods per section.

Category/Rooms ID: Category and Room Name/Number.

Avail Period Load: Maximum number of periods the room is available. This is the number of periods per day, times the number of meeting days, times the number of terms.

Opt. Period Load: Optimum number of periods the room is available.

Sched Periood Load: Number of periods scheduled for the room.

Sched Periood Load %: Percentage of scheduled periods for the room relative to average.

Course Room Util. %: Percentage of room utilized by the course, relative to the available number of periods for the room.



King High School	Course Room	Allocatio	n Renor	+ CRAR		75/73/5075
TKING NIGH SCHOOL	course Room	ATTOCUCTO	ii Kepoi	CKAK		12,13,2012
crs (rs	Category/	Avail	0pt	Sched		Course
Course #of Period		Period				Room
Id- Sec Load	Id	Load	Load	Load	Load%	Util%
W. W. 3 3	EL - 23					
WL4 1 1	EL = 72 -031	36	0	0	0%	0%
	-036	36	0	0	0%	0%
	-044	36	0	0	0%	0%
	-050	36	0	0	0%	0%
	-052	36	0	0	0%	O%
	-054	36	0	0	0%	O%
	-055	36	0	0	0%	0%
	-100	36	0	0	0%	O%
	-700	36	0	0	0%	Oχ
	-707	36	0	0	0%	Oχ
	-707	36	0	0	0%	0%
	-103	36	0	0	0%	0%
	-103	36	0	0	0%	0%
	-104	36	0	0	0%	0%
	-114	36 36	0	0	0% 0%	0% 0%
	-753 -750	36	0	0	0% 0%	0%
	-753 -762	36	0	0	0%	0%
	-730	36	Ö	0	0%	0%
	-130	36	0	0	0%	0%
	-131	36	Ō	0	0%	DΖ
	-131	36	0	0	0%	O%
	-137	36	0	0	0%	0%
	-142	36	0	0	0%	Oχ
	-155	36	0	0	0%	0%
	-159	36	0	0	0%	0%
	-202	36	0	0	0%	0%
	-570	36	0	0	0%	0%
	-570	36	0	0	0%	0%
	-577	36 36	0	0	0% 0%	0% 0%
	-573 -573	36	0	0	0% 0%	0% 0%
	-57P -573	36	0	0	0% 0%	0%
	-217	36	0	0	0%	0%
	-217	36	0	0	0%	0%
	-557	36	0	0	0%	0%
	-553	36	D	0	0%	Oλ



## 14 - Course Tally Report - CTR

The Course Tally Report shows total number of student requests for each course, broken down by gender and grade level. This report is usefull in idenifying potential courseregistration problems and issues. Requests for courses outside the appropriate grade levels may be identified quickly. This report is sorted by course code/ld.

## **Report Details:**

Course ID: Course ID/ Course Code

Course Default Priority: Course's default priority (Required/Elective/Optional. If a student does not choose a priority, when they register for the course, then the default is applied. The required plus elective course requests are often called 'core' requests. Optional requests are courses that students may take as extra curricular activities. Study hall type courses may also be considered as optional requests.

If a student can't be scheduled in an optional request, system does not consider it a conflict. In other words, students may take (or be assigned to) as many optional courses as needed, in order to fill their schedules.

Note that multiple requests for the same course, is also allowed (by default, unless overridden). For example if a study hall course is defined with lots of sections, then multiple requests for the same study hall course may be added to fill their schedules.

Course Level Alt.: Course Level Alternate. This is the default alternate for students who do not choose a specific alternate for their primary request.

No. of Sec.: Number of sections, expected or scheduled in the master schedule, for the course.

Period Load/ Sec.: Period Load requirements for each section of the course. This is the number of periods each section occupies in the scheduling grid. This number is derived by multiplying number of meeting terms, number of meeting days, and number of meeting periods for the course. Total Reqs.: Total number of primary course requests.

Alt. Reqs.: Number of students specific requests for this course as an alternate.

Gender: Number of students requests by gender is shown under 'Male' and Fem.' columns.



Hope High	School	Initial	Run	Course	Tally	Report	CTR			1	1/5/2	012 12:5	3 PM
Course	Course	Course	No-	Period		Course	Reni	iests	Counts				
Id	Default		of	Load/	Total		Gend		Grade I				
	Priority		Sec.			Regs.			09	10	11	75	
		1110	000	500	mequ	mequ-	arc		٠.				
ADALW	Elective	1	1	1	30		17	13		1	10	19	
AG29	Elective	2	1	1	1			1				1 <sub>1</sub>	
AG31	Elective	2	1	1	30		19	11		17	9	4	
AG51	Elective	<u> </u>	1	1	2		2			2			
AR33	Elective	2	5	1	47		19	28		8	23	16	
AR34	Elective	<u> </u>	1	1	11		3	8			3	8	
AR40	Elective	<u>i</u>	6	1	170		91	79		7	68	95	
AR41	Elective	2	6	1	172	2	86	86		79	54	39	
AR42	Elective	<u>.</u>	2	1	59		34	25		l.	17	41	
AR43	Elective	<u>.</u>	2	1	38		25	13		1	19	18	
AR45	Elective	<u> </u>	1	1	8		7	1		2	l	5	
AR64	Elective	<u>i</u>	2	1	50		33	17		4	29	17	
ARLL	Elective	1	1	1	11		5	Ь			4	7	
ARADW	Elective	<u>.</u>	1	1	15		8	7			4	11	
AZ3J2	Elective	į	1	1	1		1					1 <sub>1</sub>	
EEZA	Elective	2	1	1	1		1				1		
AS35	Elective	<u>i</u>	1	1	1		1					1 <sub>1</sub>	
AS352	Elective	2	1	1	1		1					1	
BE30	Elective	2	2	1	53	2	37	16		33	8	75	
BE39	Elective	<u>i</u>	1	1	29	4	19	70		14	13	2	
BE47	Elective	2	1	1	29	4	17	75		13	9	7	
BE48	Elective	<u> </u>	1	1	5		3	2		3	1	l.	
BE52	Elective	<u> </u>	5	1	45	2	31	1,4		20	16	9	
BE53	Elective	2	1	1	75	1	9	3		5	4	3	
BE54	Elective	<u> </u>	1	1	11		7	4			7	4	
BE74	Elective	<u> </u>	1	1	73		70	3				13	
CB70	Elective	2	5	1	147	5	80	67		108	28	11	
CB77	Elective	<u> </u>	3	7	67		39	28		35	16	19	
CB75	Elective	2	5	1	46	2	56	20		56	70	<b>1</b> 0	
CB18	Elective		5	1	33		24	9		24	5	4	
CB50	Elective	į	1	1	55	2	17	5		3	70	9	
CB31	Elective		5	1	48		41	7		35	11	5	
CB35	Elective		1	1	55	7	19	3		17	3	2	
CB44	Elective		1	1	57		78	3		75	Ь	3	
EN77	Elective		1	1	3		1	5		3			
EN775	Required		1	7	3		1	5		3			
ENST	Elective		1	1	70		5	5		1	7	2	
EN575	Required		1	7	77		Ь	5		1	8	2	
EN31	Required		2	7	35		24	77		79	- 9	8	
EN35	Required		-2	7	48		36	75		77	56	77	
EN33	Required		25	7	738		396	352		733	5	_	
EN33C	Required		<u>1</u>	7	2		I				_ l	<u>1</u>	
EN34	Required		57	7	P53		336	287		24	586	73	
EN34C	Required		<u>]</u>	7	<u>1</u>			_ l				ŀ	
EN35W	Required		5	7	57		19	38		57			
EN35W2	Required	1	5	1	57		19	38		57			
					Pag	e 1	ı						



## 15 - Course Teachers Allocation Report - CTAR

The purpose of Course Teachers Allocation Report is to identify teacher allocations and scheduling issues related to a course.

This report lists all courses alphabetically by course ID. It displays the category to which the course is assigned, the number of sections created, and the number of periods in which the course is taught. It lists all teachers assigned to the sections of the course. The system uses this information to schedule teachers for sections of each course. Accuracy of this information is vital for MSB.

### **Report Details:**

Course ID: The course id/code, for which the staff allocation/input is shown.

Category/Teacher Name: Category of the course. The number after the (=) sign is the number of teachers that are candidates for MSB to schedule for the course. List of allocated teachers is shown below the category name.# of Sec: Number of Sections for the course

Min # of Sec: Minimum number of sections of the course to be scheduled for the teacher. This number may be zero/blank or provided by Course-Teacher constraints.

Max # of Sec: Maximum number of sections of the course to be scheduled for the teacher. This number is system calculated or may have been provided by you. (Course-Teacher constraints).

Opt # of Sec: Optimum number of sections of the course to be scheduled for the teacher. This number is calculated by the system and is the average of the two

preceeding numbers. This number may show fractions when the total number of sections for the course can't be divided evenly between the allocated teachers.

Sched # of Sec: The actual number of sections of the course that is scheduled for the teacher. The MSB attempts bo schedule teachers as close to the optimum number of sections as possible.

Opt Period Load: Optimum Period Load parallels the optimum number of sections. Courses may have different period load requirements (time structures within the grid). This number reflects this difference. Input such as maximum period load per day, per term, entire grid, will affect this number. A lowe number is to be expected for part time teachers, due to the lower maximums. Constraints, such as minimum and maximum number of sections to the taught by a teacher, teacher time constraints, will also affects this number. This number will be the same for all teachers that have no special requirements/input.

Sched Period Load: Scheduled number of periods for the teacher for the course. This number may be skewed or small. This is normal if the teacher is shared by many courses. The system tries to schedule equal number of periods for each course for each teacher. This is not always possible. For example if you have two teachers allocated to teach a 3 section course, obviously one teacher will be scheduled for one while the other will be scheduled for 2 sections.

## Sched Period Load %:

Percentage of scheduled periods, described above, for the teacher relative to the optimum/average. Note that this percentage may be zero or over 100% when teacher is shared between courses, as well as for reasons explained above. Look at the percentage scheduled on the total line for the course. A number less than 100% indicates that not all sections were scheduled with teachers, and input adjustments may be required.

Tchr Util Pct: Percentage of the teacher's available time utilized by each course. The teacher may have a low percentage in one course and a higher one for another course. The 'Teacher Utilization Report' provides a different view, on teacher utilization. Teacher's available time is adjusted for lunch allowance and othe constraints, when present.



ope High School Initial Run Course-Teacher Allocation Report CTAR 11/5/2012 12:53 PM												
Course ID	Category/ Teacher Name			Min #of Sec	#of	0pt #of Sec	Sched #of Sec		Period	Sched Period Load %		
AClD	AC = D Totals					0	0	0	0	0%	0%	
AD86W	EL = D Totals					0	0	0	0	0%	0%	
AG29	AG = D Totals					0	0	0	0	0%	0%	
AG31	AG = D Totals					0	0	0	0	۵٪	0%	
AG51	AG = D Totals					0	0	0	0	۵۲	۵۲	
AR33	AR = D Totals					0	0	0	0	0%	۵٪	
AR34	AR = D Totals					0	0	0	0	۵٪	۵٪	
AR40	AR = D Totals					0	0	0	0	۵٪	۵٪	
AR41	AR = D Totals					0	0	0	0	۵٪	۵٪	
AR42	AR = D Totals					0	0	0	0	۵٪	۵٪	
AR54	AR = D Totals					0	0	0	0	Oχ	Oχ	
AR5L	AR = D Totals					0	0	0	0	Oχ	۵٪	
AR58	AR = D Totals					0	0	0	0	۵٪	۵٪	
ARL3	AR = D Totals					0	0	0	0	۵٪	۵٪	
AR64	AR = D Totals					0	0	0	0	۵٪	۵٪	
				n-	ige	1						



# 16 - Error Report - ER

The purpose of the Error Report is to list all of the places where errors and warnings occurred during the scheduling run.

## **Report Details:**

S Type: Type of Error E: = Error, I: = Info, W: = Warning, S: = Severe (which could be School, Category, Course, Room, Teacher, Section, etc.)

Identifier: Identity of type of error (School Name, Category Name, Course Id, Room Number, Teacher Name, Section ID, etc.)

\* Messages: Area of MSB the error or warning generated from: Analyzer, Builder, Loader, Resolver, Balancer and Reporter.

Totals for each type of message are listed at the bottom of the report.



King High Schoo	ol Initial Run	Error Report ER
12/2/2011 11:26		'
ѕ Туре	Identifier	Analyzer Messages
W: School	Kin	No term codes were provided, defaults are generated.
W: School	Kin	No day codes were provided, defaults are generated.
W: School	Kin	No period codes were provided, defaults are generated.
W: Course	ALSI10	Unable to match any teachers for this course
W: Course	AR32	Unable to match any teachers for this course
W: Course	AR322	Unable to match any teachers for this course
W: Course	AR33	Unable to match any teachers for this course
W: Course	AR332	Unable to match any teachers for this course
W: Course	AR34	Unable to match any teachers for this course
W: Course	AR40	Unable to match any teachers for this course
W: Course	AR402	Unable to match any teachers for this course
W: Course	AR41	Unable to match any teachers for this course
W: Course	AR412	Unable to match any teachers for this course
W: Course	AR42	Unable to match any teachers for this course
W: Course	AR43	Unable to match any teachers for this course
W: Course	AR54	Unable to match any teachers for this course
W: Course	AR542	Unable to match any teachers for this course
W: Course	AR56	Unable to match any teachers for this course
W: Course	AR60	Unable to match any teachers for this course
W: Course	AR602	Unable to match any teachers for this course
W: Course	AR63	Unable to match any teachers for this course
W: Course	AR632	Unable to match any teachers for this course
W: Course	AR64	Unable to match any teachers for this course
W: Course	AR66	Unable to match any teachers for this course
W: Course	AR662	Unable to match any teachers for this course
W: Course	AR70	Unable to match any teachers for this course
W: Course	AR71	Unable to match any teachers for this course
W: Course	AR99	Unable to match any teachers for this course
W: Course	A531	Unable to match any teachers for this course
W: Course	A5312	Unable to match any teachers for this course
W: Course	A532	Unable to match any teachers for this course
W: Course	A5322	Unable to match any teachers for this course
W: Course	A533	Unable to match any teachers for this course
W: Course	AS332	Unable to match any teachers for this course
W: Course	A534	Unable to match any teachers for this course
W: Course	AS342	Unable to match any teachers for this course
W: Course	AS35	Unable to match any teachers for this course
W: Course	AS352	Unable to match any teachers for this course
W: Course	AT91	Unable to match any teachers for this course
W: Course	AV10	Unable to match any teachers for this course
W: Course	AV102	Unable to match any teachers for this course
W: Course	AV11	Unable to match any teachers for this course
W: Course	AV112	Unable to match any teachers for this course
		Page 1



# 17 - Free Rooms Report - FRR

The Free Rooms Report shows a list of free rooms for each period-term-day. The report is sorted by period first, then by term code and day code. Lunch periods, if defined, will probably have a long list of free rooms. This is normal, since most class are empty during lunch periods. One way to reduce the list of rooms during lunch periods, is to use a Modular Lunch concept. For example if your regular periods are 50 minutes long, make your lunch hour 75 minutes (one and half times the regular period). Each class still meets 50 minutes, as before. Student lunch hour now can be 25 minutes or 50 minutes. Assuming you choose 25 minute lunch for most of your students, then 1/3rd of the students are at lunch during any given lunch period, while 2/3rd are in class. To use this scheme, you need to increase the number of periods in the grid by doubling the number of regular periods and adding the one extra lunch period. If your school day consisted of 5 periods, it now becomes a  $2 \times 5 + 1 = 11$  period day school. MSB also allows you to name your periods which may be defined as 1, 1, 2, 2, 3, 3, at etc. The next step is to override Period Sets so classes only start at 1, 2, 3, ... This insures no classes start at 1 a or 2a, etc. The last step is to double the number of meeting periods at the school level to 2, since each period in the grid is now 25 minutes and you need 2 to make them 50 minutes long, as before.

### **Report Details:**

Per: Period of the day.

Term: Smallest terms as setup in the option set.

Day: Meeting Day.

Free Rooms: Room numbers of all of those that are free during the term, period and day.



Hope	High	Sch	ool In	itial Run	Free	Rooms Repo	ort FRR	1	1/5/2012 12:53	ΡM
Per	Term	Day	Free R	looms						
1.	7]	1	131, 1 219, 2 2328, 311, 3 AG1, A CNSL, JRFB, P-03, P-17,	,32, 133, 201 ,20, 221, 222 ,233, 234, 231 ,12, 313, 401 ,NNX, AV, BADI ,DCE, EVIT, F ,JVFB, LIB, L ,P-04, P-05, 1	1 2021 1 2231 2 301 1 4021 M1 BBBI FRP1 GE IBR1 MI P-O61 F P-211 F	2031 2051 2241 2251 3021 3031 4031 4031 1 BSBL BS BBL GGLF1 451 N/A1 NG 2-081 P-091	208 2108 213 226 227 228 304 305 306 404 405 408 60C BTEN BTRK 6SFB 6SOC 61 Room NURS ( P-10 P-11 F	1. 214, 216, 236, 239, 230, 307A, 30 5, 307A, 30, 410, 410, 410, 8X C, BVLB, BX TEN, GTRK, DFC, 0FF, P	231, 232A, 7B, 308, 309, 411, 412, 413 C, CAFE, CCTR, GVLB, GXC, GYM -01, P-02,	
1	7.7	2	131, 1 219, 2 2328, 311, 3 AG1, A CNSL, JRFB, P-03, P-17,	.32	1 2021 1 2231 21 30] 1 4021 1 BBBI TRP1 GE TBR1 ME 2-061 F 2-2] 1 F	203, 205, 224, 225, 302, 303, 403, 403, _, 8SBL, BS BBL, GGLF, 4S, N/A, NG 2-04, P-09, 2-22, P-23,	208 2108 213 226 227 228 304 305 306 404 405 408 60C BTEN BTRK 6SFB 6SOC 61 Room NURS ( P-10 P-11 F	1. 214, 216, 229, 230, 5, 307A, 30, 409, 410, C, BVLB, BX TEN, GTRK, DFC, OFF, P P-13, P-14,	231, 232A, 7B, 308, 309, 411, 412, 413 C, CAFE, CCTR, GVLB, GXC, GYM -01, P-02,	
1	2]	3	131, 1 221, 2 234, 2 313, 4 ANNX, DCE, E JVFB, P-04, P-16,	32	1 2021 1 2251 1 3031 1 4031 8L1 BSE 3BL1 GG 4S1 N// 2-081 F 2-221 F	2031 2051 2261 2271 3041 3051 4041 4051 8L1 BSOC1 E SLF1 GSFB1 A1 NO ROOM: P-091 P-101	208 2108 213 228 229 230 306 307A 307 408 409 410 408 409 410 650C 6TEN 61 NURS 0FC 0F P-11 P-13 F	l, 214, 216, , 231, 232A 7B, 308, 30 , 411, 412, LB, BXC, CA TRK, GVLB, FF, P-01, P P-14, P-15,	1 232B1 2331 91 3111 3121 4131 AG11 FE: CCTR: CNSL GXC: GYM: JRFB -O2: P-O3:	
1.	25	1	131, 1 220, 2 233, 2 312, 3 ANNX, DCE, E JVFB, P-04, P-16,	32	1 2021 1 2241 1 3021 1 4031 3BL1 BSE 3BL1 GC 4S1 N// 2-081 F 2-221 F	2031 2051 2251 2261 3031 3041 4031 4041 BL1 BSOC1 E SLF1 GSFB1 A1 NO ROOM! P-091 P-101	208 2108 213 227 228 229 305 306 307 405 408 409 BTEN BTRK BVL GSOC GTEN G1 NURS OFC OF P-11 P-13 F	lı 214, 216, 230, 231, Aı 3078, 30, 1410, 411, LBı BXCı CA TRKı GVLBı FFı P-01, P	232A: 232B: 8: 309: 311: 412: 413: A61 FE: CCTR: CNSL GXC: GYM: JRFB -02: P-03:	
						Page	1			



# 18 - Free Students Report - FSR

The purpose of the Free Students Report is to identify the number of students for each grade level that do not have a section scheduled for the Period, Term, and Meeting Day listed.

# **Report Details:**

Period: Period of the day

Term: Smallest terms as setup in the option set.

Day: Meeting Day

\*Grade Levels: Number of students that are free for the listed period, term and day, broken out by grade

evel.



King High School	Initial Run Free Students Report FSR 12/2/20	11 11:26 AM
Period TermDay	09 10 11 12	
1 Q1 M	622 12471757	
T W	627 12511765 631 12481757	
Н	623 12481756	
F	629 12511759	
Q2 M	626 12391748	
T W	637 12411748 642 12641774	
l ii	608 12431746	
F	636 12381740	
Q3 <u>M</u>	625 12371749	
T W	629 12521756 629 12361753	
l ii	627 12331750	
F	647 12381757	
Q4 M	638 12391744	
T W	632 12441759 644 12401753	
i ii	638 12301748	
F	639 12351763	
2 Q1 M	636 12431751 413 796 1069	
l ŵ	624 12351748	
H H	635 12391760	
F	627 12421749	
Q2 M T	640 12471767 636 12531757	
l ŵ	639 12371753	
H	640 12531759	
F	636 12471746	
Q3 M T	636 12391752 637 12381752	
l ŵ	626 12251745	
H H	616 12161745	
04 5	629 12281744	
Q4 M T	635 12381751 657 12581732	
Ŵ	641 12381748	
l H	626 12371746	
3 Q1 M	625 12301751 627 12341747	
]	644 12711752	
W	620 12421745	
l H	640 12501747	
Q2 M	620 12291750 638 12521757	
% H	630 12371747	
W	607 12361755	
별	629 12331752	
F Q3 M	638 12411751 638 12541758	
T	645 12531764	
W	619 12501752	
H F	614 12401762 639 12501757	
Q4 M	619 12541753	
т т	637 12421749	
W	635 12331750	
н	649 12411750 Page 1	
	raye 1	



# 19 - Free Teachers Report - FTR

The purpose of the Free Teachers Report is to identify all teachers by teacher ID that do not have a section scheduled for the Term, Day, and Period indicated.

# **Report Details:**

Term: Smallest terms as setup in the option set.

Day: Meeting Day

Period: Period of the day

\*Badge Numbers: Badge numbers of all of the teachers that are free during the listed term, period and day.



		ıΊ	Initial Run Free Teachers Report FTR 12/2/2011 11:26 AM
Term	Day	Period	Free Teachers
01	м	1	0012 0013 0015 0024 0031 0034 0035 0037 0040 0044 02 1082 1123
	М	2	0012 0013 0015 0021 0024 0031 0034 0035 0037 0039 0040 0044 0045 02
"	М	2	1082 1123
01	M	3	0011 0012 0024 0031 0034 0035 0037 0039 0040 0044 02 1082 1123
0,1	М	4	0011 0012 0013 0015 0018 0021 0024 0031 0034 0035 0037 0039 0040 0044 0045 02 1082 1123
01	M	5	0012 0013 0015 0024 0031 0034 0035 0037 0039 0040 0044 02 1082 1123
0,1	М	6	0012 0013 0015 0024 0028 0031 0034 0035 0037 0039 0044 0050 02 1082 1123
01	М	7	0011 0012 0015 0018 0024 0028 0031 0034 0035 0037 0039 0040 0044 0050 02 1082 1123
01	M	8	0012 0024 0031 0034 0035 0037 0039 0040 0044 0050 02 1082 1123
01	М	9	0012 0015 0018 0021 0024 0028 0031 0034 0035 0037 0039 0040 0044 0045 02 1082 1123
01	Т	1	0012 0013 0015 0018 0024 0031 0034 0035 0037 0040 0044 02 1082 1123
01	Т	2	0012 0013 0015 0021 0024 0031 0034 0035 0037 0039 0040 0044 0045 02 1082 1123
01	Т	3	0012 0024 0031 0034 0035 0037 0039 0040 0044 02 1082 1123
01	Т	4	0011 0012 0013 0015 0018 0021 0024 0031 0034 0035 0037 0039 0040 0044 0045 02 1082 1123
01	Т	5	0012 0013 0015 0024 0028 0031 0034 0035 0037 0039 0040 0044 02 1082 1123
01	Т	6	0012 0013 0015 0024 0028 0031 0034 0035 0037 0039 0044 0050 02 1082 1123
01	Т	7	0011 0012 0015 0018 0024 0028 0031 0034 0035 0037 0039 0040 0044 0050 02 1082 1123
01	Т	8	0011 0012 0015 0024 0031 0034 0035 0037 0039 0040 0044 0045 0050 02 1082 1123
01	Т	9	0012 0015 0021 0024 0031 0034 0035 0037 0039 0040 0044 02 1082 1123
01	W	1	0012 0013 0015 0018 0024 0031 0034 0035 0037 0040 0044 02 1082 1123
01	W	2	0012 0013 0015 0021 0024 0031 0034 0035 0037 0039 0040 0044 0045 02 1082 1123
01	W	3	0012 0024 0031 0034 0035 0037 0039 0040 0044 02 1082 1123
01	W	4	0011 0012 0013 0015 0018 0021 0024 0031 0034 0035 0037 0039 0040 0044 0045 02 1082 1123
			Page 1



# 20 - Master Schedule Analysis Report - MSAR

The purpose of the Master Schedule Analysis Report is to list the singleton, doubleton and tripleton sections for each grade level. The grid displays each section (indicated by a reference code) and lists period, meeting day and term.

The report displays teacher, room, number of students enrolled, and section sequence number.

### **Report Details:**

Grid: Displays a group of sections, which are indicated by a reference code, sorted by term, period and meeting day.

## Legend

Ref: The code used in the grid to represent the section.

Course-Sec: Course Id and Section number.

Time: Time the section meets. (Period:Term:Meeting Day)

Teacher: Teacher assigned to the section.

Room: Room number assigned to the section.

Enrol: Total number of students enrolled in the section.

Seq: Sequence number of the section (when it was created).



King migh School I	nitial Run Mas	ter Schedule Analysis	Report MSAR	12/2/2011 11:3
Grade level: 12 - F Trms Q1 Q2 Days MTWHF MTWHF Per 1 AB6.C .GlJ. 2 L 3 Pcde4 5D.EF 4 N 6 .jh ni\$.f	irst Sections Q3 Q4 MTWHF MTWHF	of Singletons		
8 !opqv yz2.8 9 ^&	9@#0.)- %=(+. [.}			
Legend: Ref Course-Sec - PP672-1 ! WL53W-1 # AD99W-1 \$ EN55-1 % SC48W-1 % EN74-1 & EN84-1 ( MA282F-1) ) PP422-1 @ EN67-1 [ PE4922-1 ] PP725-1 \ EN872-1 } PP282-1 ] PP6018-1 2 PE5011-1 3 PE4928-1 3 PP7212-1 4 ST10P-1 5 ST10A2-1 6 PP94-1 7 PP63M2-1 8 EN112-1 9 MA51W2-1 9 MA51W2-1 a PP66C2-1 a PE4916-1 a PP27P-1 A PP652-1 B PP65C-1 B PP65C-1 B PP65C-1 B PP65C-1 B PP61M2-1 C PP61M2-1 C PP61M2-1 C PP61M-1 D PP60C-1 D PE50-1 E PP60C2-1 e PP60C2-1 e PP502-1 e PP60C2-1 e PP502-1 e PP502-1	Time 8:Q4:F 8:Q1:M 8:Q3:W 9:Q3:M 1:Q1:M 1:Q1:T 1:Q1:T 1:Q1:T 1:Q1:T 1:Q1:T 1:Q1:T 1:Q1:T 1:Q1:T 1:Q1:T 1:Q1:T 1:Q1:T 1:Q1:T 1:Q1:H 1:Q1:H	Teacher Karen Scullion Jacque Henry Gabriele Fajardo Jacque Henry Karen Scullion  Karen Scullion  Jacque Henry Karen Scullion Gabriele Fajardo Nikki Fox Nikki Fox Nikki Fox Nikki Fox Karen Scullion Gabriele Fajardo Gabriele Fajardo Karen Scullion Jacque Henry Selina Graves Gabriele Fajardo Karen Scullion Jacque Henry Gabriele Fajardo Karen Scullion Fajardo Karen Scullion Nikki Fox Gabriele Fajardo	Room 236 211 202 225 216 237 237 221 236 229 521 126 202 GPE 202 GPE 234 104 126 104 229 202 114 126 104 210 31 036 116 202 116 202 202 117 203 203 204 204 204 204 205 206 207 207 207 207 207 207 207 207 207 207	Enrol Seq 13 834 3 729 6 731 32 748 11 770 7 797 166 772 4 796 12 810 36 730 13 853 1 854 14 771 2 855 842 166 721 7 501 10 502 1 556 1 5553 1 563 3 7 673 3 350 8 378 3 392 10 3 354 10 2 4 55 1 3 355 1 3 356 3 378 3 392 10 3 356



# 21 - Master Schedule Build Seq Report - MSBSR

The purpose of the Master Schedule Build Seq Report is to view the order in which the sections were created by the builder during the scheduling run.

The report lisd all course sections. Each section shows the period, the meeting days, the term, the teacher, the room, the number enrolled, and breaks out the number of students enrolled by gender, grade level, and other student properties.

## **Report Details:**

Build Seq: Sequence number

Course-Sec: Course ID and section#

Schedule

Per: Period Term: Term

Days: Meeting Day

Resources

Teacher: Initials of the teacher assigned to the section.

Room: Room number assigned to the section.

#### Student Enrollments

Opt Size: Optmum size of the course section.

Max Size: Maximum size of the course section.

Total Enrol: Total number of students enrolled in that course section.

Gender Male Fem.: Total number of male/female students enrolled in that course section.

Grade Levels 09 10 11 12: Total number of students in each grade enrolled in that course section.



ing Hi	igh School 12/13/2017			Run		Master S	Chedu	ule Bu	ild Se	eq Rep	ort M	ISBSR			
		:	Schdu	le	Reso	urces			5	Studer	nt Enr	olmen	ts .		
Build	Course-Sec	Per	Term	Days	Teacher	Room 0	pt ľ	1ax 1	otal	Gende	r	Grade	Lev	els	
Seq				_			Size	Size	Enrol	Male	Fem-	09	70	11	75
i	CCEN-D1	1	Q1	1	RD	280	40	50	30	16	14	•			
2	VC-OTISTA	1	Q1	1	EP	No Room	10	10	10	5	5	4	4	2	
3	NC961-01	1	Q2	1	RD	No Room	30	40	2	1	1		1	1	
4	NC951-01	1	Q3	1	RD	No Room	30	40	22	11	11		3	8	11
5	NC941-01	1	Q4	l.	R D	No Room	30	40	30	18	7.5			2	28
Ь	NC931-01	1	Q1	l.	RD	SEM	30	40	28	13	1.5		2	15	11
	NC357-07	1.	Q2	1.	SC	SEM	30	40	29	17	7.2		_	29	
	NC911-01	ī	<b>Q</b> 3	ī	SC	SEM	30	40	30	15	15			11	19
	NC901-01	ī	Q4	ī	SC	SEM	30	40	29	17	75		3	56	
	NC501-01	ī	Q1	ī	SC	SEM	30	40	55	1.2	10		ĥ	1.0	Ь
	NC401-01	ī	Ø2	ī	ZM	SEM	43	56	27	18	9		24	- 2	ĭ
	ST15-01	ī	Ø2	ī	DE	280	30	40	55	11	11		3	8	11
	ZT102-01	1	03	ī	DE	280	3.5	10	14	9	5		1	Ь	7
	PA891-01	ī	Q4	ī	WR	280	53	56	22	17	5			57	i
	AG99-DJ	5	Q1	1	CM	590	50	25	4	4	J		4	СЛ	ш
	AG311-01	5	Ø5 1731	]	CM	590	16	56	0	4			٦		
	AG252-01	5	Ø3	1	CM	590	24	56	0						
		5		_						17	15		-	1.5	- 11
	AG251-01		Q4	ŀ	CM	280	30	40	28	13	7.5		2	15	11
	TS321-01	3	Q1	1	P₩	280	30	30	0						
	IT99-01	3	Q2	1	P₩	280	70	15	4	4			4		
	IT952-01	3	Q3	7	₽W	280	56	28	0				_		
	IT951-01	3	Q4	1	₽W	280	30	40	59	13	15		2	15	77
	IT931-01	3	Q1	Ţ.	P₩	No Room	19	56	0						
	IT73-01	3	Q2	Ţ.	CD	No Room	20	22	0						
	IT51-01	3	QЗ	1	CD	No Room	24	56	0						
	IT35-01	3	Q4	1	CD	No Room	1	1	0						
	IT34-01	3	Q1	1	CD	317	5	8	3	3			2	1	
58	IT33-01	3	Q2	1	PΤ	317	1	1	0						
29	RD702-01	4	Ql	1	CK	280	56	56	14	9	5		1	6	7
	RD701-01	4	Q2	7	CK	590	56	56	0						
	BE91-01	4	Q3	ŀ	P₩	590	30	40	30	15	15			11	19
35	BE74-01	4	Q4	l l	P₩	280	33	34	0						
33	BE53-01	4	Q1	l l	P₩	UTZ	30	40	58	13	15		2	15	11
34	BE51-01	4	Q2	l.	P₩	UTZ	22	30	0						
35	BE48-01	4	Q3	l	₩R	UTZ	7	15	4	4			4		
36	BE39-01	4	Q4	1	₩R	<b>1</b> 36	29	30	0						
	PE99-01	ı	Q2	ī	RD	B/PE	5	5	3	3			2	1	
		_		-		<u>-</u>	_	_	age	1			_	_	
ing H	ligh School 12/13/201		itial :12 PI			Master	Sched			_	port	MSBSR			



# 22 - Master Schedule Report - MSR

The purpose of the Master Schedule Report is to view all of the sections for each course created by the builder during the schedule run, sorted by course.

## **Report Details:**

Course-Sec: Course ID and section#

Build Seq: Sequence number

Schedule

Per: Period Term: Term

Days: Meeting Day

Resources

Teacher: Initials of the teacher assigned to the section.

Room: Room number assigned to the section.

#### Student Enrollments

Opt Size: Optmum size of the course section.

Max Size: Maximum size of the course section.

Total Enrol: Total number of students enrolled in that course section.

Gender Male Fem.: Total number of male/female students enrolled in that course section.

Grade Levels 09 10 11 12: Total number of students in each grade enrolled in that course section.



King High S	chool	Initi	al Rur	n Ma	aster	Sched	ule Repo	ort M	SR		]	75/73/5075	2:1	l PM
Course-Sec	Build Seq	Sc Per	hdule Term	 Days	Resou Tchr	urces Room			Total Enrol	Gend	er	Enrolment Grade Le O9 10		
ADALW ADALW-Dl ADALW-D2 Totals	638 765	8		l l	KT WR Conf	= 5 577 737	75 75 75		15 6 7 13	10 4 4 8	5 2 3 5	2	5 2 3 5	8 4 4 8
\D&6W2 \D&6W2-D1 Totals	381	4	Q4	ı	SN Conf		18 18	37 37	14 10 10	9 7 7	5 3 3	2	5 5 5	7 5 5
D99W AD99W-D1 Totals	451	9	Q3	ı	KA Conf	310 = 1	700 700	700 700	6 5 5	3	3 3		3 3 3	5 3 3
AD99W2 AD99W2-D1 Totals	443	3	Q2	1	⊎M Conf	142 = 1	30 30	40 40	6 5 5	3 3 3	5 3 3		3	3 3 3
AG252 AG252-Dl Totals	17	2	Q3	ı	DC	280	24 24	5P 5P	0					
AG29 AG29-01 Totals	475	ı	Q3	ı	DC	923	100 100	700	5 5	] ] ]	] ]	1 1 1	] ] ]	
6292 A6292-01 Totals	474	7	Q4	ı	тт	280	5	34 34	5 5	] ]	] ]	1. 1. 1.	] ] ]	
AG3D AG3D-Dl Totals	283	3	Q3	ı	AR Conf	= 7 590	100 100	700	93 92 92	57 56 56	36 36	64 63 63	24 24 24	5 5 5
AG302 AG302-01 AG302-02 AG302-03 AG302-04 AG302-05 AG302-06	808 942 1006 1049 1087	7 1 1 1 4 1		1 1 1 1	TT BW DC BW DC TT	924 313 MHS 923 PHS 313	17 17 17 17 17 17 17	34 34 34 34 34 34	92 14 15 16 16 16	57 9 9 8 12 9	35 5 6 4 7 5	64 7 11 14 11 9 12	23 6 4 2 4 5 2	5 1 1 2 1



# 23 - Master Schedule Sections Report - MSSR

The purpose of the Master Schedule Sections Report is to view all the sections for each course created by the builder during the schedule run, sorted by course.

The Master Schedule Sections Report sorted alphabetically by section ID. Each section lists the sequence number, period, term, meeting days, teacher ID, room name, maximum course size, and total enrollments broken out by gender and grade level. It groups sections by course and shows totals for each course below the list of sections for the course.

### **Report Details:**

Course-Sec: Course ID and section#

Build Seq: Sequence number

Schedule

Per: Period Term: Term

Days: Meeting Day

Resources

Teacher: Initials of the teacher assigned to the section.

Room: Room number assigned to the section.

#### Student Enrollments

Opt Size: Optmum size of the course section.

Max Size: Maximum size of the course section.

Total Enrol: Total number of students enrolled in that course section.

Gender Male Fem.: Total number of male/female students enrolled in that course section.

Grade Levels 09 10 11 12: Total number of students in each grade enrolled in that course section.



King High School I 12/13/2012		ın	Master	Schedu	ıle Se	ections	Report	t MS	SR		
Course-Sec Build Sea	. Schdule Per Term		Resources acher Room	0pt	Max	Total	Student Gender Male Fo	r	rolments Grade Lo		
AD&6W-D1 63& AD&6W-D2 765 Group Totals: Secti	8 Q2 8 Q3 ons=2 Req	ı ⊌R	577	75 75	700 700	Ь 7	4 4	3		3	4
AD86W2-D1 381 Group Totals: Secti	ម @ម ons=៤ Req		137 Scheduled:	18 10/14 (	31 Confli	lO icts=l	7	3		5	5
AD99W-Dl 45l Group Totals: Secti	9 03 ons=1 Req		310 Scheduled:	100 5/6 Cor	100 nflict	5 ts=1	2	3		3	2
AD99W2-Dl 443 Group Totals: Secti	3 Q2 ons=1 Req		142 Scheduled:	30 5/6	40	5	3	5		2	3
AG251-01 18 Group Totals: Secti	2 Q4 ons=1 Req		280 Scheduled:	27 0/0	40	0					
AG252-01 17 Group Totals: Secti	2 @3 ons=1 Req		280 Scheduled:	24 0/0	56	0					
AG29-D1 475 Group Totals: Secti	l 03 ons=l Req		923 Scheduled:	5\5 700	100	2	1	1	1	1	
AG292-01 474 Group Totals: Secti	7 Q4 ons=1 Req		280 3 Scheduled:	5/5 Cd	34 onflic		1	1	1	1	
A630-01 283 Group Totals: Secti	3 Q3 ons=1 Req		280 Scheduled:	100 92/93	700	92	5Ь	36	63	24	5
AG302-01 808 AG302-02 942 AG302-03 1006 AG302-04 1049 AG302-05 1087 AG302-06 1113 Group Totals: Secti	7	l DC	924 313 MHS 923 MHS 313	17 17 17 17 17 17	34 34 34 34 34 34 Conf 3	14 15 16 16 16 15 licts=5	70 75 8 9	5 6 4 7 5	7 11 14 11 9 12	4 2 4	7 7 7
AG31-01 284	3 Q1	ı AR	280	700	100 Pa	65 30e	34 1.	37	33	24	å



# 24 - Master Schedule Summary Report - MSSR

The purpose of Master Schedule Summary Report is to give an overall view of what occurred during the entire scheduling run. This is one of the key reports that should be analyzed after each simulation run.

The Master Schedule Summary Report displays the statistics for each step of the builder process. The Builder section shows statistics relevant to the building process while the Loader-Resolver-Balancer section shows statistics related to scheduling students.

The two most important columns in this report are Required Percent and Scheduled Percent.

## **Report Details:**

Input Count: The number of records seen by the Scheduler.

Required Count: The number of records processed by the system.

Required Percent: The percentage of records that were processed by the system.

Scheduled Count: The number of records scheduled by the system.

Scheduled Percent: The percentage of records scheduled by the system.



dan udah sahari sadadai san usakan s			+ W555	12/2/2011	11.26
King High School Initial Run Master S	chedule Sum	mary Repor	t MSSR	12/2/2011	11:26 AM
	Input			Scheduled	
Builder Statistics:	Count	Count	Percent	Count	Percent
	756	475	62.8%	475	100%
Number of Courses Number of Sections	0	2215		2215	
Sections Period Load	2215	2215	100%	2215	100%
Number of Teachers	21	21		11	52.4%
Sections With Teachers	2215	2215			
Teaching Period Load	2520	2215			
Number of Rooms	258	258			
Sections With Rooms Rooms Period-Load	2215 46440	2215 2215			
Rooms Seats-Periods	2322000				
Number of Students	3080	1878		24244	21.9%
Number of Course Requests	24256				
·		24230	100%		
Teacher Load Balance Mean from Av Teacher Load Balance Std. Deviati	'g.		15.47619		
reacher Load Barance Std. Devrati	on from Avg	-	32.33382		
oader-Resolver-Balancer Statistics:					
Students	3080	1878	61%	1878	
Course Requests	24256	24256	100%	24244	
Sections Under Maximum Sections Over Maximum				2128 0	
Sections Over Maximum Sections At Maximum				87	3.9%
Sections Over Optimum				4	0.2%
Sections Under Minimum				4	0.2%
Students by Request Status:		Count	Percent		
OKButFreeTime		0			
FullRequests		ō	0%		
NoRequests		1202	64%		
UnderSubscribed		1878			
OverSubscribed		0	0%		
Unknown		0	0%		
Student by Schedule Status:		Count	Percent		
Unknown		0	0%		
UnableToSchedule		0	0%		
RecursionLimitExceeded		0	0%		
RegressionLimitExceeded		0	0%		
TimeLimitExceeded HardConflict		0 12	0% 0.6%		
OverSubscibedConflict		0	0.6%		
SoftConflict		0	0%		
NotScheduled		ŏ	0%		
ConflictFree		1866	99.4%		
FullSchedule		0	0%		
Balance Mean from Optimum			0		
Balance Std. Deviation from Optim	num		0.4114611		
Conflict Mean			0		
Conflict Mean Conflict Standard Deviation			0.1589439		

Page 1



# 25 - Message Log Report - MLR

The Message Log Report lists all messages logged by the last run of the Master Schedule Builder.

No Report Details



```
King High School Initial Run
                                                                  Message Log Report MLR
         12/13/2012 5:16 PM
             Module
                          L Message
ll:24:53 Schedule I Version 2012.12.12...
ll:24:53 Schedule I run#=1 Id=1 name=Initial School=King High School desc=
ll:24:53 Schedule I Serializing input data into:
ll:24:53 Schedule I Path=C:\Program Files\Edupoint\RT Process Service\Rej
                                 Path=C:\Program Files\Edupoint\RT Process Service\ReportOutput\King
High School-1 Scheduler.SER
ll:25:21 Schedule I Starting Simulation Initial RunESimll ...
11:25:21 Schedule I
                                 Output Path=C:\Program Files\Edupoint\RT Process Service
\ReportOutput\
11:25:21 Analyzer I Initial Stage ...
ኔኔ፡25፡4ኔ Builder I ···
ኔ3፡5ኔ፡ኔቆ Schedule I Total Elapsed Time For Builder 2፡25፡37 HH:MM:SS
13:51:18 Loader
                           Τ
13:59:25 Schedule I Total Elapsed Time For Loader
                                                                          22:WM:HH 4:8:0
l3:59:25 Resolver I ...
l4:05:54 Resolver I Number of conflicts before = l522 attempted = l522 after = l5l7 reduced
= 5
             Resolver I Resolver reduced number of conflicts by 5 students-
Schedule I Total Elapsed Time For Resolver D:6:29 HH:MM:SS
14:05:54
14:05:54
14:05:54 Balancer I Pass 1 ...
14፡06፡21 Balancer I Total number of students rescheduled 108፣ in 1 pa
14፡06፡21 Schedule I Total Elapsed Time For Balancer ዐ፡ዐ፡26 ዘዘ፡<mark>M</mark>M፡SS
                               Total number of students rescheduled 1001 in 1 passes.
14:06:28 Schedule I Serializing Results into:
14:06:28 Schedule I Serializing Results into:
14:06:28 Schedule I Path=C:\Program Files\Edupoint\RT Process Service\ReportOutput\King
High School-1 Sim1-Simulation Re
14:08:45 Reporter I Generating default reports ...
14:16:21 Reporter I Generating user requested reports ...
ኔዛ፡ኔዜ፡2ኔ Schedule I Total Elapsed Time For Reporter በ፡7፡35 HH፡MM፡SS
ኔዛ፡ኔዜ፡2ኔ Schedule I End of Simulation Simኔ
14፡16፡21 Schedule I Total Elapsed Time 2፡51፡27 HH:MM:SS
14:16:21 Schedule I End of run for school King High School, Status = NormalTermination
```



# 26 - Period-Load Stats Report - PLSR

The purpose of the Period-Load Stats Report is to view the load statistics for each period in the scheduling grid.

The Period-Load Stats Report lists all periods for each term by grade level and overall. For each period it lists the optimum number of students, the provisioned (possible) number of students, the actual number of students scheduled, and the number of sections for each meeting day.

# **Report Details:**

Term: Term Code

Per: Period

Days: Meeting Day

Opt: Optimum number of students.

Prv: Provisioned number of students.

Act: Actual number of students scheduled.

NS: Number of sections held during the period.



Kin	g High	Schoo	l In	itia	1 Run			P	erio	d-Load S	tats I	Repor	t PLSR					17	/2/20:	11 11	:26 AM
Gra Te Q1	de 09 rm Per 1 2 3 4 5 6 7 8	Opt 0 0 0 0 0 0 0 0 0 0 0 0 0 0 0 0 0 0 0	Day1: Prv 0 0 0 0 0 0 0	M Act 0 0 0 0 0 0	NS 2 3 3 4 0 2 2 2 2 1	Opt 0 0 0 0 0 0 0 0 0 0 0 0 0 0 0 0 0 0 0	Day2 Prv 0 0 0 0 0 0	T - Act 0 0 0 0 0 0 0 0	NS 5 0 4 2 3 2 2 3	Opt 0 0 0 0 0 0 0 0 0 0 0 0 0 0 0 0 0 0 0	Day3 Prv 0 0 0 0 0 0	: W - Act 0 0 0 0 0 0 0 0	NS 1 2 4 2 4 2 2 2 2 2 2	Opt 0 0 0 0 0 0 0 0 0 0 0 0 0 0 0 0 0 0 0	Day4: Prv 0 0 0 0 0 0	Act 0 0 0 0 0 0 0	NS 1 5 4 2 3 1 4 2 2	Opt 0 0 0 0 0 0 0 0 0 0 0 0 0 0 0 0 0 0 0	Day5 Prv 0 0 0 0 0 0	F - Act 0 0 0 0 0 0	NS 0 2 3 2 3 1 4 2
Q2	1 2 3 4 5 6 7 8	0 0 0 0 0	0 0 0 0 0 0	0 0 0 0 0 0	2 5 3 3 1 2 2 3	0 0 0 0 0 0	0 0 0 0 0 0	0 0 0 0 0 0 0	0 2 8 3 1 1 4 2	0 0 0 0 0 0	0 0 0 0 0 0	0 0 0 0 0 0	1 3 4 2 3 3 3 1 4	0 0 0 0 0 0	0 0 0 0 0	0 0 0 0 0 0	2 1 4 3 3 1 1 3	0 0 0 0 0 0 0	0 0 0 0 0 0	0 0 0 0 0 0	2 2 1 3 3 2 3 0 2
Q3	1 2 3 4 5 6 7 8	0 0 0 0 0	0 0 0 0 0 0	0 0 0 0 0 0	0 5 3 2 6 3 1 2 2	0 0 0 0 0 0	0 0 0 0 0 0	0 0 0 0 0 0 0	2 5 2 3 1 9 2	0 0 0 0 0 0	0 0 0 0 0 0	0 0 0 0 0 0	2 1 2 1 3 0 2 7 4	0 0 0 0 0 0	0 0 0 0 0 0 0 0	0 0 0 0 0 0	2 1 4 4 3 1 2 3 2	0 0 0 0 0 0 0	0 0 0 0 0 0	0 0 0 0 0 0	2 0 4 3 3 2 3 1
Q4	1 2 3 4 5 6 7 8 9 gend:	0 0 0 0 0 0 0 Per=Pe	0 0 0 0 0 0 0 0 riod,	0 0 0 0 0 0 0 0 0 t:	1 2 3 5 3 2 3 3 eOptimu	0 0 0 0 0 0 0 0 0 0 rm, Pr	0	0	2	Act=Acti tionSize	0 0 0 0 0 0 0 ual n	umber secti	1 1 3 2 3 3 1 5 of st	0 0 0 0 0 0 0 0 udents.	0	0 0 0 0 0 0	1 1 2 2 3 5 5 5 4	0 0 0 0 0 0 0	0 0 0 0 0 0	0 0 0 0 0 0 0	2 1 2 2 5 4 5 3 2
₩i	ng Hig	h Schoo	ol I	nitia	l Run				Perio	d-Load S	tats	Repo	t PLS	R				1	2/2/20	11 11	:26 AM



# 27 - Room Schedule Report - RSR

The purpose of the Room Schedule Report is to display the schedule for each room.

The Room Schedule Report lists room by name. Each room lists the sections for that room in the legend. For each section in the legend, it shows the section ID, period, term, meeting days, teacher, the number of students enrolled, and the section sequence number. Above displays a grid that indicates, through listing the reference code for the section, the period and meeting day for each section by term.

## **Report Details:**

Room: Room number and Name Category: Subject Category Code Opt. Capacity: Optimum Capacity Max. Capacity: Maximum Capacity

Grid: Displays a group of sections, which are indicated by a reference code, sorted by term, period and

meeting day.

## Legend

Ref: The code used in the grid to represent the section.

Course-Sec: Course Id and Section number.

Per: Period the section meets.
Term: Term the section meets.

Days: Meeting day(s) the section meets.

Teacher: Teacher assigned to the section.

Enrol: Total number of students enrolled in the section.

Seq: Sequence number of the section (when it was created).

#### **Summary**

Avail Load: Maximum number of periods the room can be scheduled for.

Reg. Load: Requested average number of periods for the room to be scheduled for the course.

Reg Pct: Percentage of above relative to the room's available number of periods.

Sched Load: Scheduled number of periods for the room.

Sched Pct: Percentage of scheduled periods for the room relative to average.

Util Pct: Percentage of room utilized.



```
King High School Initial Run Room Schedule Report RSR 12/2/2011 11:26 AM
Room: 031 Classroom Category=EL
                                     opt.Capacity = 40 Max.Capacity = 50
Trms
       Q1
               Q2
                       Q3
                               04
      MTWHE MTWHE MTWHE
Days
 Per
      ____
             ----
                     ____
                             ____
  1
      EFABC DGHIJ KLMNP QRS.O
      . . . . .
             ..... .....
      . . . . .
  4
      . . . . .
  5
  6
  7
  8
  9
Legend:
                    Per Term Days
 Ref Course-Sec
                                     Teacher
                                                           Enrol
                                                                    Seq
     PP61D2-1 1
                                      Jacque Henry
                                                                     20
                         Q1 W
     PP61D-1
                  1 Q1 H
1 Q1 F
1 Q2 M
1 Q1 M
1 Q1 T
1 Q2 T
1 Q2 W
1 Q2 H
1 Q2 F
                    1
                        Q1 H
                                      Jacque Henry
                                                                     21
 В
     PP61D-2
                                                                     23
 C
                                     Jacque Henry
     PP61D-2
PP61D-4
PP62M-1
PP61M2-1
 D
                                    Jacque Henry
                                                                     26
 Ε
                                     Jacque Henry
                                                                    54
 F
                                                                    55
                                    Jacque Henry
     PP60M2-1
 G
                                                                   56
                                    Jacque Henry
     PP60M-1
                                                                1
                                                                    57
 Н
                                    Jacque Henry
     PP60M-2
PP60M-4
PP63C-1
                        Q2 H
Q2 F
Q3 M
Q3 T
 Ι
                                     Jacque Henry
                                                                    60
 J
                                     Jacque Henry
                                                                     63
                    1
 K
                                      Jacque Henry
                                                                    88
     PP62D2-2
PP62D-3
PP62D-4
                   1 Q3 T
1 Q3 W
 L
                                      Jacque Henry
                                                                   108
 M
                                     Jacque Henry
                                                                   112
                   1 Q3 H
1 Q4 F
1 Q3 F
 N
                                                                   113
                                     Jacque Henry
     SC55W2-1
                                                               21 115
 0
                                     Jacque Henry
 Р
     5C55W-1
                                     Jacque Henry
                                                              22
                                                                   116
                   1 Q4 M
1 Q4 T
 Q
     SC55W2-2
                                      Jacque Henry
                                                               21
                                                                   118
 R
     SC55W-2
                                                               21
                                                                   119
                                      Jacque Henry
 5
     SC55W-3
                                                               22
                                      Jacque Henry
                                                                   120
                                                      Schd
Summary:
                      Avail
                                        Req Sched
                                                              Util
                               Req.
                                       PCT
                                                       Pct
                       Load
                               Load
                                              Load
                                                               Pct
                                                19 203.1%
                                       5.2%
                        180
                                9.4
                                                            10.6%
```



# 28 - Room Utilization Report - RUR

The purpose of Room Utilization Report is to display the percentage of time rooms are being utilized in the schedule.

The Room Utilization Report lists all rooms by name, and shows the available period load, requested period load, the requested period load percentage, the scheduled period load, the scheduled period load percentage, and the room utilization percentage.

## **Report Details:**

Room Id: Room Number

Room Type: Type of room. Example regular classroom, gym, cafeteria, labs, etc. Cafeteria type rooms need to be set up in one or more of the following situations:

- 1) System is to handle lunch (lunch is defined for the school.
- 2) Multiple cafeteria/lunch rooms exist.
- 3) Lunch type courses are present.
- 4) Different student groups need to be scheduled during different periods.
- 5) Lunch type courses are assigned to students, or system is requested to auto-generate lunch requests based on some criteria i.e. grade level, term, etc.

Tchrs Pref Count: Number of teachers requesting the room as their preferred room. If more than one teacher is requesting the same room, as their preferred room, then the room may be shared between those teachers. It is desirable to have no more than one teacher to ask for the same room as their preferred room.

Maximum Capacity Seats: Maximum capacity or number of seats, is the maximum number of students that can be scheduled in the room. If this maximum is observed, then sections with optimum section size greater than the capacity may not be scheduled in this room. Note that this maximum is different from section/class maximum size. MSB tries to find a room that meets each course and section's requirements. Normally both, capacity and section maximums, should be observed during the final runs.

Avail Period Load: Available number of periods the room can be scheduled for. By default all rooms are available for the entire grid. Rules, such as Time Constraints, will reduce the availability. Time Constraints are usually used to reserve the room for other purposes. An example of that would be a regularly scheduled departmental meeting on certain periods (within the scheduling grid).

Req Period Load: Requested/Required period load is calculated by the system. This, in a nutshell, is the average period load for all courses that can possibly be scheduled in the room.

Sched Period Load: Actual scheduled periods for the room.

Req Load/ Avail%: This is a percentage of requested period load over the available/maximum period load.

Sched Load/Req%: Percentage of scheduled period load over requested/avg periods. 100% means all requests were met. A value less than 100% means that some sections were not scheduled with rooms, as expected.

Util Sched/Avail%: Percentage of overall utilization. This number is computed by dividing the scheduled period load by the total/maximum available load. It may be under 100% for clasrooms, especially if lunch is scheduled by the system (that is because most class rooms would be empty during lunch hours).



King H	igh School	Initial Run Room	Utiliza	ation N	Report R	UR	1	5/73/5075	2:12 F	PM
Room	Room	Tchrs Maximum	Avail	Reg	Sched	Reg	Sched	Util		
Id	Type	Pref Capacity				Load/	Load/	Sched/		
	- 37-	Count Seats		Load	Load	Avail%	Req%	Avail%		
			٠.	_	_					
037	Default	50	36	_ 5	8	14%	159%	22 - 2%		
033	Default	50	36	1.9		5-1%	795%	8-3%		
034	Default	50	36	5-5	3	P-7%	137-3%	8-3%		
035	Default	50	36	2.2	4	P-7%	193-7%	77-7%		
036	Default	50	36	_ 5	6	14%	774-5%	16.7%		
039	Default	50	36	5.5	3	P-7%	137-3%	8-3%		
040	Default	50	36	5.5	3	6 - J.%	137.3%	8-3%		
041	Default	50	36	5.5	3	6 - J.%	137.3%	8-3%		
042	Default	50	36	1.9	ŀ	5-1%	54%	2-8%		
043	Default	50	36	5.5	3	6-1%	137.3%	8-3%		
044	Default	50	36	3.2	4	8-8%	152-9%	77-7%		
050	Default	50	36	7-9		55-7%	125-8%	27.8%		
051	Default	50	36	4 - 4		75.5%	90.8%	11.1%		
052	Default	50	36	5-8	4	7-9%	140.5%	11-1%		
053	Default	50	36	4 - 4	4	75.5%	90-8%	11.1%		
054	Default	50	36	5.8	4	7-9%	140.5%	11.1%		
055	Default	50	36	3.2	4	8-8%	125.8%	11.1%		
056	Default	50	36	4 - 4	7	75.5%	158-9%	19.4%		
700	Default	50	36	23.5	25	65.4%	70P·5%	69.4%		
700	Default	50	36	23 - 5	19	65-4%	80.7%	52.8%		
707	Default	50	36	9-8	77	27.1%	112.7%	30.6%		
707	Default	50	36	9-8	7	27.1%	71 - 7%	19.4%		
705	Default	50	36	5-6	5	15-4%	90%	13.9%		
705	Default	50	36	5-6	7	15.4%	756%	19.4%		
703	Default	50	36	4 - 8	8	13.3%	766 - 9%	22.2%		
703	Default	50	3P	4 - 8	7	13.3%	1146%	19.4%		
104	Default	50	36	5.3	5	14-8%	93.9%	13.9%		
105	Default	50	36	7-9		22.1%	151%	33.3%		
105	Default	50	3P	7.9	9	22.1%	113.3%	25%		
706	Default	50	36	5.1	8	14.2%	156-8%	22.2%		
708	Default	50	36	2.5	3	6-9%	757%	8-3%		
770	Default	50	36	2.5	3	6.9%	757%	8-3%		
777	Default	50	36	3	4	8-2%	135.4%	77-7%		
775	Default	50	36	3.8	4	70-P%	104-9%	77-7%		
775	Default	50	36	3-8	4	70-P%	104-9%	77-7%		
773	Default	50	36	5-7	4	Ŀζ	186-4%	77-7%		
114	Default	50	36	5.3	Ь	14.8%	775-6%	16.7%		
776	Default	50	36	2.5	4	6.9%	767-3%	77-7%		
119	Default	50	36	5-1	7	14.2%	137.2%	19.4%		
750	Default	50	36	5.3	Ь	14.8%	775-6%	16.7%		
757	Default	50	36	7.2		50-7%	124.2%	25%		
757	Default	50	36	7.2		20.1%	110-4%	22.2%		
753	Default	50	36	5.3		14.8%	775-6%	16.7%		
753	Default	50	36	5-3	Ь	14-8%	775-6%	16.7%		
				_						
				Page	<u></u>					



# 29 - Rules Report - RR

The purpose of the Rules Report is to list all of rules applied during the scheduling run.

The Rules Report lists all rules set for the simulation.

## **Report Details:**

Level: Category Level (School, Category, Course, etc.)

Identifier: Course ID number(s)

Module: The part the scheduler the rule was applied to. (i.e. Builder, Loader, etc.)

Type: The type of rule that was applied. (i.e. Link, Section Attributes)

Status: \*

Rule Description: A description of the rule that was applied, including which sections it applied to if

applicable.



Нс	pe High Scho	ol Initial Run		Ru	ıles Rep	ort RR	1/5/2012 12:54 PM
No	. Level	Identifier	Module	Type	Status	Rule Description	
	l Course	ACID	Loader	PropConstraint	: E/0	<pre>[Include] Students [MSB_GL_CONST] if [1/1 met:</pre>	l criterion is
	2 Course	AD86W	Loader	PropConstraint	: E/0	<pre>[Include] Students [MSB_GL_CONST] if [1/1 met:     1) GRADE_ATT is one of {11, 12}</pre>	1 criterion is
	3 Course	AG29	Loader	PropConstraint	E/0	<pre>[Include] Students [MSB_GL_CONST] if [1/1 met:     1) GRADE_ATT is one of {10, 11, 12}</pre>	l criterion is
	4 Course	AG31	Loader	PropConstraint	E/0	<pre>[Include] Students [MSB_GL_CONST] if [1/1 met:     1) GRADE_ATT is one of {10, 11, 12}</pre>	l criterion is
	5 Course	AG51	Loader	PropConstraint	: E/0	<pre>[Include] Students [MSB_GL_CONST] if [1/1 met:     1) GRADE_ATT is one of {10, 11, 12}</pre>	1 criterion is
	⊾ Course	AR33	Loader	PropConstraint	E/0	<pre>[Include] Students [MSB_GL_CONST] if [1/1 met:     1) GRADE_ATT is one of {10, 11, 12}</pre>	1 criterion is
	7 Course	AR34	Loader	PropConstraint	: E/0	<pre>[Include] Students [MSB_GL_CONST] if [1/1 met:     1) GRADE_ATT is one of {10, 11, 12}</pre>	1 criterion is
	å Course	AR40	Loader	PropConstraint	E/0	<pre>[Include] Students [MSB_GL_CONST] if [1/1 met:     1) GRADE_ATT is one of {10, 11, 12}</pre>	1 criterion is
	9 (ourse	AR41	Loader	PropConstraint	: E/0	<pre>[Include] Students [MSB_GL_CONST] if [1/] met:</pre>	l criterion is
]	O Course	AR42	Loader	PropConstraint	: E/0 Pag	<pre>EInclude  Students  EMSB_GL_CONST  if  E1/1 met:</pre>	l criterion is



# 30 - Sections Scheduled Time Analysis Report - SSTAR

The purpose of the Sections Scheduled Time Analysis Report is to list each section and each possible time pattern (Period:Term:MeetingDay) that it can be scheduled.

The Sections Scheduled Time Analysis Report lists each section, and for each section lists each possible time pattern (Period:Term:Meeting Day), the fit factor for the time pattern, the student factor for the time pattern, the period load factor, the teacher factor, room factor, and rank.

# **Report Details:**

Time Pattern: (Period:Term:MeetingDay)

Fit Factor: Fit Factor is computed by the system. It measures how well this pattern fits other patterns For example patterns that conflict with lunch sections will show higher numbers. A time pattern that forms a horizontal block (same period, but on different days) with other patterns show lower numbers (good). An asterisk (\*) beside this number indicates that the time pattern overlaps with mapped sections and was not chosen. A question mark(?) beside this number indicates that the time pattern overlaps with mapped sections, but was chosen. a relative number measuring how well this structure fits other structures.

Student Factor: Student Factor is a number representing availability of the pattern for the relevant student groups. For example any pattern that conflicts with a previously built singleton sections shows high numbers, especially if a lot of students are requesting the course. In other words, it measures the probability of the number students that may end up in conflict, should the pattern be chosen for the section.

**NOTE:** Although the Builder does not really schedule students, it keeps track of their availability, by group, using an internally constructed Conflict Matrix (please refer to 'Course Req Conflict Mtx Report (CRCMR)' for more details.

P. Load Factor: Period Load Factor is a function of number of students already allocated to the periods in the pattern. In general MSB tries to balance number of students scheduled for each period in the grid by grade level as well as totals for the school. The result of this factor, and how well it worked, could be verified bt the 'Period-Load Stats Report (PLSR)' For example if you have 1000 students in your school and expect a full schedule for every student, then the optimum number of students expected to be scheduled in each period is 1000. The patterns that cause this number to go over the 1000 optimum, for any periods in the pattern, are penalized and show a much larger number. The Builder tries to avoid patterns with large numbers, as it builds each section. An asterisk (\*) besides the number indicates that at least one period would be overloaded, if the pattern were chosen. A question mark (?) besides the number indicates that at least one period was overloaded and the pattern was chosen.

Teacher Factor: Teacher Factor is computed based on the availability of teachers, for the pattern. The more teachers are available the smaller this number will be. An asterisk (\*) besides the number indicates that no teacher is available for the pattern. MSB avoids patterns that no teacher is available, unless it is forced to.

**NOTE:** Teachers' availability is automatically adjusted for variables, such as, lunch allowance, Time Constraints, optimums/maximums, etc.

An asterisk(\*) beside this number indicates that no teacher was available for the time pattern.

Room Factor: Room Factor is computed based on the availability of rooms for the pattern (similar to Teacher Factor). An asterisk(\*) beside this number indicates that no room was available for the time pattern.

Composite Rank: Composite Rank is computed by a formula based on all the factors explained above. This is the number, ultimately, the Builder uses to choose a pattern, unless some rules alter its decision. The Builder chooses the time pattern with the lowest Composite Rank. Three asterisks (\*\*\*) to the right of the number, indicates the pattern chosen with available resources. Less than 3 asterisks, indicates inability to find resources for the section, but scheduled it where students and/or resource were available. No asterisk beside the Rand indicates that the pattern was not selected (rejected). MSB always chooses a pattern, unless some rules or constraints instruct it to do otherwise.



King	High School	ol Initial Ru	n Secti	ons Sched	duled Time	Analysis	Report SSTAR	12/13/2012 2:12 PM
CCEN-	-01/1 (1)	SchedPrio = M	edium					
#	Time	Fit	Student	P.Load	Teacher	Room	Resource	Composite
	Pattern	Factor	Factor	Factor	Factor	Factor	Factor	Rank
1	1:Q1:1	456	49	110	337	453	1?	375760420864 ***
2	2:Q1:1	456	49	110	337	453	1*	375760420864
3	3:Q1:1	456	49	110	337	453	1*	375760420864
4	4:Q1:1	456	49	110	337	453	1*	375760420864
5	5:Q1:1	456	49	110	337	453	1*	375760420864
6	6:Q1:1	456	49	110	337	453	1*	375760420864
7	7:Q1:1	456	49	110	337	453	1*	375760420864
8	8:Q1:1	456	49	110	337	453	1*	375760420864
9	9:Q1:1	456	49	110	337	453	1*	375760420864
10	1:Q2:1	456	49	110	337	453	1*	375760420864
11	2:Q2:1	456	49	110	337	453	1*	375760420864
12	3:Q2:1	456	49	110	337	453	1*	375760420864
13	4:Q2:1	456	49	110	337	453	1*	375760420864
14	5:Q2:1	456	49	110	337	453	1*	375760420864
15	6:Q2:1	456	49	110	337	453	1*	375760420864
16	7:Q2:1	456	49	110	337	453	1*	375760420864
17	8:Q2:1	456	49	110	337	453	1*	375760420864
18	9:Q2:1	456	49	110	337	453	1*	375760420864
19	1:Q3:1	456	49	110	337	453	1*	375760420864
20	2:Q3:1	456	49	110	337	453	1*	375760420864
21	3:Q3:1	456	49	110	337	453	1*	375760420864
22	4:Q3:1	456	49	110	337	453	1*	375760420864
23	5:Q3:1	456	49	110	337	453	1*	375760420864
24	6:Q3:1	456	49	110	337	453	1*	375760420864
25	7:Q3:1	456	49	110	337	453	1*	375760420864
26	8:Q3:1	456	49	110	337	453	1*	375760420864
27	9:Q3:1	456	49	110	337	453	1*	375760420864
28	1:Q4:1	456	49	110	337	453	1*	375760420864
29	2:Q4:1	456	49	110	337	453	1*	375760420864
30	3:Q4:1	456	49	110	337	453	1*	375760420864
31	4:Q4:1	456	49	110	337	453	1*	375760420864
32	5:Q4:1	456	49	110	337	453	1*	375760420864
33	6:Q4:1	456	49	110	337	453	1*	375760420864
34	7:Q4:1	456	49	110	337	453	1*	375760420864
						Page	1	



## 31 - Sections Scheduled-Seq Report - SSR

The purpose of the Sections Scheduled-Seq Report is to list all the sections in the sequence they were scheduled with the time analysis information for each.

The Sections Scheduled-Seq Report lists all sections by sequence number. Each section lists the time structure used for the section, the number of sections, the general load factor, time factor, teacher factor, room factor, student factor, course-link factor, pattern choice, and composite rank.

## **Report Details:**

Seq: Sequence number of the section, in what order it was created.

Course-Sec: Course ID and section number

Time Struct: Number of periods, times the number of terms, times the number of meeting days. For example, courses that have one period and are scheduled for only one term, and use one meeting day would have a structure of 1x1x1.

# of Sec.: Total number of sections for that course.

Grade Factor: Grade Factor is a computed number based on the grade level the course/section is offered to. The higher grades are given a higher priority by default, unless altered by the simulation rule(s). Lower number represents higher priority.

Time Factor: Time structure of the section, represented by PxTxD, where 'P' is the number of periods, 'T' is the number of terms, and 'D' is the number of days for each section/class.

Teacher Factor: Teacher Factor is computed based on number of teachers and their availability. The lower the number the more difficult it is to find teachers for the section.

Room Factor: Room Factor (similar to above). Sections with less room choices, like labs or gym show lower numbers. The lower the number the more difficult it is to find rooms for the section.

Student Factor: Student Factor is computed based on number of students requesting the course and the conflict matrix. Popular courses, especially if requests come from different grades, will show lower numbers. The lower the number the more difficult it is to build the section.

Crs-Link Factor: Course-Link Factor is computed when the section is involved in a pair or more linked courses. The lower the number the more difficult it is to build the section.

Pattern Choice: Two numbers are shown with a slash '/' between them. Available time patterns are ranked based on the quality and overall fitness for students. The first choice is shown as '1', and the 2nd choice as '2', etc.. The 2nd number (after the /) is the total number of available patterns for the section. However if resources are not available for the 1st choice, then the Builder may choose 2nd, 3rd, choice. Lower numbered choices, usually, results in lower number of conflict students.

Composite Rank: Composite Rank, an overall number computed based on all the factors. This is the number that determines the order the section is built ('Seq' column). The lower the number the more difficult it is to build. A letter 'F' or 'P' may follow the Rank number, indicating a Frozen or a Prescheduled section.



King	High School	Initia	1 Run		S	ections Sc	heduled-	Seq Repo	ort SSSR		12/13	3/2012 5:15 bW
Sea	Course-Sec	Time	# of	Sched	Grade	Time	Teacher	Room	Student	Crs-Link	Pattern	Composite
		Struct			Factor		Factor		Factor	Factor	Choice	Rank
	CCEN-D1	тхтхт	1	41	3	5567	39	5	2	100	1/36	10681960
2	ALSIJO-OJ	тхтхт	1	41	3	5567	48	3	5	700	1/36	19720540
3	NC961-01	тхтхт	1	41	3	5567	20	13	5	700	1/36	35606531
	NC951-01	тхтхт	1	41	3	5567	20	13	5	700	1/36	35606537
	NC941-01	тхтхт	1	41	3	5567	20	13	5	700	7/36	35606531
	NC931-01	тхтхт	1	41	3	5567	20	13	5	700	1/36	35606537
	NC457-07	тхтхт	7	41	3	5567	20	13	5	700	7/36	35606531
	NC477-07	тхтхт	1	41	3	5567	20	13	5	700	1/36	35606531
	NC901-01	тхтхт	7	41	3	5567	20	73	5	700	7/36	35606537
	NC501-01	тхтхт	1	41	3	5567	50	13	5	700	1/36	35606531
	NC401-01	ГхГхГ	7	41	3	5567	20	13	5	700	7/36	35606531
	ST15-01	ГхТхТ	7	41	3	5567	43	11	5	700	1/36	61763635
	TO-20T15	ГхГхГ	7	41	3	5567	43	77	5	700	7/36	61,763635
	PA891-01	тхтхт	1	41	3	5567	40	79	5	700	7/36	98602700
	AG99-01	тхтхт	1	41	3	5567	41	57	5	700	7/36	117912396
	46377-D7	тхтхт	1	41	3	5567	41	57	5	700	7/36	117912396
	AG252-01	тхтхт	1	41	3	5567	43	57	5	700	1/36	1117912396
	AG251-01	тхтхт	1	41	3	5567	41	57	5	700	7/36	117912396
	L2357-07	тхтхт	1	41	3	5567	43	55	5	700	1/36	129552998
	IT99-01	ГхГхГ	7	41	3	5567	43	55	5	700	7/36	129552998
	IT952-01	ГхГхГ	1	41	3	5567	43	55	5	700	1/36	129552998
	IT951-01	тхтхт	7	41	3	5567	43	55	5	700	7/36	129552998
	IT931-01	тхтхт	1	41	3	5567	43	55	5	700	1/36	129552998
	IT73-01	тхтхт	7	41	3	5567	43	55	5	700	7/36	129552998
	IT51-01	тхтхт	7	41	3	5567	43	55	5	700	1/36	129552998
	IT35-01	ГхГхГ	7	41	3	5567	43	55	5	700	7/36	129552998
	IT34-01	ГхТхТ	7	41	3	5567	43	55	5	700	1/36	129552998
	IT33-01	тхтхт	1	41	3	5567	43	55	5	700	1/36	129552998
	KD305-07	ГхГхГ	7	41	3	5567	40	24	5	700	1/36	131470272
	RD701-01	ГхГхГ	7	41	3	5567	40	24	5	700	1/36	131470272
	BE91-01	ГхГхГ	1	41	3	5567	39	25	5	700	7/36	133524492
	BE74-01	ГхТхТ	7	43	3	5567	39	25	5	700	7/36	133524492
	BE53-01	ГхГхГ	1	41	3	5567	39	25	5	700	7/36	133524492
	BE51-01	ГхТхТ	7	41	3	5567	39	25	5	700	1/36	133524492
	BE48-01	ГхГхГ	7	41	3	5567	39	25	5	700	7/36	133524492
	BE39-01	ГхТхТ	7	41	3	5567	39	25	5	700	7/36	133524492
37	PE99-01	ГхГхГ	1	43	3	5567	41	24	5	700	7/36	134757030
							Page	1				



# 32 - Student Properties Report - SPR

The Student Properties Report lists all students in the schedule alphabetically. It provides detailed information about each student including, ID number, ethnic code, gender, grade level and House or Team.

## **Report Details**

Student: Student's name.

ID: Student's identification number

EthnicCode: Ethnic code used by the district

Gender: Gender

Gradelevel: Grade level

SchedHouse: The House the student is scheduled in. SchedTeam: The Team the student is scheduled in.



ope High School I	nitial Run	Student P	roperti	es Report	SPR	11/5/2018	12:54 P
Student	ID	EthnicCode	Gender	GRADE_ATT	Gradelevel	SchedHouse	SchedTea
Abbott <sub>1</sub> Billy	905483	ZIH	M	75	75	blank	blank
Abel <sub>ı</sub> Albert	735693	0.7	M	75	75	blank	blank
\bernathy₁ Bruce	879138	HIZ	M	75	75	blank	blank
bernethy, Anne	902870	TWO	F	11	77	blank	blank
bers, Douglas	900757	01	M	75	75	blank	blank
brigo <sub>1</sub> Scott	148102	0.7	M	75	75	blank	blank
cevedo <sub>a</sub> Andrew	886630	ZIH	M	11	77	blank	blank
cevedo Ashley	901830	HIZ	F	10	10	blank	blank
cevedo: Gloria	985872	ZIH	F	75	75	blank	blank
ckley <sub>1</sub> Brian	913948	TWO	M	75	75	blank	blank
costa Eugene	873921	LIS	M	75	75	blank	blank
costa, John	150265	ZIH	M	11	11	blank	blank
cunia Kenneth	110412	HIZ	M	10	10	blank	blank
dair <sub>a</sub> Alan	871626		M	11	11	blank	blank
dair <sub>a</sub> Diane	903912	01	F	10	10	blank	blank
dair <sub>a</sub> Timothy	888621	0.1	M	11	11	blank	blank
dams, Albert	889844	01	M	11	11	blank	blank
ldams <sub>a</sub> Howard	873985	01	M	75	75	blank	blank
damski Alan	872035	01	M	10	10	blank	blank
Adams, Larry	889314	0.1	m	11	11	blank	blank
Adams, Martin	887623	0.1	M	11	11	blank	blank
Adams, Scott	939208	0.1	M	75	7.2	blank	blank
Adamsı Sean	877340	01	M	75	75	blank	blank
dams Stephen	907655	01	M	10	10	blank	blank
Addington, Paula	871686	01	F	75	75	blank	blank
Aelvoet, Jesse	944233	07	M	75	75	blank	blank
Aguado a Bobby	943822	ZIH	M	10	10	blank	blank
Aquado, Karen	135319	HIS	F	75	75	blank	blank
\quilar₁ Carolyn	902692	ZIH	F	1.0	10	blank	blank
Aguilar, Gregory	115003	HIZ	M	1.0	1.0	blank	blank
Quilar, Kathleen	132888	HIZ	F	10	70	blank	blank
Aquilar, Roger	991071	ZIH	M	75	75	blank	blank
Aguilar, Stephen	108367	HIS	m	11	11	blank	blank
Aguirre, Jason	952357	HIS	m	75	12	blank	blank
Aguirre, Mary	952375	ZIH	F	11	11	blank	blank
Ahlstrom, Jack	889775		m	11	11	blank	blank
Ahlstrom: Linda	120451	01	F	10	10	blank	blank
Aitchison, Alice	871731	01	F	75	75	blank	blank
Aitchison, Karen	8PP50P	01	F	70	10	blank	blank
. z cz com r kar en	102 110			Page	7 20	DIGIN	DIGIIK



# 33 - Student Requests Summary Report - SCRSR

The purpose of the Student Requests Summary Report provides a quick summary to view the number of required and elective requests for the student.

## **Report Details**

Student: Student's name.

Student ID: Student's identification number

GL: Student's grade level

Required-Requests

No.of Reqs: Number of required requests

Per. Load: Number of periods with required requests Sched Load: Actual scheduled required requests

**Elective-Requests** 

No.of Reqs: Number of elective requests

Per. Load: Number of periods with elective requests Sched Load: Actual scheduled elective requests



Hope High School I	Initial Run Studen	t R	equests	Summar	y Rep	ort SCR	SR 11/	5/2012	12:54	ΡM
			Require	d-Reau	iests	Electi	ve-Rea	uests		
Student	Student			Per- S		No-of		Sched		
Name	ID	GL	Reas	Load	Load	Reas.	Load	Load		
Abbott, Billy	905483	75	7	7	Ь	75	7.5	75		
Abernethy, Anne	902870	11	1	1	l.	2	2	2		
Acevedo  Andrew	886630	11	4	4	3	2	2	2		
Acevedon Ashley	901830	10	Ь	6	4	7	7	5		
Ackleya Brian	913948	75	5	5	4	9	9	9		
Acosta, Eugene	873921	75	7	7	Ь	75	7.5	75		
Acosta, John	150265	11	9	9	Ь	Ь	6	5		
Acunia <sub>n</sub> Kenneth	110412	70	Ь	6	4	Ь	Ь	4		
Adair <sub>a</sub> Alan	871626	11	4	4	3	11	11	11		
Adair <sub>a</sub> Diane	903912	70	Ь	Ь	3	7	7	7		
Adair <sub>a</sub> Timothy	888657	11	8	8	7	Ь	6	Ь		
Adams <sub>1</sub> Albert	889844	11	6	Ь	Ь	9	9	8		
Adams <sub>1</sub> Howard	873985	75	3	3	3	70	70	70		
Adams <sub>1</sub> Larry	889314	11	8	8	7	5	5	5		
Adams <sub>a</sub> Martin	887623	11	7	7	7	Ь	Ь	4		
Adams a Scott	939208	75	3	3	3	11	11	11		
Adamsı Sean	877340	75	3	3	3	11	11	70		
Adams <sub>1</sub> Stephen	407655	70	Ь	6	3	8	8	8		
Addington <sub>1</sub> Paula	871686	75	5	5	4	7	7	7		
Aelvoet <sub>1</sub> Jesse	944233	75	5	5	4	5	5	5		
Aguado a Bobby	943822	70	6	Ь	4	8	8	5		
Aguado <sub>a</sub> Karen	135319	75	Ь	6	3	8	8	Ь		
Aguilar <sub>ı</sub> Carolyn	902692	70	6	Ь	2	8	8	Ь		
Aguilar <sub>ı</sub> Roger	991071	75								
Aguilar <sub>a</sub> Stephen	108367	77	8	8	7	6	6	6		
Aguirre <sub>i</sub> Jason	952357	75	3	3	3	70	70	70		
Aguirre <sub>a</sub> Mary	952375	11	4	4	4	70	70	9		
Ahlstrom, Jack	999775	77	8	8	7	5	5	5		
Ahlstroma Linda	120451	70								
Aitchison, Alice	871731	75	5	5	4	70	70	70		
Aitchison, Karen	8PP50P	70	6	Ь	3	8	8	8		
Akagawa Adam	165923	77	_	_	_					
Ake Joshua	889794	77	8	8	7	6	6	6		
Akin <sub>1</sub> Andrea	902875	70	Ь	6	3	8	8	8		
Akpan, Tina	165110	70			-					
Alarcon, Frank	886651	70	6	<u> </u>	5	8	8	8		
Alcazarı Eugene	141517	70	6	6	4	8	8	8		
Alcazarı Eugene	141666	10	9	9	3	3	3	3		
Alcorn, Donald	929994	11			_					
Alder Brenda	967569	70	4	4	3	9	9	8		
Alder Lawrence	910024	75	5 3	5 3	5 3	8	8 9	8 9		
Aldera Sarah	968416	75	3	3	2	9 10	-	70		
Aldrich, Steve	873815	75 75	7	7	5	ПП	10 7	2 חיד		
Alexander, Fred	975140	ПC	r Page			•	(	(		
			raye	:	1					



## 34 - Student Schedule Report - SSR

The purpose of the Student Schedule Report is to display each student's schedule.

The Student Schedule Report lists each student by student ID. For each student, it lists the sections scheduled for that student in the legend. For each section in the legend, it shows the period, the term, the meeting days, the room, the teacher, the number of students enrolled, and the section sequence number. Above it shows a grid that indicates, through listing the reference code for the section, the period and meeting day for each section by term.

## **Report Details:**

### **Student Name and Perm Number**

Status: Student's Schedule Status, including undersubscribed, oversubscribed, etc.

#### **Conflict Status**

Grid: Displays a group of sections, which are indicated by a reference code, sorted by term, period and meeting day.

## Legend

Ref: The code used in the grid to represent the section.

Course-Sec: Course Id and Section number.

Per: Period the section meets.
Term: Term the section meets.

Days: Meeting day(s) the section meets.

Room: Room number where the section , eets

Teacher: Teacher assigned to the section.

Enrol: Total number of students enrolled in the section.

Seq: Sequence number of the section (when it was created).

### **Summary**

Subject Category: The subject category that the student's course requests were listed under.

Periods Requested: The number of periods requested in each subject category. Periods Scheduled: The number of periods scheduled in each subject category.



```
King High School Initial Run Student Schedule Report SSR
                                                                 12/5/2011 12:51 PM
Joseph Dokic [100231]
                         Status = UnderSubscribed
                                                            ConflictFree
       Q1
              Q2
                      Q3
                              Q4
Days MTWHF MTWHF MTWHF
Per
             F.... ....I .....
                    ...c.
                            ....K
      . H. . .
             . . . . .
  3
      . A. . .
                     .....
             . . . . .
  5
  6
                            Ε....
      . . . . .
             . . . . .
                     . . . . .
                     ..M..
                            ..L..
      . . . . .
             ...B.
                            ...G.
      . . . . .
                     . . . . .
  9
                    ....D .....
Legend:
Ref Course-Sec
                     Per Term Days
                                           Room
                                                       Teacher
                                                                           Enrl Seq
                                                                           23 1336
                                           310
   AR63-2
                      4 Q1
                               Т
    EN47-26
                        Q2
                                           238
                                                                            19 1037
                      2 Q3
9 Q3
   EN472-07
                                           203
                                                                            34
                                                                              984
C
                              Н
   IT61-2
                              F
                                           320
                                                                           13 1616
                                                                           24 1668
19 2140
 Ε
   IT712-1
                      6
                         Q4
                              M
                                           315
                         Q2
 F
    MA30-08
                               Μ
                                           100
                         Q4
Q1
Q3
                      8 2 1
                                                                           12 1909
   MU34-1
                                           402
 G
                               Н
   NC902-2
                               Т
                                           304
                                                                           778 1084
                                                                           15 436
31 886
   PE4917-1
                               F
                                           505
 Ι
                                                       5 Graves
                         Q3
 J
    PE4923-1
                               W
                                           GYM
 K PE762-5
                         Q4
                               F
                                           501
                                                       N Fox
                                                                            33
                                                                                271
                                                                           23 1278
    SC49-07
                                           150
                                                       R Pagel
M SC492-07
                                                                            26 1279
  Subject Category
                           Periods
                                     Periods
                           Requested Schduled
                                             1
2
2
                                   1
2
  Art
  English
  Industrial Technology
                                             1
  School 3
                                   1
  Math
                                   1
                                             1
  Music/Performing Arts
                                   1
                                             1
  Physical Education
                                             3
                                   3
                                   2
                                             2
  Science
                                  13
    Totals:
                                            1
                                              Page 1
```



## 35 - Teacher Allocation Summary Report - TASR

The purpose of the Teacher Allocation Summary Report is to show what categories teachers are allocatied to for the builder. This will give statistics for their utilization by category.

## **Report Details:**

**Teacher Name:** 

Category: Subject Category

Cat # of Crs's: Number of courses in that category.

Cat # of Sec's: Number of sections in that category.

Cat # of tchr's: Number of teachers in that category.

Tchr # of Crs's: Number of teachers for courses in that category.

Min # of Sec: Minimum number of sections, assigned to the teacher scheduled for the course. Max # of Sec: Maximum number of sections, assigned to the teacher scheduled for the course.

Opt # of Sec: Optimum number of sections, the teacher is expected to be scheduled for the course. If this number is computed by the system. This number may show fractions when number of sections is not divisible by the number of teachers allocated to the course.

Sched # of Sec: Scheduled number of sections with the teacher.

Opt Period Load: Optimum period load is analogous to average hours of instructions, we expect the teacher to teach the course. This number is a bettar gage than the optimum number of sections, especially when courses do not have the same number of periods of instructions.

Sched Period Load: The actual number of scheduled periods for the teacher and each course. This number may be different for each course, if minimum and maximum number of sections to be taught is provided by you.

Sched Period Load%: Percentage of periods scheduled, relative to optimum. This number may exceed 100%, especially if the optimum number of sections is fractional (number of sections can't be divided equally among teachers). The school total shows the average scheduled percentage, relative to optimum.

Tchr Util Pct: Percentage of teacher's utilization for each course, relative to the optimum. Total is the percentage of teacher's utilization for all courses. The school total shows the average utilization for all teachers.



Hope High School	Initial Run	Te	eacher	Allocat	ion Sum	mary	Repo	rt TA	SR		8/2	2/2013 1	:59 PM
Teacher Name	Category	Cat #of Crs's	Cat #of Sec's	Cat of tchr's		#of	#of	Opt #of Sec	sched #of Sec	Opt Period Load	Sched Period Load	Sched Period Load%	Tchr Util Pct
Abel, P	American History Total	52 0	3 0	13 0	52 52	0	0	0.2	1 2	0.2 0.2		433.3% 866.7%	8.3% 16.7%
Aderson, G	Elementary Schoo Math SA Total	57 14 11 25	8 240 0 240	39 16 88 104	57 14 11 82	0 0 0	0 0 0	0.2 15 0 0	7 5 0 12	0.2 12 0 12	7 5 0 12	3412.5 41.7% 0% 100%	58.3% 41.7% 0% 100%
Anderes, B	Unassigned Total	0	0	36 0	0	0	0	0	0	0	0	0% 0%	0% 0%
Andrews, M	Family and Consu Total	19 0	0	6 0	19 19	0	0	0	0	0	0	0% 0%	0% 0%
Arthur A., A	American History Elementary Schoo NC SA Total	52 57 18 11 86	3 8 0 0 8	13 39 5 88 132	52 57 18 11 138	0 0 0 0	0 0 0 0	0.2 0.2 0 0	0 0 0 0	0.2 0.2 0 0 0	0 0 0 0	0% 0% 0% 0% 0%	0% 0% 0% 0% 0%
Attend Office, A	SA Total	11 0	0	88 0	11 11	0	0	0	0	0	0	0% 0%	0% 0%
Atwood S., S	American History Total	52 0	3	13 0	52 52	0	0	0.2	0	0.2 0.2	0	0% 0%	0% 0%
Audio Visual, A	SA Total	11 0	0	88 0	11 11 Page	0	0 0 1	0	0	0	0	0% 0%	0% 0%



## 36 - Teacher Schedule Report - TSR

The purpose of the Teacher Schedule Report is to display the schedule for each teacher.

The Teacher Schedule Report lists each teacher by last name. For each teacher, it lists the sections scheduled for that teacher in the legend. For each section in the legend, it shows the period, the term, the meeting days, the room, the number of students enrolled, and the section sequence number. Above it shows a grid which indicates, through listing the reference code for the section, the period and meeting day for each section by term.

## **Report Details:**

## **Teacher Name**

Category: Subject Category

Grade Levels: Grade Levels that the teacher is able to teach.

Grid: Displays a group of sections, which are indicated by a reference code, sorted by term, period and

meeting day.

## Legend

Ref: The code used in the grid to represent the section.

Course-Sec: Course Id and Section number.

Per: Period the section meets.
Term: Term the section meets.

Days: Meeting day(s) the section meets.

Enrol: Total number of students enrolled in the section.

Seq: Sequence number of the section (when it was created).

### Summary

Avail Load: Maximum number of periods the teacher can be scheduled for.

Reg. Load: Requested average number of periods for the teacher to be scheduled for the course.

Req Pct: Percentage of above relative to the teacher's available number of periods.

Sched Load: Scheduled number of periods for the teacher.

Sched Pct: Percentage of scheduled periods for the teacher relative to average.

Util Pct: Percentage of teacher's available time that is being utilized.



```
King High School Initial Run Teacher Schedule Report TSR 12/5/2011 2:05 PM
R Larson [] Category = School
                                 Gradelevels = 09-12
      Q1
Trms
             Q2
                    Q3
Days MTWHF MTWHF MTWHF MTWHF
Per
     ____
            ----
                   ----
                          ----
     .....
                  . . . . .
     ..... .....
                  ..... .....
  3
     ..... ..... .....
     .....
                  .....
  5
  6
     .....
                  .....
  8
     . . . . .
            . . . . .
                   . . . . .
                   .....
            . . . . .
Legend:
 Réf Course-Sec Per Term Days Room
                                      Enrol Seq
 Max. Period Load Per Day/Term/Year = 9/45/180 Max. Sequential Teaching Periods = 9
Summary:
                   Avail
                                   Req Sched Sched Util
                           Req
                          Load Pct Load
0 0% 0
                    Load
                                               Pct Pct
                                                 0%
                                                         0%
                     180
                                         Page 1
```



## 37 - Teacher Utilization Report - TUR

The purpose of the Teacher Utilization Report is to display the percentage of teacher utilization time in the schedule.

The Teacher Utilization Report lists all teachers by last name. It lists their badge number in brackets, and shows the statistics indicating the amount of teacher time used by the schedule.

This report shows teacher's availability and utilization. The availability is automatically adjusted in the following cases:

- 1) One or more of maximums per day/tem/all-year are overridden by you
- 2) Time Constraints are present to block out a particular time, for any reason.
- 3) To reserve lunch periods, when applicable.

### **Report Details:**

Teacher: Teacher name and badge number.

Max Cons Per: Maximum number of consecutive teaching periods, in a day. This number is computed by the system, if not provided by you. Teacher's lunch period, if any, is considered a break and does not count as a teaching period. Overridding this number may reduce availability.

Avail Per Day: Available/Maximum number of teaching periods per day. This number is computed by the system, if maximum number of teaching periods/day is not provided by you. Availability is automatically adjusted for lunch period(s), if lunch is defined for your school.

**TIP:** You may override this value if you wish to reduce this number, to reserve a floating prep period/day, or for part time teachers. Alternatively, you may use Time Constraints to reserve a particular time as prep period, or for any othr purpose.

Avail Per Term: Available/Maximum number of teaching periods per term-cycle (scheduling grid, and it's not based on calendar). This number is computed by the system, if maximum number of teaching periods/term is not provided by you.

**TIP:** You may want to reduce this number for part time teachers, or to reserve prep periods in each term-cycle. For example; in a 5-day cycle school (weekly schedule or grid's/number of days = 5), then this number represents number of periods a teacher can teach in a week (each term-cycle).

Avail All Year: Available/Maximum number of teaching periods, in scheduling grid. This number is computed by the system, and may be overriden by you (i.e. for part time teachers).

**TIP:** Time Constraints may be used to reserve a particular time/periods, for which a teacher is not available to teach.

Req Per Load: Requested/Allocated number of periods. This number is computed by teh system, based on allocation information provided by you. This number is an average and may be fractional when a teacher is requested to teach many subjects along with other teachers, or number of sections to be scheduled is not divisible by the number of allocated teachers.

Sched Per Load: Actual number of scheduled periods.

Req Load/Avail%: Percentage of requested/allocated periods over available number of periods (all year/grid).

Sched Load/Req%: Percentage of scheduled periods over requested periods. Util Sched/Avail%: Percentage of scheduled periods over available periods.



King High School Initial Run		Tea	cher (	Jtiliza	tion Re	port T	UR	12/13/	2012 2:1	.6 PM
Teacher	Max	Avail	Avail	Avail	Req	Opt	Sched	Req	Sched	Util
Name	Cons	Per	Per	All	Per	Per	Per	Load/	Load/	Sched/
#	Per	Day	Term	Year	Load	Load	Load	Avail%	Req%	Avail%
1 R Larson []	6	6	6	24	3.3	3.3	12	14%	358.2%	50%
2 Jacque Henry [0011]	6	6	6	24	8.3	8.3	18	34.8%	215.8%	75%
3 Scott Bolka [0012]	6	6	6	24	3.3	3.3	1	14%	29.9%	4.2%
4 Ross Pagel [0013]	6	6	6	24	2.4	2.4	2	10%	83%	8.3%
5 Darcy Cook [0015]	6	6	6	24	5.8	5.8	16	24%	278%	66.7%
6 Nikki Fox [0018]	6	6	6	24	3.1	3.1	7	12.8%	227.1%	29.2%
7 Staff Staff [0018]	6	6	6	24	0	0	0	0%	0%	0%
8 Karen Scullion [0021]	6	6	6	24	4.6	4.6	17	19.1%	370.2%	70.8%
9 Howard Welch [0024]	6	6	6	24	0.3	0.3	0	1.4%	0%	0%
10 Gabriele Fajardo [0028]	6	6	6	24	5.4	5.4	12	22.6%	221.2%	50%
11 Staff Staff [0031]	6	6	6	24	0	0	0	0%	0%	0%
12 Staff/spe Ed Staff [0034]	6	6	6	24	0	0	0	0%	0%	08
13 Gregory Pott [0035]	6	6	6	24	6.4	6.4	10	26.8%	155.2%	41.78
14 Jeff Taylor [0037]	6	6	6	24	0	0	0	0%	0%	0%
15 Sharon Cuculic-Hain [0039]	6	6	6	24	5.3	5.3	12	21.9%	228.6%	50%
16 Bruce Watkins [0040]	6	6	6	24	5.8	5.8	4	24%	69.5%	16.78
17 Staff/eng Staff/eng [0044]	6	6	6	24	0	0	0	0%	0%	09
18 Selina Graves [0045]	6	6	6	24	5.2	5.2	19	21.5%	367.8%	79.29
19 Debra Fischer [0050]	6	6	6	24	6.2	6.2	15	25.9%	241.1%	62.59
20 A/v Staff A/v Staff [02]	6	6	6	24	0	0	0	0%	0%	09
21 Cissy Horn [1]	6	6	6	24	0	0	0	0%	0%	09
22 Eric Hoag [10]	6	6	6	24	0	0	0	0%	0%	09
23 Charlie Robbins []	6	6	6	24	3.1	3.1	1	12.8%	32.5%	4.28
24 Craig Hale []	6	6	6	24	3.5	3.5	8	14.7%	226.4%	33.38
25 Anna Cicero []	6	6	6	24	0	0	0	0%	0%	0%
26 Patricia Abel []	6	6	6	24	3.3	3.3	1	14%	29.9%	4.28
27 Marvin Jones []	6	6	6	24	3.1	3.1	3	12.8%	97.3%	12.58
28 James Kass []	6	6	6	24	2.8	2.8	0	11.5%	0%	0%
29 Staff17 Staff17 []	6	6	6	24	0	0	0	0%	0%	0%
30 Robert Connelly []	6	6	6	24	5.1	5.1	12	21.3%	235.1%	50%
31 Brian Buck []	6	6	6	24	6.5	6.5	16	27.3%	244.3%	66.78
32 Eliza Valli []	6	6	6	24	6	6	12	25.2%	198.7%	50%
33 Debra Webster []	6	6	6	24	6.1	6.1	18	25.4%	295.5%	75%
					Page	1				



## 38 - Teacher Course Allocation Report - TCAR

The purpose of the Teacher Course Allocation Report is to identify teacher allocations and scheduling issues related to a course.

The Teacher Course Allocation Report lists all teachers alphabetically by first name. For each teacher, it shows the total available period load, and lists the category, course ID, number of sections, the period load, the number of teachers, the average period load, and the scheduled period load for each course the teacher is teaching.

## **Report Details:**

Teacher Name: Teacher Name

Course ID: Course ID

Crs # of Sec: Number of sections for the course.

Min # of Sec: Minimum number of sections, the teacher is expected to be scheduled for the course. If this number is not provided by you, then the system computes this number.

Max # of Sec: Maximum number of sections, the teacher is expected to be scheduled for the course. If this number is not provided by you, then the system computes this number.

Opt # of Sec: Optimum number of sections, the teacher is expected to be scheduled for the course. If this number is computed by the system. This number may show fractions when number of sections is not divisible by the number of teachers allocated to the course.

Sched # of Sec: Scheduled number of sections with the teacher.

Crs # of Teachers: Number of teachers, including the teacher isted, that are candidates for teaching the course.

Opt Period Load: Optimum period load is analogous to average hours of instructions, we expect the teacher to teach the course. This number is a bettar gage than the optimum number of sections, especially when courses do not have the same number of periods of instructions.

Sched Period Load: The actual number of scheduled periods for the teacher and each course. This number may be different for each course, if minimum and maximum number of sections to be taught is provided by vou.

Sched Period Load%: Percentage of periods scheduled, relative to optimum. This number may exceed 100%, especially if the optimum number of sections is fractional (number of sections can't be divided equally among teachers). The school total shows the average scheduled percentage, relative to optimum.

Tchr Util Pct: Percentage of teacher's utilization for each course, relative to the optimum. Total is the percentage of teacher's utilization for all courses. The school total shows the average utilization for all teachers.



King High School	Teacher	-Cou	ırse	Allo	cation	Repor	t TCAF	L .	12,	/13/2012	2:15 PM
Teacher	Course	Crs	Min	Max	Opt	sched	Crs	Opt	Sched	Sched	Tchr
Name	ID	#of	#of	#of	#of	#of	#of	Period	Period	Period	Util
		Sec	Sec	Sec	Sec	Sec	Tchrs	Load	Load	Load%	Pct
Abel, A	EN11	1	0	0	0	0	43	0	0	0%	0%
	EN112	1	0	0	0	0	43	0	0	0%	0%
	EN21	5	0	0	0.1	0	43	0.1	0	0%	0%
	EN212	1	0	0	0	0	43	0	0	0%	0%
	EN31	1	0	0	0	0	43	0	0	0%	0%
	EN32	3	0	0	0.1	0	43	0.1	0	0%	0%
	EN33	1	0	0	0	0	43	0	0	0%	0%
	EN34	18	0	0	0.4	0	43	0.4	0	0%	0%
	EN40	1	0	0	0	0	43	0	0	0%	0%
	EN43	1	0	0	0	0	43	0	0	0%	0%
	EN44	2	0	0	0	0	43	0	0	0%	0%
	EN45	2	0	0	0	0	43	0	0	0%	0%
	EN46	11	0	0	0.3	0	43	0.3	0	0%	0%
	EN47	6	0	0	0.1	0	43	0.1	0	0%	0%
	EN472	23	0	0	0.5	1	43	0.5	1	187%	4.2%
	EN473	1	0	0	0	0	43	0	0	0%	0%
	EN4732	1	0	0	0	0	43	0	0	0%	0%
	EN50	1	0	0	0	0	43	0	0	0%	0%
	EN51	1	0	0	0	0	43	0	0	0%	0%
	EN52	6	0	0	0.1	0	43	0.1	0	0%	0%
	EN54	1	0	0	0	0	43	0	0	0%	0%
	EN55	3	0	0	0.1	0	43	0.1	0	0%	0%
	EN56	2	0	0	0	0	43	0	0	0%	0%
	EN57	14	0	0	0.3	0	43	0.3	0	0%	0%
	EN60	1	0	0	0	0	43	0	0	0%	0%
	EN62	2	0	0	0	0	43	0	0	0%	0%
	EN67	1	0	0	0	0	43	0	0	0%	0%
	EN68	1	0	0	0	0	43	0	0	0%	0%
	EN74	1	0	0	0	0	43	0	0	0%	0%
	EN751	1	0	0	0	0	43	0	0	0%	0%
	EN752	1	0	0	0	0	43	0	0	0%	0%
	EN80	2	0	0	0	0	43	0	0	0%	0%
	SA41	1	0	0	0	0	199	0	0	0%	0%
						Page	1				



## 39 - Time Structure Stats Report - TSSR

The purpose of the Time Structure Stats Report is to list all courses according to course type and time structure requirements.

It is imperative that the number of sections and students course requests, in each group, to be proportional in order to guarantee proper fit. This does not mean the these numbers have to be equal. The example below illustrates what we mean by 'fit' Example: Let's assume that we have a simple nx5x1 grid (n periods, 1 term, 5 day cycle). Also assume that we have 3 structures in this school, that is some courses meet 3 times a week, some twice a week, and some once a week. If we had 100 sections in the 1st group (3 times a week), and we had 50 sections of the 2nd group (twice a week), then we need 100 sections of the 3rd group (once a week). To make all the structures fit each other. Having too many if one kind and not enough of the others will result in high conflict rate or section/period imbalance.

**Time Patterns** Candidate time patterns are listed under each group. These time patterns are system generated, but may also be customized by users. Time patterns are equally ranked (priority of 5). The Builder selects the best pattern according to a complex algorithm, searching for best fit where students, teachers, and rooms are available, as it builds the master schedule.

**NOTE**: Please see the end of the generated report for more information.

## **Report Details:**

Course Structure: Course Type (Regular, Lunch, Study Hall) and time structure.

No. of Sections: Number of sections with this type of structure.

No. of Reqs: Number of student course requests with this type of structure.

Reqs P. Load: Product of students' course requests and sections' period load.

Prov P. Load: Number of sections scheduled with this type of structure multiplied by the section's optimum size.

Sched P. Load: Actual number of students scheduled in courses with this type of structure.

No. of Confl.: Number of conflicts with this type of structure.



ing High School		Structur	e stat	.5 K	eport i.	JOK	12/1	3/2012 2	:10 P
Structure	No.of	No.of	No.of	1	Reqs.	Prov.	Sched.	No.of	
Type[PxTxD]			Reqs.	1	P.Load	P.Load	P.Load	Confl.	
Regular[1x1x1]	755	1460	2527	1	25271	25271	0	0	
	Time	F	PE So	hed	Fit	Hit	#Sec	Prov	Sche
	Pattern		Pr	io	Factor	r Facto	r Sched	Regs	Reg
1	1:Q1:1		1	5	4.3	b 0:	8		
2	1:02:1		1	5	4.3	b 0:	8		
3	1:03:1		1	5	4.3	8 0	8		
4	1:Q4:1		1	5	4.3	8 0	8		
5	2:Q1:1		1	5	4.3	b 0:	8		
6	2:02:1		1	5	4.3	§ 0:	8		
7	2:03:1		1	5	4.3	è 0:	8		
8	2:Q4:1		1	5	4.3	§ 0:	8		
9	3:Q1:1		1	5	4.3	b 0:	8		
10	3:02:1		1	5	4.3	è 0:	8		
11	3:Q3:1		1	5			%		
12	3:Q4:1		1	5	4.3	<b>%</b> 0	8		
13	4:Q1:1		1	5	4.3	§ 0	8		
14	4:02:1		1	5	4.3	<b>&amp;</b> 0	8		
15	4:03:1		1	5	4.3	<b>%</b> 0	8		
16	4:Q4:1		1	5	4.3	<b>%</b> 0	%		
17	5:Q1:1		1	5			8		
18	5:02:1		1	5			8		
19	5:03:1		1	5			ole Ole		
20	5:Q4:1		1	5					
21	6:Q1:1		1	5					
22	6:Q2:1		1	5					
23	6:03:1		1	5					
24	6:Q4:1		1	5	4.3				
25	7:Q1:1		1	5					
26	7:02:1		1	5					
27	7:03:1		1	5					
28	7:Q4:1		1	5					
29	8:Q1:1		1	5					
30	8:Q2:1		1	5					
	8:Q3:1		1	5					
	8:Q4:1		1	5					
	9:Q1:1		1	5					
34	9:Q1:1 9:Q2:1		1	5	35 753				
	9:02:1		1	5					
	9:Q3:1 9:Q4:1		1	5					
36	Totals:		Ť	3	4.3			0	
					500	SECONDA 10			
School Totals					C		8		
Courses						755			
Sections						1460			
Students	2000					2216			
Student Requ		2000				5271			
Max. Possibl		Load				9776			
Required Per		21 (11.11)				5271 3			
Provisional						5271 10			
Actual Perio	d Load (Lo	oader/Resc	olver/E	ala	ncer	0	0		







# **Parent Module**

This section provides Parent module sample reports. The sample reports shown on the following pages include:

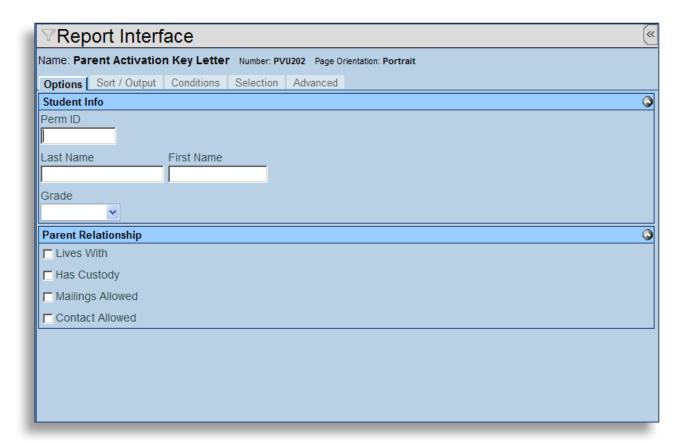
REPORT ID	DESCRIPTION
PVU202	Parent Activation Key Letter
PVU401	Parent/Student Portal Activity



## **PVU202 – Parent Activation Key Letter**

PAD Location: Synergy SIS>Parent>Reports>Individual

The PVU202 report prints an activation key letter to hand out to parents who will be using ParentVUE to check their children's information. The user can select a student by perm ID or last, first and/or middle name. The user can also leave all options blank and print the report for all students in the school or select a grade level to print. A school representative gives this report to parents so they can log in to their children's records.



## **Report Options:**

Perm ID: Filter report output to include just the specified student attached to the permanent ID.

Last Name: Filter report output to include just the students with the specified last name.

First Name: Filter report output to include just the students with the specified first name.

Grade: Filter report output to include just the selected grade or grade range.





# Hope High School ParentVUE Activation Key

Dear Kathleen Aaron,

Welcome to Parent Experience.

We hope you use the capability that you find here to facilitate your child's education. Parent Experience is a wonderful tool to establish a communication channel between the home and the school.

Use the information found below to login to Parent Experience for the first time and please let us know how we might make your experience better in the future.

Sincerely,

**Edupoint School District** 

Steps to follow to create your account:

- 1. Open your browser and navigate to http://localhost/PXP/Login\_PXP.aspx
- 2. Click the link "I have an activation key and need to create my account"
- 3. Activation Step 1: Type in your first name, last name and activation key as they appear below
- 4. Activation Step 2: Choose a user ID, password and enter your primary email address

You are done and ready to use Parent Experience to track your student's progress!

Activation First Name: **Kathleen** Activation Last Name: **Aaron** 

Activation Key: ZJQPPMZ

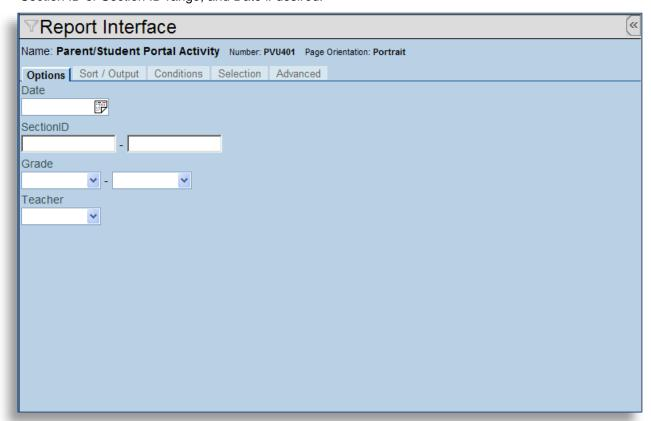
Web Address: http://localhost/PXP/Login\_PXP.aspx Your activation key is valid until March 25, 2011.



## PVU401 - Parent/Student Portal Activity

PAD Location: Synergy SIS>Parent>Reports>List

The PVU401 report lists Parents and Students along with their login activity to the ParentVUE or StudentVUE portal in Synergy SIS. The data may be filtered and organized showing all activity by Teacher, Grade Level, Section ID or Section ID range, and Date if desired.



## **Report Options:**

Date: Filters ParentVUE and StudentVUE activity for a certain date.

Section ID: Filters the report to show only users who have students in a particular section or section range.

Grade: Filters the report by student grade level.

Teacher: Produces the report for a particular Teacher's classes.





# Hope High School Parent/Student Portal Activity

As of 04/22/2011

Year: 2010-2011 Report: PVU401

Staff Name	I .	ction ID	1	CourseID	Course Title		Room Na	me
Aderson, Gordon	01	40	1	MA40	Algebra II		128	
Student Name	Relation	Parent Na	me			Account Created?	Last Login	Tota Login
Adams, Larry A.						No		
	Father	Adams, St	eve			No		
	Mother	Adams, Ja	cqueline	•		No		
Bingham, Janice						No		
	Father	Bingham,	Timothy			No		
	Mother	Bingham,	Susan			No		
Bowser, Kathryn J.						No		
	Father	Bowser, La	awrence			No		
	Mother	Bowser, Ju	ılia			No		
Cabrera, Daniel C.						No		
	Mother	Cervantes	, Joyce			No		
	Step-Father	Cervantes	, Jose			No		
Clark, Martha K.						No		
	Father	Clark, Law	rence			No		
	Mother	Clark, Sara	ah			No		
Damiani, Juan T.						No		
	Father	Damiani, F	eter			No		
	Mother	Damiani, k	Celly			No		
Gardner, Adam L.						No		
	Father	Gardner, J	effrey			No		
	Mother	Gardner, k	Cimberly			No		
Grimm, Timothy D.						No		
	Mother	Grimm, De	enise			No		
Hamblin, Christina L.						No		
	Father	Hamblin, L	awrence	Э		No		
	Mother	Hamblin, [	onna			No		
Ingham, Stephanie B.						No		
	Father	Ingham, M	artin			No		
	Mother	Ingham, A	nnie			No		
Jennings, Jacqueline E.						No		
	Father	Jennings,	Steven			No		
	Mother	Jennings,	Frances			No		
John, Mildred E.						No		
	Father	John, Eric				No		
	Mother	John, Bart	ara			No		
Johnson, Bobby E.						No		
	Father	Johnson, I	Henry			No		
	Mother	Johnson, l	isa			No		
Johnston, Joan J.						No		
	Father	Johnston,	Frank			No		
McPeck, Joshua A.						No		
	Grandfather	Norman, H	lenry			No		
	Grandmother					No		
Miilu, Kelly A.						No		
·	Father	Miilu, Greg	jory			No		
	Mother	Miilu, Rub				No		
Miller, Steve R.						No		
,								







# **Schedule Module**

This section provides Schedule module sample reports. The sample reports shown on the following pages include:

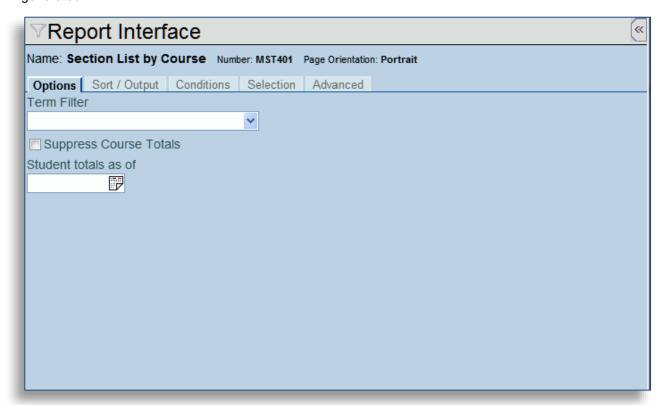
REPORT	DESCRIPTION
MST401	Section List by Course
MST402	Section List by Teacher
MST403	Section List by Course and Term
MST406	Open Periods
MST408	Class Analysis by Course and Section
MST412	Class Load Analysis
MST413	Student Current Schedule Analysis
MST414	Master Schedule by Department
MST415	Master Schedule by Room
MST416	Department Section List
MST417	Room Section List
MST801	Program of Recitation Report
STU202	Student Schedule
STU408	Class List
STU414	Student Schedule Preprinted Cards
STU415	Student Schedule List
STU419	Section Seating Chart
STU420	Lunch Count Totals
STU810	Grade Book Extract



## MST401 – Section List by Course

PAD Location: Synergy SIS>Schedule>Reports>List

The MST401 report produces a list of sections for each course that is being taught in a particular school term. The report shows the section ID, teacher, room, beginning period, ending period, term, credit value, maximum students allowable in the class, and total students in the class at the time the report was generated.



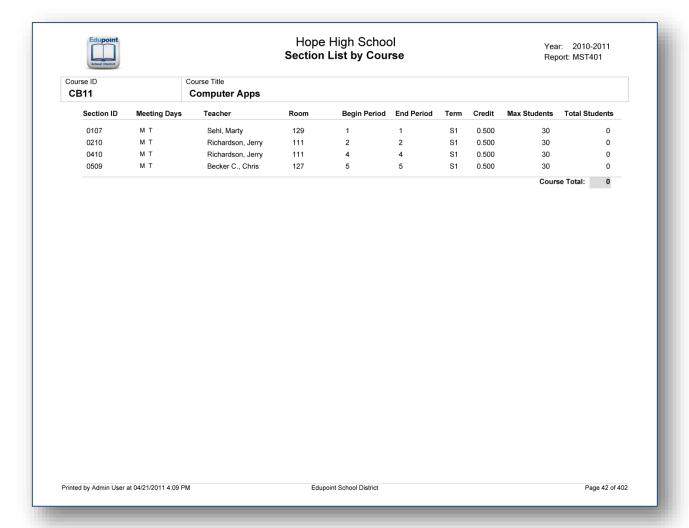
## **Report Options:**

Term Filter: Allows the report to be generated only for a particular term.

Suppress Course Totals: Total students in the sections of the courses will be hidden.

Student totals as of: Report prints student totals for the sections as of date entered.



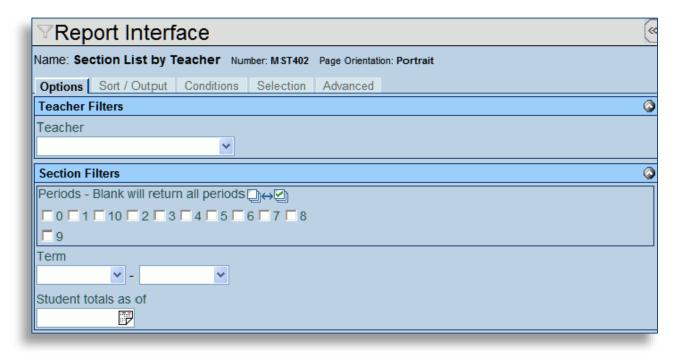




## MST402 – Section List by Teacher

PAD Location: Synergy SIS>Schedule>Reports>List

The MST402 report lists the sections currently being assigned to each teacher. The report shows the teacher name, term, period, section ID, course ID and title, room, maximum number of students allowed in the section, number of students currently in the section, and the number of available seats left in each section.



# **Report Options:**

Teacher: Filter report output to include just the selected teacher.

Section Period: Filter report output by entering a period(s) to print.

Term: Filter report output by selecting a term/term range to print.

Student totals as of: Report prints student totals for the sections as of date entered.





# Hope High School Section List by Teacher

Year: 2010-2011 Report: MST402

Track:

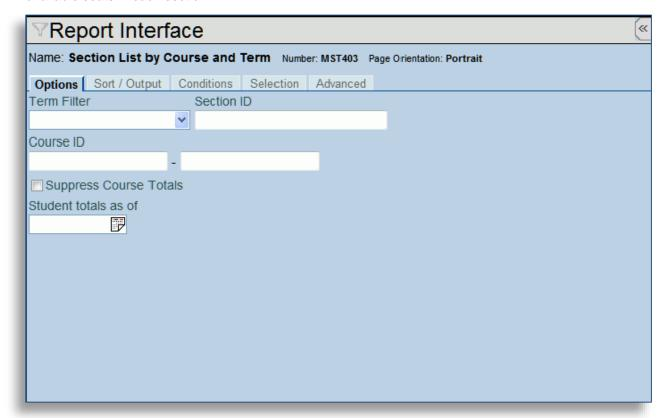
Staff Name			Sect ID	Meeting Days	Course ID And Title	Room		Total	Let
	S1	1	1-000001	МТ	SC71 - Chemistry		20	0	2
		1	SC71-1	МТ	SC71 - Chemistry		20	0	2
						Total:	40	0	4
Aderson, Gordon	S1	1	0140	МТ	MA40 - Algebra II	128	28	0	2
	S2	1	1140	мт	MA402 - Algebra II	128	32	0	3
	YR	1	1_021_SA99	мт	SA99 - Student Aid	403	100	0	10
						Total:	160	0	16
Arthur A., Andrea	S1	1	0179	мт	PP01X - Mathematics	232A	10	0	1
	S2	1	1179	мт	PP01X - Mathematics	232A	10	0	1
						Total:	20	0	2
Attend Office, Attend Off	S1	1	0801	мт	SA63 - Stu Asst Attend	OFC	4	0	
	S2	1	1801	мт	SA63 - Stu Asst Attend	OFC	4	0	
						Total:	8	0	
Audio Visual, Audio Visual	S1	1	0758	мт	SA65 - Stu Asst Av-Mc	AV	4	0	
, ladio Tiodai, , ladio Tiodai	S2	1	1758	мт	SA65 - Stu Asst Av-Mc	AV	4	0	
	02		1730		0A00 - 0tu A33t AV-IVIO	Total:	8	0	
Danisaanski Maasa	04		0444	M T	ENIOSIAL AA O				
Baniszewski, Nancy	S1	1	0111	M T	EN35W - AA Sop	229	28	0	2
	S2	1	1111	МТ	EN35W2 - AA Sop	229	28	0	2
						Total:	56	0	5
Bayer M., Michelle	S1	1	0148	мт	MA90 - Math Standards	102	23	0	2
		1	AR40-1	MTWRF	AR40 - Stained Glass	115	30	0	3
	S2	1	1148	МТ	MA902 - Std Math I	102	23	0	2
						Total:	76	0	7
Becker A., Allison	S1	1	0152	МТ	MA40 - Algebra II	104	32	0	3
	S2	1	1152	МТ	MA402 - Algebra II	104	32	0	3
	YR	1	1_054_SA99	мт	SA99 - Student Aid	403	100	0	10
		1	00000002	MTWRF	SC71 - Chemistry	104	100	0	10
		1	00000001	MTWRF	SC71 - Chemistry	104	100	0	10
					,	Total:	364	0	36
Becker C., Chris	S1	1	0109	мт	BE47 - Accounting I	125	30	0	3
Docker O., Ollifo	S2	1	1109	M T	BE48 - Accounting II	125	30	0	3
	32	'	1108	IVI I	BE40 - Accounting II				
						Total:	60	0	6



## MST403 - Section List by Course and Term

PAD Location: Synergy SIS>Schedule>Reports>List

The MST403 report generates a list of sections sorted by course and term. Columns in the report show term, beginning period, ending period, section ID, meeting days (if being used), staff name, room, credit value, maximum allowed students in each section, total students currently in each section, and the number of open available seats in each section.



## **Report Options:**

Term Filter: Allows the report to be generated only for a particular term.

Section ID: Filter report output to include just the selected section ID.

Course ID: Filter report output for one particular course or a range or courses.

Suppress Course Totals: Total students in the sections of the courses will be hidden.

Student totals as of: Report prints student totals for the sections as of date entered.





# Hope High School Section List by Course and Term

Year: 2010-2011 Report: MST403

Term	Be	g End	Section ID	Meeting	Days	Staff Name	Room Nam	e Credit	Max	Total	Оре
Course	ID:	AD86V	٧	Course Title:	Academi	c Decath					
YR	6	6	0736	мт		Canaday C., Curt	307A	1.000	40	0	
							С	ourse Total:	40	0	- 4
Course	ID:	AG29		Course Title:	Expl Agr	ic					
YR	1	1	0088	мт		Sargent, Linda	MHS	1.000	10	0	
							С	ourse Total:	10	0	•
Course	ID:	AG31		Course Title:	Animal S	cience					
S2	4	4	1424	мт		Aderson, Gordon	403	1.000	100	0	10
YR	1	1	0101	мт		Wojcik, James	AG1	1.000	30	0	;
	3	3	AG31-3	MTW	RF	Builder, Bob		1.000	30	0	;
							С	ourse Total:	160	0	10
Course	ID:	AG51		Course Title:	Landsca	pe D&m I					
YR	2	2	0201	мт		Wojcik, James	AG1	1.000	28	0	:
							С	ourse Total:	28	0	:
Course	ID:	AR32		Course Title:	Beg Pho	to					
S1	1	1	0104	мт		Schubert, Thorne	404	0.500	28	0	2
	3	3	0304	мт		Schubert, Thorne	404	0.500	28	0	:
	4	4	0404	мт		Schubert, Thorne	404	0.500	28	0	:
	5	5	0504	мт		Schubert, Thorne	404	0.500	28	0	
	6	6	0604	мт		Schubert, Thorne	404	0.500	28	0	:
S2	5	5	1504	мт		Schubert, Thorne	404	0.500	28	0	2
	6	6	1604	мт		Schubert, Thorne	404	0.500	28	0	:
							С	ourse Total:	196	0	19
Course	ID:	AR33		Course Title:	Int Photo	•					
S2	1	1	1104	МТ		Schubert, Thorne	404	0.500	32	0	;
	3	3	1304	мт		Schubert, Thorne	404	0.500	28	0	2
YR	12	12	AR33-12	мт				0.500	20	0	2
	13	13	AR33-13	мт				0.500	20	0	:
							С	ourse Total:	100	0	10
Course		AR34		Course Title:	Adv Pho						
S2	4	4	1404	мт		Schubert, Thorne	404	0.500	28	0	- :
						-	С	ourse Total:	28	0	:
Course		AR40		Course Title:	Stained (						
S1	1	1	0105	мт		Smith, Christine	402	0.500	26	0	
	1	1	AR40-1	MTW	RF	Bayer M., Michelle	115	0.500	30	0	
	3	3	0305	МТ		Smith, Christine	402	0.500	26	0	
	5	5	0505	МТ		Smith, Christine	402	0.500	26	0	
	6	6	0605	мт		Smith, Christine	402	0.500	26	0	
S2	1	1	1105	мт		Smith, Christine	402	0.500	26	0	
	3	3	1305	мт		Smith, Christine	402	0.500	26	0	
	13	13	1605	МT		Smith, Christine	402	0.500	26	0	

Printed by Admin User at 04/21/2011 4:11 PM

Edupoint School District

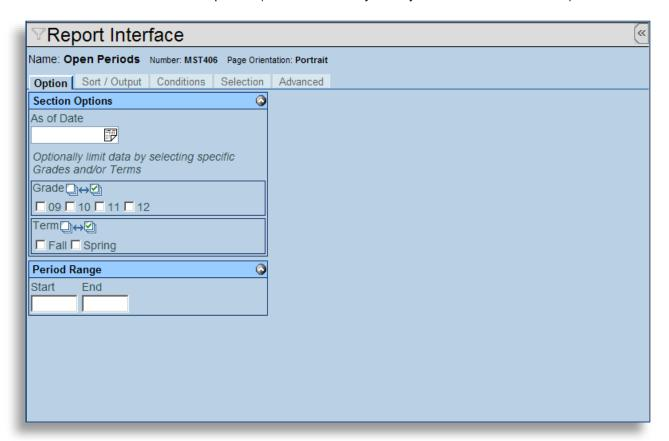
Page 1 of 57



## MST406 - Open Periods

PAD Location: Synergy SIS>Schedule>Reports>List

The MST406 report shows students who may have problems in their class schedules. The report shows the student name, permanent ID number, gender, grade, and then a grid showing each period of the day. A (+) plus sign indicates that the student has a class under the appropriate period. A number in the period column indicates an open period for the student. A (-) minus sign indicates that the student does not need a class in that period in order to still be considered scheduled for that period. A (\*) asterisk indicates that the student has more than one class for the period. (Note that this may or may not be a normal situation.)



## **Report Options:**

As of Date: Date of report.

Grade: Filter report output to include just the selected grade or grade range.

Term: Filter report output by selecting a term(s).

Period Range Start/End: The report output may be limited to show only a certain period range.





Printed by Admin User at 04/21/2011 4:16 PM

# Hope High School Open Periods

As of: 04/21/2011 for Periods 0-9

Year: 2010-2011 Report: MST406

Student	Perm ID	Gen	Grd	0 1 2 3 4 5 6 7 8 9 0 1 2 3 4 5 6 7 8 9
Abbott, Billy C.	905483	M	12	+ * 2 + * 5 6 7 8 9 0 + + + + + + 7 8 9
Acevedo, Andrew	886630	М	11	0+++4567890+++4++789
Ackley, Brian R.	913948	М	12	0 * * * * + 7 8 9 + * + + + + + 7 8 9
Acosta, Eugene A.	873921	М	12	+ * * * + + + + 8 9 0 + 2 3 4 5 6 7 8 9
Acosta, John A.	150265	М	11	+ * * + + + + 7 8 9 0 1 2 3 4 5 6 7 8 9
Acunia, Kenneth O.	110412	M	10	0 * * + + + + 7 8 9 0 * + + + + + * 7 8 9
Adair, Alan W.	871626	М	11	+ * * + + + + 7 8 9 0 * + + + + + 7 8 9
Adair, Diane N.	903912	F	10	+ * * + + + + 7 8 9 0 1 + 3 4 5 6 7 8 9
Adair, Timothy S.	888621	M	11	+ * * + + + + 7 8 9 0 * + + + + + + 7 8 9
Adams, Howard T.	873985	M	12	+ * * + * + + * 8 9 + * + + + + + * 8 9
Adams, Larry A.	889314	M	11	+ * * + + + + 7 8 9 + * + + + + + 7 8 9
Adams, Martin C.	887623	М	11	+ * * + + + + 7 8 9 + * + + + + + 7 8 9
Adams, Scott M.	939208	M	12	+ * * + + + + 7 8 9 + * + + + + + 7 8 9
Adams, Stephen J.	901622	M	10	+ * * + + + + 7 8 9 + * + + + + + 7 8 9
Adamski, Alan M.	872035	M	10	0 * * + + + + 7 8 9 0 * + + + + + + 7 8 9
Addington, Paula M.	871686	F	12	+ * * * * * + * * 9 + * + + + + + + + 9
Aelvoet, Jesse J.	944233	M	12	+ * * + + + + 7 8 9 + * + + + + + 7 8 9
Aguado, Bobby J.	943822	М	10	+ * * * + * * 7 8 9 + * + + + + + 7 8 9
Aguado, Karen C.	135319	F	12	* * * * + * + 7 8 9 + * + + + + + 7 8 9
Aguilar, Carolyn C.	902692	F	10	* * * * + + + 7 8 9 0 * + + + + + + 7 8 9
Aguilar, Roger F.	991071	M	12	0 * * + + * + + 8 9 0 * + + + + + + 7 8 9
Aguilar, Stephen A.	108367	M	11	0 * * + + * + + 89 + * + + + + + + 789
Aguirre, Jason K.	952357	M	12	
Aguirre, Mary R.	952375	F	11	+ * * + * + + * * 9 + * + + + + + * + 9
	888112	M	11	0 * * * * + + 7 8 9 + * + + + + + 7 8 9
Ahlstrom, Jack M.				0 * * + + + * 7 8 9 0 * + + + + + + 7 8 9
Ahlstrom, Linda K.	120451	F	10	0 * * + + + + 7 8 9 0 * + + + + + + 7 8 9
Aitchison, Alice E.	871731	F	12	+ * * * + * * + 8 9 + + + + + + + + 8 9
Aitchison, Karen L.	902998	F	10	+ * * + + + + 7 8 9 + * + + + + + 7 8 9
Akagawa, Adam H.	165923	М	11	0 * * + + + + 7 8 9 0 * + + + + + 6 7 8 9
Ake, Joshua J.	889794	М	11	0 + * + + + + 7 8 9 + * + + + + + 7 8 9
Akin, Andrea E.	902875	F	10	+ * * * + + * 7 8 9 + * + + + + + 7 8 9
Alarcon, Frank	886651	M	10	+ * * + + + + 7 8 9 + * * + 4 + + 7 8 9
Alcazar, Eugene	141666	М	10	0 + * + + + + 7 8 9 0 * + + + + + + 7 8 9
Alcazar, Eugene A.	141517	М	10	0 + * + + + + 7 8 9 + * + + + + + 7 8 9
Alder, Brenda I.	967569	F	10	* * * + + + + 7 8 9 + * + + + + + + 7 8 9
Alder, Lawrence S.	910024	M	12	+ * * + + + + * 89 + * + + + + + * 89
Alder, Sarah C.	968416	F	12	0 + * * + + * 7 8 9 0 * + + + + + + 7 8 9
Aldrich, Steve K.	873815	M	12	0 + * + + + + 7 8 9 + + + + + + + 7 8 9
Alexander, Fred D.	975140	M	12	0 + * + + + + 7 8 9 + * + + + + + 7 8 9
Alexander, George M.	975141	M	12	++*+++789+*++++789
Alexander, Joseph J.	901626	M	10	++*++++789+*+++++789
Alger, Nicole C.	874433	F	12	++**+++789+*+++++789
Alger, Phyllis A.	149884	F	10	++*++++789+*+++++789
Allen, Aaron L. JR	992938	М	10	++*++++789+*++++789
Allen, Andrea	904134	F	10	++*++++789+*+++++789
Allen, Cynthia	874997	F	12	++*++++789+*+++++789
Allen, Diane B.	901507	F	10	0+*++++7890*+++++789
Allen, Donald J.	883223	M	10	++*++++789 + *+++++789
Allen, Elizabeth	886019	F	11	0+*++++789+*+++++789
Allen, Eugene C.	887238	M	11	
Allen, Helen L.	874910	F	12	+ + * + + + + 7 8 9 + * + + + + + + 7 8 9
		M		+ * + + + + + 8 9 + * + + + + + + 8 9
Allen, Jeremy S.	879216		10	0 + * + + + + 7 8 9 + * + + + + + + 7 8 9
Allen, Judith D.	903040	F	10	+ + * + + + + 7 8 9 + * + + + + + 7 8 9
Allen, Karen	873986	F	12	0 * * * + + + + 8 9 + * + + + + + + 8 9
Allen, Karen	891989	F	11	+ + * + + * + 7 8 9 + * + + + * + 7 8 9
Allen, Karen T.	871328	F	12	+ * * + + + + 7 8 9 + + * + + + + 7 8 9
				Legend
+ Scheduled				

Edupoint School District

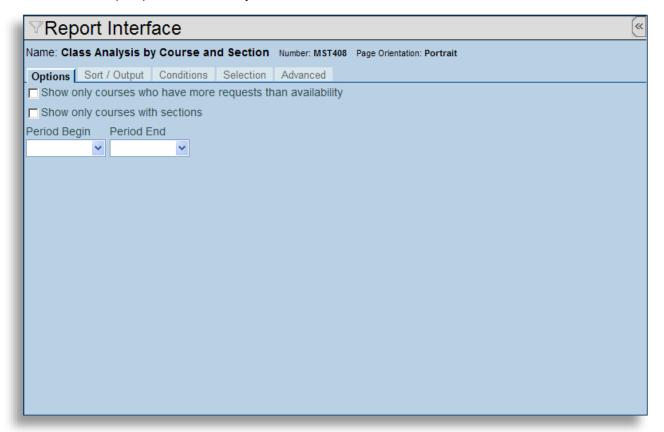
Page 1 of 49



## MST408 - Class Analysis by Course and Section

PAD Location: Synergy SIS>Schedule>Reports>List

The MST408 report produces an analysis of each teacher's class loads.



## **Report Options:**

Show only courses that have more requests than availability: Filters by section capacity.

Show only courses with sections: Filters output by courses with sections.

Period Begin/End Range: Filters output by a period or a period range.

This report has a Mandatory Sort Property of Course ID in ascending order.



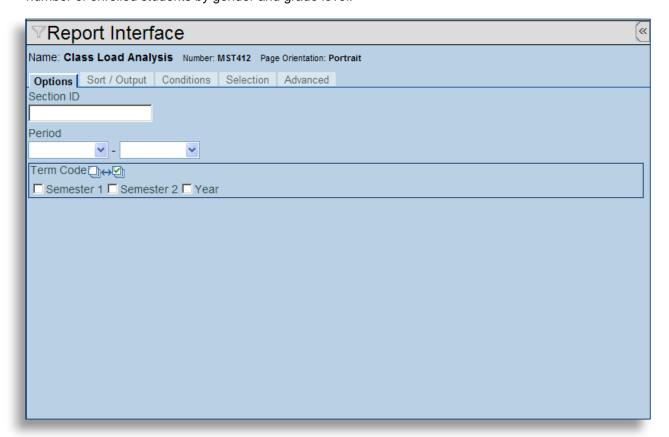
Course ID AD86W															
AD86W	Course Title	Section ID	Beg	End	Term	Teacher Name	Room	Gen	Restrictio	ns ——— gh Team	Max B	Boys C	Sirls	Tot	Deviatio
	Academic Decath	0736	6	6	YR	Canaday C., Curt	307A				40	0	0	0	0.00
								Available:	40	Scheduled:	0	Avg.	:		0.00
								Requests:	14	Rejected:	14	M.A	.D.:		0.00
AG29	Expl Agric	0088	1	1	YR	Sargent, Linda	MHS				10	0	0	0	0.00
								Available:	10	Scheduled:	0	Avg.	:		0.00
								Requests:	1	Rejected:	1	M.A	D.:		0.00
AG31	Animal Sci	0101	1	1	YR	Wojcik, James	AG1				30	0	0	0	0.00
		1424	4	4	S2	Aderson, Gordon	403				100	0	0	0	0.00
		AG31-3	3	3	YR	Builder, Bob			10	12	30	0	0	0	0.00
								Available:	160	Scheduled:	0	Avg	:		0.00
								Requests:	32	Rejected:	32	M.A	.D.:		0.00
AG51	Landscape D&m I	0201	2	2	YR	Wojcik, James	AG1				28	0	0	0	0.00
								Available:	28	Scheduled:	0	Avg.	:		0.00
								Requests:	6	Rejected:	6	M.A	D.:		0.00
AR32	Beg Photo	0104	1	1	S1	Schubert, Thorne	404				28	0	0	0	0.00
		0304	3	3	S1	Schubert, Thorne	404				28	0	0	0	0.00
		0404	4	4	S1	Schubert, Thorne	404				28	0	0	0	0.00
		0504	5	5	S1	Schubert, Thorne	404				28	0	0	0	0.00
		0604	6	6	S1	Schubert, Thorne	404				28	0	0	0	0.00
		1504	5	5	S2	Schubert, Thorne	404				28	0	0	0	0.00
		1604	6	6	S2	Schubert, Thorne	404				28	0	0	0	0.00
								Available:	196	Scheduled:	0	Avg	:		0.00
								Requests:	59	Rejected:	59	M.A	.D.:		0.00
AR33	Int Photo	1104	1	1	S2	Schubert, Thorne	404				32	0	0	0	0.00
		1304	3	3	S2	Schubert, Thorne	404				28	0	0	0	0.00
		AR33-12	12	12	YR				10	12	20	0	0	0	0.00
		AR33-13	13	13	YR				10	12	20	0	0	0	0.00
								Available:	100	Scheduled:	0	Avg	:		0.00
								Requests:	61	Rejected:	61	M.A	.D.:		0.00
AR34	Adv Photo	1404	4	4	S2	Schubert, Thorne	404				28	0	0	0	0.00
								Available:	28	Scheduled:	0	Avg	:		0.00
								Requests:	10	Rejected:	10	M.A	.D.:		0.00



### MST412 - Class Load Analysis

PAD Location: Synergy SIS>Schedule>Reports>List

The MST412 Class Load Analysis reports class size information, by section, for selected periods and term codes. Information displayed includes max class size, total students enrolled, open seats, as well as the number of enrolled students by gender and grade level.



### **Report Options:**

Section ID: Filter report output to display the selected section.

Period Range Start/End: The report output may be limited to show only a certain period range.

Term: Filter report output by selecting term(s).





Printed by Admin User at 04/21/2011 5:05 PM

## Hope High School Class Load Analysis

Year: 2010-2011 Report: MST412

								_	Rest	riction	s	_						
Section ID	Periods	Term	Meeting Days	Course ID	Course Title	Staff Name	Room	Max	Male Fe	emale	Low I	High	09	10	11	12	Total	Oper
00000001	1	YR	MTWRF	SC71	Chemistry	Becker A., A.	104	100	0	0	10	12				8	0	100
00000002	1	YR	MTWRF	SC71	Chemistry	Becker A., A.	104	100	0	0	10	12					0	100
0002	1	YR	M T	SC422	Life Science	Tofft, R.	120	30	0	0				20	4	2	0	30
0003	1	S2	M T	PE762	Weight Trn Boys	Jennings, J.	WWHS	0	0	0				21	2	2	0	(
0006	1	S2	мт	AR58	Adv Jewelry	Sullivan, J.	403	10	0	0					2	4	0	10
0039	1	YR	мт	IT32	Cad - Arch I	Kish, L.	312	12	0	0					9	4	0	12
0051	1	S1	мт	SC72W	Cp Chemistry	Mellyn, W.	118	28	0	0				12	13	1	0	28
0052	1	S1	мт	SC33	Earth Science	Stincic, T.	P-18	28	0	0				7	6	6	0	28
0061	1	S1	мт	SC81	Physics	Mortensen, K.	307B	32	0	0				1	15	13	0	32
0071	1	S1	M T	SC71	Chemistry	Nedergaard, J.	117	24	0	0				8	14	1	0	24
0085	1	S1	мт	PP70	Sr. English	Myers, T.	133	10	0	0					1	1	0	10
8800	1	YR	M T	AG29	Expl Agric	Sargent, L.	MHS	10	0	0						1	0	10
0091	1	S1	M T	SC71	Chemistry	McBride, R.	115	28	0	0				4	13	2	0	2
0100	1	S1	мт	WL19	Am Sign Lang II	Scott, T.	208	31	0	0				1	5	23	0	3
0101	1	YR	мт	AG31	Animal Science	Wojcik, J.	AG1	30	0	0				21	9	2	0	30
0102	1	S1	M T	AR63	Beg Drawing	Gunn, G.	401	30	0	0				13	7	4	0	30
0104	1	S1	мт	AR32	Beg Photo	Schubert, T.	404	28	0	0				11	4	8	0	28
0105	1	S1	мт	AR40	Stained Glass	Smith, C.	402	26	0	0				1	8	17	0	26
0106	1	S1	мт	AR54	Beg Jewelry	Sullivan, J.	403	26	0	0				3	8	12	0	26
0107	1	S1	мт	CB11	Computer Apps	Sehl, M.	129	30	0	0				12	7	4	0	30
0108	1	S1	M T	BE52	Marketing I	Frommer, K.	112	30	0	0				6	4	6	0	30
0109	1	S1	M T	BE47	Accounting I	Becker C., C.	125	30	0	0				13	6	6	0	30
0111	1	S1	M T	EN35W	AA Sop	Baniszewski, N.	229	28	0	0				18			0	28
0112	1	S1	M T	EN33	Prin Eng I	Bonjour R., R.	301	28	0	0				24	3		0	28
0113	1	S1	M T	EN45	Col Prep Wrt	Bunger T., T.	P-10	28	0	0				1	1	23	0	28
0115	1	S1	M T	EN34	Prin Eng II	Torrente, J.	P-11	28	0	0				1	17	4	0	28
0116	1	S1	мт	EN46	Prin Eng III	Gordon, K.	231	28	0	0					1	27	0	28
0117	1	S1	M T	EN80	Humanities	Gomez, F.	413	45	0	0					4	28	0	4
0119	1	S1	M T	EN60	Eng (brit) Lit	Nunes, K.	230	30	0	0					3	12	0	30
0120	1	YR	M T	SA92	Stu Council	Parker, D.	107	28	0	0				3	8	10	0	2
0121	1	S1	мт	EN34	Prin Eng II	Petersen, A.	228	28	0	0					19		0	28
0122	1	S1	мт	EN33	Prin Eng I	Summers, K.	209	28	0	0				28			0	28
0123	1	S1	мт	EN51	Lit Explor	Rex, K.	P-22	30	0	0				30		1	0	3
0124	1	S1	мт	EN71W	Sr Ap Eng	Robinson, R.	P-21	28	0	0						23	0	2
0125	1	S1	мт	EN57	American Lit	Webster, M.	226	30	0	0					25	2	0	3

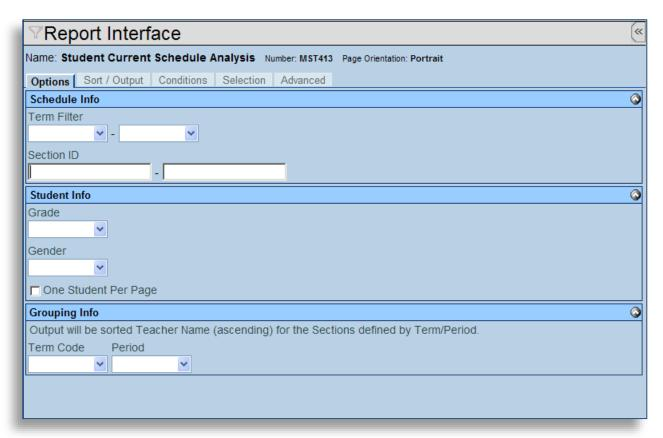
Edupoint School District



### **MST413 – Student Current Schedule Analysis**

PAD Location: Synergy SIS>Schedule>Reports>List

The MST413 report lists individual students' class schedules.



## **Report Options:**

Term Filter: Filter report output a specific term or term range.

Section ID: Filter report for a particular section or section range.

Grade: Filter report output to include just the selected grade.

Gender: Filter report output to include just the selected gender.

One Student Per Page: Output will only have one student per page.

Grouping Info Term Code: Output will be sorted by teacher name (ascending) and filtered by term code.

Grouping Info Period: Output will be sorted by teacher name (ascending) and filtered by period.





# Hope High School Year: 2010-2011 Student Current Schedule Analysis Report: MST413

Student:	Cox, Vict	or R.	Perm ID:	87861	1				Gı	rade: <b>12</b>	Sender: Male
							et D				_
Prd	Crs ID	Course Title	Sect ID	Trm	M	<u>T</u>	W	R	F	Teacher	Room
Fall											
0	NC901	Rel Time A Hr	0870	S1	-	-	-	-	-	Rel Time, Rel Time	No Room
0	MA40	Algebra II	0047	S1	Χ	Χ	-	-	-	Kretschmer, James	135
1	BE47	Accounting I	0109	S1	Χ	Χ	-	-	-	Becker C., Chris	125
1	EN60	Eng (brit) Lit	0119	S1	Χ	Χ	-	-	-	Nunes, Kathy	230
2	BE77	Prin&prac Econ	0209	S1	Χ	Χ	-	-	-	Becker C., Chris	125
3	BE75	Coe Bus Intern	0308	YR	Χ	Χ	-	-	-	Frommer, Kathy	112
4	NC941	Rt 4th Per	0874	S1	X	Χ	-	-	-	Rel Time, Rel Time	No Room
4	EN60	Eng (brit) Lit	0426	S1	Χ	Χ	-	-	-	Snyder, Joan	222
5	NC951	Rt 5th Per	0875	S1	Χ	Χ	-	-	-	Rel Time, Rel Time	No Room
5	MA40	Algebra II	0553	S1	Χ	Χ	-	-	-	Shackelford, Judy	109
6	NC961	Rt 6th Per	0876	S1	Χ	Χ	-	-	-	Rel Time, Rel Time	No Room
7-8	BE75	Coe Bus Intern	0708	YR	X	Χ	-	-	-	Frommer, Kathy	112
7-8	BE92	Dce Admin Suprt	0900	YR	X	Χ	-	-	-	Frommer, Kathy	DCE
Student:	Cozens, I	rene M.	Perm ID:	89605	3				Gı	rade: 12	Gender: Female
						Me	et D	ave			
Prd	Crs ID	Course Title	Sect ID	Trm	М		W			Teacher	Room
Fall											
		0' 0 "	2122	\(\partial\)						5 . 5	
1	SA92	Stu Council	0120	YR		Χ	-		-	Parker, Donna	107
2	WL25W	Ap Spanish V	0295	S1	X	X	-	-	-	Davis, Paul	201
2	SC82W	Adv Physics	0732	S1	X	X	-	-	-	Canaday C., Curt	307A
3	EN45	Col Prep Wrt	0313	S1	Χ	Х	-	-	-	Bunger T., Thomas	P-10
4	MA50W	Ap Calc/ana Geo	0456	S1	Χ	Х	-	-	-	Vogl, Randy	101
5	SS52W	Ap Gov&econ Wtp	0571	S1	Χ	Х		-	-	Ries, Lianne	220
6	NC961	Rt 6th Per	0876	S1	Χ	Χ	-	-	-	Rel Time, Rel Time	No Room
12	NC901	Rel Time A Hr	0869	S1		Χ	-	-	-	Rel Time, Rel Time	No Room
Student:	Cozens,	Jonathan W.	Perm ID:	90455	0				Gı	rade: 10 G	Gender: Male
				_			et D				_
Prd	Crs ID	Course Title	Sect ID	Trm	M	<u>T</u>	W	R	F	Teacher	Room
Fall											
0	NC901	Rel Time A Hr	0868	S1	Х	Χ	-	-	-	Rel Time, Rel Time	No Room
1	WL23W	Spanish III	0192	S1	Χ	Χ	-	-	-	Donaldson, Keldon	304
2	MA40	Algebra II	0247	S1	Χ	Χ	-	-	-	Kretschmer, James	135
_	SC72W	Cp Chemistry	0833	S1	Χ	X	-	-	-	Sandomir, Mark	118
3		The second second	0458	S1	Х	Х	-	-	-	Gardner, David	409
3 4	PA90	Thea Arts I	0456			/\				In the second state of	D 00
-	PA90 EN51	Lit Explor	0518	S1	Х	Х	-	-	-	Jackson, Michael	P-09
4					Χ		-	-	-	Scafaria, Dominic	P-09 BSOC
4 5	EN51	Lit Explor AA Girls Sp	0518	S1	X	Χ			-	Scafaria, Dominic	
4 5 6	EN51 PE501	Lit Explor AA Girls Sp	0518 0950	S1 S1	X	X	-	-	- Gı	Scafaria, Dominic	BSOC
4 5 6	EN51 PE501	Lit Explor AA Girls Sp	0518 0950	S1 S1	X X 9	X X Med		- ays	- Gı	Scafaria, Dominic	BSOC
4 5 6 Student:	EN51 PE501 Crandall,	Lit Explor AA Girls Sp David A.	0518 0950 Perm ID:	S1 S1 <b>92008</b>	X X 9	X X Med	- et D	- ays	- Gı	Scafaria, Dominic rade: <b>12</b>	BSOC Gender: <b>Male</b>
4 5 6 Student: Prd Fall	EN51 PE501 Crandall, Crs ID	Lit Explor AA Girls Sp David A.  Course Title	0518 0950 Perm ID: Sect ID	S1 S1 92008 Trm	X X 9	X X Med	- et D	- ays	- Gı	Scafaria, Dominic rade: 12 G	BSOC Gender: <b>Male</b> Room
4 5 6 Student: Prd Fall	EN51 PE501 Crandall, Crs ID	Lit Explor AA Girls Sp David A.  Course Title  Rel Time A Hr	0518 0950 Perm ID: Sect ID	S1 S1 92008 Trm	9 M	X X Med T	et D W	ays R	- Gı <b>F</b>	Scafaria, Dominic rade: 12 Contractor Rel Time, Rel Time	BSOC Gender: Male Room
4 5 6 Student: Prd Fall 0 1	EN51 PE501 Crandall, Crs ID NC901 SC81	Lit Explor AA Girls Sp David A.  Course Title  Rel Time A Hr Physics	0518 0950 Perm ID: Sect ID 0870 0061	S1 92008 Trm S1 S1	9 M	X X Med T	et D W	ays R	- Gı F -	Scafaria, Dominic rade: 12 Control Teacher  Rel Time, Rel Time Mortensen, Klaus	BSOC Gender: Male Room No Room 307B
4 5 6 Student: Prd Fall 0 1 2	EN51 PE501 Crandall, Crs ID NC901 SC81 SS52W	Lit Explor AA Girls Sp David A.  Course Title  Rel Time A Hr Physics Ap Gov&econ Wtp	0518 0950 Perm ID: Sect ID 0870 0061 0280	S1 92008 Trm S1 S1 S1	9 M - X X	X X Med T	- W - -	ays R	- Gı F - -	Scafaria, Dominic rade: 12 Control Teacher  Rel Time, Rel Time Mortensen, Klaus Epley J., James	BSOC Gender: Male Room No Room 307B 217
4 5 6 Student: Prd Fall 0 1 2 3	EN51 PE501 Crandall, Crs ID NC901 SC81 SS52W EN72	Lit Explor AA Girls Sp David A.  Course Title  Rel Time A Hr Physics Ap Gov&econ Wtp English 101	0518 0950 Perm ID: Sect ID 0870 0061 0280 0325	S1 92008 Trm S1 S1 S1 S1	9 M - X X	X X Med T	- W - - -	ays R	- Gı F - -	Scafaria, Dominic rade: 12 Control Teacher  Rel Time, Rel Time Mortensen, Klaus Epley J., James Webster, Mitch	BSOC Gender: Male Room No Room 307B 217 226
4 5 6 Student: Prd Fall 0 1 2 3 4	EN51 PE501 Crandall, Crs ID NC901 SC81 SS52W EN72 MA50W	Lit Explor AA Girls Sp David A.  Course Title  Rel Time A Hr Physics Ap Gov&econ Wtp English 101 Ap Calc/ana Geo	0518 0950 Perm ID: Sect ID 0870 0061 0280 0325 0456	\$1 \$2008 Trm \$1 \$1 \$1 \$1 \$1	9 M - X X X	X X Med T	- W - - -	ays R	- Gi F - - -	Scafaria, Dominic rade: 12 Control of Contro	BSOC Gender: Male Room No Room 307B 217 226 101
4 5 6 Student: Prd Fall 0 1 2 3	EN51 PE501 Crandall, Crs ID NC901 SC81 SS52W EN72	Lit Explor AA Girls Sp David A.  Course Title  Rel Time A Hr Physics Ap Gov&econ Wtp English 101	0518 0950 Perm ID: Sect ID 0870 0061 0280 0325	S1 92008 Trm S1 S1 S1 S1	9 M - × × × ×	X X Med T	- W - - -	ays R	- Gı F - -	Scafaria, Dominic rade: 12 Control Teacher  Rel Time, Rel Time Mortensen, Klaus Epley J., James Webster, Mitch	Room  No Room  307B 217 226 101 402

Printed by Admin User at 04/22/2011 7:17 AM

Edupoint School District

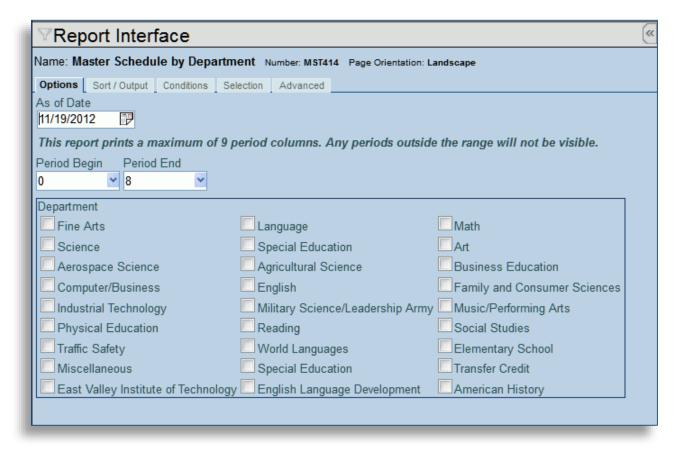
Page 146 of 651



## **MST414 - Master Schedule by Department**

PAD Location: Synergy SIS>Schedule>Reports>List

The OSM415 report prints all of the sections in the Master Schedule on a grid sorted by Department.



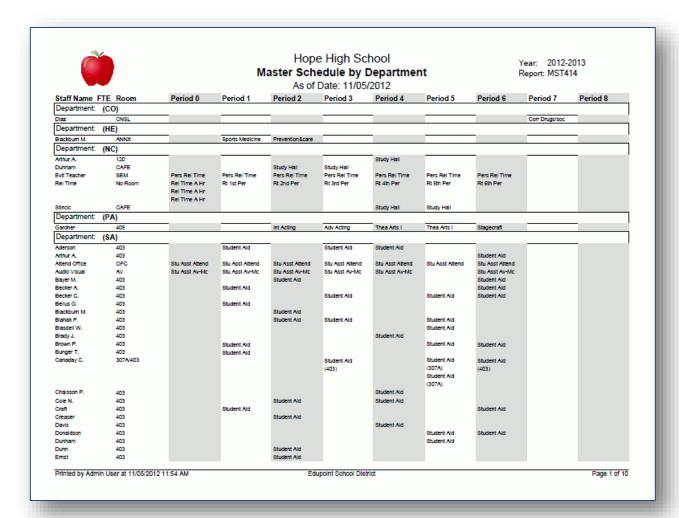
#### **Report Options:**

As of Date: Report prints sections as they were on the date entered.

Period Begin/End Range: Filters output by a period or a period range.

Department: Select only those departments to be included in the report output or leave blank to include all reports.



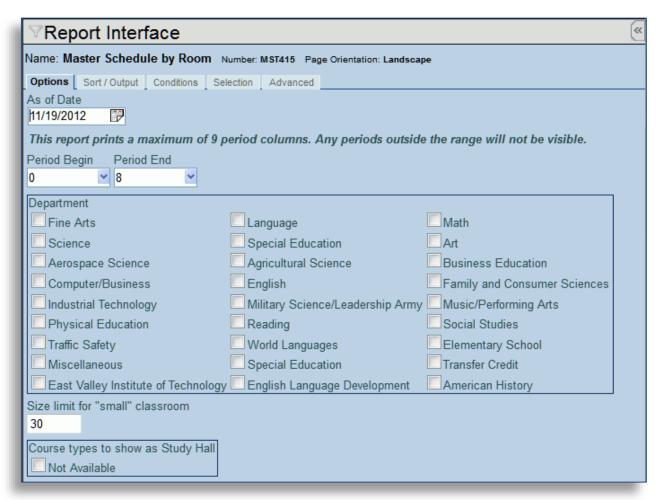




## MST415 - Master Schedule by Room

PAD Location: Synergy SIS>Schedule>Reports>List

The MST415 report prints all of the sections in the Master Schedule on a grid sorted by Room.



#### **Report Options:**

As of Date: Report prints sections as they were on the date entered.

Period Begin/End Range: Filters output by a period or a period range.

Department: Select only those departments to be included in the report output or leave blank to include all reports.

Size limit for "small" classroom: Enter the class size limit of classrooms that should be identified as "small" on the report. Those classrooms with class size limits above the number entered will be identified as "full size" on the report.

Course types to show as Study Hall: Not Available.



Year: 2012-2013 Report: MST415



#### Hope High School Master Schedule by Room

As of Date: 11/05/2012

Room	Teacher Desks	Period 0	Period 1	Period 2	Period 3	Period 4	Period 5	Period 6	Period 7	Period 8
01	Vogi	Open-8	Vogi	Open-8	Vogi	Vogl	Open-S	Vogi	Open-S	Open-8
02	Bayer M., Guidance Off	Open-8	Bayer M.	Bayer M.	Bayer M.	Bayer M.	Guidance Off	Bayer M.	Open-8	Open-8
103	Harder	Open-8	Harder	Open-8	Harder	Harder	Harder	Harder	Open-S	Open-8
104	Becker A.	Open-F	Becker A.	Becker A.	Open-F	Becker A.	Becker A.	Becker A.	Open-F	Open-F
105	Hansen	Open-S	Hansen	Hansen	Hansen	Hansen	Hansen	Open-8	Open-S	Open-8
107	Parker	Open-S	Parker	Open-8	Open-8	Open-8	Open-S	Open-8	Open-S	Open-8
108	Nebelung	Open-F	Nebelung	Nebelung	Nebelung	Open-F	Nebelung	Nebelung	Open-F	Open-F
109	Shackelford	Open-F	Shackeford	Shackelford	Shackeford	Open-F	Shackelford	Shackelford	Open-F	Open-F
111	Richardson	Open-S	Open-8	Richardson	Richardson Richardson	Richardson	Richardson	Open-8	Open-S	Open-8
12	Frommer	Open-S	Frommer	Frommer	Frommer	Open-8	Open-S	Open-8	Frommer	Frommer
					Frommer				Frommer	Frommer
114	Clifford R.	Open-F	Cifford R.	Clifford R.	Cifford R.	Clifford R.	Open-F	Clifford R.	Open-F	Open-F
115	McBride, Janssen	Open-8	McBride	Janssen	McBride	McBride	McBride	McBride	Open-8	Open-8
116	Blasdell W., Janssen	Open-8	Janssen	Blasdell W.	Janssen	Janssen	Janssen	Open-8	Open-8	Open-8
117	Nedergaard	Open-S	Nedergaard	Nedergaard	Nedergaard	Open-8	Nedergaard	Nedergaard	Open-S	Open-8
118	Mellyn, Sandomir	Mellyn	Melyn	Sandomir	Sandomir	Mellyn	Sandomir	Sandomir	Open-S	Open-8
119	Worsnop, Fetters	Open-8	Fetters	Fetters	Fetters	Worsnop	Worsnop	Worsnop	Open-S	Open-8
120	Tofft, Aderson, Arthur A.	Open-S	Toft Aderson	Open-8	Tofft	Tofft Arthur A.	Tofft	Tofft	Open-8	Open-8
121	Edelstein, Fetters	Edelstein	Edelstein	Edelstein	Edelstein	Edelstein	Fetters	Fetters	Open-S	Open-8
122	Samuels	Open-S	Samuels	Samuels	Samuels	Samuels	Samuels	Open-8	Open-S	Open-8
123	Dunn	Open-S	Dunn	Dunn	Dunn	Dunn	Dunn	Open-8	Open-S	Open-8
124	Blasdell W., Worsnop	Open-S	Worsnop	Worsnop	Blasdell W.	Blasdell W.	Blasdell W.	Blasdel W.	Open-S	Open-8
125	Becker C.	Open-S	Becker C.	Becker C.	Open-S	Open-8	Open-S	Open-8	Open-S	Open-8
126	Topogran	Open-S	Topogzian	Topogran	Topogzian	Open-8	Topogzian	Topoozian	Open-S	Open-8
127	Becker C.	Open-S	Open-S	Open-S	Becker C.	Open-8	Becker C.	Becker C.	Open-S	Open-8
128	Aderson	Open-S	Aderson	Aderson	Aderson	Aderson	Aderson	Open-8	Open-S	Open-S
129	Sehi	Open-S	Sehi	Open-S	Sehi	Sehi	Sehi	Open-8	Open-S	Open-8
131	Patenge, Krogman	Open-S	Patenge	Patenge	Patence	Patenge	Krooman	Krogman	Patenge	Patenge
-			Patenge						Patenge	Patenge
			Patenge						Patenge	Patenge
			Patenge						Patenge	Patenge
			Patenge						Patenge	Patenge
			Patenge						Patenge	Patenge
			Patenge						Patenge	Patenge
			Patenge						Patenge	Patenge
132	Clow-Kennedy	Open-S	Clow-Kennedy	Clow-Kennedy	Open-8	Open-8	Open-S	Open-8	Open-S	Open-8

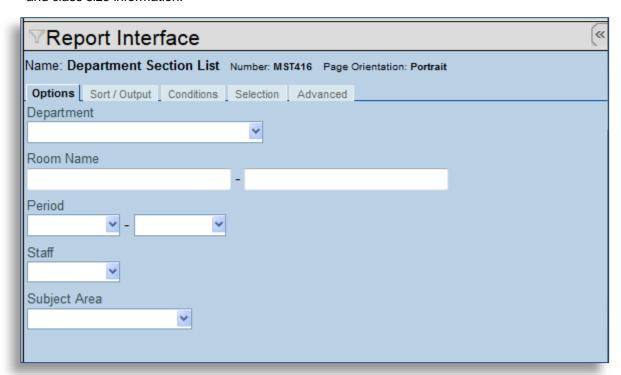
S - Open classroom (small), F - Open classroom (full size), SH - study hall, \* - Change from last year or new staff Printed by Admin User at 11/05/2012 12:11 PM Edupoint School District



### **MST416 – Department Section List**

PAD Location: Synergy SIS>Mass Scheduling>Reports>List

The MST416 report prints the departments with the list of sections assigned to them along with the teacher and class size information.



## **Report Options:**

Department: Filter the report to show one department.

Room Name: Filter the report to show a particular range of room names.

Period: Filter the report to show a period range.

Staff: Filter the report to show a certain staff member.

Subject Area: Filter the report to show a particular subject area.





Printed by Brooks Sullivan at 08/16/2013 3:27 PM

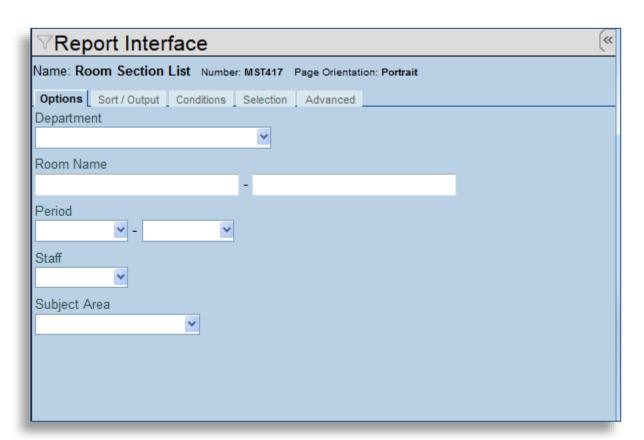
Edupoint School District



#### MST417 - Room Section List

PAD Location: Synergy SIS>Mass Scheduling>Reports>List

The MST417 report prints the rooms with the list of sections assigned to them along with the teacher and class size information.



#### **Report Options:**

Department: Filter the report to show one department.

Room Name: Filter the report to show a particular range of room names.

Period: Filter the report to show a period range.

Staff: Filter the report to show a certain staff member.

Subject Area: Filter the report to show a particular subject area.





## Hope High School Room Section List

Year: 2013-2014 Report: MST417

Room	Department	Staff Name	Term	Per St	Per End	Section ID	Course ID And Title	м	eetii	ng D	ays	Г	Optimal	Max	Total	Open
	AC		S2	5	5	00000s21	AC10 - Air Cond Tech	s	F	R W	/ T	М		30	0	30
	Art	Jackson, Kathy	YR	5	5	00012345	AR32 - Beg Photo	Α	D	Е В	С			30	7	23
	Music/Performing Arts	Chaisson P., Paul	YR	6	6	00098547	MU86 - Jazz Band	Α	D	Е В	s	F R		30	0	30
	Social Studies	Breiland C., Cheryl	YR	7	10	00058742	SS52W2 - Ap Amer Govt	Α	D	Е В	s	F R		30	1	29
											T	otal:	0	120	8	112
101	Agricultural Science	Jackson, Michael	YR	1	2	00000001	AG51 - Landscape D&m I	Α	D	ЕВ	S	F R		30	3	27
	Math	Becker A., Allison	YR	3	3	00014587	MA302 - Geometry	Α	D	Е В	s	F R		30	1	29
											T	otal:	0	60	4	56
112	Art	Abel, Patricia	YR	4	4	00000002	AR32 - Beg Photo	Α	D	Е В	s	F R		30	2	28
											T	otal:	0	30	2	28
									Gra	and	Tota	ıl:	0		14	
														210		196

Printed by Brooks Sullivan at 08/16/2013 3:28 PM

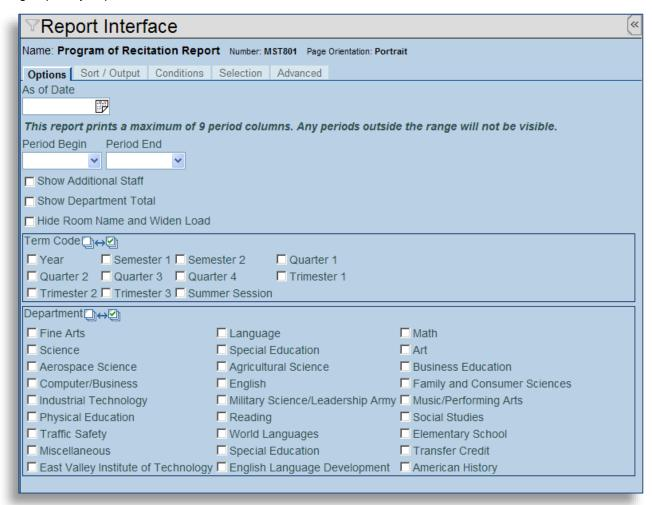
Edupoint School District



### **MST801 – Program of Recitation Report**

PAD Location: Synergy SIS>Schedule>Reports>List

The MST801 report prints a list of the teachers and the sections they are teaching, with total students, grouped by department.



#### **Report Options:**

As of Date: Date used to calculate the output of the report.

Period Begin/End: Filters output by a period or a period range.

Show Additional Staff: Report output will also include additional staff from the section.


Show Department Total: Report output will include a total after each department group.

Hide Room Name and Widen Load: Room name will not be included on report output and the load column will be wider.

Term Code: Select term codes to filter the report results by.

Department: Select only those departments to be included in the report output.







#### STU202 - Student Schedule

PAD Location: Synergy SIS>Schedule>Reports>Individual



The STU202 report prints a student schedule that can include personal information. The user can select a student by perm ID, last name and first name or groups of students by grade. The user can also leave all options blank and print the report for all students in the school. This report is utilized by school counselors and staff to hand a student their schedule of classes.

### **Report Options:**

As of Date/Term Filter Start/End: Date of report; Filter report output for a specified starting/ending term.

Perm ID: Filter report output to include just the specified student attached to the permanent ID.

Last Name/First Name: Filter report output to include just the students with the spcified last/first name.

Grade: Filter report output to include just the selected grade or grade range.

Hide All Personal Information: Excludes all personal information from the report which includes address information, birth date, last name goes by, alias, phone number, home language, ethnic code, enter/leave dates and parent information.

Hide Perm ID: Excludes the permanent ID number of the student from the report.

Grouping Info: Sorting by teacher name (ascending) for the sections defined by term/period.

Teacher Info: Excludes the teachers' first name from printing on the report.

Include the following fields: Option to populate fields with comment if no data is found.





## Hope High School Student Schedule

Year: 2010-2011 Report: STU202

Student Name			Perm ID	(	Gender	Grade	Track	Address	
Zuniga, Kathlee	en		11775	56	F	11		750 N O	
Last Name Goes By		Nick Name			Birth 06	Date 16/19	94	758 N Oracle Mesa, AZ 85	
Phone <b>480-555-1964</b>	Home Language 5-1964 Russian		Resolved Race/Ethnicity Two or More					nter Date 08/31/2010	Leave Date

Schedule Information

Per	Term	Section ID	Course	Meet Days	Teacher	Room
Fall						
1	S1	0169	SS76 - Psychology I	МТ	Jackson, K.	216
2	S1	0246	MA27 - Algebra I	МТ	Keyes, J.	306
3	YR	0335	FS53 - Teacher Trn Prg	МТ	Patenge, S.	131
4	S1	0466	SS34 - Amer History I	МТ	Ernst, G.	219
5	S1	0521	EN34 - Prin Eng II	МТ	Petersen, A.	228
6	S1	0016	SC70 - Cons Chemistry	МТ	Blasdell W., W.	124
Spri	ng					
1	S2	1971	HE92 - Sports Medicine	МТ	Blackburn M., M.	ANNX
2	S2	1012	SC702 - Con Chemistry	МТ	Blasdell W., W.	116
3	YR	0335	FS53 - Teacher Trn Prg	МТ	Patenge, S.	131
4	S2	1476	SS35 - Amer History II	МТ	Wong, L.	218
5	S2	1546	MA272 - Algebra I	МТ	Keyes, J.	306
6	S2	1616	EN62 - World Lit	МТ	Gordon, K.	231

#### Parent Information

Parent Name	Phone	Extension	Туре
Zuniga, Annie	480-555-2890		Work
Zuniga, Victor	480-555-1964		Home

Printed by Admin User at 04/21/2011 4:00 PM

Edupoint School District

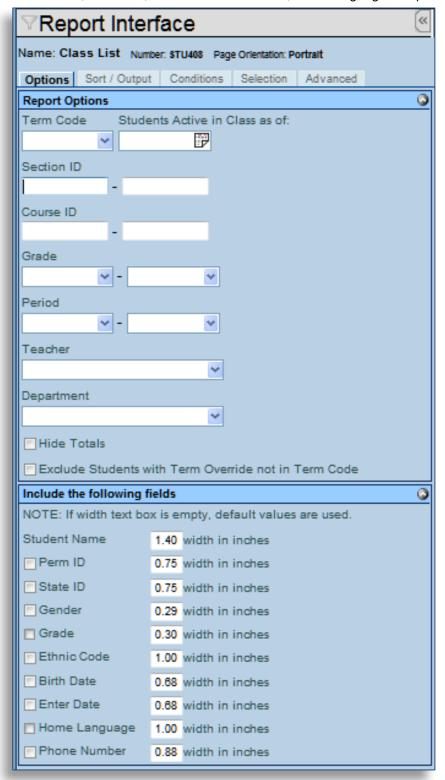
Part 1 of 1 / Page 1 of 1



#### STU408 - Class List

PAD Location: Synergy SIS>Schedule>Reports>List

The STU408 report produces a class list by section ID. The report includes section data and student names. Optionally, the report may produce the student's permanent ID number, state ID number, gender, grade, ethnic code, birth date, enter date for the class, home language and phone number.



### **Report Options:**

Term Code: Filter report output for a specific term.

Section ID: Filter report output for a specific section number or range of section numbers.

Course ID: Filter report output for a specific course number or range of course numbers.

Grade: Filter report output to include just the selected grade or grade range.

Period: Filter report output for a specific period or range of periods.

Teacher: Filter report output to include just the selected teacher.

Department: Filter report output to include just the selected department.

Hide Totals: The report may be produced without student totals.

Include the following fields: Option to include Perm ID, State ID, Gender, Grade, Ethnic Code, Birth Date, Enter Date, Home Language, and Phone number. (Each of the preceding fields may be limited or expanded in width on the report.)





## Hope High School Class List

Year: 2010-2011 Report: STU408

 Section ID
 Period
 Course ID
 Course Title
 Staff Name
 Room Name
 Track

 0140
 1
 MA40
 Algebra II
 Aderson, Gordon
 128

Student Name	Perm ID	State ID	Trk	Grd	Gen	Ethnic Code	Birth Date	Enter Date	Phone	
Adams, Larry A.	889314	0001316829		11	М	White	04/03/1994	08/31/2010	480-555-7649	
Bingham, Janice	125138	0002116925		11	F	White	07/12/1994	08/31/2010	480-555-7924	
Bowser, Kathryn J.	920454	0001262342		10	F	White	02/19/1995	08/31/2010	480-555-4924	
Cabrera, Daniel C.	115459	0001196696		10	М	Hispanic	08/10/1995	08/31/2010	480-555-0644	
Clark, Martha K.	101651	0001191877		11	F	White	09/28/1994	08/31/2010	480-555-6964	
Damiani, Juan T.	886827	0020192990		11	М	White	03/05/1994	08/31/2010	480-555-6962	
Gardner, Adam L.	903175	0001332401		10	М	White	01/22/1995	08/31/2010	480-555-7898	
Grimm, Timothy D.	892592	0001237957		11	М	White	04/28/1994	08/31/2010	480-555-4654	
Hamblin, Christina L.	888178	0001313132		11	F	White	02/18/1994	08/31/2010	480-555-4396	
Ingham, Stephanie B.	886414	0001308060		11	F	White	01/24/1994	08/31/2010	480-555-1610	
Jennings, Jacqueline E.	123020	0001657045		10	F	White	04/05/1995	08/31/2010	480-555-8985	
John, Mildred E.	995845	0001357093		11	F	White	04/22/1994	08/31/2010	480-555-6833	
Johnson, Bobby E.	163912	0003948613		11	М	White	03/04/1993	08/31/2010	480-555-3219	
Johnston, Joan J.	171732	0023214804		10	F	American Indian	08/15/1995	11/08/2010	602-555-6695	
McPeck, Joshua A.	901999	0001244540		10	М	White	03/09/1995	08/31/2010	480-555-2834	
Miilu, Kelly A.	966444	0001270749		11	F	White	03/01/1994	08/31/2010	480-555-6610	
Miller, Steve R.	888061	0001228597		11	М	White	08/28/1994	08/31/2010	480-555-6969	
Mortensen, Matthew K.	901880	0001243833		10	М	White	02/07/1995	08/31/2010	480-555-3924	
Nielsen, Robert J. JR	981787	0001356146		10	М	White	12/11/1995	08/31/2010	480-555-1396	
Palmer, Shawn R.	888146	0001229620		11	М	White	01/28/1994	08/31/2010	480-555-0964	
Pollard, Wanda N.	138183	0018681024		11	F	White	08/28/1994	08/31/2010	602-555-4740	
Richardson, Linda B.	889234	0001316607		11	F	White	03/11/1994	08/31/2010	480-555-1835	
Rider, Angela M.	154392	0010503218		11	F	White	08/18/1994	08/31/2010	480-555-0654	
Rohde, Jack S.	888781	0001233766		11	М	White	12/14/1994	08/31/2010	480-555-2832	
Schwalb, Robert T.	867189	0001289446		11	М	White	02/09/1994	08/31/2010	480-555-1964	
Stine, Nancy R.	889741	0001318517		11	F	White	03/14/1994	08/31/2010	480-555-5964	
Tilton, Marilyn N.	938024	0001266481		11	F	White	07/04/1994	08/31/2010	480-555-4924	
Wamboldt, Albert R.	903451	0001333941		10	М	White	04/13/1995	08/31/2010	480-555-0832	
Ward, Jennifer L.	887407	0001256563		11	F	White	07/16/1994	08/31/2010	480-555-5964	
Whipple, Frances E.	901345	0001241905		10	F	White	09/30/1995	08/31/2010	480-555-6832	
					T	otal Students:	30 Total	Female:	16 Total Male:	14

Printed by Admin User at 05/17/2011 3:10 PM

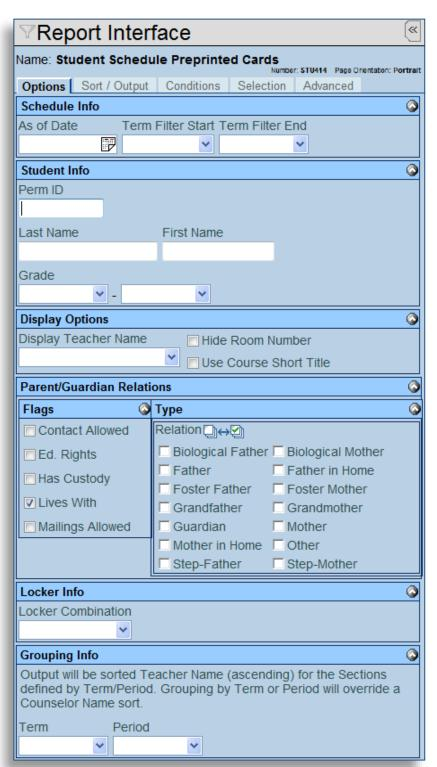
Edupoint School District



### STU414 - Student Schedule Preprinted Cards

PAD Location: Synergy SIS>Schedule>Reports>List

The STU414 report prints student schedules on preprinted cards. (Consult with Edupoint Support to obtain more information.)



#### **Report Options:**

As of Date: Filter to display information as of a specific date.

Term Filter Start/End: Filter for a specified starting/ending term.

Perm ID: Filter to include specified student attached to the permanent ID.

Last Name/First Name: Filter to include students with the specified last/first name.

Grade: Filter to include selected grade or grade range.

Display Teacher Name: Options are Full Name, Hidden or Hide First Name.

Hide Room Number: Check to hide the room number listed on the section from printing.

Use Course Short Title: Check to print t Course Short Title as shown in District Course.

Parent Guardian Relations: Select a parent flag to include all parents tagged with selected flag. Select a type to include all parents that match the selected type.

Locker Info: Select which locker combination to print on the report.

Grouping Info: Sort by teacher name (ascending) for the sections defined by term/period.



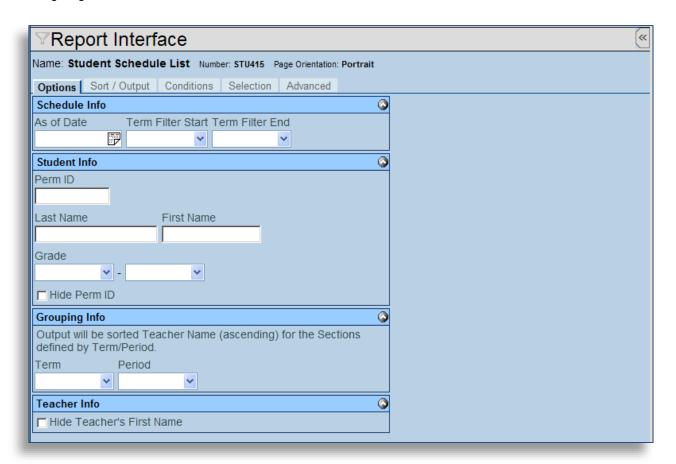
Christensen	Christopher		934175	08/23/1997	M 09	Creen		Hannah		997039	10/10/1997	F 09
lope High School				11/	05/2011	Hope High	School				11/	05/2011
0 0039 SC492	21		Saidido, Valorie			0 0039		20		Saloido, Valorie		
	English 101		Aderson, Gordon		100	2 0004	EN72	English 101		Aderson, Gordon		100
2 0004 EN72	english 101		Adelson, Goldon		100	2 0004	EN72	English 101		Agerson, Gordon		100
hristensen, Johnny		480-555-9892		DB/	06/2011	Creen, liens			480-555-1234		09.	07/2011
747 E Hampton Av		Mesa		95604		1234 N Elm	Dr		Tempe		95296	
Orake Hope High School	Debra		933282	09/27/1997	F 09	English Hope High	School	Carlton		997041	09/12/2001 11/	M 09
0 0039 5G492	Elology		Saiddo, Valorie			0 0039	50492	вююду		Salcido, Valorie		
2 0004 EN72	English 101		Adelson, Gordon		100	2 0004	EN72	English 101		Aperson, Gordon		100
2 0004 EN72	English 101		Aderson, Cordon		100	2 0004	EN72	English 101		Aderson, Cordon		100
Orake, Linda		480-555-3580		09/	D8/2011						09.	09/2011
305 E Hopi Ci		Mesa		85004		5010 3 wind			Phoenix		85040	



#### STU415 - Student Schedule List

PAD Location: Synergy SIS>Schedule>Reports>List

The STU415 report produces student class schedules for one student or several students which are suitable for giving to students for their reference.



#### **Report Options:**

As of Date: Date of report.

Term Filter Start: Filter report output for a specified starting term.

Term Filter End: Filter report output for a specified ending term.

Perm ID/Last Name/First Name: Report may be produced for just one student by filtering on student ID or

student name.

Grade: Filter report output to include just the selected grade or grade range.

Hide Perm ID: The student permanent ID may be hidden on the report.

Grouping Info: Term: Output will be sorted by teacher name (ascending) and filtered by term.

Grouping Info: Period: Output will be sorted by teacher name (ascending) and filtered by period.

Hide Teacher's First Name: The teacher's first name may be hidden on the report.



Year: 2010-2011 Report: STU415



## Hope High School Student Schedule List

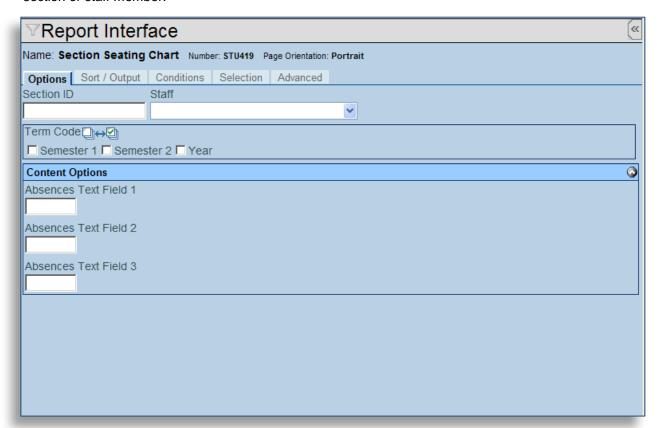
Per		Section ID	Course	Meet Days		Room
	lent Nar	me Acevedo, Andrew	Perm ID 886630	Gender	M Grade 11 Tra	ick
Fall						
2	S1	SC71-2-1	SA99 - Student Aid	MTWRF	Becker A., A.	104
3	YR	AG31-3	AG31 - Animal Science	MTWRF	Builder, B.	
Spri	ng					
1	S2	1961	PE782 - Adv Wt Boys	МТ	Joseph, T.	ANNX
2	S2	1222	EN32 - Fund Eng II	ΜT	Summers, K.	209
3	YR	AG31-3	AG31 - Animal Science	MTWRF	Builder, B.	
5	S2	1015	SC502 - Env Science 2nd	ΜT	Blasdell W., W.	124
6	S2	1645	MA302 - Geometry	ΜT	Clifford R., R.	114
Stud	lent Nar	me Acosta, John A.	Perm ID 150265	Gender	M Grade 11 Tra	ick
Fall						
1	S1	0142	MA31 - Alt Geometry	МТ	Hansen, C.	106
2	S1	SC71-2-1	SC71 - Chemistry	MTWRF	Becker A., A.	104
2	S1	0264	RD30 - App Read I	МТ	Sawyer, K.	207
3	S1	0363	EN21 - Intermed Esl	МТ	Meik, J.	204
4	S1	0844	SC49 - Biology	МТ	Edelstein, A.	121
5	S1	0567	SS21 - World Hist/g	МТ	Craft, K.	214
6	S1	0913	PE501 - AA Girls Sp	МТ	Thiel, M.	BSBL
Stuc	lent Nar	me Adair, Alan W.	Perm ID 871626	Gender	M Grade 11 Tra	ick
Fall						
1	S1	1017	PP89 - Ind Instr	МТ	Salcido, V.	P-15
2	S1	SC71-2-1	SC71 - Chemistry	MTWRF	Becker A., A.	104
2	S1	0273	SS30 - Am Hist - Dream	МТ	Thiel, M.	211
3	S1	0327	EN31 - Fund Eng I	МТ	Stauffer, P.	P-24
4	S1	0014	SC50 - Env Science	МТ	Blasdell W., W.	124
5	S1	0995	NC401 - Pers Rel Time	МТ	Evit Teacher, R.	SEM
6	S1	1606	AR54 - Beg Jewelry	МТ	Sullivan, J.	403
Sprii	ng					
1	S2	1961	PE782 - Adv Wt Boys	МТ	Joseph, T.	ANNX
1	S2	1871	NC912 - Rt 1st Per	MT	Rel Time, R.	No Roo
2	S2	1222	EN32 - Fund Eng II	MT	Summers, K.	209
3	S2	1373	SS302 - Am Hist - Dream	MT	Thiel, M.	211
4	S2	1406	AR56 - Int Jewelry	MT	Sullivan, J.	403
5	S2	1015	SC502 - Env Science 2nd	MT	Blasdell W., W.	124
6	S2	1996	NC402 - Personal Release Time	MT	Evit Teacher, R.	SEM
Stud		me Adair, Timothy S.	Perm ID 888621	Gender		
Fall		•				
0	S1	0073	SS34 - Amer History I	МТ	Thiel, M.	211
1	S1	0125	EN57 - American Lit	MT	Webster, M.	226
2	S1	SC71-2-1	SC71 - Chemistry		Becker A., A.	104
2	S1	0200	WL18 - Am Sign Lang I	MT	Scott, T.	208
3	S1	0339	IT31 - Cad & Drafting	MT	Kish, L.	312
4	S1	0440	MA40 - Algebra II	MT	Aderson, G.	128
5	S1	0095	SC71 - Chemistry	MT	McBride, R.	115
6	S1	0996	NC401 - Pers Rel Time	MT	Evit Teacher, R.	SEM
Sprii				IVI		CLIVI
3 <b>թ</b> ու	S2	1991	NC402 - Personal Release Time	МТ	Evit Teacher, R.	SEM
1					,	
1	S2	1871	NC912 - Rt 1st Per	MT	Rel Time, R.	No Roo



### STU419 – Section Seating Chart

PAD Location: Synergy SIS>Schedule>Reports>List

The STU419 Section Seating Chart report prints the seating chart created in TeacherVUE for a selected section or staff member.



### **Report Options:**

Section ID: Filter the report output to display for a specific Section ID.

Staff: Filter the report output to display for a selected staff member.


Term Code: Checkboxes to filter the report output to the selected term code(s).

Absence Text Field 1: Value entered will override Absence 1 name on report output.

Absence Text Field 2: Value entered will override Absence 2 name on report output.

Absence Text Field 3: Value entered will override Absence 3 name on report output.



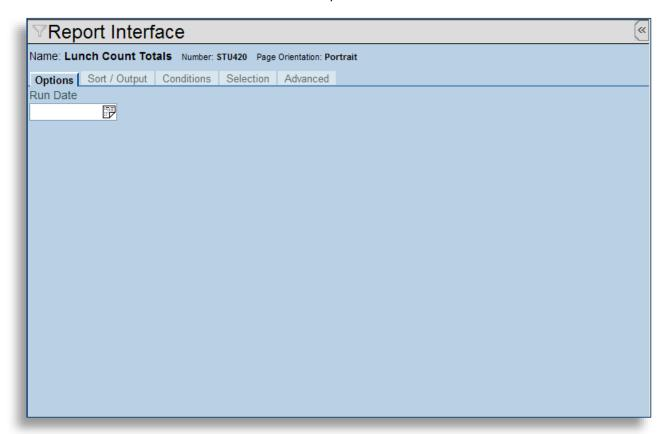




#### **STU420 – Lunch Count Totals**

PAD Location: Synergy SIS>Schedule>Reports>List

The STU420 report produces a summary of lunch totals by section ID and lunch description for a particular date. The report includes the Section ID, Teacher Name and lunch descriptions. The lunch descriptions are defined on the Teacher VUE tab of the School Setup screen.



### **Report Options:**

Run Date: Filter report output to display the selected date. Default is today's date.





## Adams Elementary Lunch Count Totals

Year: 2010-2011 Report: STU420

Organization Name: Adams Elementary

Run Date : 04/22/2011

Section ID	Teacher Name	toun7	Milk	Salad Ba								
0118	Locatis, Abby	5	18									
0119	Fry, Erin	15	7	0								
0127	Pursley, Tammie	12	21	1								
0613	Casey, Ken	7	12	2								
	School Totals :	39	58	3	0	0	0	0	0	0	0	

Printed by Admin User at 04/22/2011 8:26 AM

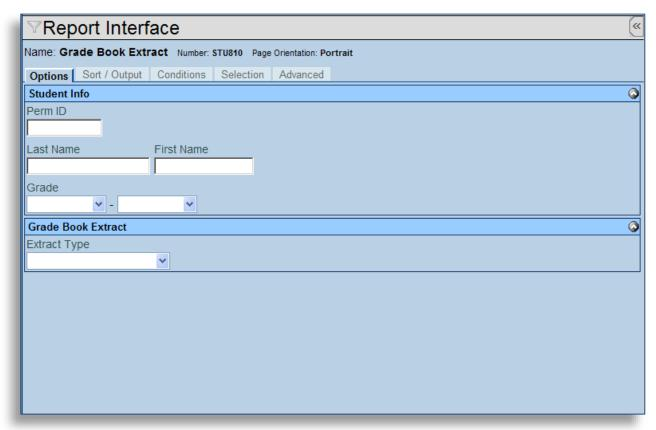
Edupoint School District



#### STU810 - Grade Book Extract

PAD Location: Synergy SIS>Schedule>Reports>Extracts

The STU810 reports prints and produces an extract for use by third-party grade book software.



#### **Report Options:**

Perm ID: Filter report output to include just the specified student attached to the permanent ID.

Last Name: Filter report output to include student(s) with specified last name.

First Name: Filter report output to include student(s) with specified first name.

Grade: Filter report output to include students in the selected grade or grade range.

Extract Type: Select the third party grade book to format the extract accordingly. Choices are Easy Grade

Pro Extract or Grade Quick.



Abbott Billy	905483	Male	12		480-555-1214	1054	C 17-1	Vista	D	Mesa	AZ	85234	1963	PE762	Weight I	B	
Abbott Billy	905483	Male	12		480-555-1214			Vista		Mesa	AZ AZ	85234	1678	SS51	Am Govt		- 1
Abbott Billy	905483	Male	12		480-555-1214			Vista		Mesa	AZ	85234	0077	SS51	Am Govt		
	905483	Male	12		480-555-1214			Vista		Mesa Mesa	AZ	85234	1077	SS51	Am Govt		
Abbott Billy	905483	Male	12		480-555-1214			Vista		Mesa	AZ	85234	1313	EN45	Col Prep		
Abbott Billy	905483	Male	12		480-555-1214			Vista		Mesa	AZ	85234	1435	FS77	Prinapra		
Abbott Billy	905483	Male	12		480-555-1214			Vista		Mesa	AZ	85234	1435	FS77	Prinapra		
Abbott Billy	905483	Male	12		480-555-1214			Vista		Mesa	AZ	85234	1206	AR54	Beg Jewe	-	
Abbott Billy	905483	Male	12		480-555-1214			Vista		Mesa	AZ	85234	0106	AR54	Beg Jewe		
Abbott Billy	905483	Male	12		480-555-1214			Vista		Mesa	AZ	85234	0406	AR54	Beg Jewe		
Abbott Billy	905483	Male	12		480-555-1214			Vista		Mesa	AZ	85234	AR33-12		Int Phot		
Abbott Billy	905483	Male	12		480-555-1214			Vista		Mesa	AZ	85234	0963	PE761	Weight T	-	
Abbott Billy	905483	Male	12		480-555-1214			Vista		Mesa	AZ	85234	1875	NC952	Rt 5th F		
Abbott Billy	905483	Male	12		480-555-1214			Vista		Mesa	AZ	85234	1116	EN46	Prin Eng	III	
Abbott Billy	905483	Male	12		480-555-1214			Vista		Mesa	AZ	85234	1416	EN46	Prin Eng	III	
Abbott Billy	905483	Male	12		480-555-1214	1954	S Val	Vista	Dr	Mesa	AZ	85234	0119	EN60	Eng (bri	t) Lit	
Abbott Billy	905483	Male	12		480-555-1214	1954	S Val	Vista	Dr	Mesa	AZ	85234	1119	EN60	Eng (bri	t) Lit	
Abbott Billy	905483	Male	12		480-555-1214			Vista		Mesa	AZ	85234	1519	EN60	Eng (bri	t) Lit	
Abbott Billy	905483	Male	12		480-555-1214	1954	S Val	Vista	Dr	Mesa	AZ	85234	0426	EN60	Eng (bri	t) Lit	
Abbott Billy	905483	Male	12		480-555-1214	1954	S Val	Vista	Dr	Mesa	AZ	85234	1876	NC962	Rt 6th F	er	
Abernethy	Anne	902870	Female	10	480-5	55-5844	12	3456789	NW (	Northeast	Kentucky	Mesa	AZ	85620	0006	AR58	Adv
Abernethy	Anne	902870	Female	10	480-5	55-5844	12	3456789	NW (	Northeast	Kentucky	Mesa	AZ	85620	00000001		SC71
Abernethy	Anne	902870	Female	10	480-5	55-5844	12	3456789	NW 6	Northeast	Kentucky	Mesa	AZ	85620	AR33-13	AR33	Int
Abernethy	Anne	902870	Female	10	480-5	55-5844	12	3456789	NW 6	Northeast	Kentucky	Mesa	AZ	85620	AG31-3	AG31	Anim
Acevedo Andres	886630	Male	11		480-555-2807	4263	E Pri	ncess S	št	Mesa	AZ	85606	AG31-3	AG31	Animal S	cience	
Acevedo Andres	886630	Male	11		480-555-2807	4263	E Pri	ncess S	ŝt	Mesa	AZ	85606	1645	MA302	Geometry		
Acevedo Andres	886630	Male	11		480-555-2807	4263	E Pri	ncess S	št	Mesa	AZ	85606	0000000	1	SC71	Chemist	ry
Acevedo Andres	886630	Male	11		480-555-2807	4263	E Pri	ncess S	št	Mesa	AZ	85606	SC71-2-	1	SC71	Chemist	ry
Acevedo Andres	886630	Male	11		480-555-2807	4263	E Pri	ncess S	št	Mesa	AZ	85606	1604	AR32	Beg Phot	0	
Acevedo Andres	886630	Male	11		480-555-2807	4263	E Pri	ncess S	št	Mesa	AZ	85606	1463	EN212	Inter Es	1 (Lang)	
Acevedo Andres	886630	Male	11		480-555-2807	4263	E Pri	ncess S	št	Mesa	AZ	85606	1222	EN32	Fund Eng	II	
Acevedo Andres	886630	Male	11		480-555-2807	4263	E Pri	ncess S	št	Mesa	AZ	85606	1871	NC912	Rt 1st F	er	
Acevedo Andres	886630	Male	11		480-555-2807	4263	E Pri	ncess S	št	Mesa	AZ	85606	1961	PE782	Adv Wt E	oys	
Acevedo Andres	886630	Male	11		480-555-2807	4263	E Pri	ncess S	ŝt	Mesa	AZ	85606	1960	PE782	Adv Wt E	oys	
Acevedo Andres	886630	Male	11		480-555-2807	4263	E Pri	ncess S	št	Mesa	AZ	85606	1015	SC502	Env Scie	nce 2nd	
Acevedo Andres	886630	Male	11		480-555-2807	4263	E Pri	ncess S	št	Mesa	AZ	85606	1327	EN31	Fund Eng	I	
Acevedo Ashle	901830	Female	10		480-555-2807	4263	E Con	tessa S	St	Mesa	AZ	85606	0955	PE531	Fit/aero	bics	
Acevedo Ashle	901830	Female	10		480-555-2807	4263	E Con	tessa S	St	Mesa	AZ	85606	1070	SC492	Biology		
Acevedo Ashle	901830	Female	10		480-555-2807	4263	E Con	tessa S	ŝt	Mesa	AZ	85606	0299	WL41	French I		
Acevedo Ashle	901830	Female	10		480-555-2807	4263	E Con	tessa S	št	Mesa	AZ	85606	1871	NC912	Rt 1st F	er	
Acevedo Ashle	901830	Female	10		480-555-2807	4263	E Con	tessa S	St	Mesa	AZ	85606	0070	SC49	Biology		
Acevedo Ashle	901830	Female	10		480-555-2807	4263	E Con	tessa S	št	Mesa	AZ	85606	1542	MA312	Alt Geom	2nd Sm	
Acevedo Ashle	901830	Female	10		480-555-2807	4263	E Con	tessa S	št	Mesa	AZ	85606	0304	AR32	Beg Phot	0	
Acevedo Ashle	901830	Female	10		480-555-2807	4263	E Con	tessa S	št	Mesa	AZ	85606	0869	NC901	Rel Time	A Hr	
Acevedo Ashle	901830	Female	10		480-555-2807	4263	E Con	tessa S	št	Mesa	AZ	85606	0332	EN33	Prin Eng	I	
Acevedo Ashle	901830	Female	10		480-555-2807	4263	E Con	tessa S	št	Mesa	AZ	85606	1870	NC902	Rel Time	A Hr	
Acevedo Ashle	901830	Female	10		480-555-2807	4263	E Con	tessa S	št	Mesa	AZ	85606	0461	MU91	Full Con	c Orch	
Acevedo Ashle		Female	10		480-555-2807			tessa S		Mesa	AZ	85606	0000000	1	SC71	Chemist	ry
										· · · · · · · · · · · · · · · · · · ·							







## **Staff Module**

This section provides Staff module sample reports. The sample reports shown on the following pages include:

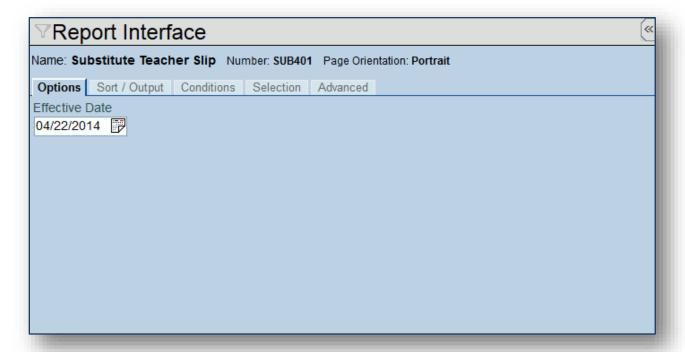
REPORT ID	DESCRIPTION
SUB401	Substitute Teacher Slip
TCH401	Staff Directory



### SUB401 - Substitute Teacher Slip

PAD Location: Synergy SIS>Staff>Reports>List

The SUB401 report is a detailed print-out of the absent teacher's schedule. Its purpose is for substitute use providing the details of start and end times, room numbers, section and course IDs, and Course names that are the necessary details of the absent teacher's day.



#### **Report Options:**

Effective Date: Filter the report to print on specific day. The default is today's date. This report will print out the schedule for each staff marked absent on the Substitute Teacher Assignment screen.





## Hope High School Substitute Teacher Slip

Year: 2013-2014 Report: SUB401

04/22/2014

Staff Nam <b>Aders</b>	e on, Gordon				Password test						
	·				Passwords are not case sensitive and may contain spaces						
							Total				
Period	Start	End	Room Name	Section ID	Course ID	Course	Students				
0	7:30 AM	8:15 AM									
1	8:20 AM	9:05 AM	128	1140	MA402	Algebra li	29				
			101	AG29-1-1	AG29	Expl Agric	3				
			403	1_021_SA99	SA99	Student Aid	0				
2	9:10 AM	9:55 AM	128	1240	MA402	Algebra li	30				
3	10:00 AM	10:45 AM	128	1340	MA51W2	Ap Calculus Bc	11				
			403	3_021_SA99	SA99	Student Aid	0				
4	10:50 AM	11:35 AM	128	1440	MA402	Algebra li	34				
			403	4_021_SA99	SA99	Student Aid	0				
5	11:40 AM	12:25 PM	128	1540	MA402	Algebra li	30				
6	12:30 PM	1:15 PM									
7	1:20 PM	2:05 PM									
8	2:10 PM	2:55 PM									
9	3:00 PM	3:45 PM									
	1 111	J V 1 III									

Printed by Admin User at 04/22/2014 4:51 PM

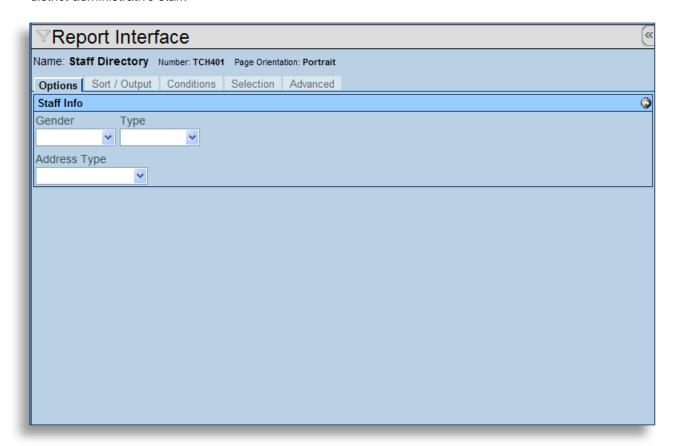
Edupoint School District



### TCH401 – Staff Directory

PAD Location: Synergy SIS>Staff>Reports>List

The TCH401 report prints a list of staff members listing their gender, email address, phone number and home or mail address if desired. This report sorts alpha by staff type. This report may be utilized by school and district administrative staff.



## **Report Options:**

Gender: Filter report output to include just the selected gender group.

Type: Filter report output to include just the selected staff type.

Address Type: Select option desired for additional information on address.





# Hope High School Staff Directory


Year: 2010-2011 Report: TCH401

				Phone —					
Staff Name	Gen	E-Mail	Туре	Number	Extn	Home Address	City	St	Zipcod
Psychologist									
Wonka, Willie	M		Home	555-595-5955		100 Main St	Aurora	CO	80011
Zazueta, Dannis	M		Home	480-555-5588		1635 W Southern	Mesa	ΑZ	85204
Counselor									
Jones, Just	F		Home	480-395-5555		7496 E Nance	Mesa	ΑZ	85207
Vesta, Cindy	F		Work	480-833-2900		1550 E McKellips Ste 107	Phoenix	ΑZ	85694
Williams, Welby Ann	F		Home	480-633-7378		1955 S Val Vista	Mesa	ΑZ	85204
Maintenance									
Bates, Sharon	F		Home	480-555-9988		8988 S Chandler	Chandler	ΑZ	85225
Baumgartner, Joe	М					935 Berkshire BI	Wyomissing	PA	19610
Breidinger, Katherine	F								
Bross, Charlie	M		Home	480-555-5590		8979 E Juanita Av	Mesa	ΑZ	85209
Case, Tester	M								
Chamberlain, Joan	F								
Daily, Stephanie	F	sdaily@ edupoint.com							
Epting, Kerstin	F								
Freund, April	F					1234 E Southern	Mesa	ΑZ	85204
Hall, Carol	F					7981 E Javelina	Mesa	ΑZ	85288
Harker, Garth	М								
Hedges, Dan P.	M					6190 S Monaco Way	Centennial	CO	80111
Jungbluth, Autumn	F								
McGrew, Tom	M		Work	480-458-0900	222	1550 E McKellips	Phoenix	ΑZ	85694
Mox, Susan	F								
Schaeffer, Rhiannon	F								
Weathers, Julia	F	jweathers@ edupoint.com	Work	480-833-2900	507	1550 E McKellips Rd	Phoenix	ΑZ	85694
Weathers, Renee	F								
Winnie, Rita	F								
Teacher									
Aderson, Gordon	М		Cell	623-555-4758					
Adm Office, Adm Office	M								
Andrews, Mark	М								
Arthur A., Andrea	F								
Attend Office, Attend Off	М								
Atwood S., Sharon	F								
Audio Visual, Audio Visual	М								
Baniszewski, Nancy	F								
Bayer M., Michelle	F								
Becker A., Allison	F								
Becker C., Chris	М								
Behm A., Angela	F								
Bellus G., Genice	М								
Blackburn M., Matt	M								
Blahak P., Pete	М								
Blasdell W., Wendy	F								
Bonjour R., Richard	M								

Printed by Admin User at 06/03/2011 5:28 PM

Edupoint School District







# Student Module

This section provides Student module sample reports. The sample reports shown on the following pages include:

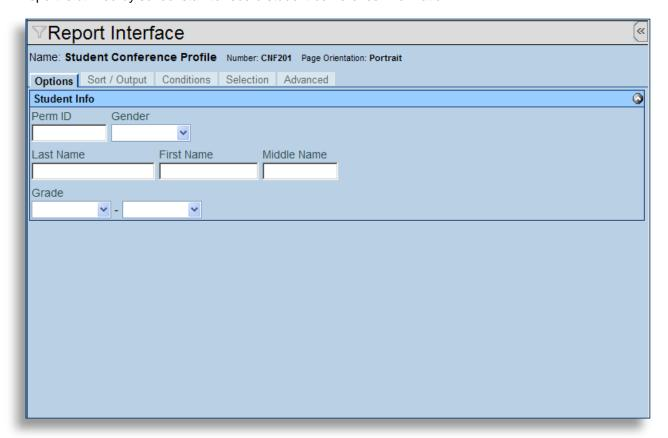
REPORT ID	DESCRIPTION								
CNF201	Student Conference Profile								
CNF601	Student Conference Summary								
GRP201	Student Group Profile								
GRP202	Student Group Profile								
GRP401	Student Group List Report								
GRP402	Group Eligibility								
GRP410	Student Letter Purchasing Report								
NYR401	Boundary Exception Students								
PVU203	Student Activation Key Letter								
REC201	Permanent Record								
STU201	Student Profile								
STU202	Student Schedule								
STU203	Secondary Withdrawal Slip								
STU206	Student Withdrawal Notice (Arizona)								
STU207	Student Enrollment Profile								
STU401	Student List								
STU402	Student and Parent Directory								
STU403	Student Directory by Street Address								
STU404	Student Birthday List								
STU406	Student Household List								
STU407	Multiple Child Households								
STU410	Emergency Contact Directory								
STU412	Student Add/Drop								
STU416	Student Enrollment Validation								
STU417	Student ID Card								
STU421	Student Add/Drop by Section								
STU422	Student Add/Drop by Teacher								
STU424	Student Oldest Or Youngest								
STU601	Student Totals								
STU602	Student Ethnic Distribution List								
STU604	Daily Enrollment Totals Detail								
STU605	Daily Enrollment Totals Summary								
STU801	Withdrawal/Entry Slip								
STU802	Student Mailing Labels								
STU803	Student Household Labels								
STU804	Galileo Extract								
STU809	Emergency Class Roster								
STU814	Library Extract								
TCH601	Student Enrollment by Teacher								



### **CNF201 – Student Conference Profile**

PAD Location: Synergy SIS>Student>Reports>Individual

The CNF201 report prints a profile of a student's conferences including a description and comments. The user can select a student by perm ID or last, first and/or middle name. The user can also leave all options blank and print the report for all students in the school or select a grade level or range of grades to print. This report is utilized by school staff to record student conference information.



# **Report Options:**

Perm ID: Filter report output to include just the specified student attached to the permanent ID.

Gender: Filter report output to include just the selected gender group.

Last Name: Filter report output to include just the students with the specified last name.

First Name: Filter report output to include just the students with the specified first name.

Middle Name: Filter report output to include just the students with the specified middle name.

Grade: Filter report output to include just the selected grade or grade range.





# Hope High School Student Conference Profile

Year: 2010-2011 Report: CNF201

### **General Information**

Phone: 480-555-1214	Nick Name:  Home Language:  Spanish	Resolved <b>White</b>	Birth Date: <b>05/12/1</b>	993		6 Val Vista Dr AZ 85234
Abbott, Billy C.	Perm ID: 905483	Gen:		08/3	31/2010	Leave Date:

Abbott, Billy C.

### Conference Information

Conterence in	ionnation					
Description			Meeting Date	е	Referred By	Staff
Parent Mee	Parent Meeting		02/01/2008			McGrew, Tom
Referral Date	Followup Date	Notif	ication Date		1	· · · · · · · · · · · · · · · · · · ·
Comment <b>Discussed</b>	Billy's continu	ed la	ick of effo	rt te	o complete home	work assignments.
Description			Meeting Date	е	Referred By	Staff
Course Re	quests		02/11/20	800		McGrew, Tom
Referral Date	Followup Date	Notif	ication Date			,
Comment <b>Discussed</b>	student's next	yea	r requests			
Description			Meeting Date	е	Referred By	Staff
Parent Mee	Parent Meeting		03/06/2008			McGrew, Tom
Referral Date	Followup Date	Notif	ication Date			,
Comment Discussed at home.	Billy's lack of	effor	t. Parents	ar	e going to institu	te a series of rewards/punishment
Description			Meeting Date	е	Referred By	Staff
Student Me	eeting		08/26/20	009		McGrew, Tom
Referral Date	Followup Date 10/28/2010	Notif	ication Date		1	,
Comment <b>Student wa</b>	anted to get ou	t of c	lass			
Description			Meeting Date	е	Referred By	Staff
Parent Med	eting		10/28/20	010		Vesta, Cindy
Referral Date	Followup Date 11/01/2010	Notif	ication Date			, , , , , , , , , , , , , , , , , , , ,
Comment						
Met to disc	cuss current so	hedu	ıle. Decid	ed	to put Billy into d	ifferent math class.

Printed by Admin User at 04/19/2011 4:50 PM

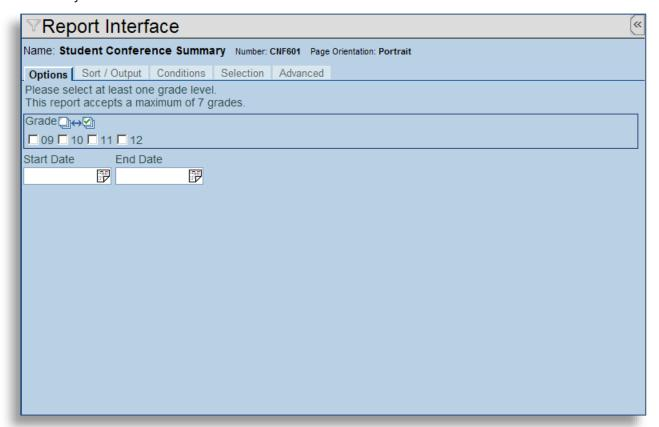
Edupoint School District



# **CNF601 – Student Conference Summary**

PAD Location: Synergy SIS>Student>Reports>Summary

The CNF601 report prints a summary of conference totals by conference code and grade for a range of dates. The user must select a grade or grades and a beginning and ending date for the report. This report is utilized by school administrative staff to monitor the use of conference codes.

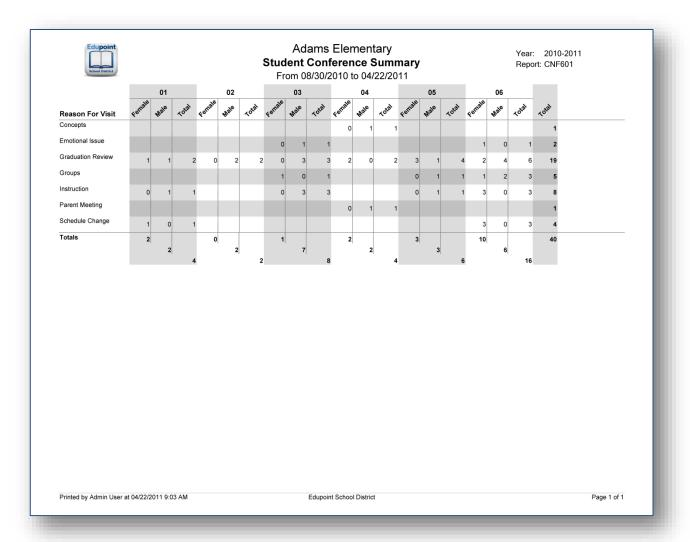


### **Report Options:**

Grade: Filter report output to include just the selected grade or grades checked.

Date Range Start/End: Includes conference codes that fall within the date range indicated.



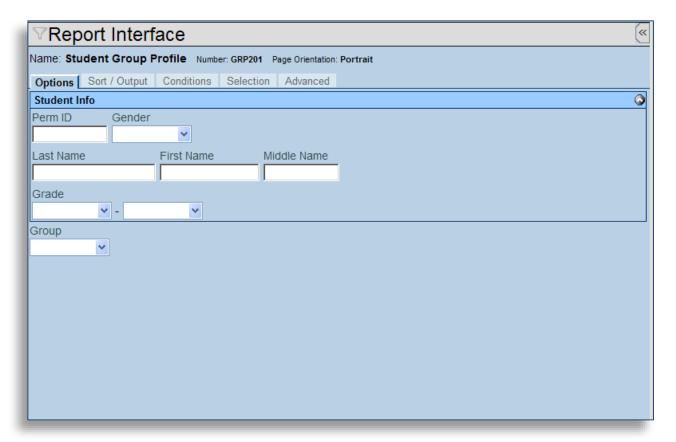




# **GRP201 – Student Group Profile**

PAD Location: Synergy SIS>Student>Reports>Individual

The GRP201 report prints individual data based on groups the student is currently or previously enrolled in.



## **Report Options:**

Perm ID: Filter report output to include just the specified student attached to the permanent ID.

Gender: Filter report output to include just the selected gender group.

Last Name: Filter report output to include just the selected student(s) by last name.

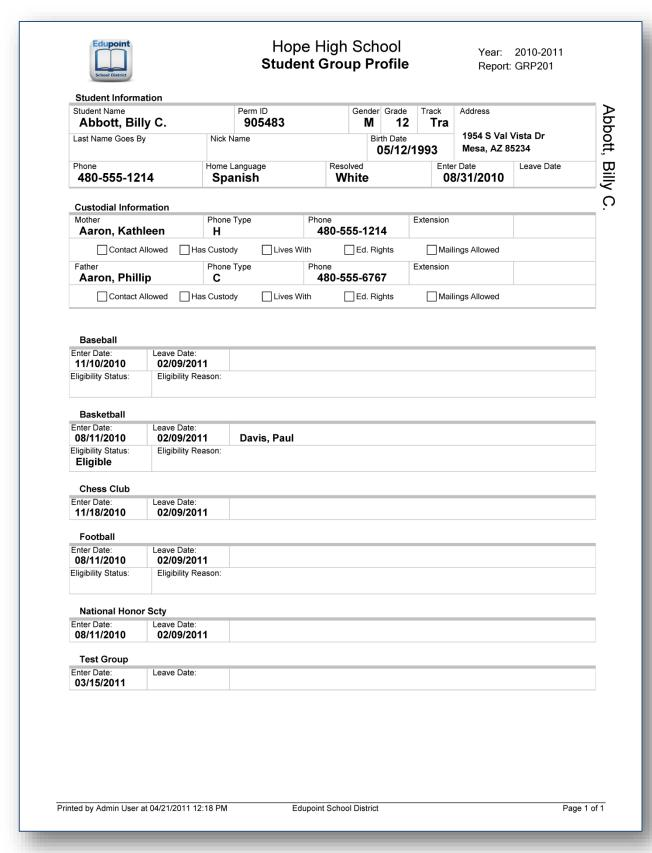
First Name: Filter report output to include just the selected student(s) by first name.

Middle Name: Filter report output to include just the selected student(s) by middle name.

Grade: Filter report output to include just the selected grade or grade range.

Group: Filter report output to include just the selected group.



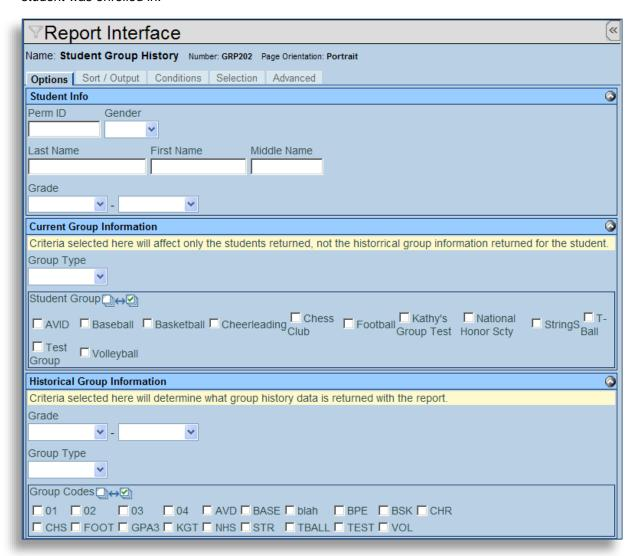




## **GRP202 – Student Group Profile**

PAD Location: Synergy SIS>Student>Reports>Individual

The GRP202 reports prints individual prints individual data based upon current and historical groups the student was enrolled in.



### **Report Options:**

Perm ID: Filter report output to include just the specified student attached to the permanent ID.

Gender: Filter report output to include just the selected gender group.

Last/First/Middle Name: Filter report output to include just the selected student(s) by name.

Grade: Filter report output to include just the selected grade or grade range.

Group Type: Filter report output to include just the selected current group type.

Student Group: Filter the current groups to be included by selection.

Grade: Filter historical groups report output to include just the selected grade or grade range.

Group Type: Filter report output to include just the selected historical group type.

Group Code: Filter the historical groups to be included by selection of the historical group code.





# Hope High School Student Group History

Year: 2010-2011 Report: GRP202

480-555-1214		anguage: <b>nish</b>	Resol <b>Tw</b>		More		Mesa,	AZ 85234
Last Name Goes By:	Nick N	lame:	Birth Date: <b>05/12/1993</b>		Address: 1954 S	S Val Vista Dr		
Student Name: Abbott, Billy C.		Perm ID: <b>905483</b>		Gend M	Grade:	Enter D 08/3	Date: 31/2010	Leave Date:
General Information								

# 2010-2011 Hope High School, Grade 12

Ent	ter Date	Leave Date	Student Group	Lettered	Eligibility Status
06/	27/2011		Kathy's Group Test		
06/	17/2011		AVID		
03/	01/2011	04/01/2011	Test Group		
11/	18/2010	02/09/2011	Chess Club		
11/	10/2010	02/09/2011	Baseball		
08/	11/2010	02/09/2011	Basketball	<b>✓</b>	Eligible
	Award D	ate Award - 0	Comment		
	07/11/20	11 Year Pin			
08/	11/2010	02/09/2011	Football		
08/	11/2010	02/09/2011	National Honor Scty		

Printed by Admin User at 06/29/2011 3:59 PM

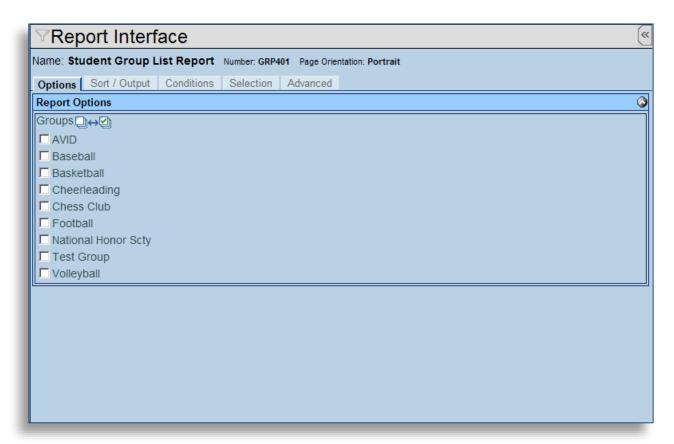
Edupoint School District



# **GRP401 – Student Group List Report**

PAD Location: Synergy SIS>Student>Reports>List

The GRP401 report prints a list of students in each group selected and includes the code and name of the group and student name, perm ID, grade, gender, phone, homeroom, enter date and leave date. The user can select the lists to print by groups. The user can select all groups to print a list of every group in the school. This report is utilized by school staff to give to leaders of the groups for meetings and group functions.



## **Report Options:**

Groups: Check boxes of groups to print.





# Hope High School Student Group List Report

Year: 2010-2011 Report: GRP401

Code: BASE		Description: Baseball						
Student Name	Perm ID	Grd	Gen	Phone	Homeroom	Enter Date	Leave Date	
Abbott, Billy C.	905483	12	М	480-555-1214	230	11/10/2010	02/09/2011	
Acevedo, Andrew	886630	11	М	480-555-2807		11/10/2010		
Ackley, Brian R.	913948	12	М	480-555-6641	104	11/10/2010		
Acosta, Eugene A.	873921	12	М	480-555-6396	208	11/10/2010		
Acosta, John A.	150265	11	М	480-555-2545		11/10/2010		
Acunia, Kenneth O.	110412	10	М	480-555-1962		11/10/2010		
Adair, Alan W.	871626	11	М	480-555-7898		11/10/2010		
Adair, Timothy S.	888621	11	М	480-555-6641		11/10/2010		
(Adams, Albert L.)	889844	11	М	480-555-1610		11/10/2010	03/11/2011	
Adams, Howard T.	873985	12	М	480-555-1964	101	11/10/2010		
Adams, Larry A.	889314	11	М	480-555-7649		11/10/2010		
Adams, Martin C.	887623	11	М	480-555-4833		11/10/2010		
Adams, Scott M.	939208	12	М	480-555-2832	231	11/10/2010		
(Adams, Sean B.)	877340	12	М	480-555-1924		11/10/2010	12/17/2010	
Adams, Stephen J.	901622	10	М	480-555-6832		11/10/2010		
Adamski, Alan M.	872035	10	М	480-555-2830		11/10/2010		
Aelvoet, Jesse J.	944233	12	М	480-555-0668		11/10/2010		
Aguado, Bobby J.	943822	10	М	480-555-6981		11/10/2010		
Aguilar, Roger F.	991071	12	М	480-555-2833		11/10/2010		
Aguilar, Stephen A.	108367	11	М	480-555-9654		11/10/2010		
Aguirre, Jason K.	952357	12	М	480-555-0464		11/10/2010		
Ahlstrom, Jack M.	888112	11	М	480-555-1898		11/10/2010		
Akagawa, Adam H.	165923	11	М	480-555-1854		11/10/2010		
Ake, Joshua J.	889794	11	М	480-555-6969		11/10/2010		
Alarcon, Frank	886651	10	М	480-555-2615	P-15	11/10/2010		
Alcazar, Eugene	141666	10	М			11/10/2010		
Alcazar, Eugene A.	141517	10	М	480-555-3236		11/10/2010		
(Alcorn, Donald A.)	929994	11	М	480-555-6890		11/10/2010		
Alder, Lawrence S.	910024	12	М	480-555-4827		11/10/2010		
Aldrich, Steve K.	873815	12	М	480-555-7733		11/10/2010		
Alexander, Fred D.	975140	12	М	480-555-4854		11/10/2010		
Alexander, George M.	975141	12	М	480-555-4854		11/10/2010		
Alexander, Joseph J.	901626	10	М	480-555-6641		11/10/2010		
(Alexander, Victor I.)	169473	11	М	480-555-8362		11/10/2010		
Allen, Aaron L. JR	992938	10	М	480-555-2985		11/10/2010		
Allen, Donald J.	883223	10	М	480-555-8964		11/10/2010		
(Allen, Douglas S.)	905926	10	М	480-555-9641		11/10/2010		
Allen, Eugene C.	887238	11	М	480-555-8985		11/10/2010		
Allen, Jeremy S.	879216	10	М	480-555-5833		11/10/2010		
Allen, Shawn C.	877993	12	М	480-555-8654		11/10/2010		
Allinder, Benjamin R.	887820	11	М	480-555-6664		11/10/2010		
Allison, Kenneth B.	992737	11	М	480-555-5325		11/10/2010		
Allred, David A.	888126	11	М	480-555-8890		11/10/2010		
(Allred, Edward L.)	904916	10	М	480-555-5835		11/10/2010		

Printed by Admin User at 04/21/2011 4:12 PM

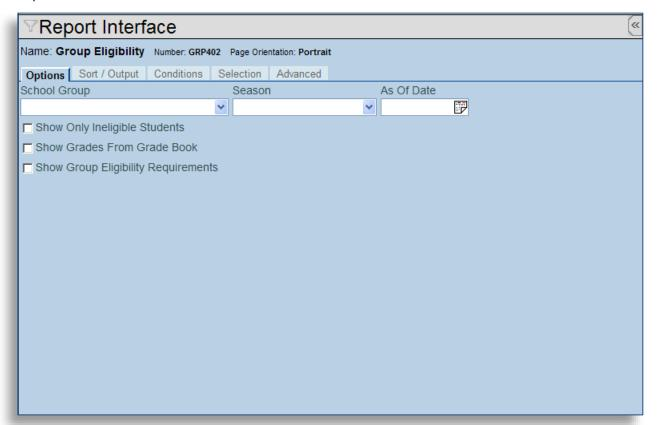
Edupoint School District



# **GRP402 – Student Group List Report**

PAD Location: Synergy SIS>Student>Reports>List

The GRP402 report prints eligibility for the group selected. Filter the report by selecting the checkbox options. Selecting Show Group Eligibility Requirements will print a group box on the report output of the eligibility requirements.



### **Report Options:**

School Group: Filter report output to display the selected group.

Season: Filter report output to display the selected season.

As Of Date: Filter report output to display data based on the date entered.

Show Only Ineligible Students: Filter report output to display only ineligible students.

Show Grades From Grade Book: Filter report output to show grades from Grade Book rather than Synergy SIS grades.

Show Group Eligibility Requirements: Prints the group eligibility requirements on the report output.





# Hope High School Group Eligibility

Year: 2010-2011 Report: GRP402

#### **Group Information**

Croup initerimation				
Code: BASE	Description: Baseball			
Staff Name:		Begin Date: <b>08/09/2010</b>	End Date:	Season:

### Acevedo, Andrew

Perm ID: <b>886630</b>	Gender:	Grade:	Birth Date: 03/03/1994	Enter Date: 11/10/2010	Leave Date:
Calculated Eligibility: Ineligible	1. Health S 2. Drug Sc	reen is	required on or	r after 8/9/2009. after 2/9/2010. red for activity pai	ticipation.

### Ackley, Brian R.

Ackiey, Brian i	٧.							
Perm ID:		Gender:	Grade:	Birth Date:	Enter Date:	Leave Date:		
913948		М	12	05/09/1993	11/10/2010			
				00/00/1000	11/10/2010			
Calculated Eligibility:	Reason:							
Ineliaible	1. He	ealth S	creen i	s required on o	r after 8/9/2009.			
<b>g</b>	9							
2. Drug Screen is required on or after 2/9/2010.								
	3. Insurance Information is required for activity participation.							
	- · · · · ·	- a. a. i o						

# Acosta, Eugene A.

Perm ID: <b>873921</b>	Gender:	Grade: 12	Birth Date: 10/05/1993	Enter Date: 11/10/2010	Leave Date:
Ineligible	2. Drug Sci	reen is	required on or	r after 8/9/2009. after 2/9/2010. red for activity par	ticipation.

# Acosta, John A.

Perm ID: <b>150265</b>	Gender:	Grade: 11	Birth Date: 10/14/1994	Enter Date: 11/10/2010	Leave Date:
Calculated Eligibility: Ineligible	2. Drug Sc	reen is	required on or	r after 8/9/2009. after 2/9/2010. red for activity par	ticipation.

# Acunia, Kenneth O.

Perm ID: 110412	Gender:	Grade: 10	Birth Date: <b>09/18/1995</b>	Enter Date: 11/10/2010	Leave Date:
Calculated Eligibility: Ineligible	2. Drug Sc	reen is	required on or	r after 8/9/2009. after 2/9/2010. red for activity par	ticipation.

Printed by Admin User at 04/21/2011 4:13 PM

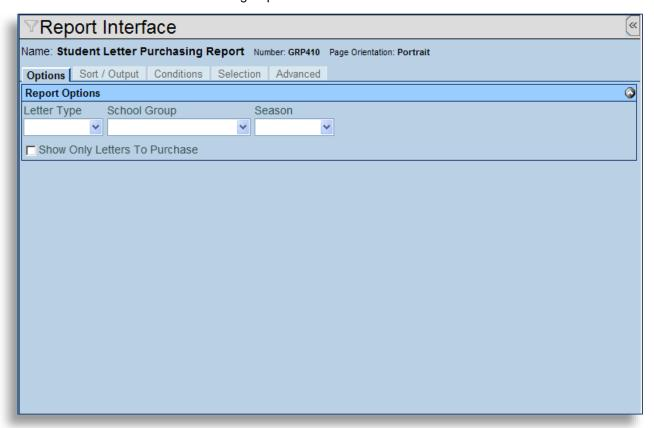
Edupoint School District



# **GRP410 – Student Letter Purchasing Report**

PAD Location: Synergy SIS>Student>Reports>List

The GRP410 report outputs a list of students who have earned a letter for group participation and for which activities the letter was earned. There is an option to only show students that need a letter. The data can be filtered based on the selected school group.



### **Report Options:**

Letter Type: Filter report output to display the selected letter type.

School Group: Filter report output to display the selected group.

Season: Filter report output to display the selected season.

Show Only Letters To Purchase: Filter report output to only display letters awaiting purchase.





# Hope High School Student Letter Purchasing Report

Year: 2010-2011 Report: GRP410

Varsity Basketball Letters

Student Name	Perm ID	Activities	Letter Purchased	Date Purchased
Abbott, Billy C. Fairclough, Janice H.	905483 996862	Basketball Basketball		

Total Varsity Basketball Letters Required: 2

Printed by Admin User at 04/21/2011 4:19 PM

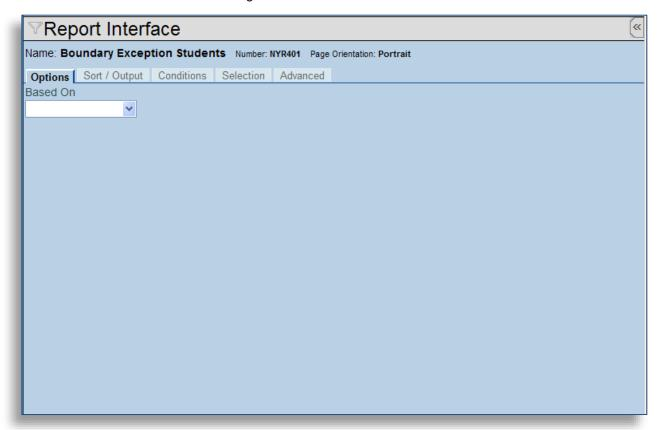
Edupoint School District



# NYR401 - Boundary Exception Students

PAD Location: Synergy SIS>Student>Reports>Summary

The NYR401 report prints a list of students who are not in the boundaries of the school they are registered at. The user must select a year for the report to be based on. This report is utilized by school administrative staff to monitor the students who are coming to their school from other areas.



# **Report Options:**

Based On: Filter report output to include the selected school year.



Year: 2010-2011 Report: NYR401



Printed by Admin User at 04/22/2011 9:04 AM

# Adams Elementary Boundary Exception Students

				Dascu	l on Current School	i Cai	
Student Name	Gender	Grade	Next Grade	Grid Code	Address	City, State Zip Code	Next School
Adams, Paul	Male	PS	PS	99999	1440 S Val Vista Dr	Mesa, AZ 85204	Adams Elementary
Aguilar, Jose	Male	04	K	M232D	604 W 8th Av #235	Tempe, AZ 85661	,
Alcala, Nicole A.	Female	PS	K	M253A	1666 S Extension #12108	Tempe, AZ 85661	
Allen, Kathy R.)	Female	04	K	M240C	1050 S Longmore #258	Mesa, AZ 85614	
Alonzo, Andrew O.	Male	K	K	M239D	1030 S Stewart #w1137	Mesa, AZ 85614	
(Alvarado, Janet)	Female	PS	K	M232A	745 W 5th Av #4	Tempe, AZ 85661	
(Alvarado, Ruby M.)	Female	04	K	99999	Cps	Mesa, AZ 85614	
Amaya, Willie L. JR	Male	03	K	99999	1734 W Drake Ci	Mesa, AZ 85614	
(Appleton, Jerry)	Male	PS	K	M239D	1033 S Longmore #3024	Mesa, AZ 85614	
Armas Del Campo, Daniel D.	Male	PS	K	M215D	1024 W Main St #67	Mesa, AZ 85612	
Armas Rueda, Walter	Male	PS	K	M232B	546 S Country Club #2079	Tempe, AZ 85661	
Armenta, Sandra	Female	PS	K	99999	1031 N Stewart #1095	Mesa, AZ 85614	
Arroyo, Frank M.	Male	K	K	M240C	1050 S Longmore #137	Mesa, AZ 85614	
(Arthur, Charles)	Male	K	K	M239D	1030 S Stewart #1149	Mesa, AZ 85614	
Avalos Vazquez, Jessica A.	Female	04	K	M240C	1050 S Longmore #239	Mesa, AZ 85614	
Azpeitia, Andrea	Female	05	K	M239C	1031 S Stewart #2018	Mesa, AZ 85614	
Azpeitia, Barbara	Female	06	K	M239C	1031 S Stewart #2018	Mesa, AZ 85614	
Azzarello, Carolyn L.	Female	06	K	99999	2118 W Dixon St	Mesa, AZ 85612	
Baez, Todd A.	Male	04		M420B	226 N Hobson #a14	Mesa, AZ 85620	
(Barrow, Michael D.)	Male	05	K	M284A	2611 N Yucca St	Phoenix, AZ 85691	
Baucom, Samuel D.	Male	02	K	99999	P O Box 41821	Phoenix, AZ 85694	
Begay, Bruce K.	Male	06	K	M239C	1031 S Stewart #2062	Mesa, AZ 85614	
Begay, Lisa M.	Female	01	K	M239C	1031 S Stewart #1085	Mesa, AZ 85614	
Begay, Nicholas N.	Male	K	K	M239C	1031 S Stewart #s1085	Mesa, AZ 85614	
Beltran, Andrea	Female	K	K	M253A	1666 S Extension #2204	Tempe, AZ 85661	
Benitez, Amy	Female	K	K	M249A	235 W Southern Av	Tempe, AZ 85661	
Benitez, Lawrence	Male	01	K	M249A	235 W Southern Av #160	Tempe, AZ 85661	
(Berrieault, Kathleen)	Female	PS	K	M254B	1857 S Ash	Mesa, AZ 85614	
(Betancourt, Michael L.)	Male	PS	K	M815A	9507 E Decatur St	Tempe, AZ 85625	
(Betancourt, Roger J.)	Male	PS	K	M815A	9507 E Decatur St	Tempe, AZ 85625	
(Blanton, Bruce R.)	Male	04	K	M260A	1820 W Lindner Av #253	Mesa, AZ 85614	
Bogan, Carlos E.	Male	03	K	M601A	5135 E Evergreen #1189	Mesa, AZ 85606	
(Bogan, Clarence)	Male	01	K	M232D	604 W 8th Av #266	Tempe, AZ 85661	
Bogan Walker, Kenneth W.	Male	01	K	M601A	5135 E Evergreen #1189	Mesa, AZ 85606	
(Bogan Walker, Steve A.)	Male	K 04	K	M232D	604 W 8th Av #266	Tempe, AZ 85661 Tempe, AZ 85661	
(Bohlman, Jonathan A.)	Male	0-7	K	M232D	747 S Extension #108	15mpe, AZ 00001	
Boyd, Kevin R. JR	Male	K	K	99999	8877 S Myrtle Av	Phoenix, AZ 85694	
Bradley, Linda R.	Female	03	K	M240C	1050 S Longmore #426	Mesa, AZ 85614	
Brown, David D.	Male	04	K	M239C	1031 S Stewart #1221	Mesa, AZ 85614	
Bryant, Jose T.	Male	K	K	M239C	1031 S Stewart #1205	Mesa, AZ 85614	
Bryant, Samuel M.	Male	01	K	M239C	1031 S Stewart #1205	Mesa, AZ 85614	
Buchanon, Angela T.	Female	04	K	M232D	604 W 8th Av #261	Tempe, AZ 85661	
Burgess, Bruce L.	Male	05	K	M214A	1433 W University #90	Mesa, AZ 85612	
(Burns, Martin S.)	Male	01	01	M243B	4037 S Lebanon Ln	Fountain Valley, AZ 85707	Adams Elementary

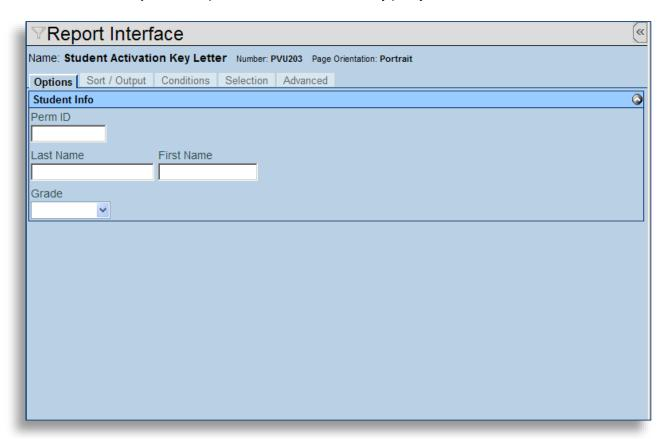
Edupoint School District



# PVU203 – Student Activation Key Letter

PAD Location: Synergy SIS>Student>Reports>Individual

The PVU203 report prints a student activation key letter for StudentVUE. Letters are designed to be sent to students when they have complied with the district's security policy.



### **Report Options:**

Perm ID: Filter report output for a specific student Perm ID.

Last Name: Filter report output to include just the student with the specified last name. This is a required field when printing one letter for a specific student.

First Name: Filter report output to include just the student with the specified first name. This is a required field when printing one letter for a specific student.

Grade: Filter report output for a specific grade level.





# Hope High School StudentVUE Activation Key

Dear Billy Abbott,

Welcome to Student experience.

We hope you will use this web access to your school records to help with your overall education in the Genesis School District.

Use the information found below to login to Student Experience for the first time and please let us know how we might make your experience better in the future by contacting your Counselor.

Sincerely,

**Edupoint School District** 

Steps to follow to create your account:

- 1. Open your browser and navigate to http://localhost/PXP/Login\_PXP.aspx
- 2. Click the link "I have an activation key and need to create my account"
- 3. Activation Step 1: Type in your first name, last name and activation key as they appear below
- 4. Activation Step 2: Choose a user ID, password and enter your primary email address

You are done and ready to use Student Experience to track your academic progress!

Activation First Name: Billy
Activation Last Name: Abbott
Activation Key: 8TU3FXZ

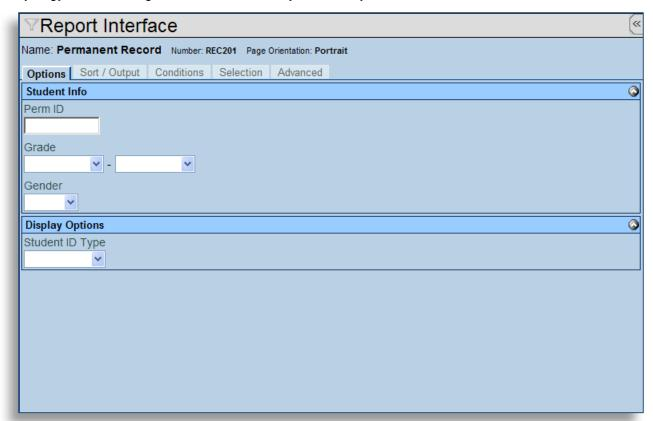
Web Address: http://localhost/PXP/Login\_PXP.aspx



### **REC201 – Permanent Record**

PAD Location: Synergy SIS>Student>Reports>Individual

The REC201 report prints a permanent record of a student's school work. The user can select a student by perm ID or groups of students by grade or gender. The user can also leave all options blank and print the report for all students in the school. This report is utilized by school staff to file the permanent record of students within the school/district. The report has two parts; the red section is populated with data from Synergy SIS and the green section is manually filled out by school office staff.



### **Report Options:**

Perm ID: Filter report output to include just the specified student attached to the permanent ID.

Grade: Filter report output to include just the selected grade or grade range.

Gender: Filter report output to include just the selected gender group.

Student ID Type: Display Student ID as Perm ID or State ID.



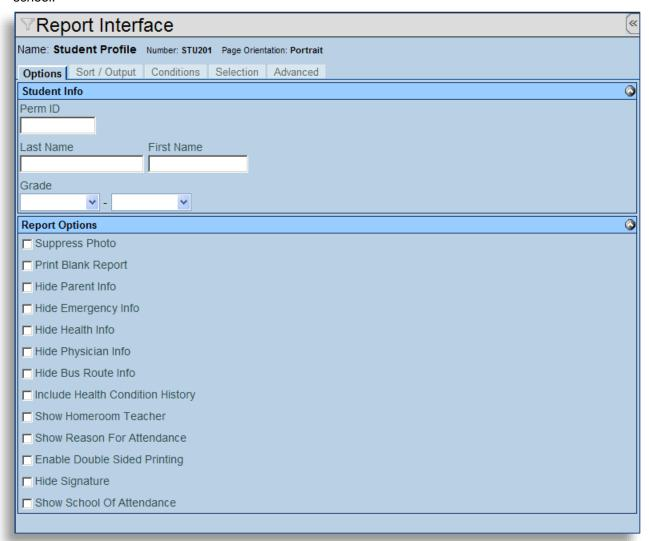
### **Edupoint School District** Year: 2010-2011 Permanent Record Report: REC201 Abbott 905483 First Name Billy Birth Place: Birth Date: 05/12/1993 Birth Verification: Birth Certificate or Affidavit Birth State: California Spanish Mesa Date Screened for Special Services: Student Language Preferred: Date Language Screened: Psychological Report Available (date): 09/26/2000 Lives With Parent Name Relation Type Lives With Parent Name Relation Type Y Aaron, Kathleen Mother Aaron, Phillip Father N Date Withdra Student Status Entered or High Schools Attended School Year Oute Date Grade 8th Grade Record Course # Teacher GRADE POSTING INSTRUCTIONS 7th Grade Record | Course# | Yearcher Grade School # Grade School # KG - GRADES NOT POSTED -ASSIGNED TO GRADES 1-3 POST AVERAGED GRADES FOR READING, COMMUNICATION, AND NATH GRADES 4-6 - POST AVERAGED GRADES FOR READING, COMMUNICATION, MATH, SCIENCE AND SOCIAL STUDIES EXPLANATION OF GRADES A - Outstanding Achievement B - High Achievement C - Satisfactory Achievement D -- Minimal Achievement F - Serious Difficulty SERVICES RECEIVED DATE ENTERED | DATE GIFTED EVALUATION SKLL PERFORMANCE DATE DATES FOLLOWING TESTS WERE ADMINISTERFO OTIS-LENNON DATE 4 - Proficient ELD COGAT 3 - Developing Proficiency SPECIAL 2 - Limited Proficiency EDUCATION SPEECH LANG 1 - Does not yet unders WISC-R R - Resource program 504 Printed by Admin User at 04/21/2011 3:59 PM Edupoint School District Page 1 of 1



### STU201 - Student Profile

PAD Location: Synergy SIS>Student>Reports>Individual

The STU201 report prints a student profile that includes custodial information, health conditions, emergency and doctor information. The user can select a student by perm ID, last name and first name or groups of students by grade. The user can also leave all options blank and print the report for all students in the school. This report is utilized by school staff to file the student information in the student's permanent file. The report is also sent home at the beginning of the school year to verify student record information contained at the school.



### **Report Options:**

Perm ID: Filter report output to include just the specified student attached to the permanent ID.

Grade: Filter report output to include just the selected grade or grade range.

Report Options: Allows the user to specify elements of the report to print or hide including suppress photo, print blank report, hide parent info, hide emergency info, hide health info, hide physician info, hide bus route info, hide signature, include health condition history, show homeroom teacher, show reason for attendance, enable double sided printing, show school of attendance.





# Hope High School Student Profile

Abbott, Billy C. -- Homeroom: 230 Teacher: Nunes, Kathy Year: 2010-2011 Report: STU201

7000	<sup>ame</sup> tt, Billy C.			90548	83		Gender <b>M</b>	Grade 12		6
State ID <b>00013</b>	341311	La	st Name Goes	Ву		Nick N	ame	-		195/
Birth Date <b>05/12</b>	/1993	Birth Place <b>Mesa</b>				Leave [	Date	Enter Date <b>08/31/2010</b>		
Home Pho 480-5	ne 55-1214		Home Langua  Spanis		White			ace/Ethnicity		
1954	ress S Val Vista	Dr			1	Mailing A <b>1954</b>	ddress S Val \	/ista D	)r	
Mesa	, AZ 85234					Mesa	a, AZ 85	5234		
Bus Route	es: AM Bus: PM Bus:		_		us to home				Day Care:	
	al Information									
Aaron, Kathleen			Employer				Lives V Has C	_	Contact Allowed  Ed. Rights	d 📝 Mailings Allowe
	Val Vista Dr AZ 85234				E-Ma	iil:				
	Phone Type: Cell	Pho <b>4</b>	ne: <b>80-555-345</b> (		Extension		Pri	mary	✓ Not Listed	Contact Phone
	Phone Type: <b>Home</b>		Phone: 480-555-1214				<b>✓</b> Pri	mary	✓ Not Listed	Contact Phone
Father <b>Aaron</b> ,	, Phillip		Employer				Lives V	_	Contact Allowed  Ed. Rights	d Mailings Allowe
Address:	Val Vista Dr AZ 85234				E-Ma	iil:				
			ne:		Extension		Pri	mary	Not Listed	Contact Phone
	Phone Type: Home	Pho 4	80-555-121	•	Extension:		Primary 1			
	Phone Type:	<b>4</b> Pho			Extension		Pri	mary	Not Listed	Contact Phone
	Phone Type: Home Phone Type:	Pho 6	ne: <b>02-333-487</b> 4	4	Extension Extension		☐ Pri		Not Listed  Not Listed	Contact Phone
Mesa,	Phone Type: Home Phone Type: Work Phone Type:	Pho 6	ne: <b>02-333-487</b> ne:	4						
Mesa,  Health C	Phone Type: Home Phone Type: Work Phone Type: Cell	Pho 6	ne: <b>02-333-487</b> ne:	4			✓ Pri		Not Listed	
Mesa,  Health C Condition  Medica	Phone Type: Home Phone Type: Work Phone Type: Cell Conditions al Alert	Pho 6	ne: <b>02-333-487</b> ne:	4			✓ Pri	mary Start Date	Not Listed	
Mesa,  Health C Condition  Medica	Phone Type: Home Phone Type: Work Phone Type: Cell Conditions	Pho 6	ne: <b>02-333-487</b> ne:	4			✓ Pri	mary Start Date	Not Listed	
Mesa,  Health C Condition  Medica  Condition	Phone Type: Home Phone Type: Work Phone Type: Cell Conditions al Alert	Pho 6	ne: <b>02-333-487</b> ne:	4			✓ Pri	mary Start Date <b>08/15/2</b>	Not Listed	
Mesa,  Health C Condition  Medica  Condition  Medica	Phone Type: Home Phone Type: Work Phone Type: Cell Conditions al Alert Domment ADHD	4: Pho: 66 Pho: 4:	ne: 02-333-4874 ne: 80-555-676	7	Extension		✓ Pri	mary Start Date <b>08/15/2</b>	Not Listed	
Mesa,  Health C Condition  Medica  Condition  Medica	Phone Type: Home Phone Type: Work Phone Type: Cell Conditions  al Alert Domment ADHD  al Alert Domment DCCASIONAL	4: Pho: 66 Pho: 4:	ne: 02-333-4874 ne: 80-555-676	7	Extension		✓ Pri	mary Start Date <b>08/15/2</b>	Not Listed	



### STU202 - Student Schedule

PAD Location: Synergy SIS>Schedule>Reports>Individual



The STU202 report prints a student schedule that can include personal information. The user can select a student by perm ID, last name and first name or groups of students by grade. The user can also leave all options blank and print the report for all students in the school. This report is utilized by school counselors and staff to hand a student their schedule of classes.

# **Report Options:**

As of Date/Term Filter Start/End: Date of report; Filter report output for a specified starting/ending term.

Perm ID: Filter report output to include just the specified student attached to the permanent ID.

Last Name/First Name: Filter report output to include just the students with the specified last/first name.

Grade: Filter report output to include just the selected grade or grade range.

Hide All Personal Information: Excludes all personal information from the report which includes address information, birth date, last name goes by, alias, phone number, home language, ethnic code, enter/leave dates and parent information.

Hide Perm ID: Excludes the permanent ID number of the student from the report.

Grouping Info: Sorting by teacher name (ascending) for the sections defined by term/period.

Teacher Info: Excludes the teachers' first name from printing on the report.

Include the following fields: Option to populate fields with comment if no data is found.





# Hope High School Student Schedule

Year: 2010-2011 Report: STU202

Student Information

Student Name <b>Zuniga, Kathlee</b>	n		Perm ID 117756	Gender <b>F</b>	Grade 11	Track	Address	
Last Name Goes By Nick Name		Nick Name			Date /16/19	94	758 N Oracle Mesa, AZ 856	
Phone <b>480-555-1964</b>	Home Langu Russia		Resolved Rac	,		-	nter Date 08/31/2010	Leave Date

Schedule Information

Per	Term	Section ID	Course	Meet Days	Teacher	Room
Fall						
1	S1	0169	SS76 - Psychology I	МT	Jackson, K.	216
2	S1	0246	MA27 - Algebra I	МT	Keyes, J.	306
3	YR	0335	FS53 - Teacher Trn Prg	МT	Patenge, S.	131
4	S1	0466	SS34 - Amer History I	МT	Ernst, G.	219
5	S1	0521	EN34 - Prin Eng II	МT	Petersen, A.	228
6	S1	0016	SC70 - Cons Chemistry	МT	Blasdell W., W.	124
Spri	ng					
1	S2	1971	HE92 - Sports Medicine	ΜT	Blackburn M., M.	ANNX
2	S2	1012	SC702 - Con Chemistry	МT	Blasdell W., W.	116
3	YR	0335	FS53 - Teacher Trn Prg	МT	Patenge, S.	131
4	S2	1476	SS35 - Amer History II	МT	Wong, L.	218
5	S2	1546	MA272 - Algebra I	МT	Keyes, J.	306
6	S2	1616	EN62 - World Lit	МT	Gordon, K.	231

### Parent Information

Parent Name	Phone	Extension	Туре
Zuniga, Annie	480-555-2890		Work
Zuniga, Victor	480-555-1964		Home

Printed by Admin User at 04/21/2011 4:00 PM

Edupoint School District

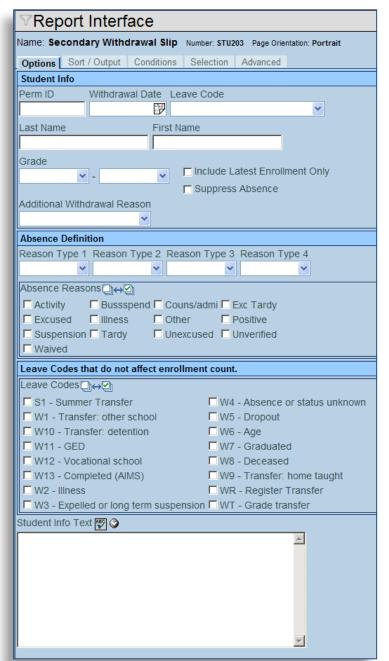
Part 1 of 1 / Page 1 of 1



# STU203 - Secondary Withdrawal Slip

PAD Location: Synergy SIS>Schedule>Reports>Individual

The STU203 report prints a withdrawal form that can includes the students' absence information, schedule, and check out information that may be collected by the school office staff. The user can select a student by perm ID, last name and first name or groups of students by grade. The user can also leave all options blank and print the report for all students in the school. This report is utilized by school staff to collect the check out information needed to release a student from a school.



### **Report Options:**

Perm ID: Filter report output to include just the specified student.

Withdrawal Date: Date student leaving the school/district.

Leave Code: Leave Code for student.

Last Name/First Name: Filter report output to include just the students with the specified last name and/or first name.

Grade: Filter report output to include just the selected grade or grade range.

Include Latest Enrollment Only: Includes only the latest enrollment data for the student.

Suppress Absence: Excludes the absence information.

Additional Withdrawal Reason: Includes additional withdrawal reason selected by the user.

Absence Definition: Select reason codes or types to filter data included in the report.

Leave Codes that do not affect enrollment count: Select leave codes.

Student Info Text: Include information that explains such things as placement, academic growth, physical handicaps, etc. Also attach any data which would be helpful for placing the child in his/her new school such as pupil evaluation forms or report cards.





# Hope High School Secondary Withdrawal Slip

123 Main St, Phoenix, AZ 85694 (District CTD #: 123456 School #: 273) Year: 2010-2011 Report: STU203

Studen	Name ott, Billy	C.		Perm ID 905483		Gend M	Grade 12	Track		Address	3	
	ame Goes By		Nick Nar	me		Age <b>17</b>	Birth Dat	te 2/1993			S Val Vist , AZ 8523	
Phone 480	-555-121	4	Home Langua  Spanish		Resolve <b>Wh</b> i			Enter D 08/3	ate 1/20	10	Leave	Date <b>21/2011</b>
Withdr	awal Reason			Leave	Code			Days Pro 129.0		Days <b>17</b> .		Student Numb 1341311
Room	Course ID	Cours	se Title	Staff I	Name			fund ount	Class Book Clear		Grade to Date of Withdray	Semester <sub>ral</sub> Grade
230	EN60	Eng (b	orit) Lit	Nunes	s, Kathy		_					
403	AR54	Beg J	ewelry	Sulliva	an, Joe		_					
P-10	EN45	Col Pr	rep Wrt	Bunge	er T., Thoma	as	_					
231	EN46	Prin E	ng III	Gordo	n, Kim		_					
230	EN60	Eng (b	orit) Lit	Nunes	s, Kathy		_					_
P-13	SS51	Am G	ovt 123	Davis,	Jeffrey		_					
131	FS77	Prin&p	orac Econ	Brand	t P., Paula		_					_
Cleara	nce Record	d		Bookstore				Nur	se			
Libraria	an			Career Cent	er			Reg	gistrar			
Activity				Sports								
Comn	nents:											
Signa	atures											
Signa	ture of Schoo	J Officia	al .	<u>Dat</u>		Darent/	Guardian	Signature	or Res	seon N	ot Obtained	Date

Printed by Admin User at 04/21/2011 4:02 PM

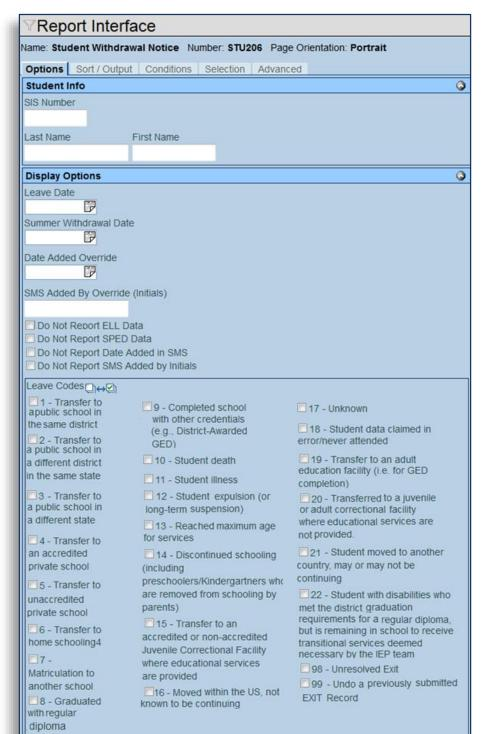
Edupoint School District



### STU206 - Student Withdrawal Notice

PAD Location: Synergy SIS>Student>Reports>Individual

The STU206 report prints the Official Notice of Pupil Withdrawal for the State of Arizona. Information includes basic demographic information, withdrawal information, as well as Special Education and ELL information.



### **Report Options:**

SIS Number: Filter report output to include just the specified student attached to the SIS ID.

Last Name: Filter report output to include just the students with the specified last name.

First Name: Filter report output to include just the students with the specified first name.

Leave Date: Date student leaving the school/district.

Summer Withdrawal Date: Last date of attendance for student leaving if in summer

Date Added Override: Date this information entered into system.

SMS Added By Override (initials): Initials of the individual updating the Student Management System (SMS)

Do Not Report ELL Data

Do Not Report SPED Data

Do Not Report Date Added in SMS (Student Management System): This will omit the Date Added Override field information.

Do Not Report SMS Added by Initials: This will omit the SMS Added By Override field information from the report.

Leave Code: Leave Code for student.



# Official Notice of Pupil Withdrawal

Arizona Public Schools



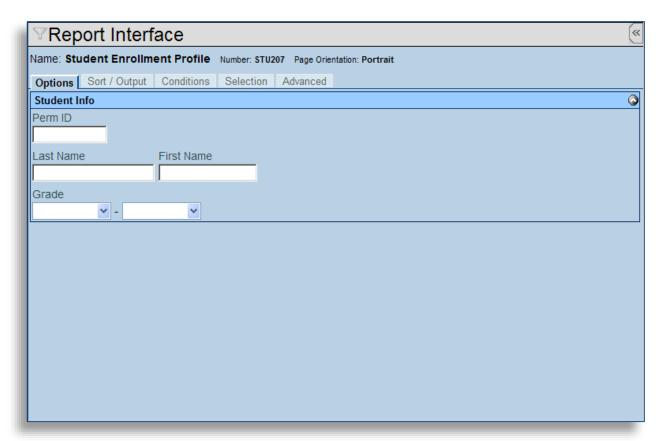
Student Information										
Student's Legal Last Name		2. Student's L	egal First Name.			3. Middle	Name		4. Sr/Jr/2nd/3rd	
Abbott		Billy				С				
5. SAIS Student ID	6. School Stude	nt ID	7. Grade Level		8. Gender				ate of Birth (mm/dd/yyyy)	
0001341311	905483		12		✓ Male	Fe			/12/1993	
10a. Primary Withdrawal Type					TUD. Additio	nal Withdrawal Reason				
Select the following that best de	·		drawing from scho	ol:	' '	Select one of the following only if applicable:				
	ed or long term so nce or status unkn	uspension			□WR1 □WR2 □WR3	School id Individua crimina	lentified a I Transfer al offense	s persi Option	eral School Improvement <sup>1</sup> istently dangerous <sup>1</sup> n (victim of a violent arent of a Child <sup>2</sup>	
						dance with Itate Board				
☐W10 ☐S10 Trans	fer to be home tau fer to detention	ught			² In accor	dance with	n A.R.S. §	\$15-10	42(H)	
	nuing studies at vo leted course requi ner transfer within	irements but d			transfers	ol does no	t have thi r school v	vith the	mation, or if a student same designation, then	
11a. Data in SMS Added by: (in A.U.					11 c. Last Day of Attenda (mm/dd/yyyy)			nce or Summer Withdrawal Date		
12. Parent/Guardian Signature						13. Da	te (mm/d	d/yyyy)	)	
							1	1		
Information is certified con	rrect according	to School	records							
14. School		15. District /	Charter# (CTD)		i. School # (S	)	17. Withd	Irawal (	Code (based on 10a.)	
Hope High School  18. School Official Signature		123450		273			19. Date (mm/dd/yyyy)			
						1 1				
Note: If parent or guardian is una	ble to sign this for	rm, the school	district should ind	icate	e the reason	the signatu	ıre was n	ot obta	inable.	
20. SPED _	_									
Check all that apply.	⊒A	<b>∑</b> HI	_	•	OMR	□P:			□SMR	
	]DD		MDSSI _	OF	11		LD		□тві	
	_ED/EDP	MIM	R 🗆	0		□s	LI		□VI	
21. ELL			verall Composite roficiency Level			ssessmen In SAIS	ıt İf	which	able, Language Program Student Participated At ur District / Charter	
Most Recent Assessment Date	(mm/dd/yyyy)		□PE		□RF	EP			□SEI	
12/06/201	10		ØE		□IFE	P			□B1	
			□В			LAR			□B2	
Total Composite Scaled Score	(3-digit number)					L			□ B3	
75			□P		□CF	EP Y1				
					□CF	EP Y2				
Check box if student was withdo Program with a Language Pro					□ Wi	classified thdrawn b	y paren	t requ		



### STU207 - Student Enrollment Profile

PAD Location: Synergy SIS>Student>Reports>Individual

The Student Enrollment Profile is a snapshot of the Enrollment History screen. The report will break by student.



# **Report Options:**

Perm ID: Filter report output for a specific Perm ID.

Last Name: Filter report output to include student(s) with the specified last name. First Name: Filter report output to include student(s) with the specified first name.

Grade: Filter report output by a grade or grade range.





# Hope High School Student Enrollment Profile

Year: 2010-2011 Report: STU207

Student Inf	ormation
-------------	----------

Student Name Abbott, Billy C.		Perm ID <b>905483</b>		Gende M	Grade		Address		
Last Name Goes By	Nick I	Name			irth Date <b>05/12/1</b> 9	993	1954 S Val Mesa, AZ 8		
Phone <b>480-555-1214</b>		_anguage <b>nish</b>		olved <b>hite</b>			er Date 8/31/2010	Leave Date	

### **Enrollment History**

Year	School	Enter Date	Enter Code	Leave Date	Leave Code	Grade	ADA/ADM
2005-2006	Eisenhower Middle School	08/08/2005	E6			170	
2006-2007	Eisenhower Middle School	08/14/2006	E1			180	
2007-2008	Hope High School	08/13/2007	E2			09	
2008-2009	Hope High School	08/11/2008	E1			10	
2009-2010	Hope High School	08/17/2009	E1			11	
2010-2011	Hope High School	08/31/2010	E1			12	

<sup>\*</sup>Leave Date is the summer withdrawal date for a 'No Show' record

Printed by Admin User at 04/21/2011 4:04 PM

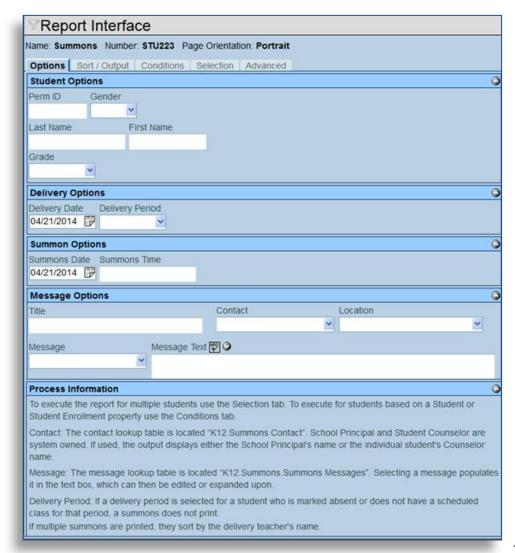
Edupoint School District



## STU223 - Summons Report

PAD Location: Synergy SIS>Student>Reports>Individual

The STU223 - Summons report enables the user to print summons slips for students based on a selected delivery date and period.



### **Report Options:**

Perm ID: Filter report output for a specific Perm ID.

Gender: Filter report output for a specific gender.

Last Name: Filter report output to include student(s) with the specified last name.

First Name: Filter report output to include student(s) with the specified first name.

Grade: Filter report output by a grade or grade range.

Delivery Date: Filter report to print for a specific date. The default is today's date.

Delivery Period: Filter report to print for a specific period. If a delivery period is selected for a student who is marked absent or does not have a scheduled class for that period, a summons does not print.

Title: Enter a name that describes this summons.

Contact: The contact lookup table is located "K12.Summons.Contact". School Principal and Student Counselor are system owned. If used, the output displays either the School Principal's name or the individual student's Counselor name.

Message: The message lookup table is located "K12.Summons.Summons Messages". Selecting a message populates it in the text box, which can then be edited or expanded upon.

Location: Enter the location of where the student is to go.

Message Text: If desired, a message may be entered that pertains to this summons.

**NOTE:** If multiple summons are printed, they sort by the delivery teacher's name.



**NOTE**: The report will print up to four summons on one page.

Please D	eliver To:		
Room:	120	Period:	7
Teacher:	Nunes, Kathy		
Student I	nformation:		
Name:	Abbott, Billy		
Gender:	Male	Grade:	12
Perm ID:	905483		
Please C	ontact:		
Contact:	Jones, Jimmy		
Location:	Guidance		
Please A	ppear:		
Date:	07/18/2013	Time:	3:00 PM
Commen	t:		
	me to the guidance o	ffice to discuss	your course

Left Class:\_\_\_\_\_ Left Office:\_

Teacher: \_

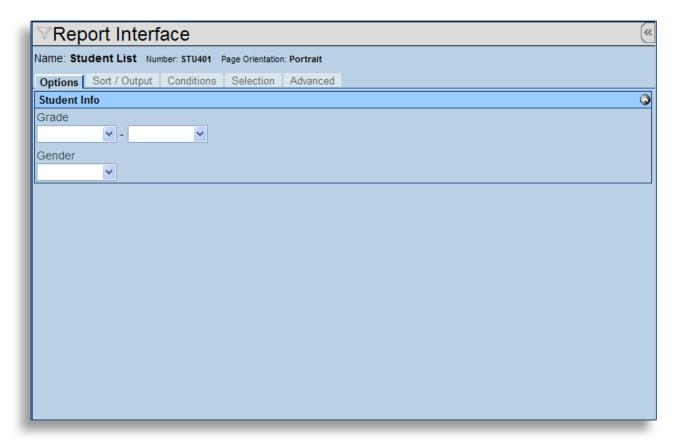
Office:



### STU401 - Student List

PAD Location: Synergy SIS>Student>Reports>List

The STU401 report prints an alphabetical student list. The user can select students to print by grade or gender. The user can also leave all options blank and print the report for all students in the school or select a grade level or range of grades to print. The report includes student name, perm ID, grade, gender and birth date. This report is utilized by school staff for a list of students in the school.



### **Report Options:**

Grade: Filter report output to include just the selected grade or grade range.

Gender: Filter report output to include just the selected gender group.





# Hope High School Student List

Year: 2010-2011 Report: STU401

Student Name	Perm ID	Grade	Gender	Birth Date	Student Name	Perm ID	Grade	Gender	Birth Date
(Abernethy, Anne E.)	902870	10	Female	11/09/1995	(Alcorn, Donald A.)	929994	11	Male	11/04/1994
Acevedo, Andrew	886630	11	Male	03/03/1994	Alder, Brenda I.	967569	10	Female	07/19/1995
(Acevedo, Ashley)	901830	10	Female	05/26/1995	Alder, Lawrence S.	910024	12	Male	07/22/1993
Ackley, Brian R.	913948	12	Male	05/09/1993	Alder, Sarah C.	968416	12	Female	09/10/1993
Acosta, Eugene A.	873921	12	Male	10/05/1993	Aldrich, Steve K.	873815	12	Male	08/18/1993
Acosta, John A.	150265	11	Male	10/14/1994	Alexander, Fred D.	975140	12	Male	05/03/1993
Acunia, Kenneth O.	110412	10	Male	09/18/1995	Alexander, George M.	975141	12	Male	10/07/1993
Adair, Alan W.	871626	11	Male	05/25/1994	Alexander, Joseph J.	901626	10	Male	03/20/1995
Adair, Diane N.	903912	10	Female	06/21/1995	(Alexander, Victor I.)	169473	11	Male	09/27/1994
Adair, Timothy S.	888621	11	Male	10/12/1994	Alger, Nicole C.	874433	12	Female	08/31/1993
(Adams, Albert L.)	889844	11	Male	07/01/1994	Alger, Phyllis A.	149884	10	Female	09/23/1995
Adams, Howard T.	873985	12	Male	09/25/1993	Allen, Aaron L. JR	992938	10	Male	06/21/1995
Adams, Larry A.	889314	11	Male	04/03/1994	Allen, Andrea	904134	10	Female	04/05/1995
Adams, Martin C.	887623	11	Male	07/18/1994	(Allen, Cheryl L.)	980882	12	Female	08/06/1993
Adams, Scott M.	939208	12	Male	07/28/1993	Allen, Cynthia	874997	12	Female	08/14/1993
(Adams, Sean B.)	877340	12	Male	05/22/1993	Allen, Diane B.	901507	10	Female	03/16/1995
Adams, Stephen J.	901622	10	Male	07/10/1995	Allen, Donald J.	883223	10	Male	05/29/1995
Adamski, Alan M.	872035	10	Male	08/05/1995	(Allen, Douglas S.)	905926	10	Male	07/27/1995
Addington, Paula M.	871686	12	Female	05/06/1993	Allen, Elizabeth	886019	11	Female	08/17/1994
Aelvoet, Jesse J.	944233	12	Male	07/13/1993	Allen, Eugene C.	887238	11	Male	01/31/1994
Aguado, Bobby J.	943822	10	Male	12/31/1994	Allen, Helen L.	874910	12	Female	01/19/1993
Aguado, Karen C.	135319	12	Female	08/29/1993	Allen, Jeremy S.	879216	10	Male	06/22/1995
Aguilar, Carolyn C.	902692	10	Female	12/19/1995	Allen, Judith D.	903040	10	Female	01/04/1995
(Aguilar, Kathleen G.)	132888	10	Female	06/06/1995	Allen, Karen	891989	11	Female	09/10/1994
Aguilar, Roger F.	991071	12	Male	02/23/1993	Allen, Karen	873986	12	Female	01/27/1993
Aguilar, Stephen A.	108367	11	Male	07/21/1994	Allen, Karen T.	871328	12	Female	07/07/1993
Aguirre, Jason K.	952357	12	Male	11/04/1993	Allen, Ruby D.	888116	11	Female	01/25/1994
Aguirre, Mary R.	952375	11	Female	07/18/1994	Allen, Sandra E.	901631	10	Female	06/18/1995
Ahlstrom, Jack M.	888112	11	Male	01/19/1994	Allen, Shawn C.	877993	12	Male	06/29/1993
Ahlstrom, Linda K.	120451	10	Female	07/26/1995	Allen, Tammy	901931	10	Female	04/17/1995
Aitchison, Alice E.	871731	12	Female	11/09/1993	Allinder, Benjamin R.	887820	11	Male	01/18/1994
Aitchison, Karen L.	902998	10	Female	01/31/1995	Allison, Kenneth B.	992737	11	Male	07/23/1994
Akagawa, Adam H.	165923	11	Male	04/09/1994	Allison, Pamela D.	992672	12	Female	06/07/1993
Ake, Joshua J.	889794	11	Male	01/11/1994	Allred, David A.	888126	11	Male	03/16/1994
Akin, Andrea E.	902875	10	Female	09/08/1995	(Allred, Edward L.)	904916	10	Male	11/13/1995
(Akpan, Tina N.)	165110	10	Female	02/25/1995	Alnas, Kelly M.	966707	11	Female	12/10/1994
Alarcon, Frank	886651	10	Male	05/02/1995	Alonso, Raymond G.	920153	11	Male	07/23/1994
Alcazar, Eugene	141666	10	Male	09/27/1995	Alpin, Steven J.	874439	12	Male	10/23/1993
Alcazar, Eugene A.	141517	10	Male	08/19/1995	Alston, Douglas G.	901639	10	Male	07/20/1995

Information contained within this report is confidential and should not be shared with anyone.

Printed by Admin User at 04/21/2011 4:20 PM

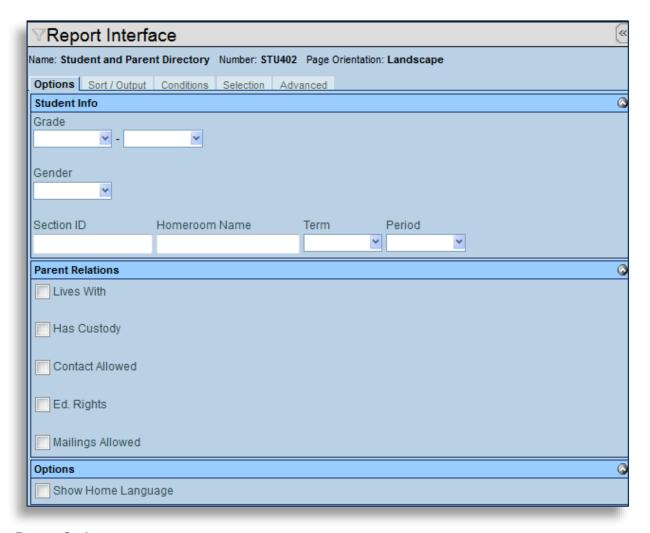
Edupoint School District



# STU402 - Student and Parent Directory

PAD Location: Synergy SIS>Student>Reports>List

The STU402 report prints a list of students for each section. The user can select students by grade, gender, section ID, homeroom name, term, period, or parent relations flag. The user can also leave all options blank and print the report for all students in the school. The report includes by section, student name, perm ID, grade, gender, birth date, phone, address, relation, parent name, type, phone and extension. This report is utilized by school staff and teachers for students and parents contact information.



### **Report Options:**

Grade: Filter report output to include just the selected grade or grade range.

Gender: Filter report output to include just the selected gender group.

Section ID: Filter report output to include just the selected section ID.

Homeroom Name: Filter report output by entering a room number to print.

Term: Filter report output by selecting a term to print.

Period: Filter report output by entering a period to print.

Parent Relations: Select parent flag to filter data included in the report. Selecting a parent flag will include all parents that are tagged with the selected parent flag.

Show Home Language: Select to display student home language.





### Hope High School Student and Parent Directory

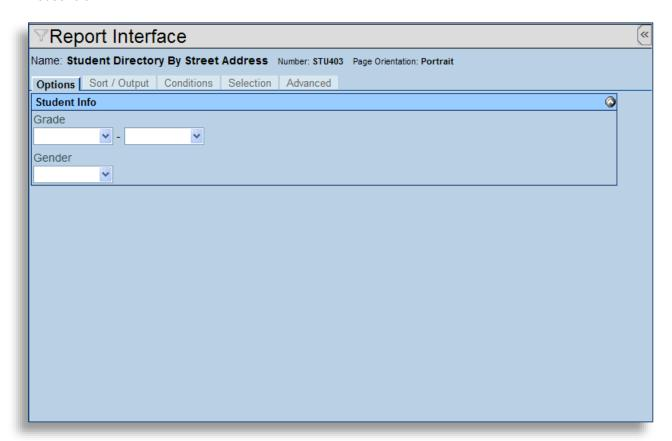
Section: 0002				Т	eacher: Ja	ckson, Kathy				Room:	120	
Student Name	Perm ID	Grd	Gen	Birth Date	Phone	Address	Relation	Parent Name	Туре	Phone	Extn	Home Language
Araujo, Daniel J.	120700	10	M	02/25/1997	48D-555-1234		Father	Araujo, Andrew	Home	480-555-1234		English
							Mother	Araujo, Elizabeth	Home	480-555-1234		
Bailey, Terry W.	901518	10	M	04/08/1997	48D-555-1234		Mother	Mullican, Virginia	Cell	480-555-1234		English
							Step-Father	Mullican, Samuel	Home	480-555-1234		
							Father	Bailey, Gerald				
Barnette, Richard N.	904593	10	M	04/09/1997	48D-555-1234		Step-Father	Barnette, Robert	Work	480-555-1234		English
							Mother	Barnette, Sarah	Home	480-555-1234		
Chavez, Wanda	909375	10	F	06/27/1997	480-555-1234		Mother	Segura, Kathryn	Home	480-555-1234		English
Childs, Lawrence C.	902878	10	М	09/23/1997	48D-555-1234		Father	Childs, Richard	Home	918-555-1234		English
							Mother	Childs, Virginia	Home	480-555-1234		
Gale, Heather S.	103202	10	F	07/16/1997	48D-555-1234		Father	Gale, Timothy	Work	480-555-1234		English
							Mother	Gale, Martha	Work	480-555-1234		
Johnson, Albert T.	887842	10	M	03/28/1997	48D-555-1234		Mother	Johnson, Anna	Home	480-555-1234		English
							Father	Johnson, Thomas	Cell	480-555-1234		
Cirby, Anthony O.	952382	10	M	08/07/1997	480-555-1234		Mother	Kirby, Irene	Work	480-555-1234		English
							Grandfather	Kirby, John	Home	480-555-1234		
eto, Charles A.	928213	10	M	09/06/1997	48D-555-1234		Father	Leto, David	Home	480-555-1234		English
							Mother	Leto, Rose	Work	480-555-1234		
Martinez, Heather M.	904932	10	F	06/09/1997	480-555-1234		Father	Martinez, Patrick	Cell	602-555-1234		English
							Mother	Martinez, Teresa	Work	480-555-1234		
Meadows, Benjamin J.	102705	10	М	10/24/1997	480-555-1234		Father	Meadows, Jose				English
-							Mother	Meadows, Carol	Work	480-555-1234		-
Miles, Michelle M.	901553	10	F	04/25/1997	480-555-1234		Mother	Moore, Laura	Home	480-555-1234		English
							Father	Miles, Mark	Home	480-555-1234		-
Patino, Amy M.	894666	10	F	04/01/1997	48D-555-1234		Father	Patino, Raymond				English
							Mother	Miles, Shirley	Home	480-555-1234		-
							Father	Miles, Sean	Home	480-555-1234		
							Mother	Loring, Cynthia				
Rhoton, Lawrence A.	869042	10	М	01/26/1997	48D-555-1234		Mother	Hathcock, Doris	Cell	480-555-1234		English
							Father	Rhoton, Russell				
Rivas, Clarence E.	157820	10	М	10/24/1997	48D-555-1234		Father	Rivas, Sean				English
							Mother	De La Cruz. Amanda	Cell	602-555-1234		



### STU403 - Student Directory By Street Address

PAD Location: Synergy SIS>Student>Reports>List

The ST403 report prints a list of students sorted by street address. The user can select students by grade or gender. The user can also leave all options blank and print the report for all streets in the school. The report includes by street name, street address, city, state, zip code, student name, perm ID, grade, gender, type, phone and extension. This report is utilized by school staff to locate different families living in the same household.



### **Report Options:**

Grade: Filter report output to include just the selected grade or grade range.

Gender: Filter report output to include just the selected gender group.





## Adams Elementary You Student Directory By Street Address R

Year: 2010-2011 Report: STU403

Stree	et Address	City	St	Zip	Student Name	Perm ID	Grd	Gen	Туре	Phone	Ext
10th											
	510 E 10th Dr	Mesa	AZ	85604	Griego, Daniel R.	979449	05	M	Home	480-555-261	0
	510 E 10th Dr	Mesa	AZ	85604	Griego, Helen G.	132513	02	F	Home	480-555-261	0
	510 E 10th Dr	Mesa	ΑZ	85604	Griego, Jane C.	148865	01	F	Home	480-555-261	0
	510 E 10th Dr	Mesa	AZ	85604	Griego, Julia C.	103185	04	F	Home	480-555-261	0
1st											
	719 W 1st Av #101	Tempe	AZ	85661	Morris, Gregory H. II	107457	02	M	Home	480-555-923	3
2nd											
	728 W 2nd St	Mesa	ΑZ	85612	Smith, Samantha A.	962062	05	F			
5th											
	608 W 5th Av #d	Tempe	AZ	85661	Renninger, Eugene T.	114875	03	M	Home	480-555-965	5
	745 W 5th Av #4	Tempe	AZ	85661	(Alvarado, Janet)	150638	PS	F	Home	480-555-396	4
6th											
	243 E 6th Av	Tempe	ΑZ	85661	Raygoza, Michelle M.	103242	04	F	Home	480-555-843	0
	1218 W 6th Av	Mesa	ΑZ	85614	Moreno, Marilyn R.	124767	05	F	Home	480-555-066	8
	1223 W 6th Av	Mesa	AZ	85614	Apodaca, Virginia K.	158581	05	F	Home	480-555-066	8
	1233 W 6th Dr	Mesa	AZ	85614	(Bahena, Dennis)	100680	04	M	Home	480-555-664	9
	1233 W 6th Dr	Mesa	AZ	85614	Bahena Ramirez, Betty	169077	K	F	Home	480-555-664	9
	1233 W 6th Dr	Mesa	AZ	85614	Sandoval, Jessica	980624	05	F	Home	480-555-664	9
	1233 W 6th Dr	Mesa	ΑZ	85614	Sandoval, Karen	964143	06	F	Home	480-555-664	9
	1233 W 6th Dr	Mesa	AZ	85614	Sandoval, Kathleen	993667	04	F	Home	480-555-664	9
	1236 W 6th Av	Mesa	AZ	85614	Sandoval, Carol D.	131034	01	F	Home	480-555-373	3
	1248 W 6th Av	Mesa	AZ	85614	Cervantes, Wanda	137385	K	F	Home	480-555-361	5
	1248 W 6th Av	Mesa	AZ	85614	Cervantes Vazque,	115224	03	M	Home	480-555-361	5
	1248 W 6th Av	Mesa	AZ	85614	Cervantes Vazque,	974797	05	M	Home	480-555-361	5
	1261 W 6th Av	Mesa	AZ	85614	Arcos, Nancy	140193	PS	F	Home	480-555-361	0
	1262 W 6th Av	Mesa	AZ	85614	Gallo Perez, Katherine	170143	PS	F	Home	480-555-883	5
	1262 W 6th Av	Mesa	AZ	85614	Gallo Perez, Laura I.	129600	02	F	Home	480-555-883	5
	1307 W 6th Av	Mesa	AZ	85614	Moreno, Chris B.	979000	04	M	Home	480-555-246	1
	1307 W 6th Av	Mesa	AZ	85614	Moreno, Gerald J.	112285	02	M	Home	480-555-246	1
	1307 W 6th Av	Mesa	ΑZ	85614	Moreno, Virginia A.	122076	01	F	Home	480-555-246	1
	1311 W 6th Dr	Mesa	AZ	85614	Thompson, Catherine	132727	01	F	Home	480-555-259	3
	1311 W 6th Dr	Mesa	AZ	85614	Thompson, Rose K.	101906	04	F	Home	480-555-196	9
	1312 W 6th Dr	Mesa	AZ	85614	Forest, Randy M.	137999	02	M	Home	480-555-425	0
	1313 W 6th Av	Mesa	AZ	85614	Hernandez, Beverly S.	110634	03	F	Home	480-555-783	4
	1314 W 6th Av	Mesa	ΑZ	85614	Fatongiatau, Chris	126116	02	М	Home	480-555-546	4
	1314 W 6th Av	Mesa	ΑZ	85614	Fatongiatau, Rose S.	151339	01	F	Home	480-555-546	4
	1317 W 6th Dr	Mesa	ΑZ	85614	Ayala, Diana	966001	06	F	Home	480-555-484	4
	1320 W 6th Av	Mesa	AZ	85614	Bernal Neri, Charles	105573	03	M	Home	480-555-484	4
	1320 W 6th Av	Mesa	ΑZ	85614	Bernal Neri, Nancy R.	108807	02	F	Home	480-555-484	4
	1320 W 6th Av	Mesa	ΑZ		Solis Neri, Tammy L.	143412	01	F	Home	480-555-484	4
	1323 W 6th Dr	Mesa	AZ		Mora, Henry A.	122075	01	M	Home	480-555-823	
	1323 W 6th Dr	Mesa	AZ		Mora, Steven	978578	05	M	Home	480-555-823	
	1332 W 6th Av	Mesa	AZ		(Bustamante, Angela	153048	PS	F	Home	480-555-083	
	1334 W 6th Dr	Mesa	AZ		Escobedo Bailon,	136163	02	M	Home	480-555-960	
	1334 W 6th Dr	Mesa			Rivas, Phillip	992303	05	M	Home	480-555-960	
	.507 11 501 51	mosa	/\_	55014	ao, r mmp	102000	00		51116	-,00 000-000	-

Printed by Admin User at 04/22/2011 8:45 AM

Edupoint School District

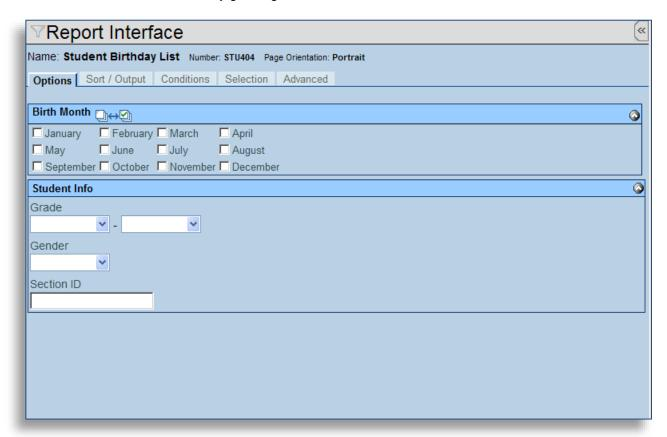
Page 1 of 26



### STU404 - Student Birthday List

PAD Location: Synergy SIS>Student>Reports>List

The STU404 report prints a list of students sorted by birth month then date. The user must select a birth month to print. The user can also select students to print by grade, gender or section if. The report includes by month then day, student name, grade, gender, age, homeroom, address, city, state, and zip code. The report is sorted by section ID then birth date, student name and gender. This report is utilized by school staff and teachers to send out birthday greetings to students at the school.



### **Report Options:**

Birth Month: Filter report output to include selected months.

Grade: Filter report output to include just the selected grade or grade range.

Gender: Filter report output to include just the selected gender group. Section ID: Filter report output to include just the selected section ID.





## Adams Elementary Student Birthday List

Birthdays in February

Year: 2010-2011 Report: STU404

L	Se	ction: 0102	leacher	Ca	rroll	, Natalie	Room: (	0002		
	Day	Student Name	Grd	Gen	Age	Homeroo	Address	City	State	Zipcode
	1	Vela, Bonnie M.	03	F	7	0002	1465 W Vine Av	Mesa	AZ	85614
	9	Antonio Gonzalez, James D.	03	М	8	0002	901 S Dobson Rd #1221	Mesa	AZ	85614

Printed by Admin User at 04/22/2011 8:46 AM

Edupoint School District

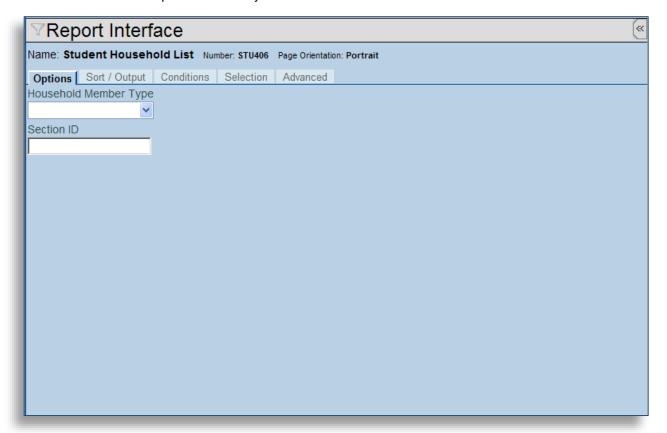
Page 14 of 388



### STU406 - Student Household List

PAD Location: Synergy SIS>Student>Reports>List

The STU406 report prints a list for "youngest or only" or "oldest or only" students by section ID. The user can select students by household member type or section ID. The list is printed by section ID and includes the student name, address, city, state, zip code, and grade of each student included in the selection criteria in a teacher's class. This report is utilized by teachers for an address list of students in their class.



### **Report Options:**

Household Member Type: Filter report output to print mailing labels by oldest or youngest.

Section ID: Filter report output to include just the selected section ID.





## Adams Elementary Student Household List

Youngest or Only Household Member

Year: 2010-2011 Report: STU406

Section: 0102	Teacher: Carroll, N	atalie	Room:	0002	
Student Name	Address	City	State	Zipcode	Grd
Alejandrez, Willie JR	1622 W 6th Dr	Mesa	AZ	85614	03
Antonio Gonzalez, James D.	901 S Dobson Rd #1221	Mesa	AZ	85614	03
Bahena, Joshua	1543 W 7th Dr	Mesa	AZ	85614	03
Baker, Carlos W.	1840 W Emelita Av #2013	Mesa	AZ	85614	03
Bradley, Linda R.	1050 S Longmore #426	Mesa	AZ	85614	03
Bustamante, Aaron	1554 W Carol Av	Mesa	AZ	85614	03
Charley, Jacqueline C.	850 S Longmore #195	Mesa	AZ	85614	03
Chavez, Carl E.	1727 W Emelita Av #1003	Mesa	AZ	85614	03
Covington, Louis L.	1433 W University #90	Mesa	AZ	85612	03
Dennis, Sandra M.	1051 S Dobson Rd #54	Mesa	AZ	85614	03
Estrella Acuna, Brian C.	1050 S Longmore #301	Mesa	AZ	85614	03
Flores Nunez, Kathy V.	1840 W Emelita Av #2104	Mesa	AZ	85614	03
Jackson, Dorothy P.	1030 S Stewart #1013	Mesa	AZ	85614	03
Johnson, Alan M.	1334 W 7th Dr	Mesa	AZ	85614	03
Jolley, Wayne S.	118 N Extension #258	Mesa	AZ	85612	03
Lowe, Ralph T.	843 S Longmore #2041	Mesa	AZ	85614	03
Mancera Herrera, Kathryn	1621 W Crescent Av	Mesa	AZ	85614	03
Martinez, Henry E.	948 N Revere	Mesa	AZ	85612	03
Valle, Jane L.	825 S Dobson Rd #131	Mesa	AZ	85614	03
Vanetten, Shirley N.	1730 W Emelita Av #1096	Mesa	AZ	85614	03
Vega Gonzalez, Justin D.	455 S Stewart	Mesa	AZ	85614	03
Vela, Bonnie M.	1465 W Vine Av	Mesa	AZ	85614	03
Villanueva, Evelyn A.	118 N Extension #142	Mesa	AZ	85612	03
Walker, Jean C.	2401 E La Jolla Dr	Fountain Valley	AZ	85707	03
Werito, Gerald L.	850 S Longmore #129	Mesa	AZ	85614	03

Section Total: 2

\_-

Printed by Admin User at 04/22/2011 8:48 AM

Edupoint School District

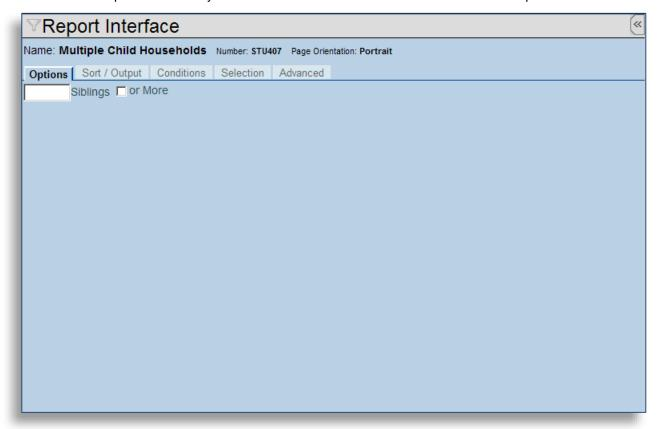
Page 5 of 46



### STU407 - Multiple Child Households

PAD Location: Synergy SIS>Student>Reports>List

The STU407 report prints a list of siblings or children that live at the same address by address. The user can select # of siblings to look for at an address. The list is printed by address and includes the address, city, state, zip code, phone, student name, grade, teacher and room of each student included in the selection criteria. This report is utilized by school office staff to know what students live in multiple child households.



### **Report Options:**

Siblings: Filter report output to print number of siblings specified.

or More: Filter report output by checking the box to print more than the number of siblings specified.





## Adams Elementary Multiple Child Households With 2 Siblings

ementary Year: 2010-2011

Households Report: STU407

Address		Phone	Student Name	Grd	Teacher	Room
1030 S Stewart #1013	Mesa, AZ 85614	480-555-1827	Jackson, Dorothy N. Jackson, Dorothy P.	04 03	Cordova, Angie Carroll, Natalie	0038 0002
1031 S Stewart #1091	Mesa, AZ 85614	480-555-9748	Ludwig, Jack K. Ludwig, Jean O.	05 04	Garski, Melissa Staff, Staff	0047 0036
1031 S Stewart #1113	Mesa, AZ 85614	480-555-1593	Colin, Adam E. Colin, Debra E.	04 03		
1031 S Stewart #1205	Mesa, AZ 85614	623-555-3204	Bryant, Jose T. Bryant, Samuel M.	K 01	Berriz, Cynthia Medina, Sonya	045A 0033
1031 S Stewart #2018	Mesa, AZ 85614	480-555-1844	Azpeitia, Andrea Azpeitia, Barbara	05 06	Swain, Cathi Olberding, Lori	0035 0015
1031 S Stewart #s2206	Mesa, AZ 85614	480-555-0890	Nance, Marilyn N. Nance, Rose J.	06 04	Chavez, Gloria Grayson, Nicolas	0014 0042
1033 S Longmore #1117	Mesa, AZ 85614	480-555-0962	Fierro Mendez, Beverly L. Fierro Mendez, Rebecca J.	01 02		
1033 S Longmore #3056	Mesa, AZ 85614	480-555-4329	Daniels Viley, John J. Godfrey, Andrea N.	04 02	Grayson, Nicolas Medina, Sonya	0042 0033
1050 S Longmore #253	Mesa, AZ 85614	480-555-4461	Donald, Edward B. Donald, Jacqueline	PS 05	Staff, Staff Swain, Cathi	0050 0035
1050 S Longmore #255	Mesa, AZ 85614	602-555-7680	Gastelum, Andrew Gonzalez Avila, Irene V.	04 K	Cordova, Angie Staff, Staff	0038 020A
1050 S Longmore #308	Mesa, AZ 85614	480-555-4827	Wilder, Anne M. Wilder, Bruce M.	02 PS	Staff, Staff Wrenn, Amber	0032 900
1050 S Longmore #381	Mesa, AZ 85614	480-555-5610	Galindo, Lisa G. Galindo, Louis L.	02 06	Carrera-Wilbu, Monica Rosenbaum, Sandy	0025 0005
1050 S Longmore #425	Mesa, AZ 85614	480-555-9615	Mendez Garcia, Gloria F. Pisano Mendez, Jason A.	04 05	Staff, Staff Hanna, Tom	0036 0037

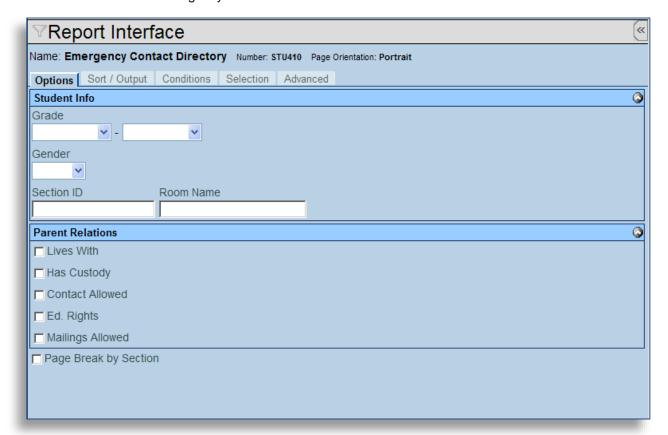
Printed by Admin User at 04/22/2011 8:49 AM Edupoint School District Page 1 of 12



### STU410 - Emergency Contact Directory

PAD Location: Synergy SIS>Student>Reports>List

The STU410 report prints a list of students for each section. The user can select students by Grade, Gender, Section ID, Room Name, or Parent Relations flag. The user can also leave all options blank and print the report for all students in the school. The report includes by section, student name, perm ID, grade, gender, birth date, phone, address, relation, parent information, emergency contact information, phone type, phone and extension. This report is utilized by school staff and teachers for students and parents contact information in case of emergency.



### **Report Options:**

Grade: Filter report output to include just the selected grade.

Gender: Filter report output to include just the selected gender group.

Section ID: Filter report output by entering a section ID to print.

Room Name: Filter report output by entering a room number to print.

Parent Relations: Select parent flag to filter data included in the report. Selecting a parent flag will include all parents that are tagged with the selected parent flag.

Page Break by Section: Checkbox to include a page break by each section.





## Adams Elementary Emergency Contact Directory

Year: 2010-2011 Report: STU410

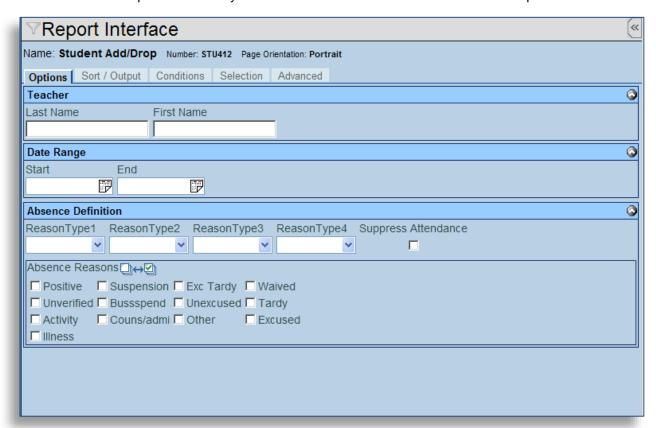
Section: N/A				Te	acher: N/A				Room:	N/A	
Student Name	Perm ID	Grd	Gen	Birth Date	Phone	Address	Relation	Name	Phone Type	Phone	Ext
Aaron, Theresa	126855	01	F	02/12/2004	480-555-1214	1954 S Val Vista Dr	Parent Information	on			
						Mesa, AZ 85234	Father	Aaron, Phillip	Cell	480-555-6767	
							Mother	Aaron, Kathleen	Home	480-555-1214	
							Emergency Con	tacts			
(Acosta, Teresa B.)	144281	02	F	10/22/2003	602-555-3318	850 S Longmore #255	Parent Information	on			
						Mesa, AZ 85614	Father	Acosta, Victor	Home	602-555-3318	
							Mother	Ponce, Michelle	Home	602-555-3318	
							Emergency Con	tacts			
							Aunt	Julio Ortega	Home	480-797-8332	
(Acosta Mendivil, Lisa)	129443	02	F	05/21/2003		449 S Stewart	Parent Information	on			
						Mesa, AZ 85614	Father	Acosta Herrera, Kenneth	Work	480-555-5649	
							Mother	Mendivil Beltran, Susan			
							Emergency Con	tacts			
								Ahmed Herrera, Francisc	Home	480-574-7964	
								Jeremiah Herrera, Magda	Home	480-282-2649	
(Adame, Lori R.)	147525	01	F	12/12/2004	602-555-4738	1840 W Emelita Av #2077	Parent Information	on			
						Mesa, AZ 85614	Father	Adame Iii, Carlos	Cell	602-555-4738	
							Mother	Adame, Wanda	Work	602-555-3738	
							Emergency Con	tacts			
							Grandparents	Rae And Oscar Adame	Home	480-698-5759	
(Adams, Aaron E.)	154705	PS	М	05/03/2006	480-555-3217	1666 S Extension #2105	Parent Information	on			
						Tempe, AZ 85661	Mother in Hom	Adams, Paula	Home	480-555-3217	
							Emergency Con	tacts			
(Adams, Bruce)	142724	К	М	11/04/2005	480-555-0818	718 S Alma School #217	Parent Information	on			
						Tempe, AZ 85661	Mother in Hom	Slan, Lisa	Home	480-555-0818	
							Emergency Con	tacts			
Printed by Admin User a	t 04/22/2011 8	3:56 AM				Edupoint School District				Page	1 of



### STU412 - Student Add/Drop List

PAD Location: Synergy SIS>Student>Reports>List

The STU412 report prints a list of students that have added or dropped from classes. The user can select specific absence reasons (by type or reason code) to be included on the report. ATP412 groups by teacher and section. This report is utilized by teachers to confirm students' class adds and drops.



### **Report Options:**

Last Name: Filter report output to include just the selected teacher(s) by last name.

First Name: Filter report output to include just the selected teacher(s) by first name.

Date Range Start/End: Filter report output to include enters and leaves that fall within the date range indicated.

Absence Definition: Select reason codes to filter data included in the report. Selecting a type will include all reasons that match the selected type.

Suppress Attendance: Selecting this checkbox suppresses attendance data from report output.





## Adams Elementary Student Add/Drop

Year: 2010-2011 Report: STU412

Teacher Name: Berriz, Cynthia

### Add / Drop from 08/30/2010 to 04/22/2011

Prd	Section	Term	Course	Student	Perm ID	Gen	Grd	Date	Action
1	0451	YR	Kind Am	(Franklin, Samuel)	165082	М	K	08/31/2010	Add
				Ahumada, Gary	120684	М	02	08/31/2010	Add
				Alvarez Saucedo, Carlos	162994	М	K	08/31/2010	Add
				Bryant, Jose T.	163681	М	K	08/31/2010	Add
				Cabrera Ramos, Marilyn K.	163683	F	K	08/31/2010	Add
				Cardenas Lopez, David O.	163690	М	K	08/31/2010	Add
				Castillo, Aaron G.	163693	М	K	08/31/2010	Add
				Cortez Romero, Sara A.	154689	F	K	08/31/2010	Add
				Galindo, Marilyn Y.	163711	F	K	08/31/2010	Add
				Galindo, Raymond D.	163713	М	K	08/31/2010	Add
				Guillen, Teresa	154694	F	K	08/31/2010	Add
				Gutierrez Ortega, Rebecca L.	132514	F	02	08/31/2010	Add
				Gutierrez, Katherine	129616	F	02	08/31/2010	Add
				Hairston, Paula L.	129622	F	02	08/31/2010	Add
				Helton, Alan R.	129628	М	02	08/31/2010	Add
				Hernandez Maldon, Anthony D.	129689	М	02	08/31/2010	Add
				Hernandez, Katherine	129638	F	02	08/31/2010	Add
				Holguin, Samuel G.	124717	М	02	08/31/2010	Add
				Horn, Dorothy A.	155464	F	02	08/31/2010	Add
				Ibarra, Evelyn	114990	F	02	08/31/2010	Add
				(Arthur, Charles)	154707	М	K	09/01/2010	Add
				(Arthur, Charles)	154707	М	K	09/07/2010	Withdrawn
				Freeman, James L. JR	170084	М	K	09/16/2010	Add
				Gallagher, Terry M.	170075	М	K	09/16/2010	Add
				(Franklin, Samuel)	165082	М	K	10/19/2010	Withdrawn
				Ahumada, Gary	120684	М	02	02/07/2011	Drop

Printed by Admin User at 04/22/2011 8:59 AM

Edupoint School District

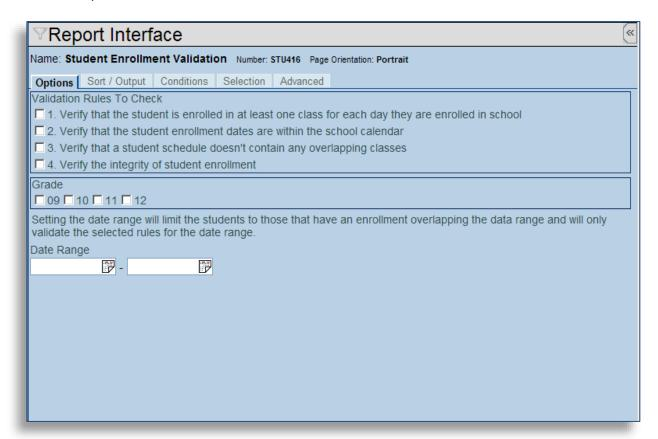
Page 1 of 1



### STU416 - Student Enrollment Validation

PAD Location: Synergy SIS>Student>Reports>List

The STU416 Student Enrollment Validation report prints a list of students that have various types of enrollment problems.



### **Report Options:**

Validation Rules to Check: Filter the report output by one or more of the rules listed:

- 1. Verify that the student is enrolled in at least one class for each day they are enrolled.
- 2. Verify that the student enrollment dates are within the school calendar.
- 3. Verify that the student schedule doesn't contain any overlapping classes.

Grade: Filter the report output by the selected grade level(s).

Date Range: Filter the report output to a specific date or date range.





### Adams Elementary Student Enrollment Validation

Year: 2010-2011 Report: STU416

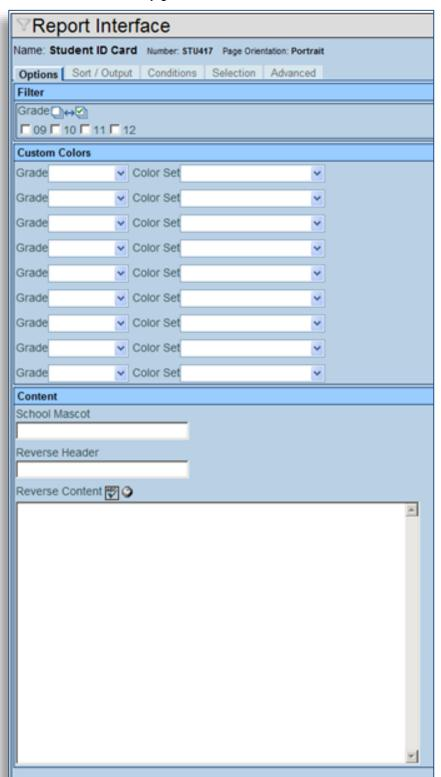
Date	Error Type	Error Message		
Meza, Juan A.	150581	М	PS	
08/31/2010-03/25/2011	No Class Enrollment	Enrolled in school; no	class enrollment	
Montgomery, Larry K.	150593	M	PS	
08/31/2010-03/25/2011	No Class Enrollment	Enrolled in school; no	class enrollment	
Morales, Alice J.	153078	F	PS	
08/31/2010-03/25/2011	No Class Enrollment	Enrolled in school; no	class enrollment	
Morales Garcia, Cheryl C.	150596	F	PS	
08/31/2010-03/25/2011	No Class Enrollment	Enrolled in school; no	class enrollment	
Morales MacEdo, Martha Y.	153132	F	PS	
08/31/2010-03/25/2011	No Class Enrollment	Enrolled in school; no	class enrollment	
Oliveros Saldana, Diane D.	150633	F	PS	
08/31/2010-03/25/2011	No Class Enrollment	Enrolled in school; no	class enrollment	
Perez, Robert A.	153076	M	PS	
08/31/2010-03/25/2011	No Class Enrollment	Enrolled in school; no	class enrollment	
Ramirez, Amy	154699	F	PS	
08/31/2010-03/25/2011	No Class Enrollment	Enrolled in school; no	class enrollment	
Ray, Carolyn	157186	F	PS	
08/31/2010-03/25/2011	No Class Enrollment	Enrolled in school: no	class enrollment	
Rojas, Lisa	154702	F	PS	
08/31/2010-03/25/2011	No Class Enrollment	Enrolled in school: no	class enrollment	
Staton, Elizabeth	155641	F	PS	
08/31/2010-03/25/2011	No Class Enrollment	•	. •	
Fowner, Roy	154280	M	PS	
08/31/2010-03/25/2011	No Class Enrollment			
Valle, Jane L.	152380	F	03	
11/01/2010-05/27/2011		•	102 overlaps with section 9002	
Vanetten, Shirley N.	129844	F	03	
11/01/2010-05/27/2011			102 overlaps with section 9002	
/asquez, Julia M.	151778	F	PS	
08/31/2010-03/25/2011	No Class Enrollment			
Vega Gonzalez, Justin D.	143418	M	03	
11/01/2010-05/27/2011			102 overlaps with section 9002	
	126823	F	03	
Vela, Bonnie M.				
11/01/2010-05/27/2011	Schedule Overlap 1 149861	Period 2 for section U	102 overlaps with section 9002 03	
Villanueva, Evelyn A.				
11/01/2010-05/27/2011	•		102 overlaps with section 9002	
Vista, Avalon	997009	F	Κ	
03/31/2011	No Class Enrollment	•		
/u, Justin	150572	M	PS	
08/31/2010-03/25/2011	No Class Enrollment			
Nalker, Jean C.	150747	F	03	
11/01/2010-05/27/2011	•		102 overlaps with section 9002	
Nerito, Gerald L.	145377	M	03	
11/01/2010-05/27/2011			102 overlaps with section 9002	
Nilder, Bruce M.	150586	M	PS	
08/31/2010-03/25/2011	No Class Enrollment	Enrolled in school; no		
Nilliams, Eugene	139100	M	03	
11/01/2010-05/27/2011	Schedule Overlap	Period 2 for section 0	102 overlaps with section 9002	
Nilliams, Gerald	140197	M	PS	
08/31/2010-03/25/2011	No Class Enrollment	Enrolled in school; no	class enrollment	



### STU417 - Student ID Card

PAD Location: Synergy SIS>Student>Reports>List

The STU417 Student ID Card report prints Student ID cards for students of selected grades. Color sets for ID cards can be selected by grade level and content can be added to the reverse of the card.



### **Report Options:**

Grade: Filter the report output to display only student for the selected grade(s).

Custom Colors – Grade: Select the grade for which to assign a custom color set.


Custom Colors – Color Set: Select the color set to be assigned to the selected grade.

School Mascot: Enter the name of the school mascot to display on the ID card.

Reverse Header: Enter the text to appear as the header on the reverse side of the ID card.

Reverse Content: Enter the text to appear below the header on the reverse side of the ID card.



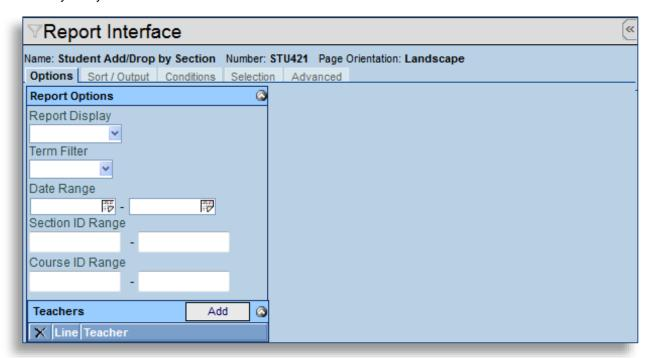




### STU421 - Student Add/Drop by Section

PAD Location: Synergy SIS>Student>Reports>List

The STU421 report generates individual reports for each section, listing all students that added or dropped the section. This report includes the student's name, SIS number, grade, gender, ethnicity, ELL/ELP level (if any), Special Ed primary disability (if any), the date they added the section, the date they dropped the section, and the days they attended the section.



### **Report Options:**

Report Display: Displays if the student was added, dropped or both from a section. (Required)

Term Filter: Filters report by scheduling term. If left blank, all terms are included within the specified date range.

Date Range: Displays results within a specified range, only. If left blank, the report defaults to the school year.

Section ID Range: Displays results for the specific section or range of sections, only. If left blank, all courses are included within the specified date range.

Course ID Range: Displays results for the specific course or range of courses, only. If left blank, all courses are included within the specified date range.

Teachers: Displays results for the selected teachers. If left blank, all teachers are included within the specified date range.

**NOTE:** The report displays the ELL/ELP level <u>only</u> if the report **Date Range** coincides with the ELL History Activity Date (Last Activity). The system pulls the ELL/ELP level from the ELP Level field on the ELL History tab of the English Language Learner screen.

The report displays the Section Add/Drop Dates <u>only</u> if the report **Date Range** coincides with the add or drop dates for the section.



# Hope High School Student Add/Drop by Section As of: 8/24/2012 - 8/24/2013 : Add and Drop

Year: 2012-2013 Report: STU421

Section 0001	Term S2	Period 4	Course ID SC422		Course Life Science		Teacher Bellus G.,	Genice		
Student Name		SIS Numbe	r Grade	Gender	Ethnicity	ELL/ELP Level	Special Ed Primary Disability	Add Date	Drop Date	Days Attended
Blair, Alan B.		906796	10	M	White			12/31/2012	06/17/2013	11
Borjas, Adam		903804	10	M	Hispanic			12/31/2012	06/17/2013	113
Clark, Elizabeth L.		906207	10	F	White			12/31/2012	06/17/2013	114
Cortez, Diana		169228	10	F	Hispanic			12/31/2012	06/17/2013	113
Cross, Edward J.		937016	11	M	White			12/31/2012	06/17/2013	114
Davis, Jack L.		898866	10	M	White			12/31/2012	06/17/2013	114
Enos, James W. II		980725	10	M	American Indian			12/31/2012	06/17/2013	114
Figueroa, Richard D.		887951	10	M	White			12/31/2012	06/17/2013	114
Gomez, Howard		153119	10	M	Hispanic			12/31/2012	06/17/2013	114
Guereca, Doris		158788	11	F	Hispanic			12/31/2012	06/17/2013	114
Howell, Ruth M.		879162	12	F	Black or African American			12/31/2012	08/17/2013	11:
lbarra, Maria G.		112226	10	F	Hispanic			12/31/2012	06/17/2013	11
Lagunas Moreno, Bran	don Y.	987700	10	M	Hispanic			12/31/2012	06/17/2013	11
Lopez, Jonathan P.		886761	10	M	Hispanic			12/31/2012	06/17/2013	115
Louden, Karen M.		901958	10	F	White			12/31/2012	06/17/2013	11
Markham, Frank A.		888043	10	M	White			12/31/2012	06/17/2013	11
Markovic, Shawn J.		886320	10	M	White			12/31/2012	06/17/2013	115
Medel, Linda Y.		153353	10	F	Hispanic			12/31/2012	06/17/2013	11
Mirza, Tammy A.		888811	12	F	White			12/31/2012	06/17/2013	11
Montano, Ryan J.		156558	10	M	White			12/31/2012	06/17/2013	11
Roberts, Fred H.		867185	10	M	White			12/31/2012	06/17/2013	11
Romero, Wanda		124885	10	F	Hispanic			12/31/2012	06/17/2013	11
Short, Jane T.		923857	10	F	American Indian			12/31/2012	06/17/2013	115
Taylor, Donna A.		893186	10	F	White			12/31/2012	06/17/2013	11
Valle, Frank		137184	10	M	Hispanic			12/31/2012	06/17/2013	11

Student Total 25

Printed by Admin User at 05/07/2013 10:21 AM

Edupoint School District

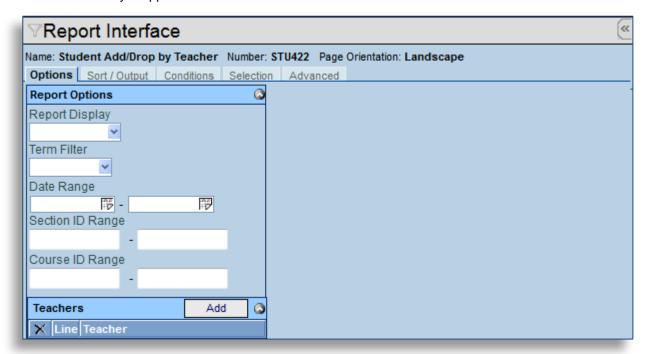
Page 1 of 1012



### STU422 - Student Add/Drop by Teacher

PAD Location: Synergy SIS>Student>Reports> List

The STU422 report generates individual reports for each teacher, listing all students that added or dropped their classes. This report includes the class period, section, term, course, student's name, SIS number, grade, gender, ethnicity, ELL/ELP level (if any), Special Ed primary disability (if any), the date they added the section, and the date they dropped the section.



### **Report Options:**

Report Display: Displays if the student was added, dropped or both from a section. (Required)

Term Filter: Filters report by scheduling term. If left blank, all terms are included within the specified date range.

Date Range: Displays results within a specified range, only. If left blank, the report defaults to the school vear.

Section ID Range: Displays results for the specific section or range of sections, only. If left blank, all courses are included within the specified date range.

Course ID Range: Displays results for the specific course or range of courses, only. If left blank, all courses are included within the specified date range.

Teachers: Displays results for the selected teachers. If left blank, all teachers are included within the specified date range.

**NOTE**: The report displays the ELL/ELP level only if the report date range coincides with the ELL History Activity Date (Last Activity). The system pulls the **ELL/ELP** level from the **ELP Level** field on the **ELL History** tab of the **English Language Learner** screen.

The report displays the Section Add/Drop Dates only if the report date range coincides with the add or drop dates for the section.





### Hope High School Student Add/Drop by Teacher

As of: 8/24/2012 - 8/24/2013 : Add and Drop

Year: 2012-2013 Report: STU422

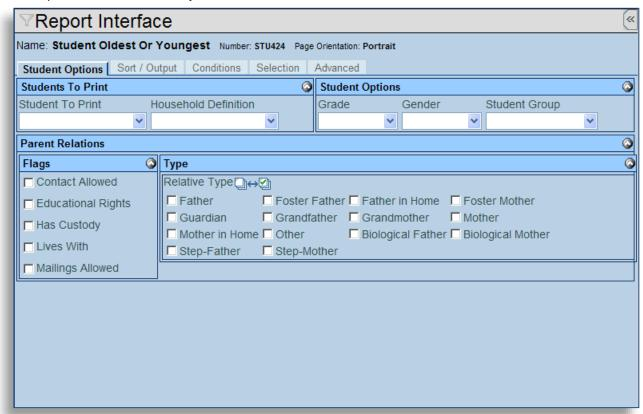
)rd	Section	Term	Course	Student Name	SIS Number	Grd	Con	Ethnicity	ELL/ELP Level	Special Ed Primary Disability	Add Date	Drop D
	0140	YR	Algebra II	Abel Jones Holbrook, Albert	132683	12	M	White	Early Advanced	Filliary Disability	09/03/2012	
	2140	V/D		Joseph R.	220044				-		52/00/0040	
	0140	YR	Algebra II	Adams, Larry A.	889314	11	M	White			08/28/2012	
	0140	YR	Algebra II	Bingham, Janice	125138	11	F	White			08/28/2012	
	0140	YR	Algebra II	Bowser, Kathryn J.	920454	10	F	White			08/28/2012	
	0140	YR	Algebra II	Cabrera, Daniel C.	115459	10	M	Hispanic			08/28/2012	
	0140	YR	Algebra II	Clark, Martha K.	101651	11	F	White			08/28/2012	
	0140	YR	Algebra II	Damiani, Juan T.	886827	11	M	White			08/28/2012	12/14/2
	0140	YR	Algebra II	Gardner, Adam L.	903175	10	M	White			08/28/2012	12/14/2
	0140	YR	Algebra II	Grimm, Timothy D.	892592	11	M	White			08/28/2012	12/14/2
	0140	YR	Algebra II	Hamblin, Christina L.	888178	11	F	White			08/28/2012	12/14/2
	0140	YR	Algebra II	Ingham, Stephanie B.	886414	11	F	White			08/28/2012	12/14/2
	0140	YR	Algebra II	Jennings, Jacqueline E.	123020	10	F	White			08/28/2012	12/14/2
	0140	YR	Algebra II	John, Mildred E.	995845	11	F	White			08/28/2012	12/14/2
	0140	YR	Algebra II	Johnson, Bobby E.	163912	11	M	White			08/28/2012	12/14/2
	0140	YR	Algebra II	Johnston, Joan J.	171732	10	F	American Indian			11/05/2012	12/14/2
	0140	YR	Algebra II	Lee, Jenny	18	09	F	Asian - Chinese			01/18/2013	06/17/2
	0140	YR	Algebra II	McPeck, Joshua A.	901999	10	M	White			08/28/2012	12/14/
	0140	YR	Algebra II	Miilu, Kelly A.	966444	11	F	White			08/28/2012	12/14/
	0140	YR	Algebra II	Miller, Steve R.	888061	11	M	White			08/28/2012	12/14/
	0140	YR	Algebra II	Mortensen, Matthew K.	901880	10	M	White			08/28/2012	12/14/
	0140	YR	Algebra II	Nielsen, Robert J. JR	981787	10	M	White			08/28/2012	12/14/
	0140	YR	Algebra II	Palmer, Shawn R.	888146	11	M	White			08/28/2012	12/14/
	0140	YR	Algebra II	Pollard, Wanda N.	138183	11	F	White			08/28/2012	12/14/2
	0140	YR	Algebra II	Richardson, Linda B.	889234	11	F	White			08/28/2012	12/14/2
	0140	YR	Algebra II	Rider, Angela M.	154392	11	F	White			08/28/2012	12/14/.
	0140	YR	Algebra II	Rohde, Jack S.	888781	11	M	White			08/28/2012	12/14/
	0140	YR	Algebra II	Schwalb, Robert T.	867189	11	М	White			08/28/2012	12/14/
	0140	YR	Algebra II	Stine, Nancy R.	889741	11	F	White			08/28/2012	12/14/
	0140	YR	Algebra II	Tilton, Marilyn N.	938024	11	F	White			08/28/2012	12/14/
	0140	YR	Algebra II	Wamboldt, Albert R.	903451	10	М	White			08/28/2012	12/14/



### STU424 - Student Oldest Or Youngest

PAD Location: Synergy SIS>Student>Reports>Extracts

The STU424 is an extract that lists students and their addresses. The report can be filtered to only show 1 child per shared address or by Parent relation.



### **Report Options:**

Student To Print: Filter report output to display the selected Student.

Household Definition: Filter report output to display students associated with the selected relation or address information.

Grade: Filter report output to display data based on the grade selected.

Gender: Filter report output to display only the gender selected.

Student Group: Filter report output to display only the selected Student Group.

Flags: Filters the report output to the selected Parent Relation(s).

Type: Filters the report output to the selected Relative Type(s).

This report generates an extract that lists students' birth date, first name, grade level, last name, mailing address (including city/state/zip), middle name, student ID, and school number.



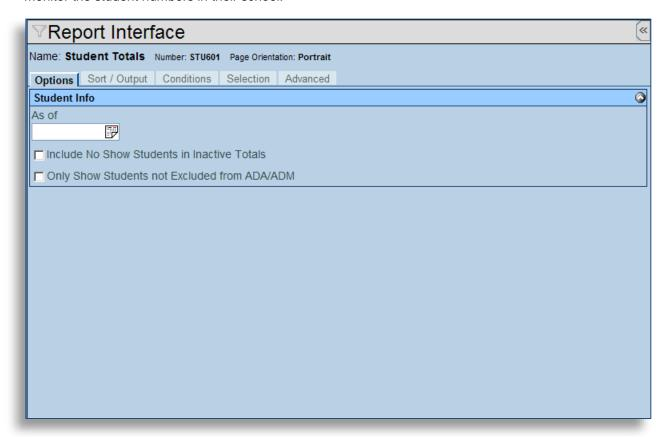
BIRTHDATE	FIRST_NAME	GRADE_LEVEL_CD	LAST_NAME	MAIL_ADDRESS	MAIL_CITYSTATEZIP	MIDDLE_NAME	SCH_ID
05/07/1995	Billy	12	Abbott	1927 W mesa Dr	Mesa, AZ 85234	С	273
10/03/1995	Albert Joseph	11	Abel Jones Holbrook	1442 N Ashland	Mesa, AZ 85620	Ryan	273
10/11/1996	Bruce	09	Abernathy	601 W 8th St	Mesa, AZ 85612	Vanlee	273
11/06/1997	Anne	10	Abernethy	1029 N Forest	Mesa, AZ 85203	Elizabeth	273
05/24/1997	Douglas	09	Abers	8728 E Keats Av	Tempe, AZ 85660	Lowell Carter	273
02/11/1996	Scott	10	Abrigo	11155 E Flossmoor Ci	Tempe, AZ 85660	Datugan	273
02/29/1996	Andrew	10	Acevedo	4263 E Princess St	Mesa, AZ 85606		273
05/23/1997	Ashley	11	Acevedo	4263 E Contessa St	Mesa, AZ 85606		273
04/10/1997	Gloria	10	Acevedo	2060 N Center St #240	Mesa, AZ 85612	Esmeralda	273
05/07/1995	Brian	11	Ackley	3945 E Kael Ci	Tempe, AZ 85663	R	273
10/03/1995	Eugene	11	Acosta	1144 N Loma Vista	Tempe, AZ 85662	Α	273
10/11/1996	John	09	Acosta	1816 S Rogers Ci	Mesa, AZ 85614	Alvarez	273
09/15/1997	Kenneth	09	Acunia	1625 E 1st St	Mesa, AZ 85620	Ovante	273
05/22/1996	Alan	10	Adair	3718 E Pomegranate St	Tempe, AZ 85663	William	273
06/18/1997	Diane	11	Adair	2662 N Chestnut Ci	Tempe, AZ 85662	N	273
10/09/1996	Timothy	10	Adair	3841 E Adobe St	Mesa, AZ 85606	S	273
06/28/1996	Albert	11	Adams	2029 N Hunt Ci #101	Mesa, AZ 85620	Lee	273
05/24/1997	Bruce	12	Adams	718 S Alma School #217	Tempe, AZ 85661		273
09/23/1995	Howard	12	Adams	1328 N 22nd St	Tempe, AZ 85662	Todd	273
07/15/1996	Martin	11	Adams	853 E Lockwood St	Mesa, AZ 85620	С	273
07/26/1995	Scott	10	Adams	923 E Hale St	Tempe, AZ 85662	M	273
05/20/1995	Sean	11	Adams	3940 E Menlo Ci	Tempe, AZ 85663	В	273
07/07/1997	Stephen	12	Adams	2956 E Backus Rd	Tempe, AZ 85662	J	273
08/02/1997	Alan	12	Adamski	4230 E Caballero Ci	Mesa, AZ 85606	M	273
05/04/1995	Paula	12	Addington	2527 E Fox St	Tempe, AZ 85662	M	273
04/28/1998	Ryan	09	Adkins	625 W McKellips #54	Mesa, AZ 85612	Charles	273
07/11/1995	Jesse	10	Aelvoet	2217 E Fairfield St	Tempe, AZ 85662	Julius	273
12/28/1996	Bobby	11	Aguado	4037 E Contessa St	Mesa, AZ 85606	J	273
08/27/1995	Karen	10	Aguado	2560 N Lindsay Rd #73	Tempe, AZ 85662	Cervantes	273
12/16/1997	Carolyn	12	Aguilar	1616 E 1st St	Mesa, AZ 85620	Christina	273
06/03/1997	Kathleen	09	Aguilar	111 N Gilbert Rd #1033	Mesa, AZ 85620	Guardado	273
02/21/1995	Roger	10	Aguilar	2506 E Boston St	Tempe, AZ 85662	Fabricio	273
07/18/1996	Stephen	11	Aguilar	2912 E McKellips #36	Tempe, AZ 85662	Antonio	273
11/02/1995	Jason	10	Aguirre	2517 E Evergreen	Tempe, AZ 85662	Koerner	273
07/15/1996	Mary	12	Aguirre	2517 E Evergreen	Tempe, AZ 85662	Rose	273
01/17/1996	Jack	09	Ahlstrom	2613 N Ridge	Mesa, AZ 85620	M	273
07/23/1997	Linda	10	Ahlstrom	3046 E Hale St	Tempe, AZ 85662	Kae	273
11/07/1995	Alice	11	Aitchison	2911 E Menlo St	Tempe, AZ 85662	Elizabeth	273
01/28/1997	Karen	10	Aitchison	2911 E Menlo St	Tempe, AZ 85662	L	273



### STU601 - Student Totals

PAD Location: Synergy SIS>Student>Reports>Summary

The STU601 report prints a summary of totals by grade and gender for active, inactive and total students. The user must select an as of date for the report. This report is utilized by school administrative staff to monitor the student numbers in their school.



### **Report Options:**

As Of: Date of report.

Include No Show Students in Inactive Totals: Selecting this checkbox includes No Show students in inactive totals.

Only Show Students not Excluded from ADA/ADM: Selecting this checkbox will only include students not excluded from ADA/ADM in totals.





### Adams Elementary Student Totals

As of: 04/22/2011

Year: 2010-2011 Report: STU601

Grade		Active	Inactive	Total
PS	Female	24	6	30
	Male	25	12	37
	Total	49	18	67
K	Female	32	9	41
	Male	40	13	53
	Total	72	22	94
01	Female	70	14	84
	Male	67	7	74
	Total	137	21	158
02	Female	59	14	73
	Male	55	10	65
	Total	114	24	138
03	Female	71	8	79
	Male	94	11	105
	Total	165	19	184
04	Female	61	9	70
	Male	62	12	74
	Total	123	21	144
05	Female	52	5	57
	Male	48	10	58
	Total	100	15	115
06	Female	64	8	72
	Male	61	6	67
	Total	125	14	139
Total	Female	433	73	506
	Male	452	81	533
	Total	885	154	1039

Printed by Admin User at 04/22/2011 9:04 AM

Edupoint School District

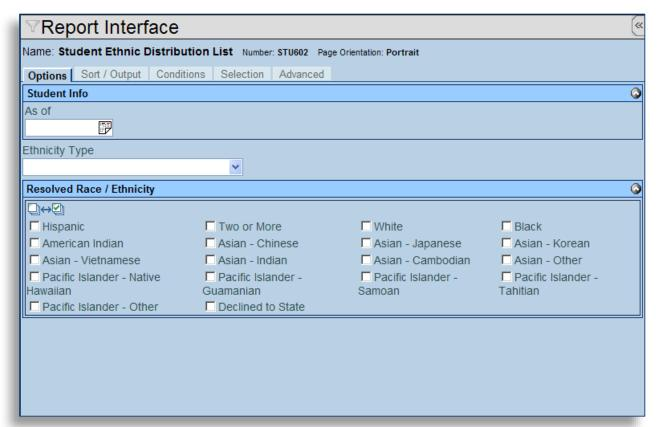
Page 1 of 1



### STU602 - Student Ethnic Distribution List

PAD Location: Synergy SIS>Student>Reports>Summary

The STU602 report prints a summary of totals by grade, gender and ethnic code. The user must select an as of date and at least one ethnic code for the report. This report is utilized by school administrative staff to monitor the student ethnic codes in their school.



### **Report Options:**

As Of: Date of report.

Ethnicity Type: Ethnicity type to include on report.

Ethnic Codes: Ethnic code(s) to report.



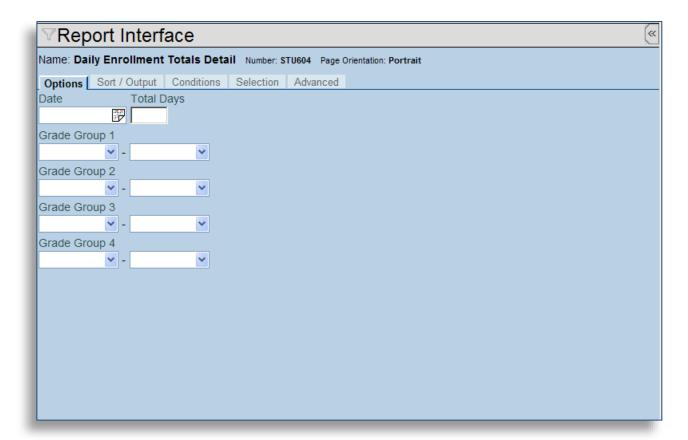
### Adams Elementary Year: 2010-2011 **Student Ethnic Distribution List** Report: STU602 As of: 04/22/2011 Unier Pacific Islander - Other Declined to State White Total Grade Gender Female Male Total Female Male Total Total Female Male Total Female Male Total Male Total Total Female Male Total Total Female Male Total 272 885 Printed by Admin User at 04/22/2011 9:06 AM Edupoint School District Page 1 of 1



### STU604 - Daily Enrollment Totals Detail

PAD Location: Synergy SIS>Student>Reports>Summary

The STU604 report prints enrollment data on a per day basis. The report can be run at the District level to show enrollment detail by school, instructional setting and grade group. The maximum number of days that will print on the report is 10.



### **Report Options:**

Date: Filter report output to display the selected date.

Total Days: Total number of days the report output will display.

Grade Group1, 2, 3, 4: Filter report output to include just the selected grade or grade group.



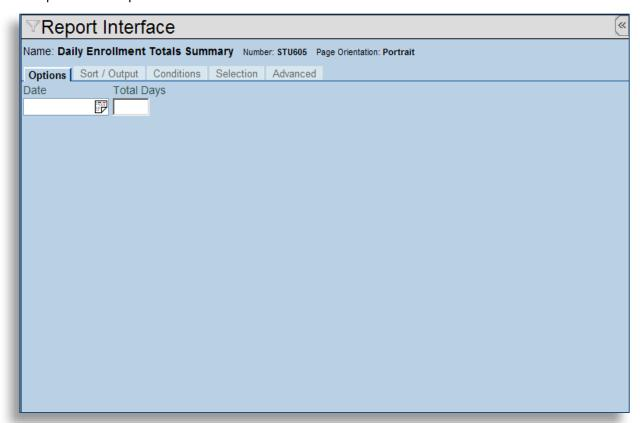
te: 04/22/2011 ne: 9:06 A4/P4	C	aily E	nrolli	ment	lota	ais D	etail				Page: eport:	1 of STU60
chool I.S. Teacher	Grade	Track	04/22	04/26	04/27	04/28	04/29	05/02	05/03	05/04	05/05	05/06
Adams Elementary												
Regular												
Favia, S.	PS		8	8	8	8	8	8	8	8	8	8
Staff, S.	PS		4	4	4	4	4	4	4	4	4	4
Wrenn, A.	PS		27	27	27	27	27	27	27	27	27	27
Berriz, C.	K		8	8	8	8	8	8	8	8	8	8
Berriz, C.	K		11	11	11	11	11	11	11	11	11	11
Beverlin, C.	K		4	4	4	4	4	4	4	4	4	4
Bingham, C.	K		1	1	1	1	1	1	1	1	1	1
Holliman, S.	K		10	10	10	10	10	10	10	10	10	10
Holliman, S.	K		9	9	9	9	9	9	9	9	9	9
Keough, S.	K		4	4	4	4	4	4	4	4	4	4
Keough, S.	K		3	3	3	3	3	3	3	3	3	3
Richardson, K.	K		5	5	5	5	5	5	5	5	5	5
Richardson, K.	K		6	6	6	6	6	6	6	6	6	6
Staff, S.	K		9	9	9	9	9	9	9	9	9	9
Berriz, C.	01 01		24 9	24 9	24 9	24 9	24 9	24 9	24 9	24 9	24 9	24 9
Beverlin, C.	01		5	5	5	5	5	5	5	5	5	5
Bingham, C. Carrera-Wilbu, M.			3	3	3	3	3	3	3	3	3	3
Favia, S.	01		14	14	14	14	14	14	14	14	14	14
Fry, E.	01		17	17	17	17	17	17	17	17	17	17
Hanna, T.	01		6	6	6	6	6	6	6	6	6	6
Holliman, S.	01		2	2	2	2	2	2	2	2	2	2
Keough, S.	01		9	9	9	9	9	9	9	9	9	9
Locatis, A.	01		16	16	16	16	16	16	16	16	16	16
Martinez, A.	01		6	6	6	6	6	6	6	6	6	6
Medina, S.	01		7	7	7	7	7	7	7	7	7	7
Pursley, T.	01		3	3	3	3	3	3	3	3	3	3
Quinn, M.	01		1	1	1	1	1	1	1	1	1	1
Rapisura, M.	01		4	4	4	4	4	4	4	4	4	4
Staff, S.	01		4	4	4	4	4	4	4	4	4	4
Berriz, C.	02		9	9	9	9	9	9	9	9	9	9
Beverlin, C.	02		4	4	4	4	4	4	4	4	4	4
Bingham, C.	02		12	12	12	12	12	12	12	12	12	12
Carrera-Wilbu, M.	02		13	13	13	13	13	13	13	13	13	13
Fry, E.	02		4	4	4	4	4	4	4	4	4	4
Locatis, A.	02		6	6	6	6	6	6	6	6	6	6
Martinez, A.	02		1	1	1	1	1	1	1	1	1	1
Medina, S.	02		6	6	6	6	6	6	6	6	6	6
Pursley, T.	02		8	8	8	8	8	8	8	8	8	8
Quinn, M.	02		9	9	9	9	9	9	9	9	9	9
Rapisura, M.	02		12	12	12	12	12	12	12	12	12	12
Staff, S.	02		24	24	24	24	24	24	24	24	24	24
Carrera-Wilbu, M.			2	2	2	2	2	2	2	2	2	2
Carroll, N.	03		27	27	27	27	27	27	27	27	27	27
Hathcock, E.	03		28	28	28	28	28	28	28	28	28	28
Kruer, E.	03		28	28	28	28	28	28	28	28	28	28
Mantle, N.	03		25	25	25	25	25	25	25	25	25	25
Pursley, T.	03		13	13	12	12	12	12	12	12	12	12
Quinn, M.	03		1	1	1	1	1	1	1	1	1	1
Rapisura, M.	03		5	5	5	5	5	5	5	5	5	5



### STU605 – Daily Enrollment Totals Summary

PAD Location: Synergy SIS>Student>Reports>Summary

The STU605 report prints enrollment data on a per day basis. The report can be run at the District level to show an enrollment summary by school, instructional setting and grade. The maximum number of days that will print on the report is 10.



### **Report Options:**

Date: Filter report output to display the selected date.

Total Days: Total number of days the report output will display.



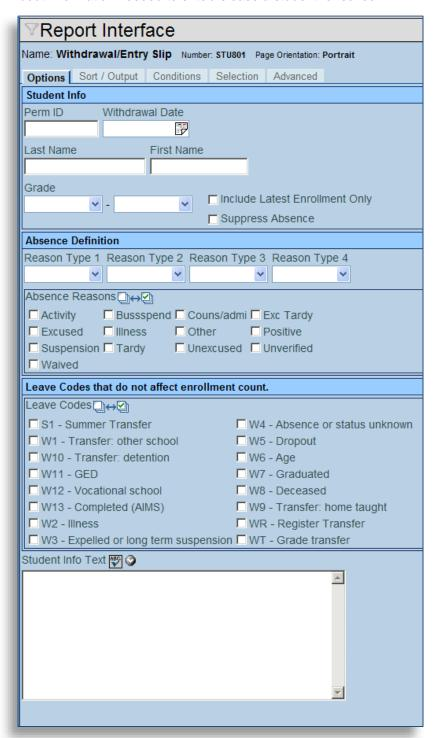
I.S.	School	04/22	04/26	04/27	04/28	04/29	05/02	05/03	05/04	05/05	05/0
Regula	ar										
	Adams Elementary	817	817	816	816	816	816	816	816	816	81
	Total	817	817	816	816	816	816	816	816	816	81
CAL-S	afe program										
	Adams Elementary	2	2	2	2	2	2	2	2	2	
	Total	2	2	2	2	2	2	2	2	2	
Specia	I Ed										
	Adams Elementary	53	53	53	53	53	53	53	53	53	5
	Total	53	53	53	53	53	53	53	53	53	5



### STU801 - Withdrawal/Entry Slip

PAD Location: Synergy SIS>Student>Reports>Individual

The STU801 report prints a withdrawal/entry form that can includes the students' absence information, check in and check out information that may be collected by the school office staff. The user can select a student by perm ID, last name and first name or groups of students by grade. The user can also leave all options blank and print the report for all students in the school. This report is utilized by school staff to collect the check in/out information needed to enter/release a student for school.



### **Report Options:**

Perm ID: Filter report output to include just the specified student attached to the permanent ID.

Withdrawal Date: Date student leaving the school/district.

Last Name: Filter report output to include just the students with the specified last name.

First Name: Filter report output to include just the students with the specified first name.

Grade: Filter report output to include just the selected grade or grade range.

Include Latest Enrollment Only: Includes only the latest enrollment data for the student.

Suppress Absence: Excludes the absence information.

Absence Definition: Select reason codes to filter data included in the report. Selecting a type will include all reasons that match the selected type.

Leave Codes that do not affect enrollment count: Select leave codes.

Student Info Text: Include information that explains such things as placement, academic growth, instructional materials used, physical handicaps, etc. Also attach any data which would be helpful for placing the child in his/her new school such as pupil evaluation forms or report cards.





## Hope High School Withdrawal/Entry Slip

Year: 2010-2011 Report: STU801

Student Name Abbott, Billy C.			Perm I 9054			Gender M	Grade 12	Track <b>Tra</b>	Addres	s S Val Vista Dr	
ast Name Goes By	Nick	Name	000			Age	Birth Dat		1954	S vai vista di	
Phone	Home La	inguage			Resolve	17 ed	05/12	2/1993	Mesa	a, AZ 85234	,
480-555-1214	Spar				Whi						,
State Student Number <b>0001341311</b>		129.0			Absent	08/3	Date <b>31/20</b> 1	10	Leave Dat	e	
Custodial Information											
Mother Aaron, Kathleen				Туре	me		Phor	ne 3 <b>0-555-1</b>	214	Extension	
	Has Cus	tody	Live			✓ Ed. Rig			lings Allowe	ed	
Father Aaron, Phillip				Туре			Phor 48	ne 30-555-6	767	Extension	
	] Has Cus	tody	Live	s With	[	Ed. Rig			lings Allowe	ed	
Transfer Information											
School Name					V	Vithdrawal	Reason				
School Address											
:itv		State	Zin C	ode							
STUDENT INFORMA Include information that handicaps, etc. Also atta	explains ach any			olacem	ent, aca		owth, in	structiona			_
STUDENT INFORMA Include information that handicaps, etc. Also atta evaluation forms or repo	explains ach any rt cards.	such thir	gs as p	blacem d be h	ent, aca	demic gr	owth, in	structiona			
STUDENT INFORMA Include information that handicaps, etc. Also attevaluation forms or repo	explains ach any rt cards.	such thir data whic	igs as p	olacem d be he	ent, aca	demic gr	owth, in	structiona			
STUDENT INFORMA Include information that handicaps, etc. Also attrevaluation forms or repo	explains ach any rt cards.	such thir data whic	igs as p	Cle	ent, aca elpful for earance ve Code	demic gr	owth, in	structiona	r new scho	ool such as pupil	
Include information that handicaps, etc. Also attrevaluation forms or repo	explains ach any rt cards.	such thir data whice following Title I Ma	igs as p	olacem d be he	ent, aca elpful for earance ve Code	demic gr	owth, in	structiona	r new scho		
STUDENT INFORMA Include information that handicaps, etc. Also attrevaluation forms or repo	explains ach any rt cards.	such thir data whic	igs as p	Clee Lea	ent, aca elpful for earance ve Code	demic gr	owth, in	structiona I in his/he	r new scho	ool such as pupil	
STUDENT INFORMA  Include information that handicaps, etc. Also atta evaluation forms or repo  Check if the student was Title I/District Reading Resource	explains ach any rt cards.	such third data which following Title I Ma PIPO ESL	igs as p	Clee Lea	ent, acaelpful for	demic gr	owth, in the child	structiona I in his/he	r new scho	ool such as pupil	
STUDENT INFORMA Include information that handicaps, etc. Also attrevaluation forms or repo  Check if the student was  Title I/District Reading  Resource	explains ach any rt cards.	such third data which following Title I Ma PIPO ESL	igs as p	Clee Lea	ent, acaelpful for	demic gr	owth, in the child	structiona I in his/he	r new scho	ool such as pupil	

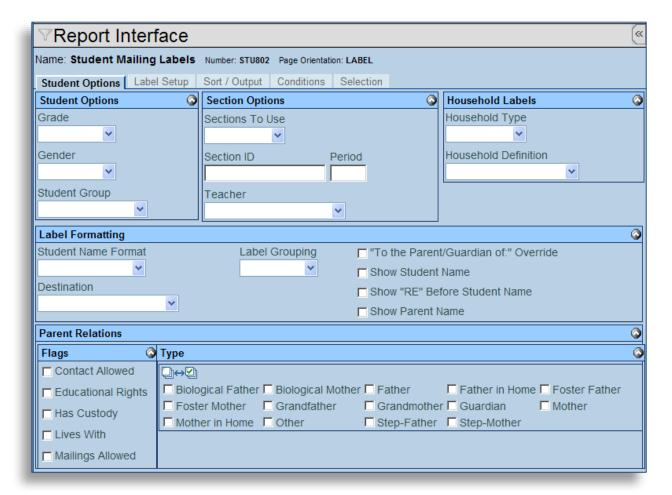


### STU802 - Student Mailing Labels

PAD Location: Synergy SIS>Student>Reports>Labels

The STU802 report prints labels for mailing information to students and parents.

Select students by Grade, Gender, Student Group, Homeroom section or all scheduled sections, a specific section, period or teacher. Leave all options blank to print report for all students in school. This report is utilized by school staff to create labels for mailing information to students and parents.



### **Report Options:**

Student Options: Select Grade, Gender and/or Student Group options to filter.

Section Options: Select Sections To Use (section type), or select Section ID, Period or Teacher Household Type: Filter mailing labels by oldest or youngest.

Household Definition: Print using student print address or parent relations.

Student Name Format: Select format to print students' names. Destination: Select address destination.

Label Grouping: Select to group labels by section.

"To the Parent/Guardian of:" Override: Check to print title on label.

Show Student Name: Check to print student name on label.

Show "RE" Before Student Name: Check to print "RE".

Show Parent Name: Check to print parent name.

Flags: Select parent type to filter data in report. Selecting a type will include all parents that match selected type. Selecting a parent flag will include all parents that are tagged with flag.



Christina/Willie Abernethy Re: (Abernethy, Anne E.)

123456789 NW Northeast Kentucky

Mesa, AZ 85620 Harold/Jean Acevedo Re: Acevedo, Andrew 4263 E Princess St Mesa, AZ 85606 Heather/Willie Acevedo

Heather/Willie Acevedo
Re: (Acevedo, Ashley)
4263 E Contessa St
Mesa, AZ 85606
Eugene/Paula Ackley
Re: Ackley, Brian R.
3945 E Kael Ci
Tempe, AZ 85663
Gregory/Heather Acosta
Re: Acosta, Eugene A.
1144 N Loma Vista

Donald Acosta and Louise Alvarez an

Re:Acosta, John A. 1816 S Rogers Ci Mesa, AZ 85614

Tempe, AZ 85662

Tina Acunia and Daniel Ovante

Re: Acunia, Kenneth O.

Mesa, AZ 85620
Joan/Kevin Adair
Re: Adair, Alan W.
3718 E Pomegranate St
Tempe, AZ 85663
Dorothy/Peter Adair
Re: Adair, Diane N.

2662 N Chestnut Ci Tempe, AZ 85662 Clarence/Katherine Adair Re: Adair, Timothy S. 3841 E Adobe St Mesa, AZ 85606 Andrew/Margaret Adams

Re: (Adams, Albert L.) 2029 N Hunt Ci #101 Mesa, AZ 85620 Louis/Rachel Adams Re: Adams, Howard T. 1328 N 22nd St Tempe, AZ 85662

Jacqueline/Steve Adams Re:Adams, Larry A. 2531 E Nora St Tempe, AZ 85662

Jerry/Katherine Adams Re: Adams, Martin C. 853 E Lockwood St Mesa, AZ 85620 Carl/Rebecca Adams

Re: Adams, Scott M. 2923 E Hale St Tempe, AZ 85662 George/Rachel Adams Re: (Adams, Sean B.) 3940 E Menlo Ci

Tempe, AZ 85663
Amanda/Jose Adams
Re: Adams, Stephen J.
2956 E Backus Rd
Tempe, AZ 85662
Wanda Adamski
Re: Adamski, Alan M.
4230 E Caballero Ci
Mesa, AZ 85606
Craig/Diana Addington

Tempe, AZ 85662 Robert/Sharon Aelvoet Re: Aelvoet, Jesse J. 2217 E Fairfield St Tempe, AZ 85662

Re: Addington, Paula M.

2527 E Fox St

Arthur Aguado and Paula Cuevas

Re: Aguado, Bobby J. 4037 E Contessa St Mesa, AZ 85606

Harry Aguado Ranfla and Diana Cerva

Re: Aguado, Karen C. 2560 N Lindsay Rd #73 Tempe, AZ 85662 Joe/Wanda Aguilar Re: Aguilar, Carolyn C.

1616 E 1st St Mesa, AZ 85620

Paul Aguilar and Dennis Dudley and T

Re:(Aguilar, Kathleen G.) 111 N Gilbert Rd #1033 Mesa, AZ 85620

Irene Aguilar and Craig Carmona

Re: Aguilar, Roger F. 2506 E Boston St Tempe, AZ 85662 Mildred Gutierrez Re: Aguilar, Stephen A. 2912 E McKellips #36 Tempe, AZ 85662

Samuel/Stephanie Aguirre Re: Aguirre, Jason K. 2517 E Evergreen Tempe, AZ 85662 Henry/Sandra Aguirre Re: Aguirre, Mary R. 2517 E Evergreen Tempe, AZ 85662

Adam/Jacqueline Ahlstrom Re: Ahlstrom, Jack M.

2613 N Ridge Mesa, AZ 85620 Janet/Terry Ahlstrom Re: Ahlstrom, Linda K. 3046 E Hale St

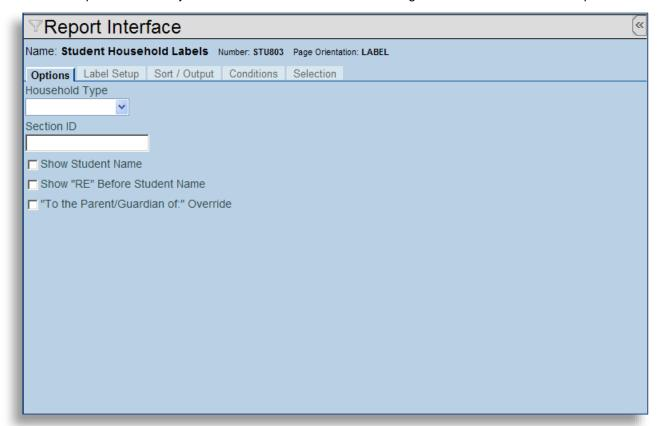
Tempe, AZ 85662



### STU803 - Student Household Labels

PAD Location: Synergy SIS>Student>Reports>Labels

The STU803 report prints mailing labels for "youngest or only" or "oldest or only" students. The user can select students by household member type or section ID. The user can also select to show student name or not. This report is utilized by school staff to create labels for mailing information to students and parents.



### **Report Options:**

Household Type: Filter report output to print mailing labels by oldest or youngest student.

Section ID: Filter report output by entering a section ID to print.

Show Student Name: Check the box to print the student name on the label.

Show "RE" Before Student Name: Check the box to print "RE" before the student name.

"To the Parent/Guardian of" Override: Replace "RE" with this wording.



Christina/Willie Abernethy Re: (Abernethy, Anne E.)

123456789 NW Northeast Kentucky

Mesa, AZ 85620 Jean/Harold Acevedo Re: Acevedo, Andrew 4263 E Princess St Mesa, AZ 85606

Willie/Heather Acevedo Re: (Acevedo, Ashley) 4263 E Contessa St Mesa, AZ 85606 Eugene/Paula Ackley Re: Ackley, Brian R.

3945 E Kael Ci Tempe, AZ 85663 Heather/Gregory Acosta

Re: Acosta, Eugene A. 1144 N Loma Vista Tempe, AZ 85662

Re: Acosta, John A. 1816 S Rogers Ci Mesa, AZ 85614

Tina Acunia and Daniel Ovante

Re: Acunia, Kenneth O. 1625 E 1st St Mesa, AZ 85620 Peter/Dorothy Adair Re: Adair, Diane N. 2662 N Chestnut Ci

Tempe, AZ 85662 Joan/Kevin Adair Re: Adair. Alan W.

3718 E Pomegranate St Tempe, AZ 85663 Katherine/Clarence Adair Re: Adair, Timothy S.

3841 E Adobe St Mesa, AZ 85606

Rebecca/Carl Adams Re: Adams, Scott M.

2923 E Hale St Tempe, AZ 85662

Katherine/Jerry Adams Re: Adams, Martin C.

853 E Lockwood St

Mesa, AZ 85620 Jose/Amanda Adams Re: Adams, Stephen J. 2956 E Backus Rd

Tempe, AZ 85662 George/Rachel Adams

Re: (Adams, Sean B.) 3940 E Menlo Ci Tempe, AZ 85663

Margaret/Andrew Adams

Re: (Adams, Albert L.) 2029 N Hunt Ci #101 Mesa, AZ 85620 Donald Acosta and Louise Alvarez and Rachel/Louis Adams

> Re: Adams, Howard T. 1328 N 22nd St Tempe, AZ 85662

Jacqueline/Steve Adams

Re: Adams, Larry A. 2531 E Nora St Tempe, AZ 85662 Wanda Adamski Re: Adamski, Alan M. 4230 E Caballero Ci Mesa, AZ 85606

Craig/Diana Addington Re: Addington, Paula M.

2527 E Fox St Tempe, AZ 85662 Sharon/Robert Aelvoet Re: Aelvoet, Jesse J. 2217 E Fairfield St Tempe, AZ 85662

Arthur Aguado and Paula Cuevas

Re: Aguado, Bobby J. 4037 E Contessa St Mesa, AZ 85606

Harry Aguado Ranfla and Diana Cerva

Re: Aguado, Karen C. 2560 N Lindsay Rd #73 Tempe, AZ 85662 Wanda/Joe Aguilar Re: Aguilar, Carolyn C.

1616 E 1st St Mesa, AZ 85620

Irene Aguilar and Craig Carmona

Re: Aguilar, Roger F. 2506 E Boston St Tempe, AZ 85662

Paul Aguilar and Dennis Dudley and Ti

Re: (Aguilar, Kathleen G.) 111 N Gilbert Rd #1033

Mesa, AZ 85620 Mildred Gutierrez Re: Aguilar, Stephen A. 2912 E McKellips #36 Tempe, AZ 85662 Sandra/Henry Aguirre Re: Aguirre, Mary R. 2517 E Evergreen Tempe, AZ 85662

Stephanie/Samuel Aguirre

Re: Aguirre, Jason K. 2517 E Evergreen Tempe, AZ 85662

Jacqueline/Adam Ahlstrom

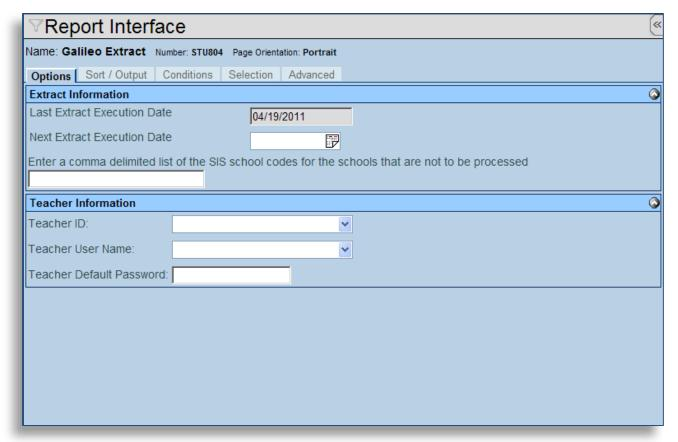
Re: Ahlstrom, Jack M. 2613 N Ridge Mesa, AZ 85620 Terry/Janet Ahlstrom Re: Ahlstrom, Linda K. 3046 E Hale St Tempe, AZ 85662



#### STU804 - Galileo Extract

PAD Location: Synergy SIS>Student>Reports>Extracts

The STU804 report prints and produces an extract for use by the Galileo program.



## **Report Options:**

Extract Information: Commands given to the report output to filter by date and/or school.

Teacher Information: Filter report output by Teacher ID, Teacher Name, or Teacher Default Password.



```
StudentiD, StateID, FirsiName, LasiName, BirlhDate, Ethnicity, GradeLevel, Gender, Primary Languag
e,SpecialEducation,Tillel,EnglishLanguageProficiency,SchoolID,SchoolName,TermCode,Course
Code, CourseName, CourseGradeLevel, SectionID, EnrollmentAction, TeacherID, TeacherFirsIName
TeacherLasiName, TeacherUserName, TeacherPassword
String,String,String,String,Date,String,String,String,String,String,String,String,String,String,String,
String String String String String String String String String String
129442,0010685150.Jan.Aaron,04/14/1996,While,04,M,Spanish,,0,0,123456101,Adams
Elementary,YR,0123, 1/2/3 Multi-Age,01,0102,0,, Natalie,Carroll,
902870.0001247316.Anne.Abernethy.11/10/1989.White.10.F.English..0...Hope High
School,S1,NC901,Rel Time A Hr,10,0869,0,,Rel Time,Rel Time,,
902870.0001247316.Anne.Abernethy. 11/10/1989.White. 10.F .Enalish...O....Hoce High
School, S1, SC49, Biology, 09, 0751, 0, , Cheryl, Dunham C,,
902870,0001247316,Anne,Abernethy, 11/10/1989,White, 10,F,English,,0,,,Hope High
School, S1, MA31, Alt Geometry, 10, 0351, 0, Rita, Sedani-Apt R.,
886630,0001218156.Andrew.Acevedo.03/04/1989.Hispanic, 11, M.English., 0...Hope High
School,S1,MA40,Algebra H, 09, 0440, 0,, Gordon, Aderson,,
886630,0001218156.Andrew,Acevedo,03/04/1989.Hispanic,11,M,English_,0,,,Hope High
School,S1,SS21,World Hisl/g,09,0567,0,,Krislin,Craft K.,
886630,0001218156,Andrew,Acevedo,03/04/1989,Hispanic,11,M,English,,0,,...Hope High
School, S1, NC901, Rel Time A. Hr, 10, 0869, 0, Rel Time, Rel Time,
901830,0001230477,Ashley,Acevedo,05/27/1990,Hispanic,10,F,English,,0,.,Hope High
School,S1,NC901,Rel Time A Hr,10,0868,0,,Rel Time,Rel Time,,
901830,0001230477,Ashley,Acevedo,05/27/1990,Hispanic,10,F,English_0,...Hope High
School S1, EN33, Prin Eng I, 10,0423,0_Karen, Rex K_
901830,0001230477, Ashley, Acevedo, 05/27/1990, Hispanic, 10, F, English, Jo, ,, Hope High
School, S1, MA31, Alt Geometry, 10,0652, 0,, Allison, Becker A.,,
901830,0001230477,Ashley,Acevedo,05/27/1990,Hispanic,10,F,English,,0,.,Hope High
School, S1, SC49, Biology, 09, 1912, 0, , Jenny, Felters J.,
913948,0001346307,Brian,Ackley,05/10/1988,White,12,M,French,,0,,,Hope High
School,S1,NC901,Rel Time A Hr,10,0870,0,,Rel Time,Rel Time,
913948.0001346307.Brian.Ackley.05/10/1988,White,12,M,French,,0,,,Hope High
School,S1,MA40,Algebra li,09,0643,0,,Rachel,Harder R.,
School, S1, SS57, Pringrac Econ, 12, 0165, 0, Ted, Wischhusen T.,
913948,0001346307,Brian,Ackley,05/10/1988,White,12,M,French,,0,,,Hope High
School,S1,SS51,Am Govt,09,0277,0,,Jeffrey,Davis.J.,
873921,0001208627,Eugene,Acosta,10/06/1987,Hispanic,12,M,German,,0,,,Hope High
School,S1,MA40,Algebra Ii,09,0356,0,,Randy,Vogl R.,
873921,0001208627,Eugene,Acosta,10/06/1987,Hispanic,12,M,German,,0,,,Hope High
School, S1, SS57, Pringrac Econ, 12,0577,0, Ted, Wischhusen T.,
873921,0001208627.Eugene.Acosta.10/06/1987.Hispanic.12.M.German_0...Hope High
School S1 NC901 Rel Time A Hr, 10,0869,0, Rel Time, Rel Time,
873921,0001208627,Eugene,Acosta,10/06/1987,Hispanic,12,M,German,,0,,...Hope High
School, S1, SS51, Am Govt, 09, 0678, 0, "Jeffrey, Davis J.,
150265,0020901578,John,Acosta,10/15/1989,Hispanic,11,M,Spanish,,0.,,Hope High
School,S1,NC901,Rel Time A Hr,10,0868,0,,Rel Time,Rel Time,,
150265,0020901578,John.Acosta,10/15/1989,Hispanic,11,M,Spanish.,0,.,Hope High
School S1, SS21, World Hist/q, 09, 0267, 0, Kristin, Craft K,
150265,0020901578,John,Acosta,10/15/1989,Hispanic,11,M,Spanish,,0,,,Hope High
School, S1, MA40, Algebra H, 09, 0540, 0, Gordon, Aderson, ...
110412,0001196474,Kenneth,Acunia,09/19/1988,Hispanic,10,M,English,,0,,,Hope High
School,S1,NC901,Rel Time A Hr,10,0868,0,,Rel Time,Rel Time,
110412,0001196474,Kenneth,Acunia,09/19/1988,Hispanic,10,M,English,,0,,,Hope High
School S1,EN33,Prin Eng I, 10,0422,0,,Kim,Summers K,,
110412.0001196474.Kenneth.Acunia.09/19/1988.Hispanic,10,M,English,,0,,,Hope High
School, S1, MA31, All Geometry, 10, 0651, 0, Rita, Sedani-Apt R.,
```

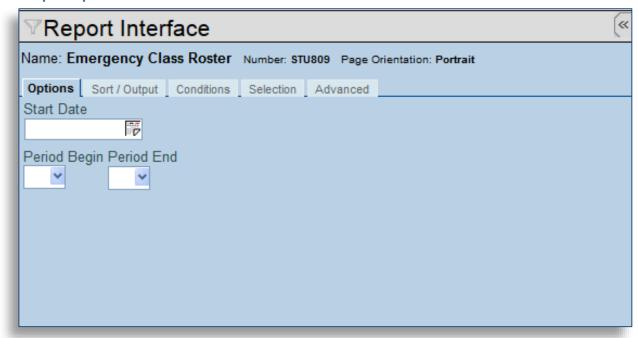


## STU809 - Emergency Class Roster

PAD Location: Synergy SIS>Student>Reports>List

The STU809 report emails class rosters to teachers for a specific period in case of an emergency.

**Report Options:** 



Start Date: Enter date. The system default is today's date.

Period Begin/Period End: Select range from drop-down.

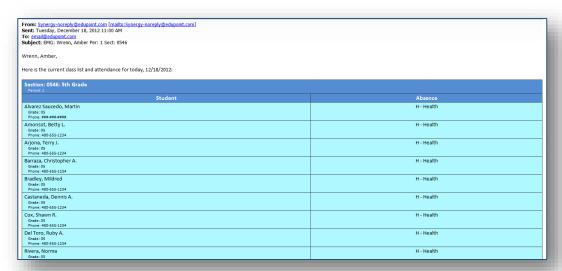
NOTE: After clicking Print, the system emails a current class roster to all the teachers for the selected periods. The Job results screen displays when the report is processed.



## Job Results Log File

```
12/18/2012 10:59:55: Process Begin
12/18/2012 10:59:55: Email sent to Berriz, Cynthia () Principal: Tom McGrew (email@edupoint.com) Us
12/18/2012 10:59:55: Email sent to Berriz, Cynthia (email@edupoint.com) Principal: Tom McGrew (emai
12/18/2012 10:59:55: Email sent to Beverlin, Casey (email@edupoint.com) Principal: Tom McGrew (emai
12/18/2012 10:59:55: Email sent to Bingham, Cara (email@edupoint.com) Principal: Tom McGrew (email@
12/18/2012 10:59:55: Email sent to Carroll, Natalie (email@edupoint.com) Principal: Tom McGrew (ema
12/18/2012 10:59:56: Email sent to Casey, Ken (email@edupoint.com) Principal: Tom McGrew (email@edu
12/18/2012 10:59:56: Email sent to Chavez, Gloria (email@edupoint.com) Principal: Tom McGrew (email
12/18/2012 10:59:56: Email sent to Cordova, Angie (email@edupoint.com) Principal: Tom McGrew (email
12/18/2012 10:59:56: Email sent to Fry, Erin (email@edupoint.com) Principal: Tom McGrew (email@edup
12/18/2012 10:59:56: Email sent to Fuller, Rebecca (email@edupoint.com) Principal: Tom McGrew (emai
12/18/2012 10:59:57: Email sent to Garski, Melissa (email@edupoint.com) Principal: Tom McGrew (emai
12/18/2012 10:59:57: Email sent to Grayson, Nicolas (email@edupoint.com) Principal: Tom McGrew (ema
12/18/2012 10:59:57: Email sent to Hanna, Tom (email@edupoint.com) Principal: Tom McGrew (email@edu
12/18/2012 10:59:57: Email sent to Hathcock, Erin (email@edupoint.com) Principal: Tom McGrew (email
12/18/2012 10:59:57: Email sent to Holliman, Sarah (email@edupoint.com) Principal: Tom McGrew (emai
12/18/2012 10:59:58: Email sent to Holliman, Sarah (email@edupoint.com) Principal: Tom McGrew (emai
12/18/2012 10:59:58: Email sent to Keough, Sarah (email@edupoint.com) Principal: Tom McGrew (email@
12/18/2012 10:59:58: Email sent to Keough, Sarah (email@edupoint.com) Principal: Tom McGrew (email@
12/18/2012 10:59:58: Email sent to Kruer, Eileen (email@edupoint.com) Principal: Tom McGrew (email@
12/18/2012 10:59:58: Email sent to Locatis, Abby (email@edupoint.com) Principal: Tom McGrew (email@
12/18/2012 10:59:59: Email sent to Mantle, Nicole (email@edupoint.com) Principal: Tom McGrew (email
12/18/2012 10:59:59: Email sent to Martinez, Alberto (email@edupoint.com) Principal: Tom McGrew (em
12/18/2012 10:59:59: Email sent to Medina, Sonya (email@edupoint.com) Principal: Tom McGrew (email@
12/18/2012 10:59:59: Email sent to Olberding, Lori (email@edupoint.com) Principal: Tom McGrew (emai
12/18/2012 10:59:59: Email sent to Pursley, Tammie (email@edupoint.com) Principal: Tom McGrew (emai
12/18/2012 11:00:00: Email sent to Quinn, Mike (email@edupoint.com) Principal: Tom McGrew (email@ed
12/18/2012 11:00:00: Email sent to Rapisura, Michael (email@edupoint.com) Principal: Tom McGrew (em
12/18/2012 11:00:00: Email sent to Richardson, Kadell (email@edupoint.com) Principal: Tom McGrew (e
12/18/2012 11:00:00: Email sent to Richardson, Kadell (email@edupoint.com) Principal: Tom McGrew (e
12/18/2012 11:00:01: Email sent to Rosenbaum, Sandy (email@edupoint.com) Principal: Tom McGrew (ema
12/18/2012 11:00:01: Email sent to Staff, Staff (email@edupoint.com) Principal: Tom McGrew (email@e
12/18/2012 11:00:01: Email sent to Swain, Cathi (email@edupoint.com) Principal: Tom McGrew (email@e
12/18/2012 11:00:01: Email sent to Welsh, Don (email@edupoint.com) Principal: Tom McGrew (email@edu
12/18/2012 11:00:02: Email sent to Wrenn, Amber (don@email.com) Principal: Tom McGrew (email@edupoi
12/18/2012 11:00:02: Total Emails Sent: 34
12/18/2012 11:00:02:
12/18/2012 11:00:02: Process End
```

#### **Teacher Email – Emergency Class Roster**

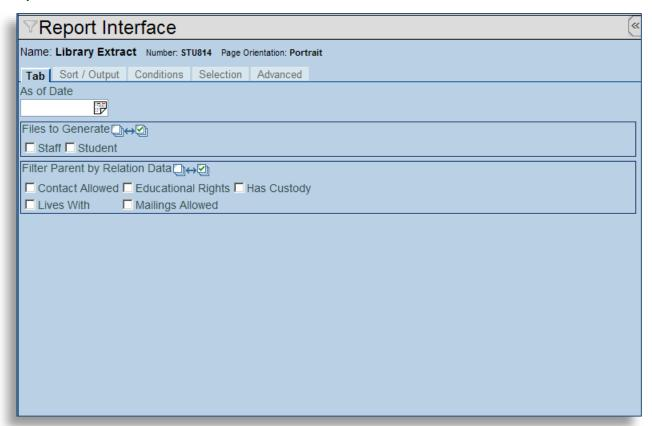




## STU814 – Library Extract

PAD Location: Synergy SIS>Student>Reports>Extracts

The STU814 report prints an extract as a flat file of student/staff information for use in District's library system.



## **Report Options:**

As of Date: Date of report.

Files to Generate: Filter report output to include only the student and/or staff file. Filter Parent by Relation Data: Filters report by parent/guardian relation type.



Hope High School Library Extract

Year: 2010-2011 Report: STU814

Staff Extract

Execution Time 00:00:00.4687470

Records Exported 177

Student Extract

Execution Time 00:01:28.9056810

Records Exported 3043

rtecordo Exported

Event Type Message

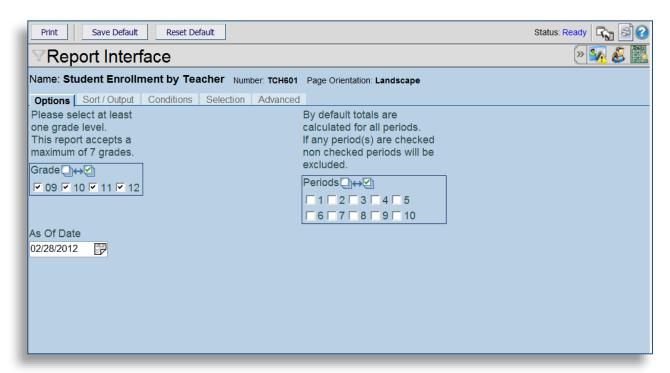
11/22/2010 15:56:35 Message Extract Completed, No Errors



## TCH601 - Student Enrollment by Teacher

PAD Location: Synergy SIS>Student>Reports>Summary

The TCH601 report prints a summary of totals by teacher, grade and gender for students. The user must select an as of date and as least one grade for the report. This report is utilized by school administrative staff to monitor the student numbers in each teacher's class for their school.



## **Report Options:**

Grade: Filter report output to include just the selected grades. Periods: Default selection is all periods or check periods desired.

As Of Date: Date of report.





## King High School Student Enrollment by Teacher

Year: 2011-2012 Report: TCH601

School District				۸۵	of Do							_		4 5	c 7
									•		iod(s		2,3,		
	F	Grade (		F	Frade 1		F	Grade 1		F	Grade 1		F	Total	
Teacher Name	r	М	Tot			Tot			Tot	r	М	Tot			Tot
Abel, Patricia				34	0	1	0	6	6	-	_		1	6	7
Adams, Ronald					11	45	9		11	7	2	9	50	15	65
Alexander, Shelly				16	17	33	10	14	24	28	16	44	54	47	101
Allred, Lauri							1	1	2				1	1	2
Appel, Karen				3	10	13	5	9	14	6	2	8	14	21	35
Appel, Martin										0	1	1	0	1	1
Atteberry, Linsy				46	45	91	9	15	24	3	7	10	58	67	125
Baack, Pamela				18	15	33	2	2	4	1	0	1	21	17	38
Bennett, Amanda				20	2	22	25	3	28	18	2	20	63	7	70
Betance-Sando, Veronica				4	3	7	11	10	21	1	0	1	16	13	29
Bizar, Scott				3	3	6	0	1	1	2	7	9	5	11	16
Blake, Victoria				2	9	11	7	12	19	7	7	14	16	28	44
Bolka, Scott							1	3	4	0	1	1	1	4	5
Bonham, Kelli				24	21	45	31	34	65	28	19	47	83	74	157
Boomgaard, David				49	41	90	10	7	17	7	6	13	66	54	120
Borba, Diane				0	5	5	0	10	10				0	15	15
Bordwell, Linda				4	8	12	3	3	6	30	8	38	37	19	56
Borger, Dale				1	1	2	0	6	6	0	6	6	1	13	14
Borys, Janet										1	1	2	1	1	2
Box, Andrea				2	1	3	8	9	17	45	40	85	55	50	105
Boyson, Becky							0	1	1	1	0	1	1	1	2
Bray, Russell				22	22	44	12	13	25	2	0	2	36	35	71
Brodsdy, Curt				19	19	38	6	6	12	10	9	19	35	34	69
Buck, Brian				0	2	2	105	66	171	5	0	5	110	68	178
Calvin, Linda										0	1	1	0	1	1
Career Center, Career Cer				25	22	47	5	16	21	1	3	4	31	41	72
Caro, Javier				9	8	17	6	9	15	2	6	8	17	23	40
Casillas, Randall				3	2	5	15	16	31	3	2	5	21	20	41
Castelli, Phillip				1	9	10	0	7	7	0	6	6	1	22	23
Christ, Andrea				2	0	2				3	2	5	5	2	7
Christman, Dan				0	2	2				1	2	3	1	4	5
Clow-Kennedy, Tammy				2	0	2	3	0	3	1	2	3	6	2	8
Coffroth, John				2	0	2	4	0	4	7	11	18	13	11	24

Printed by Admin User at 02/28/2012 10:44 AM







# **Student Programs Module**

This section provides Student Programs module sample reports. The sample reports shown on the following pages include:

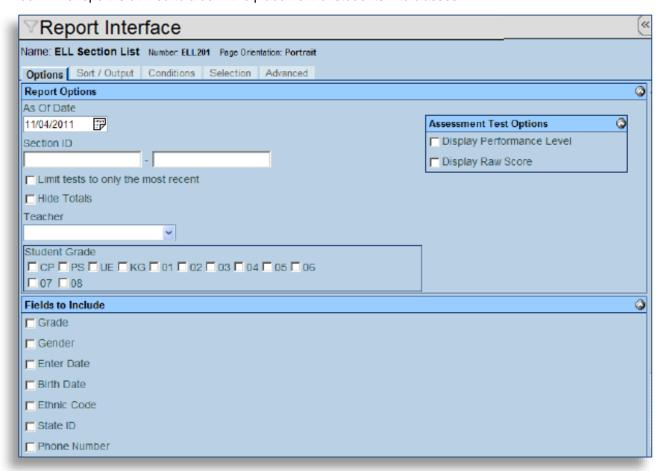
REPORT ID	DESCRIPTION
ELL201	ELL Section List
ELL402	In District Total Semesters
PGM201	Student Program Profile
PGM408	Student Programs List
PGM409	Student Program Summary List
PGM415	Special Education Census
PGM801	Tetra Data Extract



#### **ELL201 – ELL Section List**

PAD Location: Synergy SIS>Student Programs>Reports>List

The ELL201 report prints a list of students sorted by section. The user can select a section ID, range, section IDs or a specific teacher to print. The base report includes student name, test name, administration date and test part headers. Include other fields on the report by selecting checkboxes under fields to include group box. This report is utilized to aide in the placement of students into classes.



### **Report Options:**

As Of Date: Option to run report as of specific date, including prior to the first day of school.

Section ID: Filter report output by entering a section ID to print.

Assessment Test Options: Filter report output to display performance level and/or raw score.

Limit tests to only the most recent: Filter report output to display most recent test taken.

Hide Totals: Filter report output to not display student class totals.

Teacher: Filter report output to include just the selected teacher.

Student Grade: Filter report output to include just the selected grade(s).

Fields to Include: Filter report output to display the selected options.



Part 1 of 1 / Page 1 of 3



Printed by Cissy Horn at 04/20/2011 6:46 PM

## Adams Elementary ELL Section List

Year: 2010-2011 Report: ELL201

							ss Prima	ry Lang	DE	S Curr		DES E		IDEA Cur	rent	IDEA E	nter
Student Name	Grd	Gen	Eth Code	Enter Date	Home Language	Date	Oral	Read	Write Date		Code	Date	Date	Date	Level	Date	Lev
Aaron, Ian	04	M	Hispanic	08/31/2010	Filipino				10/14	/20	S			10/14/2010	05		
Test Name			Admin Date	Listen F	Reading Write Over	all											
ELL			01/11/2010														
Alvarez Saucedo	03	М	Asian - Chinese	08/31/2010	English												$\top$
No Assessme	nt Da	ta															
Avila, Judith F.	01	F	Asian - Chinese	09/06/2010	English												
No Assessme	nt Da	ta															
Avila, Pamela A.	02	F	Asian - Chinese	09/06/2010	English												$\top$
No Assessme																	
Baucom, Samuel	02	м	Black	08/31/2010	English												
No Assessme			J. G.	00/01/2010													
Carranza Maclel,	01	М	Asian - Chinese	08/31/2010	English												_
No Assessme			Asiaii - Oliilese	00/31/2010	Liigiisii												
Dozier, Patrick A.			American Indian	00/21/2010	English												
No Assessme			American mulai	06/31/2010	Eligiisii												
			A-i Ohi	00/04/0040	Factor												-
Escalera, Ruby E No Assessme			Asian - Chinese	08/31/2010	English												
					l=						1					1	
Fernandez Enriqu			Asian - Chinese	08/31/2010	English												
No Assessme																	
Forest, Randy M.			American Indiar	09/01/2010	English												
No Assessme	nt Da	ta															
Garcia Cordova,	03	F	Asian - Chinese	08/31/2010	English												
No Assessme	nt Da	ta															
Gress Domingue:	03	M	Asian - Chinese	08/31/2010	English												$\top$
No Assessme	nt Da	ta															
Gress Domingue:	02	F	Asian - Chinese	08/31/2010	English												
No Assessme	nt Da	ta															
Mestre, Maria	02	F	Hispanic	08/31/2010	English												$\top$
No Assessme	nt Da	ta															
Mimila Hurtado, J	02	F	Hispanic	08/31/2010	English												
No Assessme			,		J												
Moreno, Gerald J	00			08/31/2010	I=											_	

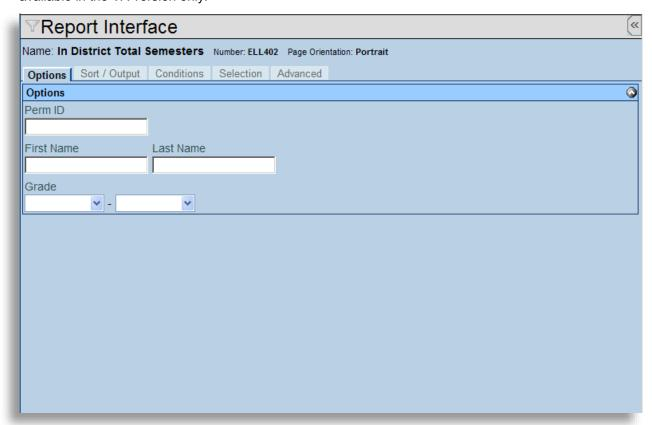
Edupoint School District



#### **ELL402 – In District Total Semesters**

PAD Location: Synergy SIS>Student Programs>Reports>List

The ELL402 report prints the Students listed as in ELL Programs, but whose reported Semesters of ELL services do not match their enrollment, with the missing semester dates. The data to populate this report is available in the VA version only.



## **Report Options:**

Perm ID: Filter report output to include just the specified student attached to the permanent ID.

First Name: Filter report output to include just the students with the specified first name.

Last Name: Filter report output to include just the students with the specified last name.

Grade: Filter report output by grade or range of grades.





# Adams Elementary School In District Total Semesters

Year: 2010-2011 Report: ELL402

						Missing Semeste	rs
Student Name	Perm ID	Gender	Semesters Expected	Semesters in ELL	Date	School Year	Semester
Abbot, Lynn S.	1494585	F	8	3	11/03/2006	2006-2007	Semester 1
					01/24/2007	2006-2007	Semester 1
					03/30/2007	2006-2007	Semester 2
					06/18/2007	2006-2007	Semester 2
					11/02/2007	2007-2008	Semester 1
					01/24/2008	2007-2008	Semester 1
					04/04/2008	2007-2008	Semester 2
					06/13/2008	2007-2008	Semester 2
Adams, Mia	1507181	F	8	3	11/03/2006	2006-2007	Semester 1
					01/24/2007	2006-2007	Semester 1
					03/30/2007	2006-2007	Semester 2
					06/18/2007	2006-2007	Semester 2
					11/02/2007	2007-2008	Semester 1
					01/24/2008	2007-2008	Semester 1
					04/04/2008	2007-2008	Semester 2
					06/13/2008	2007-2008	Semester 2
Adams, Yuri	1533475	М	10	1	11/03/2006	2006-2007	Semester 1
raamo, ram	1000170		.0		01/24/2007	2006-2007	Semester 1
					03/30/2007	2006-2007	Semester 2
					06/18/2007	2006-2007	Semester 2
					11/02/2007	2007-2008	Semester 1
					01/24/2008	2007-2008	Semester 1
					04/04/2008	2007-2008	Semester 2
					06/13/2008	2007-2008	Semester 2
					10/31/2008	2008-2009	Semester 1
					01/23/2009	2008-2009	Semester 1
Alison, Mary R.	1414483	F	4	7	11/03/2006	2006-2009	Semester 1
Alison, Iviary IX.	1414403		4	,	01/24/2007	2006-2007	Semester 1
					03/30/2007	2006-2007	Semester 2
					06/18/2007	2006-2007	Semester 2
Allow Lama A	1450700	F	4	7			
Allay, Lama A.	1458708	Г	4	1	11/03/2006	2006-2007	Semester 1
					01/24/2007	2006-2007	Semester 1
					03/30/2007	2006-2007	Semester 2
A	4.407054		44		06/18/2007	2006-2007	Semester 2
Anderson, James M.	1437251	М	11	0	11/03/2006	2006-2007	Semester 1
					01/24/2007	2006-2007	Semester 1
					03/30/2007	2006-2007	Semester 2
					06/18/2007	2006-2007	Semester 2
					11/02/2007	2007-2008	Semester 1
					01/24/2008	2007-2008	Semester 1
					04/04/2008	2007-2008	Semester 2
					06/13/2008	2007-2008	Semester 2
					10/31/2008	2008-2009	Semester 1
					01/23/2009	2008-2009	Semester 1
					04/02/2009	2008-2009	Semester 2
Atchinson, Polly J.	1541483	F	11	0	11/03/2006	2006-2007	Semester 1
					01/24/2007	2006-2007	Semester 1
					03/30/2007	2006-2007	Semester 2



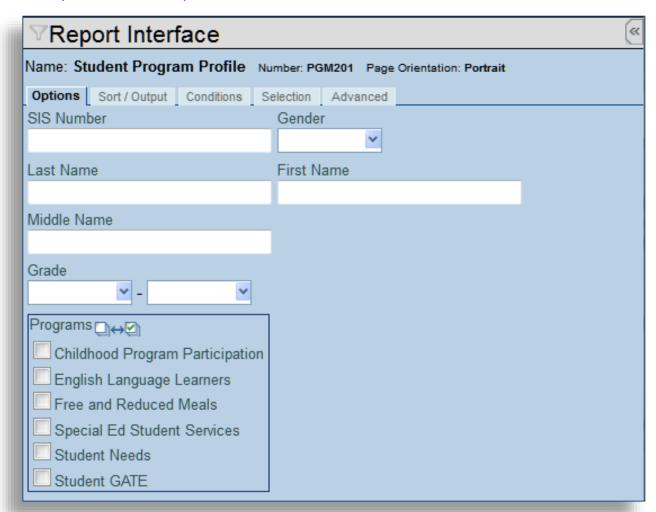
## **PGM201 – Student Program Profile**

PAD Location: Synergy SIS>Student Programs>Reports>Individual

The PGM201 report is a list of all program records for a student

including historical data and exited programs. This report is utilized to review the Programs

and Special Needs on a per student basis.



#### **Report Options:**

SIS Number: Filter report output to include just the selected Student Number

Gender: Filter report output to include just the selected Gender Last Name: Filter report output to include just the selected Name First Name: Filter report output to include just the selected Name Middle Name: Filter report output to include just the selected Name

Grade: Filter report output to include just the selected grade or grade range.

Programs: Filter report output to include just the selected Programs





## Hope High School Student Program Profile

Year: 2011-2012 Report: PGM201

Student Name Test, Carlton T.				Gender M	Grade 10	Track	Address		
Last Name Goes By	Nick I	Name			th Date 11/19/1	1996	5616 S Test Phoenix, A		
Phone		Language  li <b>sh</b>		Code CK O	r Afric		ntry Date 09/19/2011	Leave Date	
District Enter Date 09/19/2011			'						

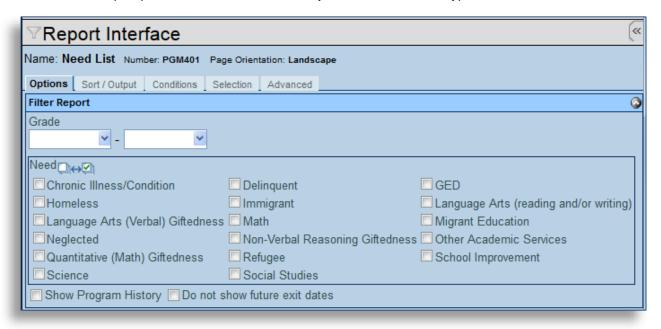
Туре	Need	Entry Date	Program Code	Pgm Grade	Receiving School CDTS	Exit Date	Exit Reason	School
CPP	1	09/19/2011		10	123456000	03/15/2012		Hope High School
ELL		08/28/2012	ELL Monitored (Students Meetin	11		06/28/2013		Hope High School
ELL		09/19/2011	ELL Monitored (Students Meetin	10		08/31/2012		Hope High School
FRM	NCLB Indicator 1	08/28/2012		11		06/28/2013		Hope High School
FRM	NCLB Indicator 1	09/20/2011		10		08/31/2012		Hope High School
SPED	Autism	08/28/2012		11		06/28/2013		Hope High School
SPED	Autism	11/10/2011		10		08/31/2012		Hope High School
NEED	Language Arts (Verbal) Giftedn	08/28/2012	Gifted Program	11	123456000	06/28/2013		Hope High School
NEED	Delinquent	09/19/2011	Student receives Neglected or	10	123456000	06/29/2012	End of school year	Hope High School
NEED	Language Arts (Verbal) Giftedn	09/20/2011	Gifted Program	10	123456000	08/31/2012		Hope High School
GATE	X	08/28/2012	Did not Qualify	11		06/28/2013		Hope High School
GATE	X	10/14/2011	Did not Qualify	10		08/31/2012		Hope High School



#### PGM401 - Need List

PAD Location: Synergy SIS>AZ>Program Info>Reports>List

The PGM401 report prints a list of student needs by student and service type information.



#### **Report Options:**

Grade: Filter report output to include just the selected grade or grade range.

Need: Filters the report by the student need service type.

Show Program History: Filters the report to display all program records for a students.

Do not show future exit dates: Filters the report to hide future exit dates.





## Hope High School Need List

Year: 2010-2011 Report: PGM401

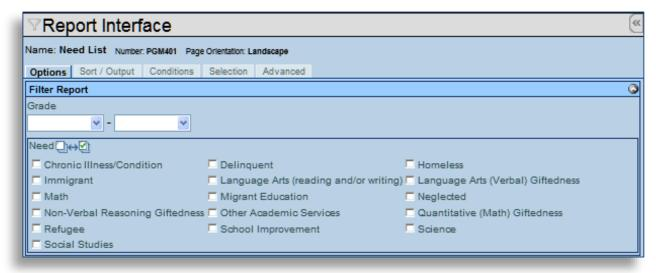
Service Type  Little 1 Reading  Little 1 Reading	Student Name  Abbott, Billy C. (Abernethy, Anne E.) Acevedo, Andrew	Grade	SAIS ID	SIS Number	Service Entry	Sonvice Evit	Evit Bassan
Title 1 Reading	(Abernethy, Anne E.)	12			Oct vice Linky	Service Exit	EXIL REASON
•			0001341311	905483	09/01/2010	06/03/2011	2
	A accorde Andress	10	0001247316	902870	09/01/2010	03/01/2011	2
Title 1 Reading	Acevedo, Andrew	11	0001218156	886630	09/01/2010	06/03/2011	2
Title 1 Reading	(Acevedo, Ashley)	10	0001230477	901830	09/01/2010	03/07/2011	2
Title 1 Reading	Ackley, Brian R.	11	0001346307	913948	09/02/2010	06/03/2011	2
Title 1 Reading	Acosta, Eugene A.	12	0001208627	873921	09/01/2010	06/03/2011	2
Title 1 Reading	Acosta, John A.	11	0020901578	150265	09/01/2010	06/03/2011	2
Title 1 Reading	Acunia, Kenneth O.	10	0001196474	110412	09/01/2010	06/03/2011	2
Title 1 Reading	Adair, Alan W.	11	0001203066	871626	09/01/2010	06/03/2011	2
Title 1 Reading	Adair, Diane N.	10	0001335347	903912	09/01/2010	06/03/2011	2
Title 1 Reading	Adair, Timothy S.	11	0001231272	888621	09/01/2010	06/03/2011	2
Title 1 Reading	(Adams, Albert L.)	11	0001320886	889844	09/01/2010	03/11/2011	2
Title 1 Reading	Adams, Howard T.	12	0001208937	873985	09/01/2010	06/03/2011	2
Title 1 Reading	Adams, Larry A.	11	0001316829	889314	09/01/2010	06/03/2011	2
Title 1 Reading	Adams, Martin C.	11	0001310922	887623	09/01/2010	06/03/2011	2
Title 1 Reading	Adams, Scott M.	12	0001266746	939208	09/01/2010	06/03/2011	2
Title 1 Reading	(Adams, Sean B.)	12	0001303667	877340	09/01/2010	12/17/2010	2
Title 1 Reading	Adams, Stephen J.	10	0001242144	901622	09/01/2010	06/03/2011	2
Title 1 Reading	Adamski, Alan M.	10	0001204834	872035	09/01/2010	06/03/2011	2
Title 1 Reading	Addington, Paula M.	12	0001203206	871686	09/01/2010	06/03/2011	2
Title 1 Reading	Aelvoet, Jesse J.	12	0001267727	944233	09/01/2010	06/03/2011	2
Title 1 Reading	(Aguado, Bobby J.)	10	0001255917	943822	09/01/2010	04/22/2011	2
Title 1 Reading	Aguado, Karen C.	12	0011649182	135319	09/01/2010	06/03/2011	2
Title 1 Reading	Aguilar, Carolyn C.	10	0001270484	902692	09/01/2010	06/03/2011	2
Title 1 Reading	(Aguilar, Kathleen G.)	10	0010984550	132888	09/01/2010	06/03/2011	2
Title 1 Reading	Aguilar, Roger F.	12	0001277812	991071	09/01/2010	06/03/2011	2
Title 1 Reading	Aguilar, Stephen A.	11	0002940544	108367	09/01/2010	06/03/2011	2
Title 1 Reading	Aguirre, Jason K.	12	0001269026	952357	09/01/2010	06/03/2011	2
Title 1 Reading	Aguirre, Mary R.	11	0001269062	952375	09/01/2010	06/03/2011	2
Title 1 Reading	Ahlstrom, Jack M.	11	0001312726	888112	09/01/2010	06/03/2011	2
Title 1 Reading	Ahlstrom, Linda K.	10	0001286102	120451	09/01/2010	06/03/2011	2
Title 1 Reading	Aitchison, Alice E.	12	0001289880	871731	09/01/2010	06/03/2011	2
Title 1 Reading	Aitchison, Karen L.	10	0001331493	902998	09/01/2010	06/03/2011	2
Title 1 Reading	Akagawa, Adam H.	11	0022551726	165923	09/01/2010	06/03/2011	2
Title 1 Reading	Ake, Joshua J.	11	0001319330	889794	09/01/2010	06/03/2011	2
Printed by Admin User at 06/03	/2011 10:59 AM		Edupoint Sch	ool District			Page 1 of



#### PGM402 - Free and Reduced Meals List

PAD Location: Synergy SIS>AZ>Program Info>Reports>List

The PGM402 report prints free and reduced meals list by student, school, and service information.



## **Report Options:**

Grade: Filter report output to include just the selected grade or grade range.

Free/Reduced Meal Codes: Filters the report by a selected service code.





## Hope High School Free and Reduced Meals List

Year: 2010-2011 Report: PGM402

School	Name: Hope High Sc	hool		FRMCode	e: NCLB Indicator 2 (2)
Grade	Student Name	SAIS ID	SIS Number	Service Entry	Service Exit
12	Abbott, Billy C.	0001341311	905483	09/07/2010	06/03/2011
Group T	otal:1				
Report 1	Total: 1				

Printed by Admin User at 06/03/2011 10:59 AM

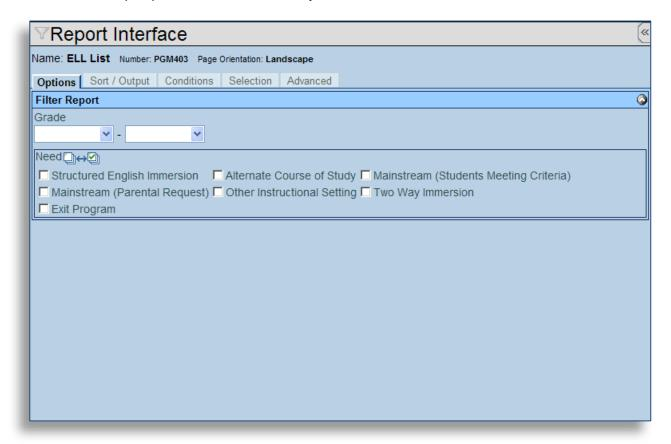
Edupoint School District



#### PGM403 - ELL List

PAD Location: Synergy SIS>AZ>Program Info>Reports>List

The PGM403 report prints an ELL student list by school and service information.



## **Report Options:**

Grade: Filter report output to include just the selected grade or grade range.

Need: Filters the report by the student need service type.





## Hope High School ELL List

Year: 2010-2011 Report: PGM403

School	ol Name: Hope High S	chool					
Grade	Student Name	SAIS ID	SIS Number	Need	Service Entry	Service Exit	Withdrawal Reason
11	Acevedo, Andrew	0001218156	886630	Structured English Immersion (0)	09/01/2010	06/03/2011	
12	Abbott, Billy C.	0001341311	905483	Structured English Immersion (0)	09/06/2010	06/03/2011	
Group	Total: 2						
Report	t Total: 2						

Printed by Admin User at 06/03/2011 10:59 AM

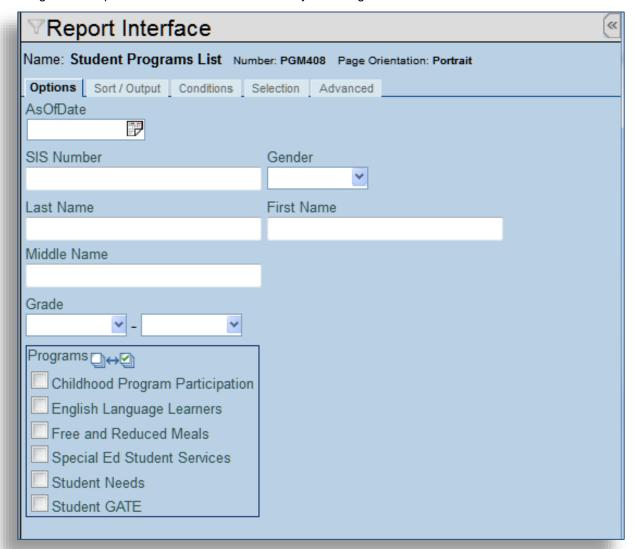
Edupoint School District



## **PGM408 – Student Programs List**

PAD Location: Synergy SIS>Student Programs>Reports>List

The PGM408 report only displays students with programs, either without an exit date or an exit date that is after the choosen "As Of Date" from the report UI. This report is utilized to review the current Programs or Special Needs a student is currently receiving



#### **Report Options:**

As of Date: Filter report output to include only programs on or before the selected date.

If blank, the current date will be used.

SIS Number: Filter report output to include just the selected Student Number.

Gender: Filter report output to include just the selected Gender.

Last Name: Filter report output to include just the selected Name.

First Name: Filter report output to include just the selected Name.

Middle Name: Filter report output to include just the selected Name.

Grade: Filter report output to include just the selected grade or grade range.

Programs: Filter report output to include just the selected Programs.





## Hope High School Student Programs List

Year: 2011-2012 Report: PGM408

Organization: Hope H	High School								
Student Name	SIS Number	Grade	Gender	Туре	Need	Entry Date	Program Code	Pgm Grade	Receiving School CDTS
Test, Carlton T.	997013	10	М	CPP	1	09/19/2011		10	123456000
				ELL		09/19/2011	ELL Monitored (Students Meetin	10	
				FRM	NCLB Indicator 1	09/20/2011		10	
				NEED	Delinquent	09/19/2011	Student receives Neglected or	10	123456000
				NEED	Language Arts (Verbal) Giftedn	09/20/2011	Gifted Program	10	123456000
				GATE	X	10/14/2011	Did not Qualify	10	

Printed by Admin User at 08/17/2012 11:08 AM

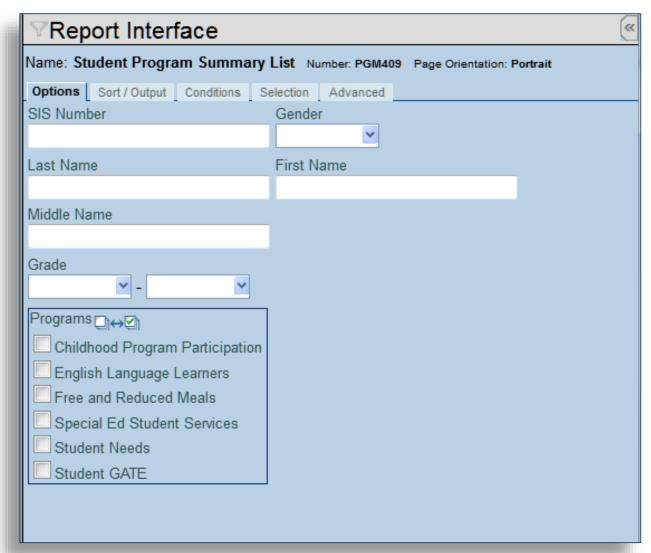
1Synergy School District



## PGM409 - Student Program Summary List

PAD Location: Synergy SIS>Student Programs>Reports>List

The PGM409 report includes the historical and current data in the same format as PGM408. This report is utilized to review the Programs and Special Needs a student or list of students has received, both current and historical.



#### **Report Options:**

SIS Number: Filter report output to include just the selected Student Number

Gender: Filter report output to include just the selected Gender Last Name: Filter report output to include just the selected Name First Name: Filter report output to include just the selected Name Middle Name: Filter report output to include just the selected Name

Grade: Filter report output to include just the selected grade or grade range.

Programs: Filter report output to include just the selected Programs





## Hope High School Student Program Summary List

Year: 2011-2012 Report: PGM409

Organization: Hop	e High School										
Student Name	SIS Number	Grade	Gender	Туре	Need	Entry Date	Program Code	Program Grade	Receiving School CDTS	Exit Date	Exit Reason
Test, Carlton T.	997013	10	М	CPP	1	09/19/2011		10	123456000	03/15/2012	
				ELL		08/28/2012	ELL Monitored (Students Meetin	11		06/28/2013	
				ELL		09/19/2011	ELL Monitored (Students Meetin	10		08/31/2012	
				FRM	NCLB Indicator 1	08/28/2012		11		06/28/2013	
				FRM	NCLB Indicator 1	09/20/2011		10		08/31/2012	
				SPED	Autism	08/28/2012		11		06/28/2013	
				SPED	Autism	11/10/2011		10		08/31/2012	
				NEED	Language Arts (Verbal) Giftedn	08/28/2012	Gifted Program	11	123456000	06/28/2013	
				NEED	Delinquent	09/19/2011	Student receives Neglected or	10	123456000	06/29/2012	End of school yea
				NEED	Language Arts (Verbal) Giftedn	09/20/2011	Gifted Program	10	123456000	08/31/2012	
				GATE	X	08/28/2012	Did not Qualify	11		06/28/2013	
				GATE	X	10/14/2011	Did not Qualify	10		08/31/2012	

Printed by Admin User at 08/17/2012 11:09 AM

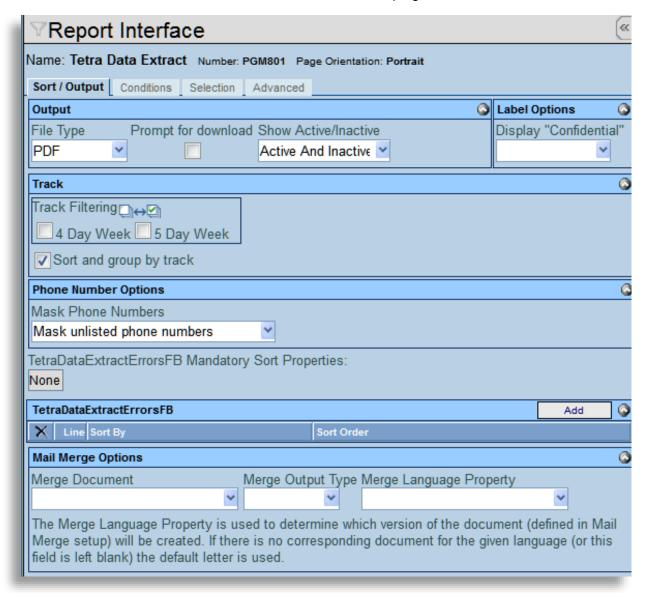
1Synergy School District



#### PGM801 - Tetra Data Extract

PAD Location: Synergy SIS>Student Programs>Reports>Extracts

The PGM801 creates an extract file to use with the Tetra Data program.



#### **Report Options:**

Output: Filter report output to active only, inactive only, or active and inactive, select option to prompt for download if desired, and select from various file type outputs

Label Options: Filter report output to display "Confidential" in the header, footer or header & footer Track: Options for Track filtering and to sort and group by track.

Phone Number Options: Option to mask unlisted phone numbers or show unlisted phone numbers TetraDataExtractErrorsFB: Select to sort by Error (TetraDataExtractErrorsFB.Error), ExtractName (TetraDataExtractErrorsFB.ExtractName), SchoolCode (TetraDataExtractErrorsFB.SchoolCode), SchoolName (TetraDataExtractErrorsFB.SchoolName) and to choose sort order, ascending or descending Mail Merge Options: Select a merge document, merge output type, merge language property (The Merge Language Property is used to determine which version of the document, defined in Mail Merge setup, will be created. If there is no corresponding document for the given language or this field is left blank the default letter is used.)



 Date:
 12/12/2012
 Tetra Data Extract
 Page:
 1 of 1

 Time:
 11:16
 Report:
 PGM801

**Early Childhood** 

Hope High School 273

Begin school processing

Initial IEP

Hope High School 273

Begin school processing

ELL

Hope High School 273

Begin school processing

SPED

Hope High School 273

Begin school processing

Gifted And Support

Hope High School 273

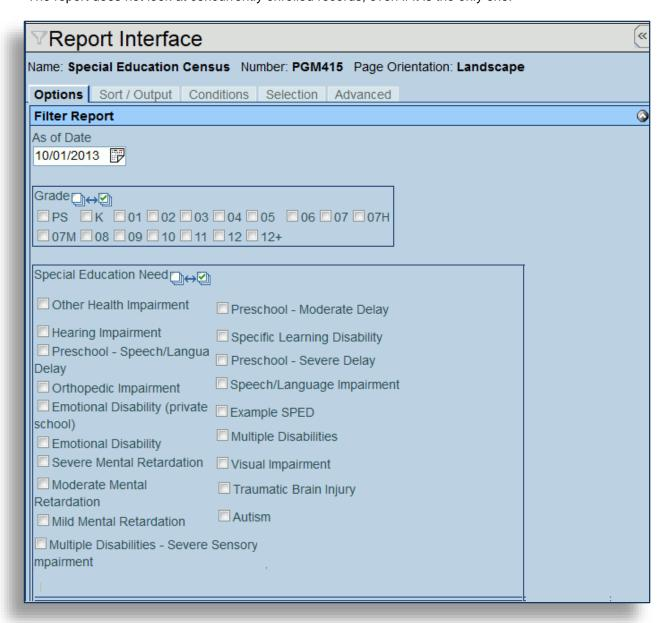
Begin school processing



## **PGM415 – Special Education Census**

PAD Location: Synergy SIS>Student Programs>Reports>List

The PGM415 report provides an unduplicated count of primary federal indicators of students enrolled on a specific date. The student must be currently enrolled and currently in a program to be included on this report. The report does not look at concurrently enrolled records, even if it is the only one.



#### **Report Options:**

As of Date: Includes students enrolled as of a specific date. The default date is October 1st of the current year. You can use it to find the enrollment segment that starts, stops, or crosses over that date.

Grade: Includes students in the selected grade or grades.

Special Education Need: Includes students with the selected need or needs.





#### Hope High School Special Education Census

Unduplicated Count of Students on 04/23/2014

Year: 2013-2014 Report: PGM415


Name	State ID	DOB	Entered	Exited	Category	AgeOnCtDate	Gender	Ethnicity	Race	Grade	ELL	Svc Type
Adams, Martin C.	000131092 2	07/14/1997	03/31/2014	08/29/2014	Α	16	М	NH	W	11	Υ	F
Labianca, Douglas S.	000123351 7	05/24/1997	02/08/2014	08/29/2014	SLD	16	М	NH	W	11	N	Α
Nance, Cynthia	000123964 5	08/29/1997	03/20/2014	08/29/2014	OI	16	F	NH	W	11	Ν	Α
<ul> <li>Zeller, Anastasia</li> </ul>		03/03/1996	02/25/2014	08/29/2014	н	18	F	NH	W	11	N	Α

			500 (11 ) (20 ) (20 )
Hope High School	Age 3-5 Total: 0	Age 6-21 Total: 4	Total: 4

<sup>\*</sup> Marked records indicate that a single primary need was not specified Printed by Admin User at 04/23/2014 11:41 AM

Edupoint School District







## **Survey Module**

This section provides Survey module sample reports. The sample reports shown on the following pages include:

REPORT ID	DESCRIPTION
SRV801	Survey Results

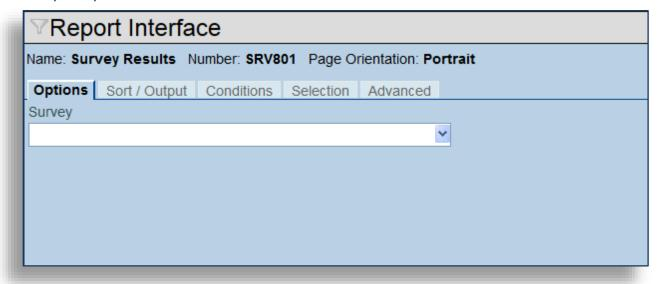


## SRV801 - Survey Results

PAD Location: Synergy SIS>Survey>Reports

The SRV801 report displays details of the selected survey results, including the start and end dates of the survey, total respondents, participants started, and participants that completed the survey. Responses are broken out for each question in raw number and percentage, which includes a bar graph.

**Report Options:** 



Select the desired survey from the drop-down.





**Total Respondents** 

# Hope High School Survey Results

Year: 2013-2014 Report: SRV801

0.80%

8

Volunteer Opportunities
-------------------------

Start 03/20/2014	End 03/21/2014	Total Respondents 10	Participants Started 0	Participants Completed 10
Career day		Total I	Responses	Percent of Tota
l can partici	pate in the classroom.		1	0.10%
I can send s	supplies.		3	0.30%
l can partici	pate in the classroom.		1 💻	0.10%
I can send s	supplies.		3	0.30%
Total Not A	nswered		2	0.20%

Springfest art project	Total Responses	Percent of Total
I can participate in the classroom.	4	0.40%
l can send supplies.	1 -	0.10%
Total Not Answered	5	0.50%
Total Respondents	5	0.50%

Exploration Fridays	Total Responses	Percent of Total	
Yes	9	0.90%	
No	1	0.10%	
Total Not Answered	0	0.00%	
Total Respondents	10	100.00%	

Springfest Art Auction	Total Responses	Percent of Total
Yes	9	
No	0	0.00%
Total Not Answered	1 -	0.00%
Total Respondents	9	0.90%

100th Day Olympics	Total Responses	Percent of Tota
Yes	9	
No	1 💻	0.10%
Total Not Answered	0	0.00%
Total Respondents	10	100.00%

Printed by Admin User at 04/23/2014 9:13 AM

Edupoint School District







### **System Module**

This section provides System module sample reports. The sample reports shown on the following pages include:

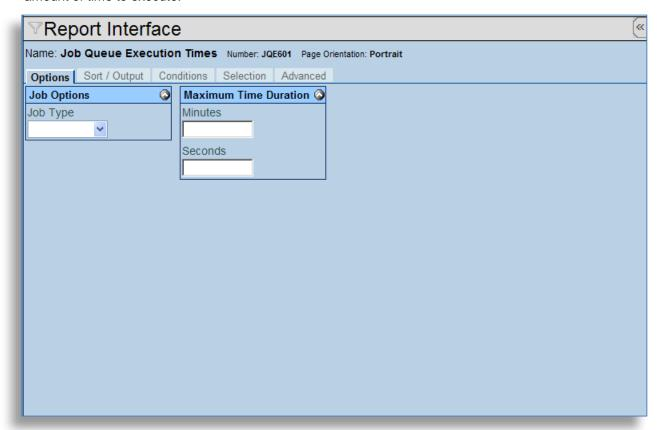
REPORT ID	DESCRIPTION
JQE601	Job Queue Execution Times
JQE602	Jobs by Hour
JQE603	Jobs by Type
PAD601	PAD Security
PAD602	User PAD Security
PAD603	Business Object Security
PAD604	User Business Object Security
PRF601	User Performance Statistics
REV401	User Group User List
REV402	User List



#### **JQE601 – Job Queue Execution Times**

PAD Location: Synergy SIS>System>Job Queue>Reports>Summary

The JQE601 report prints a summary count of report execution times along with an analysis of usage time. Options may be chosen to limit the report to only certain job types and/or processed jobs that take a certain amount of time to execute.



#### **Report Options:**

Job Options: Filter report output to include processed jobs based on job type.

Maximum time Duration: Filter report output to include processed jobs based on maximum time duration of minutes and/or seconds.





Printed by Admin User at 06/10/2011 10:06 AM

## Hope High School Job Queue Execution Times

Year: 2010-2011 Report: JQE601

TotalTime Count Overall Threshold	
00:00:00 237 5.22% 5.22%	
00:00:01 1263 27.83% 33.05%	
00:00:02 812 17.89% 50.95%	
00:00:03 190 4.19% 55.13%	
00:00:04 90 1.98% 57.12%	
00:00:05 91 2.01% 59.12%	
00:00:06 115 2.53% 61.66%	
00:00:07 121 2.67% 64.32%	
00:00:08 108 2.38% 66.70%	
00:00:09 94 2.07% 68.77%	
00:00:10 71 1.56% 70.34%	
00:00:11 59 1.30% 71.64%	
00:00:12 53 1.17% 72.81%	
00:00:13 60 1.32% 74.13%	
00:00:14 52 1.15% 75.28%	
00:00:15 41 0.90% 76.18%	
00:00:16 32 0.71% 76.88%	
00:00:17 36 0.79% 77.68%	
00:00:18 22 0.48% 78.16%	
00:00:19 19 0.42% 78.58%	
00:00:20 32 0.71% 79.29%	
00:00:21 23 0.51% 79.79%	
00:00:22 16 0.35% 80.15% Threshold:	80%
00:00:23 24 0.53% 80.67%	
00:00:24 20 0.44% 81.12%	
00:00:25 22 0.48% 81.60%	
00:00:26 18 0.40% 82.00%	
00:00:27 21 0.46% 82.46%	
00:00:28 13 0.29% 82.75%	
00:00:29 8 0.18% 82.92%	
00:00:30 8 0.18% 83.10%	
00:00:31 21 0.46% 83.56%	
00:00:32 14 0.31% 83.87%	
00:00:33 10 0.22% 84.09%	
00:00:34 5 0.11% 84.20%	
00:00:35 9 0.20% 84.40%	
00:00:36 13 0.29% 84.68%	
00:00:37 16 0.35% 85.04%	
00:00:38 10 0.22% 85.26%	
00:00:39 11 0.24% 85.50%	
00:00:40 13 0.29% 85.79%	
00:00:41 13 0.29% 86.07%	
00:00:42 6 0.13% 86.21%	

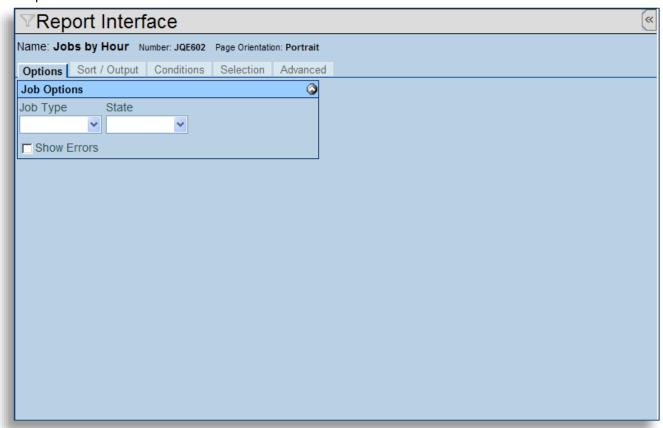
Edupoint School District



#### JQE602 - Jobs by Hour

PAD Location: Synergy SIS>System>Job Queue>Reports>Summary

The JQE602 report prints a summary count of jobs by the hour of the day that they were processed along with the state (status) of the report as it finished the process. The report output also includes a grand total of the processes.



#### **Report Options:**

Job Options: Filter report output to include processed jobs based on job type.

State: Filter report by state (status).





# Hope High School Jobs by Hour

Year: 2010-2011 Report: JQE602

Hour	State	Count
2 AM	Complete	946
7 AM	Complete	33
8 AM	Complete	36
9 AM	Complete	68
10 AM	Complete	89
11 AM	Complete	75
0 PM	Complete	84
1 PM	Complete	67
2 PM	Complete	90
3 PM	Complete	123
4 PM	Complete	68
5 PM	Complete	26
6 PM	Complete	8
7 PM	Complete	13
8 PM	Complete	10
9 PM	Complete	2
10 PM	Complete	10
		4740

Total Jobs: 1748

Printed by Admin User at 06/10/2011 10:07 AM

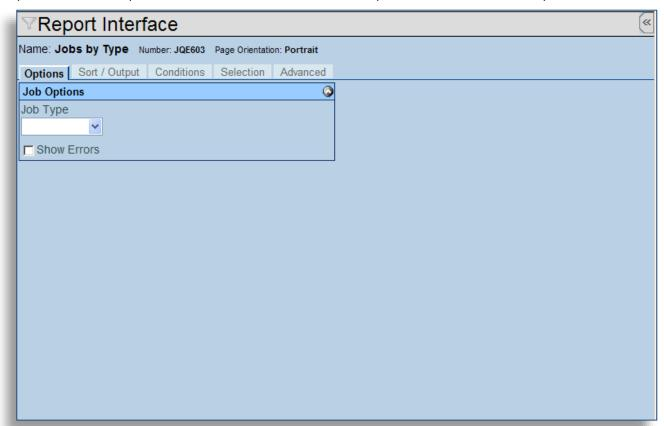
Edupoint School District



#### JQE603 - Jobs by Type

PAD Location: Synergy SIS>System>Job Queue>Reports>Summary

The JQE603 report produces a summary list of processes by job type. The output includes the name of the process, the description, and the count. A total count is also provided at the end of the report.



#### **Report Options:**

Job Options: Filter report output to include processed jobs based on job type.





### Hope High School Jobs by Type

Year: 2010-2011 Report: JQE603

JobID	Desc	Count	Errors
ADM475	Average Daily Membership	8	1
ADM601	Cumulative ADM/Absence Rate Report	5	
ADM602	Student Count Report	4	
ADM640	Current Year ADM	2	
ADM675	Average Daily Membership Summary	10	2
ADS201	Student Discipline Profile	2	
ADS401	Student Discipline Listing	3	
ADS402	Student Demerit List	1	
ADS403	Discipline Disposition List	4	
ADS601	Discipline Summary by Grade	1	
ADS602	Discipline Summary by Ethnic Code	1	
ATD201	Daily Attendance Profile	7	
ATD202	Daily Attendance Minutes Profile	9	
ATD401	Daily Student Absence Totals	6	
ATD402	Daily Attendance List	6	
ATD403	Daily Absent List	19	
ATD404	Daily Tardy List	8	
ATD405	Daily Perfect Attendance List	2	
ATD406	Daily Student List by Attendance	4	
ATD407	End Of Year Attendance List	5	
ATD412	Student Gain Loss	4	
ATD413	Class Reduction Summary	2	
ATD414	Student Days Enrolled	1	
ATD601	Daily Attendance Summary	9	
ATD603	Monthly ADA Detail	20	
ATD604	Monthly ADA Summary	3	
ATD605	Cumulative Enrollment Totals	6	
ATD606	Monthly School Enrollment Report	1	
ATD608	Monthly ADM Summary	4	
ATP201	Period Student Attendance Profile	4	
ATP401	Period Attendance List	3	
ATP402	Period Student Absence Totals	3	
ATP403	Period Perfect Attendance List	2	
ATP404	Period Class Attendance List	11	
ATP405	Period Student List by Attendance	3	
ATP406	Period Class Attendance Form	7	
ATP407	Period Attendance Gaps By Teacher	1	
ATP408	Period Attendance Gaps	2	
ATP409	Period Absence Count	8	
ATP410	Summer Attendance Report	14	
ATP602	Period Sections Missing Attendance List	3	
ATP603	Positive Attendance Summary	1	
ATP604	Positive Attendance Audit	1	
ATP605	Positive Attendance Totals	1	
ATP606	Positive Attendance Summary Extended	4	
ATP607	Positive Attendance Audit Extended	1	

Printed by Admin User at 06/10/2011 10:11 AM

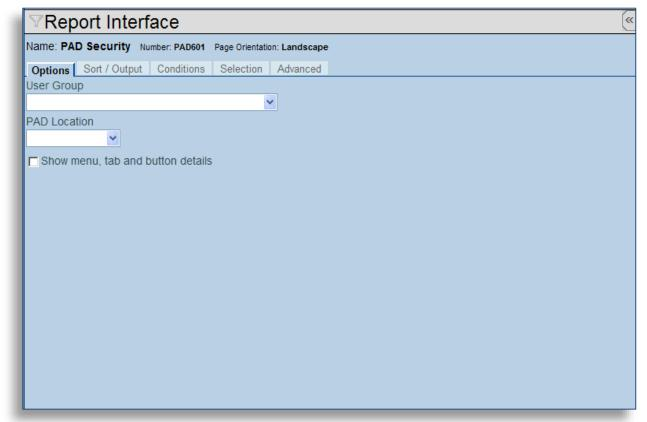
Edupoint School District



#### PAD601 - PAD Security

PAD Location: Synergy SIS>System>Security>Reports>Summary

The PAD601 PAD Security report prints PAD Security detail by user group and screen/report.



#### **Report Options:**

Sort/Output Options:

User Group: Filter report output to show only the selected User Group.

PAD Location: Filter report output to show only the selected PAD Location.

Show menu, tab, and button details: Filter report to include menu, tab, and button details from PAD Security.



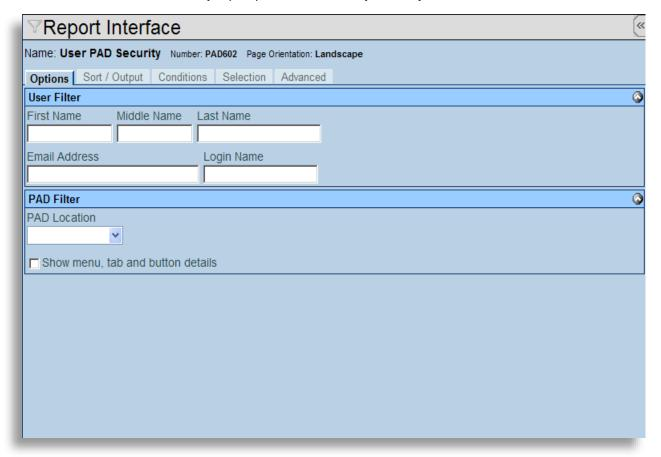
#### Hope High School Year: 2010-2011 **PAD Security** Report: PAD601 Role - Genesis User Role - Office Staff Role - Admin Role - Assistant Principal Role - Assistant Superintendant Role - Clerk Role - Principal Role - Teacher Elementary Role - Teacher Secondary Role - Nurse Role - IT2 Role - IT PAD Update Student Course History Relink Selected Periods (Menu) Remove CHS records that no longer tie to Process (Button) Update Course History (Tab) Student School Attended History Edit Data (Menu) Schools Attended (Tab) Student Service Learning Edit Data (Menu) Reports (Menu) Service Learning Profile (Menu) Report Preferences (Menu) Service Learning (Tab) Student Course History Verified Credit Upda Process (Button) Student CTE Edit Data (Menu) Update Student CTE Data (Menu) Update Student CTE Update Student CTE Data (Button) Update Student CTE (Tab) Discipline Yes Yes Yes Yes Yes Yes Reports Yes Individual (ADS201) Student Discipline Profile (ADS403) Discipline Disposition List (ADS402) Student Demerit List (ADS401) Student Discipline Listing Summary (ADS602) Discipline Summary by Ethnic (ADS601) Discipline Summary by Grade Printed by Admin User at 06/10/2011 10:15 AM Page 45 Edupoint School District



#### PAD602 - User PAD Security

PAD Location: Synergy SIS>System>Security>Reports>Summary

The PAD602 User PAD Security report prints PAD Security detail by user.



#### **Report Options:**

First Name: Filter report output to include just the users with the specified first name.

Middle Name: Filter report output to include just the users with the specified middle name.

Last Name: Filter report output to include just the users with the specified last name.

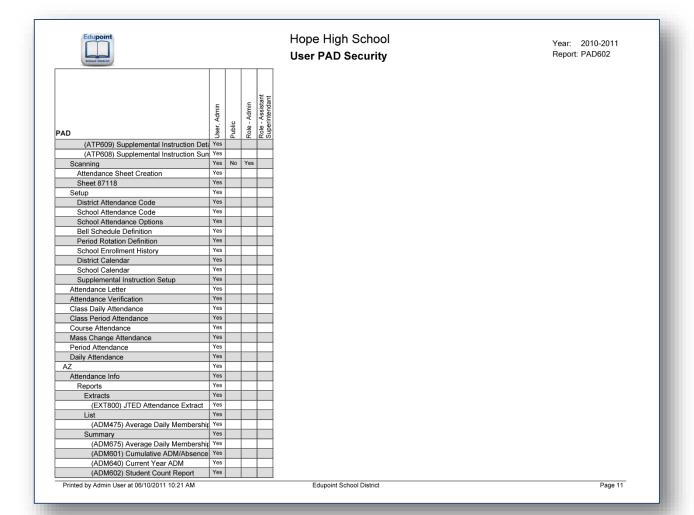
Email Address: Filter report output to include just the user with the specified email address.

Login Name: Filter report output to include just the user with the specified login name.

PAD Location: Filter report output to show only the selected PAD Location.

Show menu, tab, and button details: Filter report to include menu, tab, and button details from PAD Security.



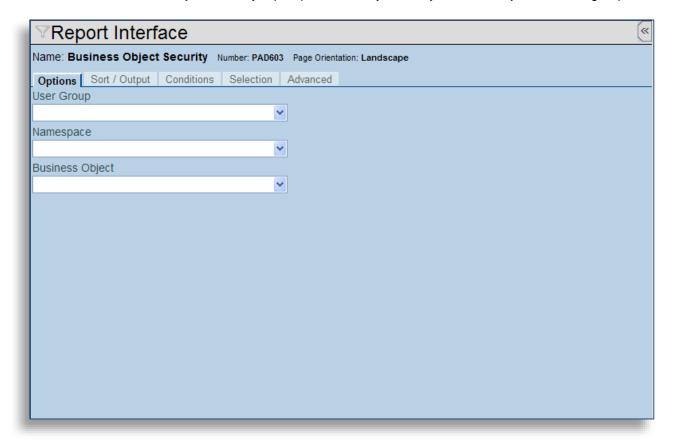




#### PAD603 - Business Object Security

PAD Location: Synergy SIS>System>Security>Reports>Summary

The PAD603 Business Object Security report prints security detail by business object and user group.



#### **Report Options:**

User Group: Filter report output to show only the selected User Group. Name Space: Filter report output to show only the selected Namespace.

Business Object: Filter report output to show only the selected Business Object.





## Hope High School Business Object Security

Year: 2010-2011 Report: PAD603

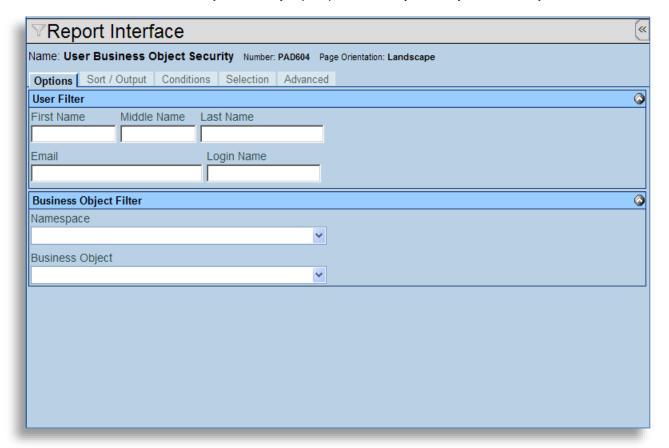
Business Object				Public					Role - Admin	
	U	Α	D	ΑP	ov	U	Α	D	ΑP	ov
K12.School						T				
K12.SchoolGrade	Г		П			Г	Г	П		
K12.SIFStudent	Г					Г				
K12.Staff	Т	П	П			Т	Г	П		
K12.StaffDepartment										
K12.StaffFindList	Т	Г	П			Т	Г	П		
K12.StaffFindSelect	Г					T				
K12.StaffRole	Г	П	П			Т	Г	П		
K12.StaffSchoolYear										
K12.StaffSectionGrid	Г	Г	П			Т	Г	П		
K12.StaffUI										
K12.Student	V	Ν	N		$\overline{}$	Ιυ	Y	Υ		
K12.StudentAttachDoc	Г					Г				
K12.StudentEnrollmentRestrictionOrganization	Т		П			Т	Г	П		
K12.StudentEnrollmentRestrictionSchoolType						Г				
K12.StudentPhoneNumber	Г	П	П			Т	Г	П		
K12.StudentSibling						Г				
K12.StudentUI	Г	П	П			Г	Г	П		
K12.AccommodationInfo.StudentAccommodationPlan						T				
K12.AccommodationInfo.StudentAccommodationPlanG	Г	П	П			Т	Г	П		
K12.AccommodationInfo.StudentAccommodationPlanG										
K12.AccommodationInfo.StudentAccommodationPlanU	Т	Г	П			Т	Г	П		
K12.AccommodationInfo.StudentClassroomAccommod										
K12.AccommodationInfo.StudentTestAccommodation	Т	П	П		$\overline{}$	Т	Г	П		
K12.AccommodationInfo.StudentTestCategory						T				
K12.AccommodationInfo.StudentTestingAccommodation	Т	П	П		-	Т	Г	П		
K12.AccommodationInfo.Reports.AccommodationRI						t				
K12.AccommodationInfo.Reports.ClassroomAccommod		П	П		-	т	Г	П		
K12.AccommodationInfo.Reports.SectionClassrooomA	-					t				
K12.AccommodationInfo.Reports.StudentClassroomAc	+-	П	П			Т	Г	П		
K12.AccommodationInfo.Setup.DistrictAccommodation	4					t				
K12.AccommodationInfo.Setup.TestAccClassAcc		П	П		-	т	Т	П		
K12.AccommodationInfo.Setup.TestAccommodation						t				
K12.AccommodationInfo.Setup.TestAccommodationUI	Т					Т				
K12.AccommodationInfo.Setup.TestCategory	t					t				



#### PAD604 - User Business Object Security

PAD Location: Synergy SIS>System>Security>Reports>Summary

The PAD604 User Business Object Security report prints security detail by business object and user.



#### **Report Options::**

First Name: Filter report output to include just the users with the specified first name.

Middle Name: Filter report output to include just the users with the specified middle name.

Last Name: Filter report output to include just the users with the specified last name.


Email Address: Filter report output to include just the user with the specified email address.

Login Name: Filter report output to include just the user with the specified login name.

Name Space: Filter report output to show only the selected Namespace.

Business Object: Filter report output to show only the selected Business Object.



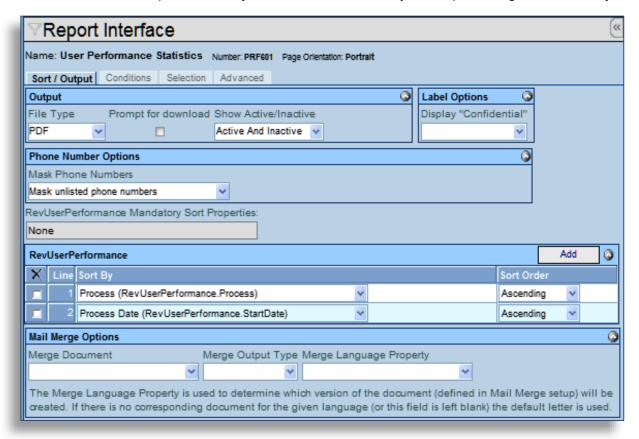




#### PRF601 – User Performance Statistics

PAD Location: Synergy SIS>System>User>Reports

The PRF601 report produces an analysis of the process time for "Scrolling Forward" and "Scrolling Backward." These two processes may be used to see how the system is performing on different days.



#### **Report Options:**

Output: Filter report output to active only, inactive only, or active and inactive, select option to prompt for download if desired, and select from various file type outputs

Label Options: Filter report output to display "Confidential" in the header, footer or header & footer Track: Options for Track filtering and to sort and group by track.

Phone Number Options: Option to mask unlisted phone numbers or show unlisted phone numbers

RevUserPerformance: Select to sort by Process (RevUserPerformance.Process), Duration (RevUserPerformance.Duration), Process Date (RevUserPerformance.StartDate) and to choose sort order, ascending or descending

Mail Merge Options: Select a merge document, merge output type, merge language property (The Merge Language Property is used to determine which version of the document, defined in Mail Merge setup, will be created. If there is no corresponding document for the given language or this field is left blank the default letter is used.)





## Hope High School User Performance Statistics

Year: 2010-2011 Report: PRF601

Process: Scroll backward

	Num	ber	of	Second	ls
--	-----	-----	----	--------	----

Process Date	<u>Count</u>	<u>Average</u>	<u>Minimum</u>	<u>Maximum</u>
04/25/2007	1	0.344	0.344	0.344
05/02/2007	7	0.563	0.203	1.781
05/03/2007	1	0.547	0.547	0.547
05/30/2007	1	0.281	0.281	0.281
06/29/2007	1	0.406	0.406	0.406

Printed by Admin User at 06/10/2011 10:26 AM

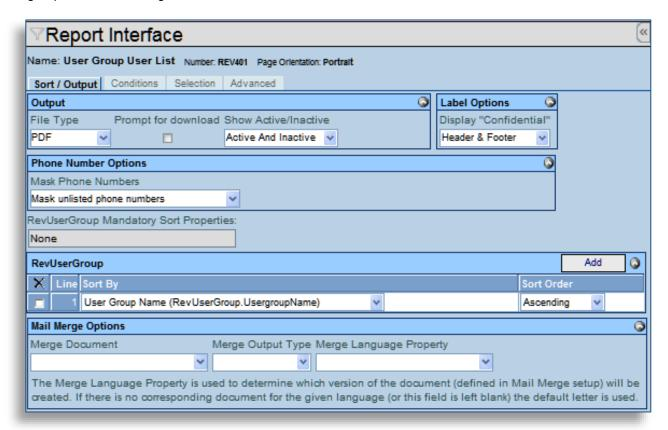
Edupoint School District



#### **REV401 – User Group User List**

PAD Location: Synergy SIS>System>User>Reports

The REV401 report produces a list of users by their user role, login name, email address, and the menu group that user is assigned.



#### **Report Options:**

Output: Filter report output to active only, inactive only, or active and inactive, select option to prompt for download if desired, and select from various file type outputs

Label Options: Filter report output to display "Confidential" in the header, footer or header & footer Track: Options for Track filtering and to sort and group by track.

Phone Number Options: Option to mask unlisted phone numbers or show unlisted phone numbers

RevUserGroup: Select to sort by User Name (RevUser.FormattedName), Login Name (RevUser.LoginName), User Group Name (RevUserGroup.UsergroupName), Email (RevUser.Email), Use Menu Group (RevUserGroupUser.UseMenuGroup), and to choose sort order, ascending or descending

Mail Merge Options: Select a merge document, merge output type, merge language property (The Merge Language Property is used to determine which version of the document, defined in Mail Merge setup, will be created. If there is no corresponding document for the given language or this field is left blank the default letter is used.)





### Hope High School User Group User List

Year: 2010-2011 Report: REV401

#### - CONFIDENTIAL -

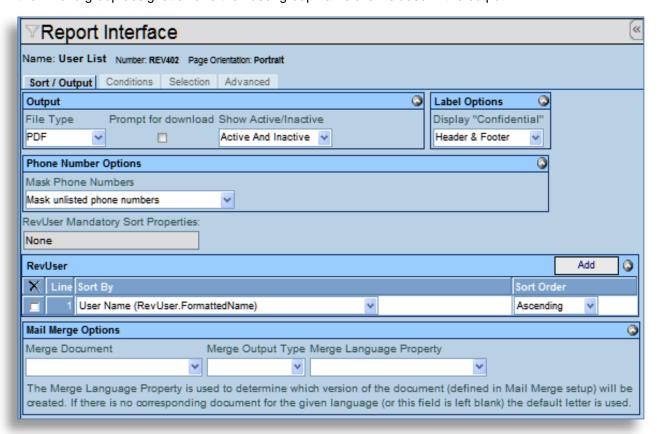
pec1 pec mith h2 pates ungbluth freund awilliams epting mox aum	S	
pec mith h2 pates ungbluth freund awilliams epting mox aum	S	
nith h2 pates ungbluth freund awilliams epting mox aum	S	
bates ungbluth freund awilliams epting mox aum	s	
pates ungbluth freund awilliams epting mox aum	s	V V
ungbluth freund awilliams epting nox aum		<ul><li>✓</li><li>✓</li><li></li></ul>
ungbluth freund awilliams epting nox aum		<ul><li>✓</li><li>✓</li><li></li></ul>
reund awilliams epting nox aum		
awilliams epting nox aum		
epting nox aum		
mox aum		
aum		✓
		<b>✓</b>
		<b>✓</b>
ılia	jweathers@edupoint.com	<b>✓</b>
ncgrew		<b>✓</b>
<i>I</i>		<b>✓</b>
jones		<u> </u>
oross		<b>✓</b>
nedges		<u> </u>
vilson		<u> </u>
norn		
ser30		<b>✓</b>
nall		<u> </u>
)		<b>✓</b>
С		<b>✓</b>
chaeffer		<b>✓</b>
narker		<b>✓</b>
dmin		<b>✓</b>
daily	sdaily@edupoint.com	<b>✓</b>
vinnie		<u> </u>
/onka		<u></u>
mt		<u></u>
dmin		<b>✓</b>
	jones jones pross nedges vilson norn ser30 nall o c chaeffer narker dmin daily vinnie /onka mt	ijones pross pross predges virison prorn per30 pall po pc pc pc pc pc pc pc pc pc pc pc pc pc



#### REV402 - User List

PAD Location: Synergy SIS>System>User>Reports

The REV402 report produces a list of Synergy SIS users in alpha order. The user's name, e-mail address, their menu group designation and their user group name are included in the output.



#### **Report Options:**

Output: Filter report output to active only, inactive only, or active and inactive, select option to prompt for download if desired, and select from various file type outputs

Label Options: Filter report output to display "Confidential" in the header, footer or header & footer

Track: Options for Track filtering and to sort and group by track.

Phone Number Options: Option to mask unlisted phone numbers or show unlisted phone numbers

RevUserGroup: Select to sort by User Name (RevUser.FormattedName), Login Name (RevUser.LoginName), User Group Name (RevUserGroup.UsergroupName), Email (RevUser.Email), Use Menu Group (RevUserGroupUser.UseMenuGroup), and to choose sort order, ascending or descending

Mail Merge Options: Select a merge document, merge output type, merge language property (The Merge Language Property is used to determine which version of the document, defined in Mail Merge setup, will be created. If there is no corresponding document for the given language or this field is left blank the default letter is used.)






# Hope High School User List

Year: 2010-2011 Report: REV402

#### - CONFIDENTIAL -

User Name	Login Name	Email	Use Menu Group	User Group Name
Aderson, Gordon	test			occ. Group Hamo
andrews, Mark	test2			
Bates, Sharon	sbates			Role - Genesis User
bates, Sharon	Spales		V	Role - Admin
Paumaartnar laa	ihaum			Update - District
Baumgartner, Joe	jbaum		✓	Role - Admin
D	1-1-0			Update - District
Beverlin, Casey	tch6		<b>✓</b>	Update - Adams Elementary
				Role - Teacher Elementary
Borgen, Jessica	clerk		<b>✓</b>	Role - Clerk
			_	Update - District
Breidinger, Katherine	kb		<b>✓</b>	Role - Admin
				Update - District
Bross, Charlie	cbross		<b>✓</b>	Role - Admin
				Update - District
Builder, Bob	Bob		<b>✓</b>	Role - Teacher Secondary
				Update - Hope High School
Carroll, Natalie	tch		✓	Update - Adams Elementary
				Role - Teacher Elementary
Case, Tester	testc		<b>✓</b>	Role - IT2
				Update - Hope High School
Chamberlain, Joan	jec		<b>✓</b>	Role - Admin
				Update - District
Daily, Stephanie	sdaily	sdaily@edupoint.com	<b>✓</b>	Role - Admin
				Update - District
				Role - Teacher Secondary
Dingle, Jason	jdingle		<b>✓</b>	Role - Office Staff
				Update - Adams Elementary
				Role - Teacher Elementary
Epting, Kerstin	kepting		<b>✓</b>	Role - Genesis User
			_	Role - Admin
				Update - District
Explorer, Dora	dora	p	<b>✓</b>	Update - Adams Elementary
		•		Role - Teacher Elementary
avia, Sue	spec		<b>✓</b>	Report Card Specialist - Art
,			ت	Update - Adams Elementary
reund, April	afreund		<b>✓</b>	Role - Genesis User
, , , , , , , , , , , , , , , ,			•	Role - Admin
				Update - District
Fry, Erin	tch5		<b>✓</b>	Update - Adams Elementary
. , ,	tono		V	Role - Teacher Elementary
Fuller, Rebecca	tch3			Update - Adams Elementary
uner, Nebecca	tono			Role - Teacher Elementary
Cordnor David	gordnord			•
Gardner, David	gardnerd			Role - Teacher Secondary
Grayson, Nicolas	tchadmin			Update - Adams Elementary
_				Role - Teacher Elementary
Green, Tom	TGreen			







### **Test History Module**

This section provides Test History module sample reports. The sample reports shown on the following pages include:

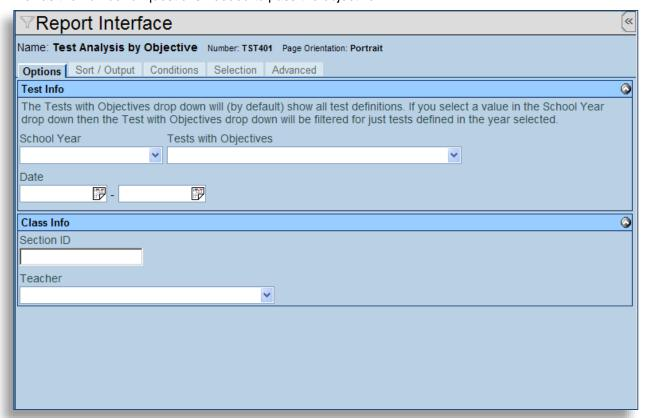
REPORT ID	DESCRIPTION
TST401	Test Analysis by Objective
TST402	Test Responses
TST403	Class Test Analysis
TST404	Student List Missing Test



#### TST401 - Test Analysis by Objective

PAD Location: Synergy SIS>System>Test History>Reports>List

The TST401 report may be used by a teacher to determine which objectives will need to be retaken. The report is sorted by teacher, section, test and test date. There is an objective legend that shows a description of each objective with an associated order number. The report displays the number of possible questions as well as the number of questions needed to pass the objective.



#### **Report Options:**

Test: Filter report output for selected test.

Date: Include test information that falls within the date range indicated.

Class Info- Section ID: Filter report output to include just the selected section ID.

Teacher: Filter report output to include just the selected teacher.





#### Franklin East Test Analysis by Objective

Year: 2007-2008 Report: TST401

Teacher: VIIIa, Mar	anatha			S	ectio	n ID:	002	4		Te	st F	rank	IIn 2nd. Grade Language	Da	ate:	08/20/2007	Part 1 of 1	Obl	Tot	Dir
Student	Perm ID Grd	1	2	3	4	5	6	7	8	9	10	11	12					Psá	Scr	
	Number Possible	3	3	3	3	3	3	3	3	3	3	3	3					12	36	
	Needed to Pass	2	- 2	- 2	2	- 2	- 2	2	2	- 2	- 2	- 2	2						24	
Adamson, Emmeline		3	2	3	2	2	3	3	3	3	3	3	3					12		
Allenson, Alexiandra i		3	2	3	3	2	3	0	2	2	3	3	3					- 11		8
Anderson-Periz, Sam		3	3	3	3	2	2	0	0	1	3	1	3					8		-6
Braden, Marie P.	1620006 02	3	1	2	3	2	3	2	1	0	1	0	1					6	19	
Broggies, Britainey A.		2	- 1	3	3	3	2	3	3	3	3	3	3					- 11	32	8
Brunson, Avery P.	1780008 02	3	3	3	3	3	3	3	3	3	3	3	3						36	
Burch, Jarmeson S.	1760003 02	3	1	2	2	2	2	2	3	3	3	3	2					11	28	-
Dantry, Sabrina R.	1890006 02	3	2	3	3	3	2	2	3	3	3	2	3					12	32	1
Gardmoore, Jason M.	1630009 02	3	2	3	3	1	3	3	3	3	3	3	3					11	33	9
Hartley, Cobl L.	1880003 02	3	- 1	- 1	2	1	0	-1	1	- 1	2	3	2					5	18	
Harvey, Lucindia E.	1760004 02	3	3	3	3	3	3	3	3	3	3	3	3					12	36	10
Hibbard, Teresa L.	1620002 02	3	3	3	2	2	3	2	2	2	3	- 1	3					11	29	8
Hoppernal, Corey B.	2000008 02	3	1	2	3	3	2	2	3	3	3	3	3					- 11	31	8
Lengromt, Bric P.	1760002 02	3	3	3	3	2	1	2	3	2	3	3	3					11	31	8
Masstrony, Drummer	F1800008 02	2	0	2	3	3	3	3	3	2	3	3	2					11	29	- 8
Monttereyun, Nave X.	1760007 02	3	2	3	3	3	3	2	3	3	3	3	3					12	34	9
Moone, Natalla M.	1870004 02	3	1	3	2	2	2	0	0	0	1	0	2					6	16	-
Nittman, Etrica	1600007 02	3	3	3	3	3	3	3	3	3	3	3	3					12	36	10
Nixsone, Peter M.	1860003 02	3	0	2	3	2	2	3	3	2	3	3	2					11	28	
Park, Trisha B.	1770003 01	2	0	- 1	2	0	2	1	0	2	2	0	2					6	14	-
Robbertson, Harry F.		3	1	3	3	3	2	3	3	3	3	3	3					11	33	-
Romtersel, Henrietta		3	3	3	3	3	3	3	3	3	3	3	3					12	36	
Spears, Amanda R.	1740004 02	3	1	3	2	3	3	3	1	0	0	1	3					7		
Vebber, Sabrina E.	1610000 02	3	1	3	3	3	3	1	1	2	2	3	3					9	28	
	assed Objective	24	12	22	24	21	22	18	17	19	21	18	23					_	20	Ī
	sed Objective %	100	50	92	100	88	92	75	71	79	88	75	96							

- Objective Legend

  1 Identify Nouns in a Sentence
- 4 Distinguish Adjectives in a Sentence
- 7 Correct Subject Verb Agreement
- 10 Capitalization of First Letter of a Sentence
- 2 Correct Plural Nouns
- 5 First Person Pronouns in a Sentence
- 8 Capitalization of Pronoun "F
- 11 Uses Period & Question Mark Correctly
- 3 Distinguish Verbs in a Sentence
- 6 Third Person Pronouns in a Sentence
- 9 Capitalization of First Letter of a Proper Name
- 12 Avoid Double Negative

Printed by Thomas Boatman at 03/04/2008 3:31 PM

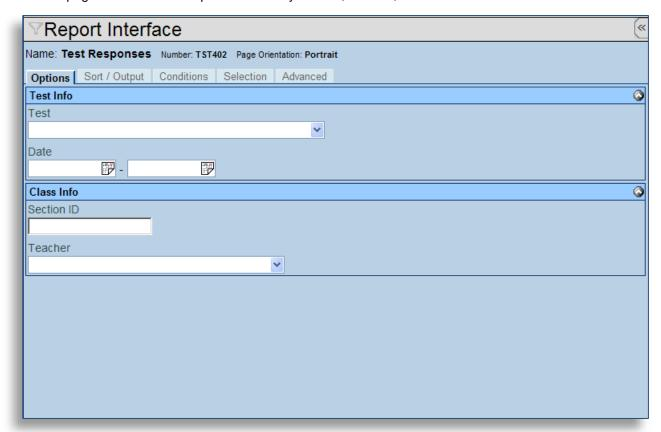
Mesa Public Schools



#### TST402 - Test Responses

PAD Location: Synergy SIS>System>Test History>Reports>List

The TST402 report may be used by a teacher to review the test responses, and view a list of students with all the questions for a given test. A column for number of correct answers is provided and also displays the students percentage score for the test. The report supports tests with any number of questions and will roll to a new page if needed. The report is sorted by section, teacher, test and test date.



#### **Report Options:**

Test: Filter report output for selected test.

Date: Include test information that falls within the date range indicated.

Class Info- Section ID: Filter report output to include just the selected section ID.

Teacher: Filter report output to include just the selected teacher.



Year: 2007-2008

Report: TST402



#### Franklin East Test Responses

Section ID: 0024 Teacher: VIIIa, Maranatha Test: Franklin 2nd. Grade Language Date: 08/20/2007 Perm ID Student Name Broggles, Britainey A. 1590068 32 88 3 32 Brunson, Avery P. 1780006 35 100 Burch, Jarmeson S. 1760003 28 77 3 2 4 1 2 1 1 Brunson, Avery P. 1780006 36 100
Burch, Jarmeson S. 1760003 28 77 3 2 4 1 2 1 1
Dantry, Sabrina R. 1890006 32 88 1 2 1 2
Dantry, Sabrina R. 1890006 33 91 1 2 3 Hartley, Cobl L. 1880003 18 50 4 4 3 4 2 4 3 3 2 4 3 4 3 1 4 2 4 Harvey, Lucindia E. 1760004 36 100 Harvey, Lucindia E. 1760004 36 100
Hibbard, Teresa L. 1620002 29 80 4 2 3 2 3 2 3 Hoppernal, Corey B. 2000008 31 86 3 2 3 2 11 1 1 Lengromt, Bric P. 1760002 31 86 Masstrony, Drummer F1800006 29 80 3 3 1111321321 31213 1 3 Monttereyun, Nave X. 1760007 34 94 2 Moone, Natalia M. 1870004 16 44 4 2 Nittman, Etrica 1600007 36 100 Nixsone, Peter M. 1860003 28 77 4 3 2 3 Park, Trisha B. 1770003 14 38 1 4 4 2 4 3 3 3 1 3 4 3 2 3 2 3 3 2 2 3 2 # Robbertson, Harry F. 1800007 33 91 3 2 3

Printed by Thomas Boatman at 03/04/2008 3:38 PM

Romtersel, Henrietta Y 1680005 55 100 Spears, Amanda R. 1740004 23 63 4 4 Webber, Sabrina E. 161000C 28 77 3 2

Mesa Public Schools

444342442 2

3 3 1 3 3 3

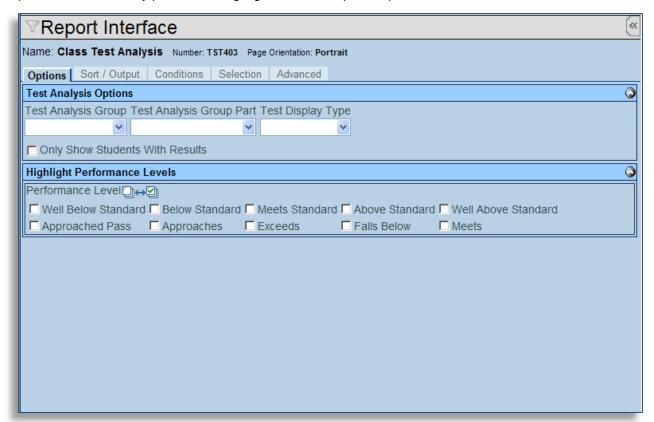
3



#### TST403 - Class Test Analysis

PAD Location: Synergy SIS>System>Test History>Reports>List

The TST403 report displays test results for selected tests/parts, by class. Students who met specified performance levels by part can be highlighted on the report output.



#### **Report Options:**

Test: Filter report output for selected test.

Date: Include test information that falls within the date range indicated.

Class Info- Section ID: Filter report output to include just the selected section ID.

Teacher: Filter report output to include just the selected teacher.





## Hope High School Class Test Analysis

Year: 2010-2011 Report: TST403

Room 230

Teacher Name Nunes, Kathy	Section 0119	ID	Period 1	Cour	rse ID 60	Course Eng (	Title brit) Lit				
		AIMS									
Student Name	Date		Math		Read	ing	Writi	ng			
		Perf LvI		aw core	Perf LvI	Raw Score	Perf LvI	Raw Score			
Abbott, Billy C.	12/15/2009	Meets	48	0	Well Above Standard	620	Well Below Standard	225			
Blackwell, Helen N.	03/30/2009	Meets	05	06	Meets	0508	Meets	0515			
Cox, Victor R.	03/30/2009	Meets	05	00	Meets	0513	Meets	0487			
Dixon, Eugene B.	03/30/2009	Falls Below	04	82	Meets	0541	Meets	0515			
Hale, John M.	03/30/2009	Falls Below	04	60	Falls Below	0465	Approaches	0453			
Johnson, James L. II											
Jones, Johnny C.	03/30/2010	Meets	05	28							
	01/28/2010				Exceeds	0600	Meets	0593			
Keeme, Edward	03/30/2009	Approaches	04	95	Meets	0513	Meets	0481			
Kilpatrick, Donna C.											
McNeil, Robert A.	03/30/2010	Exceeds	05	49							
	01/28/2010				Meets	0559	Meets	0563			
Miller, Deborah	03/30/2009	Meets	05	16	Meets	0523	Meets	0464			
Paulus, Patrick B.	03/30/2009	Exceeds	06	03	Exceeds	0800	Meets	0580			
Pero, Heather C.	03/30/2009	Exceeds	05	58	Meets	0541	Meets	0566			
Roberts, Pamela A.	03/30/2009	Approaches	04	92	Approaches	0493	Meets	0458			
Seehagen, Craig A.	03/30/2009	Exceeds	05	33	Meets	0518	Meets	0469			
Woods, Benjamin T.	03/30/2009	Meets	05	00			Meets	0469			

Printed by Admin User at 06/10/2011 11:08 AM

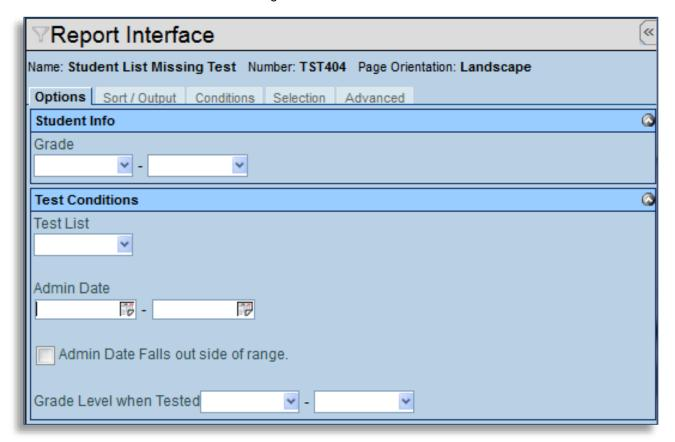
Edupoint School District



#### **TST404 - Student List Missing Test**

PAD Location: Synergy SIS>System>Test History>Reports>List

The TST404 report prints a list of students who have not taken a specific test. This report filters by grade range, test name, administration date and grade level when tested. The system can search to find if a student took the test outside the entered date range that the test was administered.



#### **Report Options:**

Grade: Filter report by grade range. Test List: Filter by a selected test.

Admin Date: Filter report by a date range that the test was administered.

Admin Date Fall outside of range: Check for report to list students that fall outside the administered date

range.

Grade Leve when Tested: Filter report to display a grade level range when test was administered.



	School Shirted	Hope High School  Student List Missing Test  Students Missing AIMS Test				Year: 2012-2013 Report: TST404		
Grade:	Student Name:	Perm ID:	Gender:	Birth Date: Grade:	Student Name:	Perm ID:	Gender:	Birth Date
	Bush, Irene M.	123311	Female	11/19/1997	Christopher, Jeremy N.	904895	Male	11/13/1997
	Butler, Beverly J.	904112	Female	01/12/1997	Chrzanowski, Willie A.	901936	Male	04/12/1997
	Button, Bonnie	902708	Female	02/13/1997	Ciesla, Deborah E.	888717	Female	06/17/1997
	Button, Jeffrey M.	902702	Male	02/13/1997	Clark, Brian L.	902917	Male	02/07/1997
	Cabrera, Daniel C.	115459	Male	08/07/1997	Clark, Elizabeth L.	906207	Female	06/29/1997
	Cahoon, Jonathan W.	937264	Male	02/17/1997	Clark, Terry B.	881801	Male	10/20/1997
	Campbell, Michael R.	914129	Male	09/20/1997	Clary, Sharon N.	110533	Female	12/29/1996
	Campbell, Susan N.	919448	Female	09/04/1997	Clemons, Irene J.	902880	Female	04/20/1997
	Capps, Jacqueline L.	919432	Female	04/29/1997	Cleveland, Heather T.	974746	Female	05/27/1997
	Cargiulo, Frances D.	902873	Female	10/05/1997	Clevenger, Janet M.	982400	Female	07/20/1997
	Carlson, Judy J.	904921	Female	09/30/1997	Coleman, Gloria N.	892612	Female	05/24/1997
	Carlson, Sean A.	902915	Male	10/25/1997	Coleman, Theresa L.	904860	Female	03/04/1997
	Carrera, John L. III	164931	Male	09/14/1997	Collins Jr., Jason S.	903085	Male	12/04/1997
	Carroll, Joseph R.	919586	Male	03/13/1997	Compton, Joshua B.	916538	Male	08/28/1997
	Carter, Anna Y.	905080	Female	11/04/1997	Connelly, Alice K.	904215	Female	01/27/1997
	Carter, Larry M.	945629	Male	04/21/1997	Conover, Clarence M.	903903	Male	12/18/1997
	Cason, Deborah S.	904232	Female	06/11/1997	Cook, Donna E.	979562	Female	01/16/1997
	Castro Aparicio, Charles M.	143102	Male	01/28/1997	Cook, Lori R.	903087	Female	07/06/1997
	Ceja, Shawn M.	892017	Male	01/14/1997	Correa, Matthew H.	162916	Male	06/19/1997
	Cenatiempo, Shawn S.	914384	Male	12/17/1997	Cortez, Diana	169228	Female	07/18/1997
	Centner, Jason J.	904114	Male	03/19/1997	Cortez, Harry A.	929442	Male	04/18/1997
	Cerda, Sean A.	940613	Male	08/08/1997	Cote, Fred P.	991951	Male	11/16/1997
	Chapman, Willie S.	904115	Male	12/16/1997	Cottam, Elizabeth L.	902368	Female	04/21/1997
	Charfadi, Rose M.	988342	Female	12/22/1997	Cottam, Patricia J.	902369	Female	04/21/1997
	Chase, Gerald M.	133623	Male	10/30/1997	Covert, Craig R.	889956	Male	02/18/1997
	Chavez, Robert	124177	Male	08/03/1997	Cowley, Deborah L.	128440	Female	11/25/1997
	Chavez, Wanda	909375	Female	06/27/1997	Cox, Kathy L.	904187	Female	01/08/1997
	Chavira, Henry E.	966397	Male	05/12/1997	Cozens, Jonathan W.	904550	Male	06/07/1997
	Chesley, Brenda J.	909353	Female	10/04/1996	Cruz, Martin G.	167079	Male	09/02/1997
	Childs, Lawrence C.	902878	Male	09/23/1997	Cuccia, Brenda E.	909049	Female	04/06/1997
	Chilton, Arthur A.	988808	Male	08/17/1997	Cull, Clarence M.	119626	Male	02/16/1997
	Christensen, Catherine	125170	Female	11/12/1997	Curley, Kevin	901938	Male	10/23/1997
	Christiansen, Joan J.	900823	Female	06/29/1997	Curnow, Andrew A.	169843	Male	03/17/1997



